Review summary:

Biodiversity redistribution under climate change: impacts on ecosystems and human wellbeing

Gretta T. Pecl*, Miguel B. Araújo, Johann D. Bell, Julia Blanchard, Timothy C. Bonebrake, I-Ching Chen, Timothy D. Clark, Robert K. Colwell, Finn Danielsen, Birgitta Evengård, Lorena Falconi, Simon Ferrier, Stewart Frusher, Raquel A. Garcia, Roger Griffis, Alistair J. Hobday, Charlene Janion-Scheepers, Marta A. Jarzyna, Sarah Jennings, Jonathan Lenoir, Hlif I. Linnetved, Victoria Y. Martin, Phillipa C. McCormack, Jan McDonald, Nicola J. Mitchell, Tero Mustonen, John M. Pandolfi, Nathalie Pettorelli, Ekaterina Popova, Sharon A. Robinson, Brett R. Scheffers, Justine D. Shaw, Cascade J. B. Sorte, Jan M. Strugnell, Jennifer M. Sunday, Mao-Ning Tuanmu, Adriana Vergés, Cecilia Villanueva, Thomas Wernberg, Erik Wapstra, Stephen E. Williams

* Corresponding author. Email: <u>gretta.pecl@utas.edu.au</u>, list of author affiliations available in the full article online.




Figure caption: As the global climate changes, human well-being, ecosystem function, and even climate itself are increasingly impacted by the shifting geography of life. Climate-driven changes in species distributions, or "range shifts," affect human well-being both directly (for example, through emerging diseases and changes in food supply) and indirectly, by degrading ecosystem health. Some range shifts even create feedbacks (positive or negative) on the climate system, altering the pace of climate change.

BACKGROUND: The success of human societies depends intimately on the living components of natural and managed systems. Although the geographical range limits of species are dynamic and fluctuate over time, climate change is impelling a universal redistribution of life on Earth. For marine, freshwater, and terrestrial species alike, the first response to changing climate is often a shift in location, to stay within preferred environmental conditions. At the cooler extremes of their distributions, species are moving polewards, while range limits are contracting at the warmer range edge, where temperatures are no longer tolerable. On land, species are also moving to cooler, higher elevations, and, in the ocean, to colder water at greater depths. Because different species respond at different rates and to different degrees, key interactions among species are often disrupted, and new interactions develop. These idiosyncrasies can result in novel biotic communities and rapid changes in ecosystem functioning, with pervasive and sometimes unexpected consequences that propagate through and impact both biological and human communities.

ADVANCES: At a time when the world is anticipating unprecedented increases in human population growth and demands, the ability of natural ecosystems to deliver ecosystem services is being challenged by the largest climate-driven global redistribution of species since the last glacial maximum. We demonstrate the serious consequences of this species redistribution for economic

development, livelihoods, food security, human health, and culture, and we document feedbacks on climate itself. As with other impacts of climate change, species range shifts will leave "winners" and "losers" in their wake, radically re-shaping the pattern of human well-being between regions and different sectors and potentially leading to substantial conflict. The pervasive impacts of changes in species distribution transcend single systems or dimensions, with feedbacks and linkages between multiple interacting scales and through whole ecosystems, inclusive of humans. We argue that the negative effects of climate change cannot be adequately anticipated or prepared for unless species responses are explicitly included in decision-making and global strategic frameworks.

OUTLOOK: Despite mounting evidence for the pervasive and significant impacts of a climatedriven redistribution of Earth's species, current global goals, policies, and international agreements fail to take account of these impacts. With the predicted intensification of species movements and their diverse societal and environmental impacts, awareness of 'species on the move' should be incorporated into local, regional and global assessments as standard practice. This will raise hope that future targets can be achievable, whether they be global sustainability goals, plans for regional biodiversity maintenance, or local fishing or forestry harvest strategies. and that society is prepared for a world of universal ecological change. Human society has yet to appreciate the implications of unprecedented species redistribution for life on earth, including for human lives. Even if greenhouse gas emissions stopped today, the responses required in human systems to adapt to the most serious of impacts of climate-driven species redistribution would be massive. Meeting these challenges requires governance that can anticipate and adapt to changing conditions, and minimize negative consequences.



Revised Manuscript: Confidential

Title: Biodiversity redistribution under climate change: impacts on ecosystems and human well-being

One Sentence Summary: Climate-driven species redistribution significantly impacts human well-being, ecosystem function, and even climate itself.

Authors: Gretta T. Pecl^{*1,2}, Miguel B. Araújo^{3,4,5}, Johann D. Bell^{6,7}, Julia Blanchard^{1,2}, Timothy C. Bonebrake⁸, I-Ching Chen⁹, Timothy D. Clark^{1,10}, Robert K. Colwell^{5,11,12,13}, Finn Danielsen^{14,}, Birgitta Evengård¹⁵, Lorena Falconi¹⁶, Simon Ferrier¹⁷, Stewart Frusher^{1,2}, Raquel A. Garcia^{18,19}, Roger B. Griffis²⁰, Alistair J. Hobday^{2,21}, Charlene Janion-Scheepers²², Marta A. Jarzyna²³, Sarah Jennings^{2,24}, Jonathan Lenoir²⁵, Hlif I. Linnetved²⁶, Victoria Y. Martin²⁷, Phillipa C. McCormack²⁸, Jan McDonald^{2,28}, Nicola J. Mitchell²⁹, Tero Mustonen³⁰, John M. Pandolfi³¹, Nathalie Pettorelli³², Ekaterina Popova³³, Sharon A. Robinson³⁴, Brett R. Scheffers³⁵, Justine D. Shaw³⁶, Cascade J. B. Sorte³⁷, Jan M. Strugnell^{38,39}, Jennifer M. Sunday⁴⁰, Mao-Ning Tuanmu⁴¹, Adriana Vergés⁴², Cecilia Villanueva^{1,2}, Thomas Wernberg^{29,43}, Erik Wapstra⁴⁴, Stephen E. Williams¹⁶

Affiliations:

- ¹ Institute for Marine and Antarctic Studies, Hobart, TAS 7001, Australia.
- ² Centre for Marine Socioecology, Hobart, TAS 7001, Australia.
- ³ Department of Biogeography and Global Change, Museo Nacional de Ciencias Naturales, CSIC, 28006 Madrid, Spain.
- ⁴ Centro de Investigação em Biodiversidade e Recursos Geneticos, Universidade de Évora,
 7000-890 Évora, Portugal.
- ⁵ Department of Biology, Center for Macroecology, Evolution and Climate, University of Copenhagen, Universitetsparken 15, 2100, Copenhagen O, Denmark.
- ⁶ Australian National Centre for Ocean Resources and Security, University of Wollongong, NSW 2522, Australia.
- ⁷ Betty and Gordon Moore Center for Science and Oceans, Conservation International, Arlington, VA 22202, USA.
- ⁸ School of Biological Sciences, The University of Hong Kong, Hong Kong SAR, China
- ⁹ Department of Life Sciences, National Cheng Kung University, Tainan 701, Taiwan (R.O.C.)
- ¹⁰ CSIRO Agriculture and Food, Hobart, TAS 7000, Australia.
- ¹¹ Department of Ecology and Evolutionary Biology, University of Connecticut, Storrs, CT 06269, USA.
- ¹² University of Colorado Museum of Natural History, Boulder, CO 80309, USA.

- ¹³ Departmento de Ecologia, Universidade Federal de Goiás, CP 131, 74.001-970 Goiânia, Goiás, Brazil.
- ¹⁴ NORDECO, Copenhagen DK-1159, Denmark.
- ¹⁵ Division of Infectious Diseases, Department of Clinical Microbiology, Umea University, 90187 Umea, Sweden.
- ¹⁶ College of Marine & Environmental Science, James Cook University, Townsville, QLD4811, Australia.
- ¹⁷ CSIRO Land and Water, Canberra, ACT 2601, Australia
- ¹⁸ Centre for Statistics in Ecology, the Environment and Conservation, Department of Statistical Sciences, University of Cape Town, Rondebosch 7701, Cape Town, South Africa.
- ¹⁹ Centre for Invasion Biology, Department of Botany and Zoology, Faculty of Science, Stellenbosch University, Matieland 7602, South Africa.
- ²⁰ NOAA Fisheries Service, Silver Spring, MD 20912, USA.
- ²¹ CSIRO Oceans and Atmosphere, Hobart, TAS 7000, Australia.
- ²² Monash University, School of Biological Sciences, Clayton, VIC 3800, Australia.
- ²³ Department of Ecology and Evolutionary Biology, Yale University, New Haven, CT 06520, USA.
- ²⁴ Tasmanian School of Business and Economics, University of Tasmania, Hobart, TAS
 7001, Australia.

- ²⁵ EDYSAN (FRE 3498 CNRS-UPJV), Université de Picardie Jules Verne, F-80037 Amiens Cedex 1, France.
- ²⁶ Institute of Food and Resource Economics, Faculty of Science, University of Copenhagen, Rolighedsvej 25, DK-1958 Frederiksberg C, Denmark.
- ²⁷ School of Environment, Science & Engineering, Southern Cross University, Lismore, NSW 2480, Australia.
- ²⁸ Faculty of Law, University of Tasmania, Hobart, TAS 7001, Australia.
- ²⁹ School of Biological Sciences, The University of Western Australia, Crawley WA 6009, Australia.
- ³⁰ Snowchange Cooperative, University of Eastern Finland, Joensuu, FIN 80100 Finland.
- ³¹ School of Biological Sciences, ARC Centre of Excellence for Coral Reef Studies, The University of Queensland, Brisbane, QLD 4072, Australia.
- ³² Institute of Zoology, Zoological Society of London, Regent's Park, NW1 4RY London, UK.
- ³³ National Oceanography Centre, University of Southampton Waterfront Campus, European Way, Southampton, SO14 3ZH, UK.
- ³⁴ Centre for Sustainable Ecosystem Solutions, School of Biological Sciences, University of Wollongong, Wollongong, NSW 2522, Australia.
- ³⁵ Department of Wildlife Ecology and Conservation, Institute of Food and Agricultural Sciences, University of Florida, Gainesville, FL 32611, USA.

- ³⁶ Centre for Biodiversity and Conservation Science, School of Biological Sciences, The University of Queensland, St Lucia, QLD 4072, Australia.
- ³⁷ Department of Ecology and Evolutionary Biology, University of California, Irvine, CA 92697, USA.
- ³⁸ Centre for Sustainable Tropical Fisheries and Aquaculture, College of Science and Engineering, James Cook University, Townsville, 4811 QLD, Australia.
- ³⁹ Department of Ecology, Environment and Evolution, School of Life Sciences, La Trobe University, Melbourne, VIC 3086, Australia.
- ⁴⁰ Biodiversity Research Centre, University of British Columbia, Vancouver, BC V6T 1Z4, Canada.
- ⁴¹ Biodiversity Research Center, Academia Sinica, Taipei 115, Taiwan.
- ⁴² Centre for Marine Bio-Innovation and Evolution & Ecology Research Centre, School of Biological, Earth and Environmental Sciences, University of New South Wales, Sydney, NSW 2052, Australia.
- ⁴³ Oceans Institute, The University of Western Australia, Perth, WA 6009, Australia.
- ⁴⁴ School of Biological Sciences, University of Tasmania, Hobart, TAS 7001, Australia.

*Corresponding author. Email: <u>Gretta.Pecl@utas.edu.au</u>. All authors after the first author are alphabetical.

Abstract: Distributions of the Earth's species are changing at accelerating rates, increasingly driven by human-mediated climate change. Such changes are already altering the composition of ecological communities, but beyond conservation of natural systems, how and why does this matter? We review evidence that climate-driven species redistribution at regional to global scales is impacting ecosystem functioning, human well-being, and the dynamics of climate change itself. Production of natural resources required for food security, patterns of disease transmission, and processes of carbon sequestration are all altered by changes in species distribution. Consideration of these effects of biodiversity redistribution is critical, yet lacking in most mitigation and adaptation strategies, including the United Nation's Sustainable Development Goals.

Main Text:

The history of life on Earth is closely associated with environmental change on multiple spatial and temporal scales (\underline{I}). A critical component of this association is the capacity for species to shift their distributions in response to tectonic, oceanographic, or climatic events ($\underline{2}$). Observed and projected climatic changes for the 21st-century, most notably global warming, are comparable in magnitude to the largest global changes in the past 65 million years ($\underline{3}$, $\underline{4}$). The combined rate and magnitude of climate change is already resulting in a global-scale biological response. Marine, freshwater, and terrestrial organisms are altering distributions to stay within their preferred environmental conditions ($\underline{5}$ - $\underline{8}$), and species are likely changing distributions more rapidly than they have in the past ($\underline{9}$). Unlike the introduction of non-native species, which tends to be remarkably idiosyncratic and usually depends upon human-mediated transport, climate-driven redistribution is ubiquitous, follows repeated patterns, and is poised to influence a greater proportion of the Earth's biota. This redistribution of the planet's living organisms is a substantial challenge for human society.

Despite agreements to curb greenhouse gas emissions, the climate will continue to change for at least the next several hundred years given the inertia of the oceanic and atmospheric circulation systems (*10*), and species will continue to respond, often with unpredictable consequences. Since 1880 there has been an average warming of 0.85°C globally (*10*), resulting in well-documented shifts in species distributions with far-reaching implications to human societies, yet governments have agreed to accept more than double this amount of warming in the future (i.e., the Paris COP 21 2°C target). Moreover, current global commitments will only limit warming to 2.7-3.7°C,

more than 3-4 times the warming already experienced (<u>11</u>). To date, all key international discussions and agreements regarding climate change have focused on the direct socio-economic implications of emissions and on funding mechanisms; shifting natural ecosystems have not yet been considered.

Here, we review the consequences of climate-driven species redistribution for economic development and the provision of ecosystem services, including livelihoods, food security, and culture, as well as for feedbacks on the climate itself (Fig. 1, Table S1). We start by examining the impacts of climate-driven species redistribution on ecosystem health, human well-being, and the climate system, before highlighting the governance challenges these impacts individually and collectively create. Critically, the pervasive impacts of changes in species distribution transcend single systems or dimensions, with feedbacks and linkages among multiple interacting spatial and temporal scales and through entire ecosystems, inclusive of humans (Figs 2 & 3). We conclude by considering species redistribution in the context of earth systems and sustainable development. Our review suggests that the negative effects of climate change cannot be adequately mitigated or minimized unless species responses are explicitly included in decision-making and strategic frameworks.

Biological responses and ecosystem health

Species are impacted by climate in many ways, including range shifts, changes in relative abundance within species ranges, and subtler changes in activity timing and microhabitat use (12, 13). The geographic distribution of any species depends upon its environmental tolerance,

dispersal constraints, and biological interactions with other species (<u>14</u>). As climate changes, species must either tolerate the change, move, adapt, or face extinction (<u>15</u>). Surviving species may thus have increased capacity to live in new locations or decreased ability to persist where they are currently situated (e.g., <u>13</u>).

Shifts in species distributions across latitude, elevation, and with depth in the ocean have been extensively documented (Fig. 1). Meta-analyses show terrestrial taxa, on average, moving polewards by 17 km per decade ($\underline{5}$), and marine taxa by 72 km per decade ($\underline{6}$, $\underline{16}$). Just as terrestrial species on mountainsides are moving upslope to escape warming lowlands (e.g., $\underline{17}$), some fish species are driven deeper as the sea surface warms (e.g., $\underline{18}$).

The distributional responses of some species lag behind climate change ($\underline{6}$). Such lags can arise from a range of factors, including species-specific physiological, behavioural, ecological, and evolutionary responses (<u>12</u>). Lack of adequate habitat connectivity and access to microhabitats and associated microclimates are expected to be critical in increasing exposure to macroclimatic warming and extreme heat events, thus delaying shifts of some species (<u>19</u>). Furthermore, distribution shifts are often heterogeneous across geographic gradients when factors other than temperature drive species redistribution. For example, precipitation changes or interspecific interactions can cause downward elevation shifts as climate warms (<u>20</u>). Although species may adapt to changing climates, either through phenotypic plasticity or natural selection (e.g., <u>21</u>), all species have limits to their capacity for adaptive response to changing environments (<u>12</u>) and these limits are unlikely to increase for species already experiencing warm temperatures close to their tolerance limits (<u>22</u>). The idiosyncrasies of species responses to climate change can result in discordant range shifts, leading to novel biotic communities as species separate or come into contact in new ways (23). In turn, altered biotic interactions hinder or facilitate further range shifts, often with cascading effects (24). Changes in predation dynamics, herbivory, host-plant associations, competition, and mutualisms can all have substantial impacts at the community level (16, 25). A case in point involves the expected impacts of crabs invading the continental shelf habitat of Antarctic seafloor echinoderms and mollusks—species that have evolved in the absence of skeleton-crushing predators (26). The community impacts of shifting species can be of the same or greater magnitude as the introduction of non-native species (16), itself recognized as one of the primary drivers of biodiversity loss (27).

When species range shifts occur in foundation or habitat-forming species, they can have pervasive effects that propagate through entire communities (28). In some cases, impacts are so severe that species redistribution alters ecosystem productivity and carbon storage. For example, climate-driven range expansion of mangroves worldwide, at the expense of saltmarsh habitat, is changing local rates of carbon sequestration (29). The loss of kelp-forest ecosystems in Australia and their replacement by seaweed turfs has been linked to increases in herbivory by the influx of tropical fishes, exacerbated by increases in water temperature beyond the kelp's physiological tolerance limits (30, 31). Diverse disruptions from the redistribution of species include effects on terrestrial productivity (32), impacts on marine community assembly (33), and threats to the health of freshwater systems from widespread cyanobacteria blooms (34).

The effects on ecosystem functioning and condition arising from species turnover and changes in the diversity of species within entire communities are less well understood. The redistribution of species may alter the community composition in space and time (beta diversity), number of species co-occurring at any given location (alpha diversity) and/or the number of species found within a larger region (gamma diversity) (35). The diversity and composition of functional traits within communities may also change as a result of species range shifts (36), although changes in functional traits can also occur through alterations in relative abundance or community composition, without changes in species richness. Increasingly, evidence indicates that species diversity, which underlies functional diversity, has a positive effect on the mean level and stability of ecosystem functioning at local and regional scales (37). It therefore appears likely that any changes in diversity resulting from the redistribution of species will have indirect consequences for ecosystem condition.

Extinction risk from climate change has been widely discussed and contested (<u>38-40</u>), and predictions of extinction risk for the 21st century are considerable (<u>41</u>). In some cases, upslope migration allows mountain-dwelling species to track suitable climate, but topography and range loss can sometimes trap species in isolated, eventually unsuitable, habitats (<u>42</u>). The American pika (*Ochotona princeps*) has been extirpated or severely diminished in some localities, signaling climate-induced extinction or at least local extirpation (<u>43</u>). Complicated synergistic drivers or *extinction debt*—a process in which functional extinction precedes physical extinction—may make climate-induced extinction seem a distant threat. However, the disappearance of Bramble Cay melomys (*Melomys rubicola*), an Australian rodent declared

extinct due to sea-level rise (<u>44</u>), shows anthropogenic climate change has already caused irreversible species loss.

Notwithstanding the rich body of evidence from the response to climate change of species and ecosystems in the fossil record (45), understanding more recent, persistent responses to climate change usually requires several decades of data to rigorously assess pre- and post-climate change trends at the level of species and ecosystems (46). Such long-term datasets for biological systems are rare, and recent trends of declining funding undermine the viability of monitoring programs required to document and respond to climate change.

Human well-being

The well-being of human societies is tied to the capacity of natural and altered ecosystems to produce a wide range of "goods and services." Human well-being, survival, and geographical distribution have always depended upon the ability to respond to environmental change. The emergence of early humans was likely conditioned by a capacity to switch prey and diets as changing climatic conditions made new resources available (47). However, recent technological changes in agriculture, forestry, and fisheries have weakened the direct link between human migration and survival. Now, human societies rely more on technological and behavioral innovation to accommodate human demography, trade/economics, and food production to changing species distribution patterns. The redistributions of species are expected to affect the availability and distribution of goods and services for human well-being in a number of ways,

and the relative immobility of many human societies, largely imposed by jurisdictional borders, has limited capacity to respond to environmental change by migration.

Redistributions of species are likely to drive significant changes in the supply of food and other products. For example, the relative abundance of skipjack tuna in the tropical Pacific, which underpins government revenue and food security for many small island states, is expected to become progressively greater in eastern areas of the Western and Central Pacific Ocean, helping to offset the projected ubiquitous decline in the supply of fish from degraded coral reefs in that region (48). Conversely, it is estimated that an average of 34% of European forest lands, currently covered withwith valuable timber trees, such as Norway spruce, will be suitable only for Mediterranean oak forest vegetation by 2100, resulting in much lower economic returns for forest owners and the timber industry (49).

The indirect effects of climate change on food webs are also expected to compound the direct effects on crops. For example, the distribution and abundance of vertebrate species that control crop pests are predicted to decline in European states, where agriculture makes important contributions to the gross domestic product (50). Shifts in the spatial distribution of agriculture will be required to counter the impact of these combined direct and indirect effects of changing climate. Geographic shifts in natural resource endowments and in systems supporting agriculture, forestry, fisheries and aquaculture, will result in winners and losers, with many of the negative effects likely to occur in developing countries (51). A prime example is the projected effect of climate change on the supply of coffee, with principal coffee growing regions expected to shift (52).

Species range-shifts are also affecting the intrinsic and economic values of recreation and tourism, in both negative and positive ways (53). The build-up of jellyfish due to warmer temperatures in a Mediterranean lagoon has had a negative effect on local economies linked to recreation, tourism, and fishing (54). In southeast Australia, a range-extending sea urchin has overgrazed macro-algae, resulting in localized loss of up to 150 associated taxa and contributing to reduced catch limits for popular recreational fisheries species dependent on large seaweed (55). Impacts have been positive in some contexts, such as the recent emergence of highly-prized species in recreational fishing areas (53).

Indirect effects from changes in species distributions that underpin society and culture can be dramatic. In the Arctic, changes in distributions of fish, wild reindeer, and caribou are impacting the food security, traditional knowledge systems, and endemic cosmologies of indigenous societies (Figs 1 & 2, 7). In partial response, the Skolt Sámi in Finland have introduced adaptation measures to aid survival of Atlantic salmon stocks faced with warming waters, and to maintain their spiritual relationship with the species. These measures include increasing the catch of pike to reduce predation pressure on salmon. In the East Siberian tundra, faced with melting permafrost, the Chukchi people are struggling to maintain their traditional nomadic reindeer herding practices (56, Fig. 2). Citizen-recording of climate-induced changes to complement assessments based on scientific sampling and remote sensing forms part of their strategy to maintain traditional practices.

Human health is also likely to be seriously affected by changes in the distribution and virulence of animal-borne pathogens, which already account for 70% of emerging infections (57, 58).

Movement of mosquitoes in response to global warming is a threat to health in many countries through predicted increases in the number of known, and potentially new, diseases (Fig. 3). The most prevalent mosquito-borne disease, malaria, has long been a risk for almost half of the world's population, with more than 200 million cases recorded in 2014 (59). Malaria is expected to reach new areas with the poleward and elevational migration of *Anopheles* mosquito vectors (60). Climate-related transmission of malaria can result in epidemics due to lack of immunity among local residents (59), and will challenge health systems at national and international scales, diverting public and private sector resources from other uses.

The winners and losers arising from the redistributions of species will re-shape patterns of human well-being among regions and sectors of industry and communities (61). Those regions with strongest climate drivers, with the most sensitive species, and where humans have least capacity to respond, will be among the most impacted. Developing nations, particularly those near the equator, are likely to experience greater climate-related local extinctions due to poleward and elevational range shifts (62) and will face greater economic constraints. In some cases, species redistribution will also lead to substantial conflict - the recent expansion of mackerel into Icelandic waters is a case in point (Fig. 1, Table S1). The mackerel fishery in Iceland increased from 1700 tonnes in 2006 to 120,000 tonnes in 2010, resulting in "mackerel wars" between Iceland and competing countries that have traditionally been allocated mackerel quotas (63). Likewise, with upslope shift of climate zones in the Italian Alps, intensified conflict is anticipated between recreation and biodiversity sectors. For example, climate-driven contractions in the most valuable habitat for high-elevation threatened bird species and for ski

trails are predicted to increase, along with an increase in the degree of overlap between the bird habitat and the areas most suitable for future ski trail construction (64).

Climate feedbacks

Species redistributions are expected to influence climate feedbacks via changes in albedo, biologically-driven sequestration of carbon from the atmosphere to the deep sea (the 'biological pump'), and the release of greenhouse gases (65). For instance, terrestrial plants affect albedo via leaf area and color and regulate the global carbon cycle through CO₂ atmosphere-land exchanges. Similarly, CO₂ atmosphere-ocean exchanges are biologically modulated by CO₂fixing photosynthetic phytoplankton and by the biological pump that exports carbon into deep ocean reservoirs (<u>66</u>).

The climate-driven shifts in species distributions most likely to affect biosphere feedbacks involve redistribution of vegetation on land (Figs 2 & 4) and phytoplankton in the ocean. Decreased albedo, arising from the combined effect of earlier snowmelt and increasing shrub density at high latitudes, already contributes to increased net radiation and atmospheric heating, amplifying high-latitude warming (67). Thus, continued warming will decrease the albedo in the Arctic not only through a decline in snow cover, but also through a northward shift of coniferous trees (Fig. 2). Pearson et al. (68) projected that by 2050, vegetation in the Arctic will mostly shift from tundra (dominated by lichens and mosses with high albedo) to boreal forest (dominated by coniferous trees with low albedo). Additionally, the greenhouse effect may be amplified by top-of-atmosphere radiative imbalance from enhanced evapotranspiration associated with the

greening of the Arctic (69). At low latitudes, ongoing plant redistribution (e.g., mangrove expansion and forest dieback; 29) potentially amplifies climate warming through carbon-cycle feedbacks (70). However, future projections in the tropics are uncertain because of a lack of close climatic analogues from which to extrapolate (71).

Species redistribution at high latitudes also affects vegetation state indirectly through pests like defoliators and bark beetles that are moving northward and upslope in boreal forests (72) (Figs 1, 2 & 4). The combined effects of increasing temperatures and droughts increase plant stress, thus contributing to the severity of pest outbreaks and tree dieback. These processes in turn increase fuel loads and fire frequency (73), ultimately driving additional feedback through massive biomass burning and CO₂ release. Finally, increased shrub canopy cover at high latitudes may locally reduce soil temperatures through a buffering effect (74), slowing the release of CO₂ from permafrost degradation, thus potentially mitigating warming (75) (Fig. 2).

Redistribution of marine phytoplankton is expected to impact the ocean's biological and carbonate pumps and the production of atmospheric aerosols. The subpolar North Atlantic, which is already highly productive and stores around 25% of the ocean's anthropogenic CO₂ (76), may experience phytoplankton changes due to retreat of the Arctic sea-ice and strengthening of ocean stratification. These changes are expected to lead, respectively, to northward movement of productive areas and suppression of the spring bloom, substantially altering CO₂ exchanges between the ocean and the atmosphere at high latitudes (77), although the net effect is uncertain. Rising temperatures may also lead to changes in the composition of different plankton functional groups (78). Expected changes in the relative dominance of diatoms

and calcareous plankton can strongly impact the biological cycling of carbon. Such a change was a possible contributor to CO_2 differences between Pleistocene glacial and interglacial periods (79). Similarly, shifts from diatom- to flagellate-dominated systems in temperate latitudes and increased microbial remineralization, both associated with warming, are expected to reduce the efficiency of the biological pump and therefore affect atmospheric CO_2 (80).

Temperature-related changes in phytoplankton distributions will also affect production of dimethyl sulfide (DMS), which contributes sulfur particles to the atmosphere and seeds cloud formation (*81*). These particles are expected to decrease surface temperature, but they may also act as a greenhouse gas, so the net effect on climate warming is not yet clear. There is no simple relationship between DMS production and either phytoplankton biomass, chlorophyll concentration or primary production suggesting a complex regulation of DMS production by the whole marine planktonic ecosystem and the physical environment controlling it. Hence, current climate models cannot give an estimate of the strength or even the direction? of the phytoplankton-DMS-climate feedback.

Climate-influenced links between terrestrial and marine regions may also lead to species redistribution and climate feedbacks. For example, episodic land-atmosphere-ocean deposition of iron (e.g. pulses of Sahara dust) produces phytoplankton blooms (82) and enhances carbon export via the biological pump. Changes to the phytoplankton-driven drawdown of atmospheric CO₂ may therefore arise through changes in the spatial distribution of iron deposition, which may be affected by changes in drought conditions, agricultural practices, and large-scale atmospheric circulation (83). These complex processes – not only driven by climate-induced species

redistribution, but also affecting the climate system itself - need to be incorporated into climate models to improve future projections (65).

Governance challenges

The impacts of the global redistribution of species on human welfare and ecosystem services require new governance mechanisms for biodiversity conservation and management. A dynamic and multi-level legal and policy approach is needed to address the effects of species range limits moving across local, national, and international jurisdictional boundaries. The development of international guidance where laws do not yet exist will need to account for different legal regimes, resources, and national capacities.

Shifts in species distributions will require changes in the objectives of conservation law, which have traditionally emphasised *in situ* conservation and retention of historical conditions. Objectives should acknowledge that species will move beyond their traditional ranges, that novel ecosystems will inevitably be created and that historic ecosystems may disappear, as a consequence of such movements (*84*). The experience of trans-jurisdictional managed relocations (conservation introductions outside of historical ranges) may inform the development of risk assessment processes that must navigate the complex ethical challenges arising from novel interactions (*85*) and risks of collateral damage (*86*). Moreover, communication among relevant agencies throughout the new and former ranges of shifting species is essential, to avoid investing in protecting species in locations where they are no longer viable and yet failing to manage them appropriately in their new ranges.

Legal instruments are typically slow to change and often privilege the protection of property and development rights. While this inertia provides certainty and stability, it underscores the need for flexible approaches that can respond quickly to novel threats arising from species movement, or to capitalize on new opportunities. For example, the "Landscape Resilience Program" of Australia's Queensland government identified priority locations for new protected areas that would maximize available habitat for range-shifting species (87). Some jurisdictions with well-developed land use and development processes have moved towards adaptive development approvals, and Australia's fisheries management regime uses decision rules that automatically trigger new arrangements when pre-determined environmental conditions are reached (88). Mechanisms of this sort could be used more widely to implement adaptive management for broader conservation purposes, such as management plans with preset increases in protective strategies that are triggered, or the automatic expansion of protection for habitat outside protected areas when certain climatic indicators are observed.

The changing distribution of species within countries, between countries, and between national borders and the global commons will require increased cooperation and governance across multiple scales among new stakeholders. The EU's Habitats Directive (EC, 1992) and Birds Directive (EC, 1979) are early examples of a cooperative approach to identifying and protecting networks of habitat across national borders. Initiatives such as the Transfrontier Conservation Areas in Southern Africa (SADC Protocol, 1999) also provide useful insights to guide future multi-scale and cross-border initiatives. Some challenges may also be addressed by increased use of dynamic management techniques. Several countries are already implementing dynamic ocean

management practices for bycatch protection (89), though equivalent applications in a terrestrial context are more limited. Collaborative initiatives with indigenous communities may also offer new opportunities for conservation of range-shifting species. Indigenous communities can provide traditional ecological knowledge that complements remote sensing and field data and provides historical context (56), and new management arrangements may incentivize conservation activities.

Earth systems and sustainable development

Human survival, for urban and rural communities, depends on other life on earth. The biological components of natural systems are "on the move," changing local abundances and geographical distributions of species. At the same time, the ability of people and communities to track these pervasive species redistributions, and to adapt, is increasingly constrained by geo-political boundaries, institutional rigidities, and inertias at all temporal and spatial scales.

In the coming century all people and societies will face diverse challenges associated with development and sustainability, many of which will be exacerbated by the redistribution of species on the planet (Figs 2 and 3). The impacts of species redistribution will intersect with at least 11 of the United Nations' Sustainable Development Goals (SDGs) (Table S2), and will be particularly prominent for several of these SDGs.

Zero Hunger (*SDG* 2) requires feeding more than nine billion people by 2050 ($\underline{90}$). However, the ability to deliver food through agriculture will be altered through the direct effects of climate

change and as the distributions and abundances of pollinators change, and as plant pathogens and pests become more prevalent or emerge in new places as a result of global warming (91, 92). *Health and Well-Being (SDG 3)* is made more challenging by tropical illnesses spreading to new areas (58) and changes in food security and the distribution of economic wealth on local, regional, and global scales. Moreover, human well-being is also related to many other facets of society and culture, including attachment to place (56, 93) and the living environment found around us. The mental health of indigenous and rural communities, in particular, may be affected as species redistribution alters the capacity for traditional practices, subsistence, or local industries. Effective *Climate Action (SDG 13)* necessitates accounting for the direct and indirect influences of shifting organisms and associated feedbacks on our biosphere, yet these processes and feedbacks are rarely accounted for in projections of future climate. Sustainable management and the conservation of *Life Below Water* and *Life on Land (SDGs 14 & 15)* are unlikely to be effective unless climate-driven alterations in species ranges and their profound ecosystem consequences are accounted for.

Managing for movement

Under extensive reshuffling of the world's biota, how should conservation goals and strategies for policy and implementation be developed that maximize long-term resilience of biodiversity and human systems? How should natural resource management across diverse, multi-use, multiscale land and seascapes be integrated to maximize resilience of both human and natural systems? How should specific threats and stressors (including their interactions) be managed while minimizing impacts on valued ecosystem assets? For the scientific community to help develop mitigation and adaptation strategies in the face of widespread change in species distribution and ecosystem functioning, a better understanding of the mechanisms underlying such changes is needed. Scientists also need access to real-time data streams, and to integrate this information into decision-support frameworks. Moreover, scientists and their institutions need to rapidly communicate advances and outcomes to the broader public and to policy makers. However, the natural world responds in dynamic and unpredictable ways and the phenomenon of species redistribution is not, nor will it ever be, fully understood or completely predictable. This uncertainty necessitates flexible and dynamic governance so adaptation to changing conditions can be rapid, maximizing opportunities and minimizing negative consequences.

Underlying biological processes

Because knowledge of the biological and ecological processes underlying resilience of organisms to predicted average and extreme environmental conditions is limited, the traits on which natural/anthropogenic selection will act are uncertain. For example, specific physiological mechanisms have been hypothesized to underlie the thermal ranges of ectothermic organisms (94), yet a lack of universality in the proposed mechanisms highlights a need for novel, multidisciplinary investigations (see 95). Large-scale, multi-generational experimental research programs are required to provide a robust understanding of the adaptive responses of organisms to environmental change, and to determine the heritability of key traits, as recently has been achieved for sea turtles (96). Modeling approaches, lab and field-based experimental manipulations, and field-based monitoring programs need to be combined with more effective policy communication to understand and implement responses to species redistributions.

Monitoring programs

To best adjust to species redistributions, gaps in understanding need to be acknowledged and filled through hypothesis testing. Our understanding is weakest in poorly surveyed regions such as the tropics and Antarctica (8). As range shifts continue to unfold, there will be opportunities to refine our understanding of the process, but taking advantage of these opportunities requires access to consistent, high quality, near-real-time data on a series of environmental and biological parameters (97).

The current absence of a global, comprehensive, coordinated biodiversity monitoring system is a major obstacle to our understanding of climate change implications for natural systems. Thus far there has been extensive global cooperation and progress in terms of coordinating the collection and the distribution of physical and chemical environmental monitoring data. For example, the Global Climate Observing System (GCOS) facilitated international agreement and a global commitment towards consistent monitoring of climate variables, ultimately supporting the development of spatio-temporally explicit and uncertainty-explicit predictions about changes in our climate (98). Ongoing efforts through the Group on Earth Observation Biodiversity Observation Network (GEO BON) and the Intergovernmental Oceanographic Commission Global Ocean Observing System (IOC GOOS) are beginning to implement the use of Essential Biodiversity Variables (EBV's) (41) and ecosystem Essential Ocean Variables (eEOV's) (99) respectively, but the process is slow and under-resourced. A global, robust biodiversity monitoring system that successfully integrates field and remote sensing data could significantly

improve our ability to manage the changes to come, while potentially driving faster mitigation measures (*100*).

Incorporating species on the move into integrated assessment models

Understanding underlying biological processes and having access to real-time data is necessary but not sufficient for informed responses. Improved capacity to model linkages and feedbacks between species range-shifts and ecosystem functioning, food security, human health, and the climate is required. Modeling is essential to reliably project the potential impacts of alternative scenarios and policy options on human well-being, as the basis for evidence-based policy and decision support (*101*). One avenue forward is to incorporate species redistribution and its associated impacts into integrated assessment models (IAMs; *102*), used widely within the climate science community, and now being rapidly mobilized and extended to address synergies and trade-offs between multiple SDGs (*103*). IAMs offer a promising approach for connecting processes, existing data, and scenarios of demographic, social, and economic change and governance. Although species distribution models are commonplace, advances are needed to connect species redistribution with ecosystem integrity (e.g., *104*) and feedbacks between humans and the biosphere.

Communication for public and policy

How does the scientific community engage effectively with the public on the issue of species redistribution and its far-reaching impacts? Part of the answer could be citizen science and participatory observing approaches, in which community members are directly involved in data

collection and interpretation (105). These are tools that can help address both data gaps and communication gaps (100). When properly designed and carefully tailored to local issues, such approaches can provide quality data, cost-effectively and sustainably, while simultaneously building capacity among local constituents and prompting practical and effective management interventions (e.g., 106).

Concluding remarks

The breadth and complexity of the issues associated with the global redistribution of species driven by changing climate is creating profound challenges, with species movements already affecting societies and regional economies from the tropics to polar regions. Despite mounting evidence for these impacts, current global goals, policies, and international agreements do not sufficiently consider species range-shifts in their formulation or targets. Enhanced awareness, supported by appropriate governance, will provide the best chance of minimizing negative consequences while maximizing opportunities arising from species movements – movements that with or without effective emission reduction will continue for the foreseeable future owing to the inertia in the climate system.

References

- 1. M. B. Davis, R. G. Shaw, Range Shifts and Adaptive Responses to Quaternary Climate Change. *Science* **292**, 673-679 (2001).
- 2. B. R. Rosen, "Reef coral biogeography and climate through the late Cainozoic: just islands in the sun or a critical pattern of islands" in Fossils and climate, P.J. Brenchley Ed. (Geol. J. Special Issue 11, Wiley, Chichester, 1984), pp 201-262.
- 3. N. S. Diffenbaugh, C. B. Field, Changes in Ecologically Critical Terrestrial Climate Conditions. *Science* **341**, 486-492 (2013).
- 4. D. B. Kemp, K. Eichenseer, W. Kiessling, Maximum rates of climate change are systematically underestimated in the geological record. *Nat Commun* **6**, (2015).
- 5. I.-C. Chen, J. K. Hill, R. Ohlemüller, D. B. Roy, C. D. Thomas, Rapid Range Shifts of Species Associated with High Levels of Climate Warming. *Science* **333**, 1024-1026 (2011).
- 6. E. S. Poloczanska *et al.*, Global imprint of climate change on marine life. *Nature Clim. Change* **3**, 919-925 (2013).
- 7. Conservation of Arctic Flora and Fauna (CAFF), "Arctic Biodiversity Assessment: Report for Policy Makers," (Akureyri, Iceland, 2013, http://www.arcticbiodiversity.is/the-report/report/report-for-policy-makers).
- 8. J. Lenoir, J. C. Svenning, Climate-related range shifts a global multidimensional synthesis and new research directions. *Ecography* **38**, 15-28 (2015).
- 9. A. M. Lawing, P. D. Polly, Pleistocene Climate, Phylogeny, and Climate Envelope Models: An Integrative Approach to Better Understand Species' Response to Climate Change. *PLoS ONE* **6**, e28554 (2011).
- 10. IPCC, "Climate Change 2014: Synthesis Report. Contribution of Working Groups I, II and III to the Fifth Assessment Report of the Intergovernmental Panel on Climate Change" (Geneva, Switzerland, 2014, https://www.ipcc.ch/report/ar5/syr/).
- 11. UNFCCC Conference of the Parties (COP), "Paris Agreement FCCC/CP/2015/L.9/Rev.1," (2015).
- 12. S. E. Williams, L. P. Shoo, J. L. Isaac, A. A. Hoffmann, G. Langham, Towards an Integrated Framework for Assessing the Vulnerability of Species to Climate Change. *PLoS Biol* **6**, e325 (2008).
- 13. A. E. Bates et al., Defining and observing stages of climate-mediated range shifts in marine systems. Glob. Environ. Change **26**, 27-38 (2014).
- 14. A. T. Peterson *et al.*, *Ecological Niches And Geographic Distributions (MPB-49)*. Monographs In Population Biology (Princeton University Press, 2011).
- 15. M. P. Berg *et al.*, Adapt or disperse: understanding species persistence in a changing world. *Global Change Biol.* **16**, 587-598 (2010).
- 16. C. J. B. Sorte, S. L. Williams, J. T. Carlton, Marine range shifts and species introductions: comparative spread rates and community impacts. *Global Ecol. Biogeogr.* **19**, 303-316 (2010).
- 17. I.-C. Chen *et al.*, Elevation increases in moth assemblages over 42 years on a tropical mountain. *Proc. Natl. Acad. Sci. U.S.A.* **106**, 1479-1483 (2009).
- 18. N. K. Dulvy *et al.*, Climate change and deepening of the North Sea fish assemblage: a biotic indicator of warming seas. *J. Appl. Ecol.* **45**, 1029-1039 (2008)..
- 19. B. R. Scheffers, T. A. Evans, S. E. Williams, D. P. Edwards, Microhabitats in the tropics buffer temperature in a globally coherent manner. *Biol. Lett.* **10**, (2014).
- 20. J. Lenoir *et al.*, Going against the flow: potential mechanisms for unexpected downslope range shifts in a warming climate. *Ecography* **33**, 295-303 (2010).
- 21. F. Valladares *et al.*, The effects of phenotypic plasticity and local adaptation on forecasts of species range shifts under climate change. *Ecol. Lett.* **17**, 1351-1364 (2014).
- 22. M. B. Araújo et al., Heat freezes niche evolution. Ecol. Lett. 16, 1206-1219 (2013).
- 23. S. E. Gilman, M. C. Urban, J. Tewksbury, G. W. Gilchrist, R. D. Holt, A framework for community interactions under climate change. *Trends Ecol. Evol.* **25**, 325-331 (2010).
- 24. A. Vergés *et al.*, The tropicalization of temperate marine ecosystems: climate-mediated changes in herbivory and community phase shifts. *Proc. R. Soc. Lond., B, Biol. Sci.* **281**, (2014).
- 25. A. E. Cahill *et al.*, How does climate change cause extinction? *Proc. R. Soc. Lond., B, Biol. Sci.* **280**, (2013).
- 26. R. B. Aronson *et al.*, No barrier to emergence of bathyal king crabs on the Antarctic shelf. *Proc. Natl. Acad. Sci. U.S.A.* **112**, 12997-13002 (2015).
- 27. O. E. Sala *et al.*, Global Biodiversity Scenarios for the Year 2100. *Science* **287**, 1770-1774 (2000).

- P. L. Zarnetske, D. K. Skelly, M. C. Urban, Biotic Multipliers of Climate Change. Science 336, 1516-1518 (2012).
- 29. K. C. Cavanaugh *et al.*, Poleward expansion of mangroves is a threshold response to decreased frequency of extreme cold events. *Proc. Natl. Acad. Sci. U.S.A.* **111**, 723-727 (2014).
- 30. A. Verges *et al.*, Long-term empirical evidence of ocean warming leading to tropicalization of fish communities, increased herbivory, and loss of kelp. *Proc. Natl. Acad. Sci. U S A* **113**, 13791-13796 (2016).
- 31. T. Wernberg *et al.*, Climate-driven regime shift of a temperate marine ecosystem. *Science* **353**, 169-172 (2016).
- 32. A. S. Weed, M. P. Ayres, J. A. Hicke, Consequences of climate change for biotic disturbances in North American forests. *Ecol. Monogr.* **83**, 441-470 (2013).
- 33. M. Fossheim *et al.*, Recent warming leads to a rapid borealization of fish communities in the Arctic. *Nat. Clim. Change* **5**, 673-677 (2015).
- H. W. Paerl, V. J. Paul, Climate change: Links to global expansion of harmful cyanobacteria. *Water Res.* 46, 1349-1363 (2012).
- 35. L. M. Ochoa-Ochoa, P. Rodríguez, F. Mora, O. Flores-Villela, R. J. Whittaker, Climate change and amphibian diversity patterns in Mexico. *Biol. Conserv.***150**, 94-102 (2012).
- 36. L. Buisson, G. Grenouillet, S. Villéger, J. Canal, P. Laffaille, Toward a loss of functional diversity in stream fish assemblages under climate change. *Global Change Biol.* **19**, 387-400 (2013).
- 37. T. H. Oliver *et al.*, Biodiversity and Resilience of Ecosystem Functions. *Trends Ecol. Evol.* **30**, 673-684 (2015).
- 38. J. R. Malcolm, C. Liu, R. P. Neilson, L. Hansen, L. E. E. Hannah, Global warming and extinctions of endemic species from biodiversity hotspots. *Conserv. Biol.* **20**, 538-548 (2006).
- 39. I. M. D. Maclean, R. J. Wilson, Recent ecological responses to climate change support predictions of high extinction risk. *Proc. Natl. Acad. Sci. U.S.A.* **108**, 12337-12342 (2011).
- 40. M. C. Urban, Accelerating extinction risk from climate change. *Science* **348**, 571-573 (2015).
- 41. H. M. Pereira et al., Essential Biodiversity Variables. Science 339, 277-278 (2013).
- 42. S. Dullinger *et al.*, Extinction debt of high-mountain plants under twenty-first-century climate change. *Nat. Clim. Change* **2**, 619-622 (2012).
- 43. J. A. E. Stewart *et al.*, Revisiting the past to foretell the future: summer temperature and habitat area predict pika extirpations in California. *J. Biogeogr.* **42**, 880-890 (2015)..
- 44. I. Gynther, N. Waller, L. K.-P. Leung, "Confirmation of the extinction of the Bramble Cay melomys Melomys rubicola on Bramble Cay, Torres Strait: results and conclusions from a comprehensive survey in August–September 2014 " (Unpublished report to the Department of Environment and Heritage Protection, Queensland Government, Brisbane, 2016).
- 45. S. Finnegan *et al.*, Paleontological baselines for evaluating extinction risk in the modern oceans. *Science* **348**, 567-570 (2015).
- 46. C. J. Brown *et al.*, Ecological and methodological drivers of species' distribution and phenology responses to climate change. *Global Change Biol.* **22**, 1548-1560 (2016).
- 47. J. S. Compton, Pleistocene sea-level fluctuations and human evolution on the southern coastal plain of South Africa. *Quat. Sci. Rev.* **30**, 506-527 (2011).
- 48. J. D. Bell *et al.*, Mixed responses of tropical Pacific fisheries and aquaculture to climate change. *Nat. Clim. Change* **3**, 591-599 (2013).
- 49. M. Hanewinkel, D. A. Cullmann, M.-J. Schelhaas, G.-J. Nabuurs, N. E. Zimmermann, Climate change may cause severe loss in the economic value of European forest land. *Nat. Clim. Change* **3**, 203-207 (2013).
- 50. E. Civantos, W. Thuiller, L. Maiorano, A. Guisan, M. B. Araújo, Potential Impacts of Climate Change on Ecosystem Services in Europe: The Case of Pest Control by Vertebrates. *BioScience* **62**, 658-666 (2012).
- 51. B. M. Campbell *et al.*, Reducing risks to food security from climate change. *Glob. Food Sec* **11**, 34-43 (2016).
- M. Baca, P. L\u00e4derach, J. Haggar, G. Schroth, O. Ovalle, An Integrated Framework for Assessing Vulnerability to Climate Change and Developing Adaptation Strategies for Coffee Growing Families in Mesoamerica. *PLoS ONE* 9, e88463 (2014).
- 53. D. C. Gledhill *et al.*, Collaborative approaches to accessing and utilising historical citizen science data: a case-study with spearfishers from eastern Australia. *Mar. Freshw. Res.* **66**, 195-201 (2014)..
- 54. J. Ruiz, L. Prieto, D. Astorga, A model for temperature control of jellyfish (Cotylorhiza tuberculata) outbreaks: A causal analysis in a Mediterranean coastal lagoon. *Ecol. Modell.* **233**, 59 (2012).

- 55. S. D. Ling, C. R. Johnson, S. D. Frusher, K. R. Ridgway, Overfishing reduces resilience of kelp beds to climate-driven catastrophic phase shift. *Proc. Natl. Acad. Sci. U.S.A.* **106**, 22341-22345 (2009).
- 56. T. Mustonen, Communal visual histories to detect environmental change in northern areas: Examples of emerging North American and Eurasian practices. *Ambio* **44**, 766-777 (2015).
- 57. K. E. Jones *et al.*, Global trends in emerging infectious diseases. *Nature* **451**, 990-993 (2008).
- 58. X. Wu, Y. Lu, S. Zhou, L. Chen, B. Xu, Impact of climate change on human infectious diseases: Empirical evidence and human adaptation. *Environ. Int.* **86**, 14-23 (2016).
- 59. "Malaria Fact Sheet," WHO (2016, http://www.who.int/mediacentre/factsheets/fs094/en/).
- 60. A. S. Siraj *et al.*, Altitudinal Changes in Malaria Incidence in Highlands of Ethiopia and Colombia. *Science* **343**, 1154-1158 (2014).
- 61. L. V. Weatherdon, A. K. Magnan, A. D. Rogers, U. R. Sumaila, W. W. L. Cheung, Observed and projected impacts of climate change on marine fisheries, aquaculture, coastal tourism, and human health: an update. *Front. Mar. Sci.* **3**, (2016).
- 62. J. J. Wiens, Climate-Related Local Extinctions Are Already Widespread among Plant and Animal Species. *PLoS Biol.* **14**, e2001104 (2016).
- 63. O. S. Astthorsson, H. Valdimarsson, A. Gudmundsdottir, G. J. Óskarsson, Climate-related variations in the occurrence and distribution of mackerel (Scomber scombrus) in Icelandic waters. *ICES J. Mar. Sci.* **69**, 1289-1297 (2012).
- 64. M. Brambilla, P. Pedrini, A. Rolando, D. E. Chamberlain, Climate change will increase the potential conflict between skiing and high-elevation bird species in the Alps. *J. Biogeogr.*, (2016), doi:10.1111/jbi.12796.
- 65. I. C. Prentice, S. Williams, P. Friedlingstein, "Biosphere feedbacks and climate change," *Grantham Institute Briefing paper No 12* (Imperial College London, 2015).
- 66. W. V. Reid *et al.*, Earth System Science for Global Sustainability: Grand Challenges. *Science* **330**, 916-917 (2010).
- 67. F. S. Chapin *et al.*, Role of Land-Surface Changes in Arctic Summer Warming. *Science* **310**, 657-660 (2005).
- 68. R. G. Pearson *et al.*, Shifts in Arctic vegetation and associated feedbacks under climate change. *Nat. Clim. Change* **3**, 673-677 (2013).
- 69. A. L. Swann, I. Y. Fung, S. Levis, G. B. Bonan, S. C. Doney, Changes in Arctic vegetation amplify highlatitude warming through the greenhouse effect. *Proc. Natl. Acad. Sci. U.S.A.* **107**, 1295-1300 (2010).
- 70. M. P. Cox *et al.*, Amazonian forest dieback under climate-carbon cycle projections for the 21st century. *Theor. Appl. Climatol.* **78**, 137-156 (2004).
- 71. R. A. Garcia, M. Cabeza, C. Rahbek, M. B. Araújo, Multiple Dimensions of Climate Change and Their Implications for Biodiversity. *Science* **344**, (2014).
- T. J. Cudmore, N. Björklund, A. L. Carroll, B. Staffan Lindgren, Climate change and range expansion of an aggressive bark beetle: evidence of higher beetle reproduction in naïve host tree populations. *J. Appl. Ecol.* 47, 1036-1043 (2010).
- 73. E. S. Kasischke, M. R. Turetsky, Recent changes in the fire regime across the North American boreal region—Spatial and temporal patterns of burning across Canada and Alaska. *Geophys. Res. Lett.* **33**, L09703 (2006)..
- 74. J. Chen *et al.*, Microclimate in Forest Ecosystem and Landscape Ecology: Variations in local climate can be used to monitor and compare the effects of different management regimes. *BioScience* **49**, 288-297 (1999).
- 75. D. Blok *et al.*, The response of Arctic vegetation to the summer climate: relation between shrub cover, NDVI, surface albedo and temperature. *Environ. Res. Lett.* **6**, 035502 (2011).
- 76. C. L. Sabine et al., The Oceanic Sink for Anthropogenic CO2. Science 305, 367-371 (2004).
- 77. A. Yool, E. E. Popova, A. C. Coward, Future change in ocean productivity: Is the Arctic the new Atlantic? *J. Geophys. Res.* **120**, 7771-7790 (2015).
- 78. J. J. Polovina, P. A. Woodworth, Declines in phytoplankton cell size in the subtropical oceans estimated from satellite remotely-sensed temperature and chlorophyll, 1998–2007. *Deep Sea Res. Part II Top. Stud. Oceanogr.* **77-80**, 82-88 (2012).
- 79. K. E. Kohfeld, C. L. Quéré, S. P. Harrison, R. F. Anderson, Role of Marine Biology in Glacial-Interglacial CO2 Cycles. *Science* **308**, 74-78 (2005).
- 80. P. C. Reid et al., Impacts of the Oceans on Climate Change. Adv. Mar. Biol. 56, 1-150 (2009).

- 81. O. W. Wingenter *et al.*, Unexpected consequences of increasing CO2 and ocean acidity on marine production of DMS and CH2CII: Potential climate impacts. *Geophys. Res. Lett.* **34**, (2007).
- 82. J. H. Martin, Glacial-interglacial CO2 change: The Iron Hypothesis. *Paleoceanography* 5, 1-13 (1990).
- 83. S. A. Robinson, D. J. Erickson, Not just about sunburn the ozone hole's profound effect on climate has significant implications for Southern Hemisphere ecosystems. *Global Change Biol.* **21**, 515-527 (2015).
- 84. P. McCormack, J. McDonald, Adaptation strategies for biodiversity conservation: has Australian law got what it takes? *Environ. Plann. Law J.* **31**, 114-136 (2014).
- 85. A. A. Burbidge *et al.*, Is Australia ready for assisted colonization?: Policy changes required to facilitate translocations under climate change. *Pac. Conserv. Biol.***17**, 259-269 (2011).
- 86. A. Ricciardi, D. Simberloff, Assisted colonization: good intentions and dubious risk assessment. *Trends Ecol. Evol.* **24**, 476-477 (2009).
- 87. A. Reside *et al.*, "Climate change refugia for terrestrial biodiversity: Defining areas that promote species persistence and ecosystem resilience in the face of global climate change" (National Climate Change Adaptation Research Facility, Gold Coast, 2013).
- 88. J. McDonald, M. C. Styles, Legal Strategies for Adaptive Management under Climate Change. J. Environ. Law 26, 25-53 (2014).
- 89. A. J. Hobday *et al.*, Dynamic Ocean Management: Integrating Scientific and Technological Capacity with Law, Policy and Management *Stanford Environ. Law J.* **33**, (2014).
- 90. H. C. J. Godfray *et al.*, Food Security: The Challenge of Feeding 9 Billion People. *Science* **327**, 812-818 (2010).
- 91. S. J. Hegland, A. Nielsen, A. Lázaro, A.-L. Bjerknes, Ø. Totland, How does climate warming affect plant-pollinator interactions? *Ecol. Lett.* **12**, 184-195 (2009).
- 92. D. P. Bebber, M. A. T. Ramotowski, S. J. Gurr, Crop pests and pathogens move polewards in a warming world. *Nature Clim. Change* **3**, 985-988 (2013).
- 93. W. N. Adger, J. Barnett, K. Brown, N. Marshall, K. O'Brien, Cultural dimensions of climate change impacts and adaptation. *Nature Clim. Change* **3**, 112-117 (2013).
- 94. H. O. Pörtner et al., "Ocean systems," Climate Change 2014: Impacts, Adaptation, and Vulnerability. Part A: Global and Sectoral Aspects. Contribution of Working Group II to the Fifth Assessment Report of the Intergovernmental Panel on Climate Change (Cambridge University Press, Cambridge, United Kingdom and New York, NY, USA, 2014).
- 95. T. D. Clark, E. Sandblom, F. Jutfelt, Aerobic scope measurements of fishes in an era of climate change: respirometry, relevance and recommendations. *J. Exp. Biol.* **216**, 2771-2782 (2013).
- 96. J. N. Tedeschi *et al.*, Heritable variation in heat shock gene expression: a potential mechanism for adaptation to thermal stress in embryos of sea turtles. *Proc. R. Soc. Lond., B, Biol. Sci.* **283**, (2016).
- 97. N. Pettorelli *et al.*, Satellite remote sensing for applied ecologists: opportunities and challenges. *J. Appl. Ecol.***51**, 839-848 (2014).
- 98. S. Bojinski *et al.*, The Concept of Essential Climate Variables in Support of Climate Research, Applications, and Policy. *Bull. Am. Meteorol. Soc.* **95**, 1431-1443 (2014).
- 99. A. J. Constable *et al.*, Developing priority variables ("ecosystem Essential Ocean Variables" eEOVs) for observing dynamics and change in Southern Ocean ecosystems. *J. Mar. Syst.* **161**, 26-41 (2016).
- 100. N. Pettorelli *et al.*, Framing the concept of satellite remote sensing essential biodiversity variables: challenges and future directions. *Remote Sens. Ecol. Conserv.*, (2016), doi:10.1002/rse2.15.
- 101. IPBES, "Summary for policymakers of the methodological assessment of scenarios and models of biodiversity and ecosystem services of the Intergovernmental Science-Policy Platform on Biodiversity and Ecosystem Services" (Secretariat of the Intergovernmental Science-Policy Platform on Biodiversity and Ecosystem Services, Bonn, Germany, 2016; http://www.ipbes.net/resources/publications/13).
- 102. M. Harfoot *et al.*, Integrated assessment models for ecologists: the present and the future. *Global Ecol. Biogeogr.* **23**, 124-143 (2014).
- 103. D. P. van Vuuren *et al.*, Pathways to achieve a set of ambitious global sustainability objectives by 2050: Explorations using the IMAGE integrated assessment model. *Technol. Forecast. Soc. Change* **98**, 303-323 (2015).
- P. Lehodey, I. Senina, R. Murtugudde, A spatial ecosystem and populations dynamics model (SEAPODYM) – Modeling of tuna and tuna-like populations. Prog. Oceanogr. 78, 304-318 (2008).
- 105. R. Bonney et al., Next steps for citizen science. Science 343, 1436-1437 (2014).
- 106. F. Danielsen *et al.*, A Multicountry Assessment of Tropical Resource Monitoring by Local Communities. *BioScience* 64, 236-251 (2014).

- 107. B. Forbes, "Arctic Vegetation Cover: Patterns, Processes and Expected Change" in *The New Arctic*, B. Evengård, J. N. Larsen, P. Öyvind, Eds. (Springer, 2015).
- 108. G. B. Hill, G. H. R. Henry, Responses of High Arctic wet sedge tundra to climate warming since 1980. *Global Change Biol.* **17**, 276-287 (2011).
- 109. D. Verbyla, The greening and browning of Alaska based on 1982-2003 satellite data. *Glob. Ecol. Biogeogr.* 17, 547–555 (2008).
- 110. E. Post *et al.*, Ecological Dynamics Across the Arctic Associated with Recent Climate Change. *Science* **325**, 1355-1358 (2009).
- 111. IPCC, "Climate Change 2014: Impacts, Adaptation, and Vulnerability. Part A: Global and Sectoral Aspects. Contribution of Working Group II to the Fifth Assessment Report of the Intergovernmental Panel on Climate Change" (Cambridge Univ. Press, Cambridge, UK and New York, NY 2014).
- 112. P. Martens *et al.*, Climate change and future populations at risk of malaria. *Glob. Environ. Change* **9**, S89-S107 (1999).
- 113. K. D. Lafferty, The ecology of climate change and infectious diseases. *Ecology* **90**, 888-900 (2009).
- 114. S. J. Ryan *et al.*, Mapping Physiological Suitability Limits for Malaria in Africa Under Climate Change. *Vector-Borne and Zoonotic Diseases* **15**, 718-725 (2015).
- 115. S. I. Hay *et al.*, Climate change and the resurgence of malaria in the East African highlands. *Nature* **415**, 905-909 (2002).
- 116. C. Caminade *et al.*, Impact of climate change on global malaria distribution. *Proc. Natl. Acad. Sci. U.S.A.* 111, 3286-3291 (2014).
- 117. "World health report: Executive summary," WHO (1996, http://www.who.int/whr/1996/media_centre/executive_summary1/en/index9.html).
- 118. K. D. Tape, D. D. Gustine, R. W. Ruess, L. G. Adams, J. A. Clark, Range Expansion of Moose in Arctic Alaska Linked to Warming and Increased Shrub Habitat. *PLoS ONE* **11**, e0152636 (2016).
- 119. J. T. Kerr *et al.*, Climate change impacts on bumblebees converge across continents. *Science* **349**, 177-180 (2015).
- 120. N. Morueta-Holme *et al.*, Strong upslope shifts in Chimborazo's vegetation over two centuries since Humboldt. *Proc. Natl. Acad. Sci. U.S.A.* **112**, 12741-12745 (2015).
- R. D. Loyola, P. Lemes, F. V. Faleiro, J. Trindade-Filho, R. B. Machado, Severe Loss of Suitable Climatic Conditions for Marsupial Species in Brazil: Challenges and Opportunities for Conservation. *PLoS ONE* 7, e46257 (2012).
- 122. S. A. Robinson, J. Wasley, A. K. Tobin, Living on the edge plants and global change in continental and maritime Antarctica. *Global Change Biol.***9**, 1681-1717 (2003).
- 123. C. Baker-Austin *et al.*, Emerging Vibrio risk at high latitudes in response to ocean warming. *Nature Clim. Change* **3**, 73-77 (2013).
- 124. L. Comte, G. Grenouillet, Do stream fish track climate change? Assessing distribution shifts in recent decades. *Ecography* **36**, 1236-1246 (2013).
- 125. C. Toulmin, K. Brock, "Desertification in the Sahel: local pratice meets global narrative" in *The End of Desertification*?, R. Behnke, M. Mortimore, Eds. (Springer-Verlag, Berlin, 2016), pp. 37–63.
- 126. W. M. Potts *et al.*, Ocean warming, a rapid distributional shift, and the hybridization of a coastal fish species. *Global Change Biol.* **20**, 2765-2777 (2014).
- 127. C. J. Raxworthy *et al.*, Extinction vulnerability of tropical montane endemism from warming and upslope displacement: a preliminary appraisal for the highest massif in Madagascar. *Global Change Biol.* **14**, 1703-1720 (2008).
- 128. P. Lloyd, É. E. Plagányi, S. J. Weeks, M. Magno-Canto, G. Plagányi, Ocean warming alters species abundance patterns and increases species diversity in an African sub-tropical reef-fish community. *Fish. Oceanogr.* **21**, 78-94 (2012).
- 129. Y. Serisawa, Z. Imoto, T. Ishikawa, M. Ohno, Decline of the *Ecklonia cava* population associated with increased seawater temperatures in Tosa Bay, southern Japan. *Fisheries Sci.* **70**, 189-191 (2004).
- 130. H. Yamano, K. Sugihara, K. Nomura, Rapid poleward range expansion of tropical reef corals in response to rising sea surface temperatures. *Geophys. Res. Lett.* **38**, (2011).
- 131. E. Vivekanandan, M. Rajagopalan, N. G. K. Pillai, "Recent trends in sea surface temperature and its impact on oil sardine" in *Global Climate Change and Indian Agriculture*. (Indian Council of Agricultural Research, chap. 20, New Delhi, 2009), pp. 89-92.

- 132. S. E. Williams *et al.*, "Species resilience: the key to understanding biodiversity in the rainforests of the Australian Wet Tropics" (Report to the National Environmental Research Program, Reef and Rainforest Research Centre Limited, Cairns, 2014).
- 133. R. H. Taylor, P. R. Wilson, Recent increase and southern expansion of Adelie penguin populations in the Ross Sea, Antarctica, related to climatic warming. *N. Z. J. Ecol.* **14**, 25-29 (1990).
- 134. United Nations Sustainable Development Goals. (<u>http://www.un.org/sustainabledevelopment/sustainable-development-goals/</u>).
- 135. M. Schultz, T. D. Tyrrell, T. Ebenhard, "The 2030 Agenda and Ecosystems A discussion paper on the links between the Aichi Biodiversity Targets and the Sustainable Development Goals," (SwedBio at Stockholm Resilience Centre, Stockholm, Sweden, 2016).

Acknowledgments: We thank the attendees of the international *Species on the Move* conference held in Hobart, Tasmania February 2016. GP, EW and TW were supported by ARC FF's (FT140100596, FT 110100597 and FT 110100174 respectively). RAG's participation was made possible by the South African National Research Foundation (KIC 98457 and Blue Skies 449888). MAJ was funded by Yale Climate and Energy Institute. TM's participation was supported by the (WAPEAT) (Finnish Academy 263465) Project. JMP was funded by the ARC Centre of Excellence for Coral Reef Studies and ARC DP130100250, JMSt was supported by ARC DP150101491 and SAR was funded by ARC DP110101714. Antonia Cooper (IMAS) assisted with the figures. The workshop and conference leading to this paper were supported by UTAS, IMAS, NOAA Fisheries Service, CSIRO, NCCARF Natural Ecosystems Network, The Ian Potter Foundation, Antarctic Climate & Ecosystems Cooperative Research Centre and the ARC Centre of Excellence for Environmental Decisions.

Figure legends

Fig. 1. Climate-driven changes in the distribution of life on Earth are impacting ecosystem health, human well-being, and the dynamics of climate change, challenging local and regional systems of governance. Examples of documented and predicted climate-driven changes in the distribution of species throughout marine, terrestrial, and freshwater systems of the globe in tropical, temperate, and polar regions. Details of the impacts associated with each of these changes in distribution are given in Table S1, according to the numbered key, and the links to specific Sustainable Development Goals are given in Table S2.

Fig. 2. Species on the move drive greening of the Arctic. Changes in species distribution can lead to climate feedbacks, changes in ecosystem services, and impacts on human societies, with feedbacks and linkages between each of these dimensions, illustrated here through climatedriven changes in Arctic vegetation. See Fig. 4 for a more comprehensive description of the direct and indirect climate feedbacks.

Fig. 3: Mosquito species on the move as vectors of disease. Climate change has facilitated an increase in the distribution of disease vectors, with significant human cost and associated governance challenges. The bars on the human well-being graph represent the minimum and maximum range, and the boxes depict the 25th, 50th and 75th percentile of the distribution.

Fig. 4. Climate feedbacks and processes driven by the redistribution of plant species at high latitudes. Climate affects vegetation at high latitudes directly through climatic processes, but

also indirectly through pests like defoliators and bark beetles that are moving northward and upslope in boreal forests. Some processes increase warming (blue arrows), while others may serve to decrease warming (red arrows). Increasing shrub canopy cover in the Arctic at high latitudes may reduce soil temperatures locally through a buffering effect, potentially slowing down CO₂ carbon release due to permafrost degradation, thus acting to slow climate warming. However, greening of the Arctic also decreases albedo, which accelerates warming.

Supplementary Material

Table S1: Details of the impacts associated with each of the changes in distribution documented in Figure 1, according to the numbered key.

Table S2: Influence on achieving the Global Sustainable Development Goals of observed or

 predicted climate-driven changes in the distribution of species.

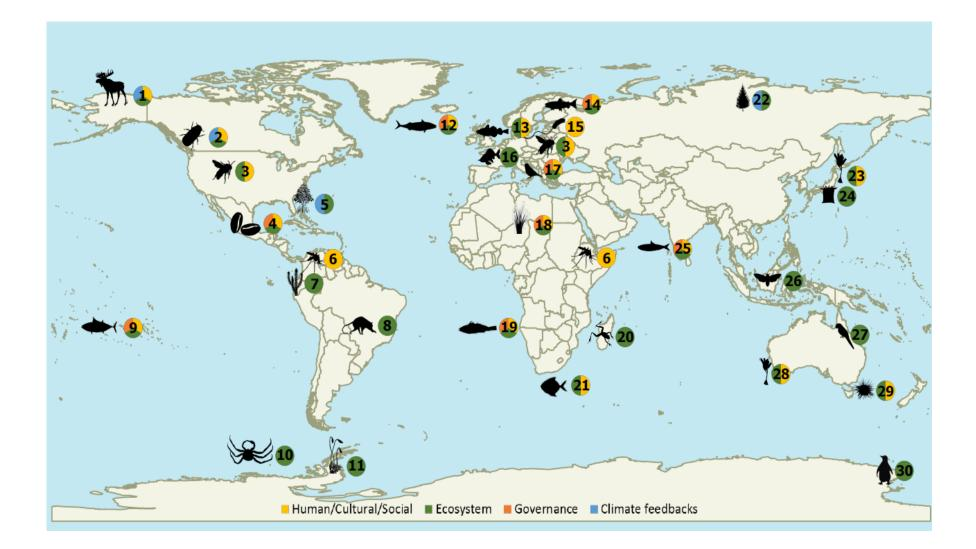
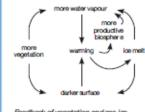


Figure 1

Climate change

Arctic surface air temperatures are rising at more than twice the global rate. This trend is attributed to human influence and predicted to accelerate over coming decades (10).



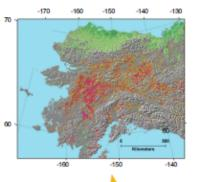
Feedback of vegetation and sea-ice processes on dimate in the Arctic (69).

Climate feedbacks

Increasingly denser and taller canopies of shrubs absorb higher fractions of the incoming shortwave radiation and have higher rates of evapo-transpiration (68,107). These changes trigger a positive feedback to regional atmospheric warming through reduced albedo and increased atmospheric water vapour concentrations.

Species range shifts

Recent decades have seen widespread and rapid shrub expansion in the Arctic tundra, an area typically dominated by low-growing plants, such as mosses, and lichens. Empirical evidence for ongoing greening of the Arctic comes from satellite imagery, historical photographs, long-term ecological monitoring, dendrochronology, and local testimonies (75). Although a complex set of interacting factors drives the observed changes in shrub abundance and distribution, regional warming has often been directly implicated (69), as well as climate change-induced sea ice reduction (108).



reation Slope: <.0.005 -0.0075--0.005 -0.0025--0 0-0.0025 0.0025-0 0.0025 0.005 -0.005 -0.005 -0.0075 -0.005

Linear trends in annual (1982-2003) maximum normalized diff erence vegetation index (MDVI) values for each pixel across Alaska (109).

Biological /ecosystem response

Shrub expansion leads to declines in species richness and abundance of shade-intolerant plant species, with cascading effects up the trophic chain (110). For example, caribou in North America and wild reindeer in Eurasia can be negatively impacted by declines in lichens, a critical winter forage (75). Ultimately, a large-scale shift towards a structurally novel ecosystem may be in the making.

Human well-being

Local communities' access to traditional travel routes and livelihood activities such as berry harvesting, reindeer herding or wildlife

hunting are affected (75), with implications for the local economy. In turn, reindeer herding can have a mitigating effect on shrub expansion (108). Image gredit: Showchange, 2016



Governance challenges

Local and regional management systems for wildlife resources will need to be restructured to enable adaptation to ongoing changes in the ecosystem. Participatory monitoring has great potential for facilitating prompt action (106).

Climate change

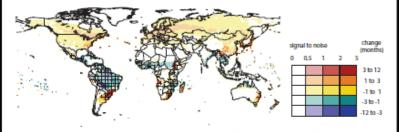
In areas inhabited by mosquitoes such as Aedes and Anopholes —important vectors for malaria, yellow fever, dengue, chikungunya, lymphatic flariasis and Japanese encephalitis—temperatures are rising and rainfall patterns are shifting, and these changes are predicted to continue (111).



Image credit: Anders Lindström

Species range shifts

Abundance and distribution of mosquitoes is limited by temperature and rainfall. Expansion of *Aedes* has been linked to warming, affecting potential for disease transmission (112, 113). The altitudinal distribution of malaria has shifted with increased temperature (60) and the shift is projected to continue (114). Areas suitable for disease transmission are expanding or shifting, as areas previously unsuitable become suitable for the vector to survive (60, 114) while the transmission season is also getting longer (115).



Projected changes in length of malaria transmission season between 1990 and 2080 under the rcp85 emissions scenario. The different saturations reflect the change in months and associated signal-to-noise ratio (y- and x-axis on the scale, respectively) (116).

Governance challenges

Early detection and possible eradication methods need to be put into place, while more accurate regional modelling should advise efficient resource allocation.

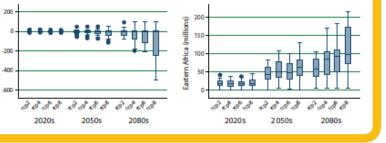
Human well-being

Africa (millions)

Western

Mosquitoes affect human health globally, causing vector-borne diseases and millions of deaths per year (117). With shifting mosquito ranges and disease transmission potential, new areas may become affected. Without mitigation, millions of people will be newly at risk, with severe secondary economic and social effects.

The estimated population at risk owing to climate change impacts on malaria distribution for three time periods for two contrasting regions in Africa (116).



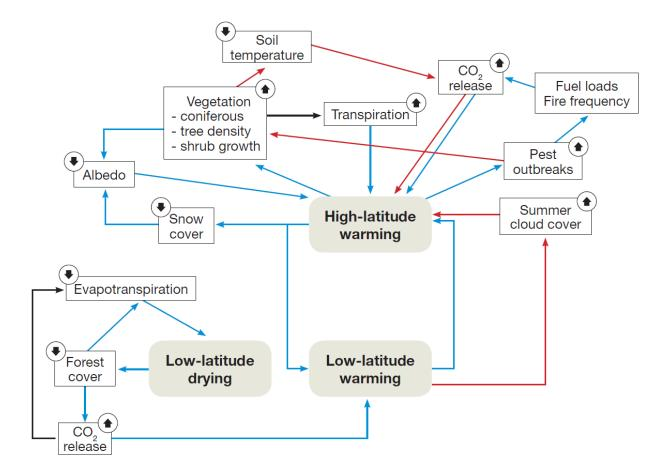


Figure 4