

# Long COVID and financial outcomes: evidence from four longitudinal population surveys

Rebecca Rhead (1,2,3) Jacques Wels (1,2,4) Bettina Moltrecht (1,2,3) Richard John Shaw (1,2,3) Richard Silverwood (1,2,4) Jingmin Zhu (1,2,3) (1,2,3) (1,2,3) Richard Silverwood (1,2,3) (Alun Hughes (1), <sup>8</sup> Nishi Chaturvedi (1), <sup>9</sup> Evangelia Demou (1), <sup>10</sup> Srinivasa Vittal Katikireddi (1), <sup>10</sup> George Ploubidis (1), <sup>11</sup>

#### ► Additional supplemental material is published online only. To view, please visit the journal online (https://doi.org/ 10.1136/jech-2023-221059).

For numbered affiliations see end of article.

#### Correspondence to

Dr Rebecca Rhead, Department of Psychological Medicine, King's College London, London, UK; rebecca.rhead@kcl.ac.uk

Received 30 June 2023

Accepted 22 January 2024

# ABSTRACT

Background Long-term sequelae of COVID-19 (long COVID) include muscle weakness, fatigue, breathing difficulties and sleep disturbance over weeks or months. Using UK longitudinal data, we assessed the relationship between long COVID and financial disruption.

Methods We estimated associations between long COVID (derived using self-reported length of COVID-19 symptoms) and measures of financial disruption (subjective financial well-being, new benefit claims, changes in household income) by analysing data from four longitudinal population studies, gathered during the first year of the pandemic. We employed modified Poisson regression in a pooled analysis of the four cohorts adjusting for a range of potential confounders, including pre-pandemic (pre-long COVID) factors.

**Results** Among the 20112 observations across four population surveys, 13% reported having COVID-19 with symptoms that impeded their ability to function normally—10.7% had such symptoms for <4 weeks (acute COVID-19), 1.2% had such symptoms for 4-12 weeks (ongoing symptomatic COVID-19) and 0.6% had such symptoms for >12 weeks (post-COVID-19 syndrome). We found that post-COVID-19 syndrome was associated with worse subjective financial wellbeing (adjusted relative risk ratios (aRRRs)=1.57, 95% CI=1.25, 1.96) and new benefit claims (aRRR=1.79, CI=1.27, 2.53). Associations were broadly similar across sexes and education levels. These results were not meaningfully altered when scaled to represent the population by age.

Conclusions Long COVID was associated with financial disruption in the UK. If our findings reflect causal effects, extending employment protection and financial support to people with long COVID may be warranted.

# Check for updates

© Author(s) (or their employer(s)) 2024. Re-use permitted under CC BY. Published by BMJ.

To cite: Rhead R, Wels J, Moltrecht B, et al. J Epidemiol Community Health Epub ahead of print: [please include Day Month Year]. doi:10.1136/jech-2023-221059

# INTRODUCTION

Many studies in hospitalised and community settings have identified that those with COVID-19 can continue to experience long-term symptoms such as muscle weakness, fatigue, breathing difficulties and sleep disturbance.<sup>1</sup> Pooled global prevalence of post-COVID-19 conditions is estimated to be 0.43%,<sup>2</sup> while recent estimates from the USA suggest a higher prevalence of 7.5%.<sup>3</sup> Such extended COVID-19 symptomatology over weeks or months has been termed 'long COVID'.

The UK's National Institute for Health and Care Excellence divides the duration of COVID-19

#### WHAT IS ALREADY KNOWN ON THIS TOPIC

 $\Rightarrow$  Existing studies have examined the health impact of long COVID, but specific associations with financial disruption are underexplored.

## WHAT THIS STUDY ADDS

 $\Rightarrow$  Using a large sample of data pooled across four population studies, this research identifies associations between long COVID and (1) subject financial well-being, (2) new benefit claims and (3) a potential decrease in household income, with the duration of symptoms playing a crucial role.

# HOW THIS STUDY MIGHT AFFECT RESEARCH. PRACTICE OR POLICY

 $\Rightarrow$  This study underscores the need for targeted policies and interventions to address the financial repercussions of long COVID, influencing both immediate research priorities and the development of comprehensive government-level support mechanisms.

symptoms into three categories: less than 4 weeks (acute COVID-19), 4-12 weeks (ongoing symptomatic COVID-19) and more than 12 weeks (post-COVID syndrome), with long COVID encompassing the latter two categories.<sup>4</sup> In the UK, long COVID prevalence estimates range from 13% in highly selected, community-based survey respondents with test-confirmed SARS-CoV-2 to approximately 71% among those hospitalised by the infection.<sup>5–8</sup> Given the scale of the pandemic, even a low proportion of individuals with long COVID will generate a major burden of enduring illness.910

Some long COVID symptoms can hinder an individual's ability to work, such as post-viral chronic fatigue, cardiopulmonary symptoms, anxiety and depression.<sup>11 12</sup> As poor health and disability carry penalties for income and employment,<sup>1</sup> the COVID-19 pandemic represents a potentially serious threat to both health and prosperity. A recent national registry-based study in Sweden of those receiving sickness benefits for COVID-19 between March AND August 2020 found that more than 1 in 10 subjects were on sick leave for over 12 weeks (indicating potential post-COVID syndrome). Of those receiving sickness benefits due to COVID-19, 13% were on sick leave for long COVID.<sup>14</sup> Long COVID might also have a financial impact on those who are not employed as managing symptoms can incur additional costs (medical costs, paying for additional care or support) and potentially delay or prevent re-entering the job market.

Research into how COVID-19 symptoms and chronicity have disrupted employment is ongoing. A number of studies have demonstrated that individuals who contracted mild or even asymptomatic cases are experiencing lasting symptoms with implications for their day-to-day lives, including their ability to work.<sup>15</sup> <sup>16</sup> An international, patient-led survey found that 45% of individuals with long COVID had reduced their workload and 22% were not working at the time of the survey due to their COVID-19-related health conditions.<sup>17</sup> Findings from the Opinions and Lifestyle Survey<sup>18</sup> conducted by the Office of National Statistics in Great Britain between April and June 2021 found that long COVID was associated with a negative impact on household finances<sup>19</sup>—44% of survey participants with long COVID said their work had been affected by the pandemic and 22% reported their household finances had been affected in some way. In PHOSP-COVID, a multicentre UK study of adults hospitalised due to COVID-19, only 29% felt fully recovered, 20% had a new disability and 19% experienced a health-related change in occupation up to 7 months post-discharge.<sup>20</sup> However, little is known about whether long COVID is associated with increased use of welfare benefits or a reduction in income.

Any financial disruption associated with COVID-19 is unlikely to impact everyone equally as underlying financial and health inequalities along dimensions such as sex and education may exacerbate the financial impact of ongoing COVID-19 symptoms.<sup>21</sup> Furthermore, adults with pre-existing mental health conditions are at an increased risk of contracting COVID-19 and are more likely to suffer from worse physical and mental health outcomes after infection.<sup>22</sup> Further research is needed to understand the effects of long COVID on financial well-being, particularly as many countries are entering a period of recession and cost of living pressures. We use data from four UK longitudinal population studies with rich pre-pandemic longitudinal data to investigate whether experiencing long COVID is associated with financial disruption and if these associations are modified by sex and education.

### METHODS

### Data

Data for this study come from four UK cohorts<sup>23–26</sup>:

- ▶ Millennium Cohort Study (MCS)<sup>27</sup>—18818 people born in the UK in the year 2000–2001.
- ► Next Steps (NS, formerly the Longitudinal Study of Young People in England)<sup>28</sup>—16000 people in England born in 1989–1990.
- ▶ 1970 British Cohort Study (BCS70)<sup>29</sup>—17000 people born in England, Scotland and Wales in a single week of 1970.
- ▶ 1958 National Child Development Study (NCDS)<sup>30</sup>—17415 people born in England, Scotland and Wales in a single week of 1958.

Cohort members were asked to participate in a series of COVID-19 surveys to understand the economic, social and health impacts of the COVID-19 crisis. Three waves of this COVID-19 survey were conducted between April 2020 and March 2021.<sup>31</sup>

### Exposure

Our exposure was long COVID which was derived from selfreported data from the third wave of the COVID-19 survey (February–March 2021) on the duration of symptoms following COVID-19. Participants were asked first if they had ever had COVID-19, if they indicated 'yes, confirmed by a positive test' or 'yes, based on strong personal suspicion or medical advice', they were asked how long they were unable to function as normal due to COVID-19 symptoms. From these responses, the following long-COVID categories were derived, reflecting acute, ongoing symptomatic and post-COVID-19 syndrome. This measure allowed us to understand the financial impact of COVID-19 symptom duration.

- 1. No SARS-CoV-2/COVID-19 (reference category).
- 2. SARS-CoV-2 infection with no symptoms/mild symptoms that did not impede normal functioning.
- 3. COVID-19 with symptoms which last less than 4 weeks (acute COVID-19).
- 4. COVID-19 with symptoms which last longer than 4 weeks but less than 12 weeks (ongoing symptomatic COVID-19).
- 5. COVID-19 with symptoms which last longer than 12+ weeks (post-COVID-19 syndrome).

Additional sensitivity analysis was conducted to determine how many people reported infection <12 weeks prior to the third wave of the COVID-19 survey and whether their exclusion from analysis impacts results.

# Outcomes

This study has three outcomes: (1) subjective financial wellbeing, (2) new benefits claims during the pandemic and (3) change in household income, all taken from the third wave of the COVID-19 survey (February–March 2021). Subjective financial well-being was assessed using answers to the question: 'Overall, how do you feel your current financial situation compares to before the Coronavirus outbreak in March 2020?'. Responses were measured on a 5-point Likert scale (from much worse off to much better off) and dichotomised for this study (worse off=1, same/better off=0). Participants were also asked if they had made any new benefit claims since March 2020 (yes/no). These benefits include Universal Credit, free school meals, employment and support allowance, sick pay, council tax support, COVID-19 self-employment support scheme and career allowance.

Finally, change in income was assessed using data derived from reported weekly household income (after tax) taken at the third wave of the COVID-19 survey (February–March 2021) and pre-pandemic weekly household income (retrospectively assessed at the third wave). Using these data, a binary measure of income change was derived (1 if decreased by at least 5%, and 0 otherwise). Additional sensitivity analysis was also conducted to examine Organisation for Economic Co-operation and Development (OECD)<sup>32</sup> equalised pandemic weekly household income outcome after adjusting for equalised pre-pandemic income.

# **Potential confounders**

In adjusted models, we accounted for sociodemographic characteristics which include sex (male, female), ethnicity (white, non-white (due to low numbers of minority ethnic people within the studies)), keyworker status (yes, no) as well as pre-pandemic employment status (employed, unemployed, economically inactive) and education (degree, no degree). Adjustments were also made for whether participants shielded during the pandemic (yes, no), if they had any chronic health conditions before the pandemic (yes, no), and pre-pandemic psychological distress (yes, no). Psychological distress was measured using the General Health Questionnaire 12 item (GHQ-12 - cut-off of 4+) in MCS and NS cohorts, and the Malaise Inventory (9-item version, cut-off of 4+) for BCS70 and NCDS.<sup>33</sup> See online supplemental material 1 for details of these confounders and a directed acyclic graph to illustrate their relationships with exposure and outcomes.

#### Analysis

In this study, we conducted a pooled analysis across multiple cohorts. Descriptive statistics (frequencies and percentages) were reported for all exposures and outcomes by study. Modified Poisson regression with robust SEs (that return risk ratios) were used to examine subjective financial well-being, new benefit claims and our binary measure of income change. This method was used for ease of interpretation and to avoid issues related to the non-collapsibility of ORs.<sup>34,35</sup> Due to decreased sample size as a result of missing income data (n=4760 had missing data for both pre-COVID-19 and post-COVID-19 household income), a four-category measure of long COVID was used when assessing change in income where symptoms lasting between 4–12 weeks (ongoing symptomatic COVID-19) and 12+ weeks (post-COVID-19 syndrome) were combined into a single category (symptoms 4+ weeks).

Crude and adjusted estimates for all models were reported. Missing data for covariates were imputed using multiple imputation with chained equations.<sup>36</sup> All potential confounders were included in the imputation models. To examine whether sex and level of education moderated the strength of the associations between long COVID and each outcome, regression models including and excluding interaction terms were fitted and compared using a Wald test (analytical models only).

For the main analyses, cohorts were weighted to account for sampling design and differential non-response. Sampling strata were accounted for and a finite population correction was applied where appropriate.<sup>31</sup> In addition, analyses were repeated using weights that scaled each cohort to reflect the actual size they would have in the total population. These population age composition weights were generated using the Office for National Statistics data<sup>37</sup> mid-year population estimates by age in 2020 to recalculate the representativeness of each cohort based on the actual distribution in the overall population. All proportions, estimates and 95% CIs reported in this study were weighted, and frequencies were unweighted. All analyses were conducted using R V.4.2.0.<sup>38</sup>

#### RESULTS

Analysis was conducted on a total sample size of N=20112 (NCDS=6467, BCS=5421, NS=4005, MCS=4219). This analytical sample was restricted to non-missing on our long COVID measure as well as subjective financial well-being (n=433 missing) and new benefit claims. As shown in online supplemental material 2, 13% of the sample reported having COVID-19 with symptoms that impeded their ability to function normally. Very little variation was found across the different cohorts. Just over a quarter of the sample reported being financially worse off compared with before the pandemic (27% which varied between 26%-29% across all four cohorts) and 14% of the sample made new benefit claims during the pandemic (which varied between 13% and 16% across the cohorts). Of those who reported income both before and after the pandemic, 18% reported a decrease of greater than or equal to 5% (this varied between 17% and 19% across the cohorts).

Table 1 presents disparities in demographic characteristics associated with COVID-19 status. While notable variations are limited, findings indicate a higher prevalence of symptoms

lasting less than 4 weeks among non-white participants (18%) compared with white individuals (10%). Additionally, individuals who shielded during the pandemic exhibited a greater prevalence of COVID-19 symptoms lasting 4 or more weeks (4%) compared with those who did not shield (2%). Keyworkers also had a higher prevalence of experiencing COVID-19 symptoms both up to and over 4 weeks compared with non-keyworkers.

#### **Financial well-being**

Long COVID was associated with reporting being financially worse off compared with pre-pandemic (figure 1). The risk of being financially worse off increased with the length of time that individuals were unable to function as normal due to COVID-19. Relative to those that had not contracted SARS-CoV-2, the risk of being financially worse off was greatest among those with COVID-19 symptoms that lasted longer than 12 weeks (adjusted RRR=1.85, 95% CI=1.43, 2.41).

#### New benefit claims

Long COVID was associated with new benefit claims made during the pandemic, with the greatest risk among those with COVID symptoms lasting >12 weeks (adjusted relative risk ratio (aRRR)=1.81, 95% CI=1.22, 2.70, see figure 2), relative to those who had not contracted SARS-CoV-2. The most common benefit claims for those with long COVID were Universal Credit (37%) followed by the self-employed COVID support scheme (27%, see online supplemental material 3 for more information on new benefit claims).

#### Change in household income during the pandemic

Figure 3 shows the associations between a four-category measure of long COVID and a decrease in weekly household income by at least 5%. Findings suggest that those with COVID-19 symptoms which last longer than 4 weeks have a greater risk of experiencing a decrease in income in the adjusted model. However, due to lack of power and resulting wide CIs, our data are also compatible with the null hypothesis of no association (aRRR=1.23, CI=0.93, 1.63).

Adjusted analysis conducted on imputed data produced findings that did not meaningfully differ from weighted analysis (see online supplemental material 4). This was also the case for financial well-being and new benefit claims outcomes.

#### Stratified analysis

The association between long COVID and financial disruption was modified by sex but not education. The primary difference between male and female participants was that, for those with symptoms between 4 and 12 weeks, male participants were more likely to report being financially worse off, while female participants were not. For male participants, those with symptoms lasting longer than 4 weeks report being financially worse off compared with those who had not contracted COVID-19. While for female participants, only those with symptoms lasting longer than 12 weeks reported being financially worse off compared with those who had not contracted COVID-19. No further evidence of effect modification was detected for other outcomes (see online supplemental material 5 for results of stratified analysis).

#### Sensitivity analysis

Analyses were re-weighted using population age composition weights to represent each cohort based on the actual distribution in the overall population. Highly similar estimates to the

#### Table 1 Demographic characteristics and COVID-19 status of survey respondents

	Overall=20112*	No COVID n=16731*	COVID-19—normal functioning n=879*	COVID-19— symptoms <4 weeks n=2139*	COVID-19— symptoms 4+ weeks n=363*
Sex					
Male	8460	7084 (83.7%)	433 (5.3%)	825 (9.7%)	118 (1.4%)
Female	11652	9647 (82.6%)	446 (3.9%)	1314 (11.4%)	245 (2.1%)
Ethnicity					
White	18162	15253 (83.5%)	776 (4.4%)	1798 (10.2%)	335 (1.8%)
Non-white	1950	1478 (75.4%)	103 (5.1%)	341 (18.2%)	28 (1.3%)
Pre-pandemic employment					
Employed	10781	8960 (83.0%)	440 (4.2%)	1158 (10.8%)	223 (2.0%)
Unemployed	541	457 (86.1%)	<20	57 (8.9%)	<20
Economically Inactive	6157	5128 (82.9%)	312 (5.3%)	638 (10.5%)	79 (1.3%)
Unknown	2680	2227	105	295	52
Shielding during the pandemic					
No	19023	15801 (82.9%)	839 (4.5%)	2061 (10.8%)	322 (1.7%)
Yes	1081	925 (85.8%)	38 (3.2%)	77 (7.2%)	41 (3.7%)
Keyworker during the pandemic					
No	12 521	10570 (84.3%)	545 (4.5%)	1229 (9.8%)	177 (1.4%)
Yes	6515	5249 (80.5%)	292 (4.4%)	811 (12.6%)	163 (2.5%)
Unknown	1127	956	43	103	25
Pre-pandemic education (NVQ)					
None	990	848 (86.5%)	32 (3.0%)	93 (8.8%)	17 (1.7%)
NVQ1 level	1247	1084 (87.3%)	34 (2.7%)	99 (7.7%)	30 (2.3%)
NVQ2 level	4067	3454 (85.0%)	137 (3.4%)	394 (9.8%)	82 (1.9%)
NVQ3 level	3026	2566 (84.6%)	107 (3.6%)	293 (9.8%)	60 (2.1%)
NVQ4 level	6084	5101 (83.5%)	245 (4.3%)	629 (10.5%)	109 (1.8%)
NVQ5 level	1540	1261 (81.8%)	83 (5.5%)	162 (10.4%)	34 (2.3%)
Unknown	3351	2566	257	494	34
Pre-pandemic education (NVQ)					
No	13586	11 281 (82.9%)	657 (5.0%)	1455 (10.7%)	193 (1.4%)
Yes	5072	4262 (83.9%)	150 (2.8%)	526 (10.6%)	134 (2.6%)
Unknown	1477	1209	74	158	37
Pre-pandemic education (NVQ)					
No	15268	12 733 (83.3%)	688 (4.6%)	1596 (10.5%)	251 (1.6%)
Yes	3212	2641 (82.0%)	119 (3.7%)	368 (11.6%)	84 (2.7%)
Unknown	1654	1377	74	174	29
*n (unweighted) (%).					

\*n (unweighted) (%).

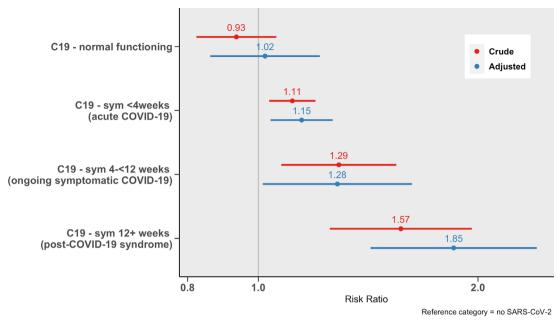
NVQ, National Vocational Qualification.

main analysis were found. Analysis of subjective financial wellbeing and benefit claim outcomes was also conducted using a four-category measure of long COVID where symptoms lasting between 4–12 weeks (ongoing symptomatic COVID-19) and 12+ weeks (post-COVID-19 syndrome) were combined into a single category (symptoms 4+ weeks). This sensitivity analysis was conducted to increase statistical power (as relatively low cell counts were seen in the post-COVID-19 syndrome category), demonstrating consistent findings to the main analyses. Finally, the exclusion of 996 participants who reported infection <12 weeks prior to the third wave did not alter findings reported in the Results section.

Additional analysis was conducted to examine associations between OECD equivalised weekly household income during the pandemic (adjusting for retrospective pre-pandemic weekly household income) and a four-category measure of COVID severity. Results from this analysis suggest that those with COVID-19 symptoms which last longer than 4 weeks have decreased household income (see online supplemental materials 6, 7 for further details of sensitivity analyses).

### DISCUSSION

Using data from four representative UK birth cohorts, we found that long COVID is associated with financial disruption after adjusting for a wide range of potential confounders, including pre-pandemic factors. COVID-19 with symptoms that impeded the ability to function normally was reported by 13% of the participants, with 0.6% reporting such symptoms for at least 12 weeks. Long COVID is associated with deteriorating subjective financial well-being (particularly for those with post-COVID syndrome). Post-COVID syndrome is also associated with new benefit claims and potentially a decrease in household income. Associations were broadly similar in different sexes and highest education groups. These results were not meaningfully altered when scaled to represent the population by age, nor after several sensitivity analyses.



Adjusted for cohort, sex, ethnicity, keyworker status, employment status, education, shielding, chronic health condition and pre-pandemic psychological distress

Figure 1 Association between duration of COVID-19 symptoms and financial well-being.

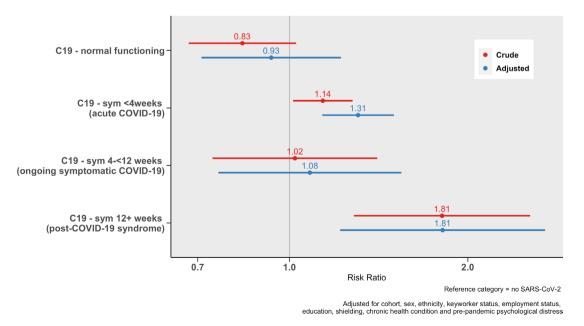
These findings contribute to a growing body of urgently needed research. Our estimation of the UK prevalence of people with either ongoing symptomatic COVID-19 or post-COVID-19 syndrome is 12.5% which is in line with some UK estimates.<sup>8</sup> Although the prevalence of post-COVID-19 syndrome specifically was very low (0.6% of our sample), in the UK, this translates to over 400000 people. This is concerning given that we found that those with post-COVID-19 syndrome had the worst financial outcomes compared with those who had not contracted COVID-19.

Our findings are also in agreement with similar UK studies which have found evidence to suggest that long COVID may be associated with financial disruption.<sup>19 21</sup> Any negative financial outcomes experienced by those with post-COVID-19 syndrome

will almost certainly impact other household members who may be required to take on additional caring responsibilities and therefore require reduced/flexible working hours as well as financial compensation in the form of benefits or other forms of government support. Healthcare and financial support for those with long COVID and their families will likely be long-term also considering the possibility of acquiring a new disability<sup>20</sup> (which can also carry a financial penalty and place further burden on healthcare systems).

### **Strengths and limitations**

This study conducted an analysis of the financial impact of long COVID using data from four population-based UK birth cohorts





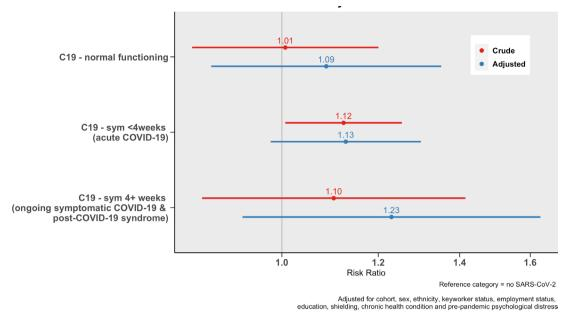


Figure 3 Associations between duration of COVID-19 symptoms and a decrease in weekly household income of at least 5%.

capitalising on their rich pre-pandemic longitudinal data that allowed us to adjust for a wide range of potential confounders.

Despite this, and as in any observational study, bias due to residual confounding is possible. Participants with minimal or no symptoms can be thought of as a negative control exposure in our analysis,<sup>39</sup> the absence of any observed association between this group and our outcomes may suggest the presence of limited unmeasured confounding variables. While this provides some degree of reassurance, it is important to acknowledge that potential bias due to unmeasured confounding cannot be ruled out. The dynamic nature of society during the COVID-19 pandemic, with evolving public perceptions and government responses, could have influenced our results. Non-response bias due to selective attrition is another source of potential bias, which we addressed using multiple imputation and inverse probability weighting<sup>31</sup> to restore sample representativeness. Long COVID and our outcomes were self-reported, measurement error due to self-report bias is another limitation that could have influenced our findings. Therefore, we acknowledge the need for caution in interpreting our findings, recognising that the complete elimination of bias due to unmeasured confounding, missing data and measurement error in observational research is challenging.

Long COVID in our data was only captured during the first year of the pandemic (until February/March 2021). As a result, relatively few people reported long COVID which meant some analyses may have been underpowered despite our efforts to combine multiple cohorts. Though, to address this, multiple sensitivity analyses (that returned similar results to our main analysis) were carried out. Currently, cohort studies are collecting data on long COVID so that future studies can achieve a fuller assessment of its ongoing financial impacts.<sup>20</sup> This study also adopts retrospective estimates of pre-COVID-19 household income which may have been subject to bias. Although prepandemic measures of household income were available to use in previous waves of each respective cohort, these waves took place between 2013 and 2018 (NCDS=2013, NS=2015, BCS=2016, MCS=2018) and therefore would likely have not reflected the actual household income of participants immediately prior to the pandemic.

We find evidence that long COVID is associated with being financially worse off but only suggestive evidence to support a link between long COVID and change in household income. This may be due to lack of power, indeed, the coefficients for change in household income seem consistent with the subjective measure. Furthermore, any impact on income may have beenat least partially-offset by increased use of benefits. Finally, our measure of financial well-being is subjective and therefore subject to self-report bias but has the added benefit of revealing (to some extent at least) a population's confidence in the prospect of economic circumstances. It also indirectly accounts for expenses, and therefore, in some ways, can give a more nuanced understanding of financial coping than household income. Indeed, subjective, as opposed to objective, financial well-being, may be more relevant in certain contexts, particularly as a driver of poor mental health.<sup>40</sup>

### Implications and future research

This research presents an initial inspection of the short-term financial impact of long COVID at an individual level during the first year of the pandemic. Considering the well-known link between financial circumstances and health,<sup>41,42</sup> financial disruption due to long COVID may exacerbate existing health inequalities, which will be in addition to the direct health impact of long COVID.<sup>43</sup> Further research is needed to expand our understanding of the potential impact of long COVID on employment and financial outcomes for individuals directly affected but also on employers and the economy.<sup>21</sup> Data currently being gathered by ongoing UK cohorts and other longitudinal population surveys in conjunction with linkages with electronic health records and routinely collected administrative data should be employed to further understand the medium-term social, economic and health impacts of long COVID.

While our research covers the period from April 2020 to March 2021, we acknowledge the dynamic nature of the COVID-19 pandemic and the changing landscape of long COVID. The public perception and threat from long COVID may have evolved since our study period. However, as the pandemic continues to unfold, the impact of long COVID remains a critical concern. As

of January 2023, 2.0 million people living in private households in the UK were experiencing self-reported long COVID (symptoms continuing for more than 4 weeks).<sup>44</sup> Given the estimated 200 million individuals affected globally, the potential impact of long COVID on population health and the labour force could be substantial.<sup>2</sup> Considering the scale of the issue and the potential financial implications highlighted in this research, it is imperative that those affected are provided proper health, social and economic protections. Therefore, government-level intervention may be required.

## CONCLUSION

This study has found evidence to suggest that long COVID can lead to worsening individual finances in the UK. If our findings reflect causal effects, more should be done to extend employment protection and financial support offered to those suffering from long COVID. Financial support from the government is made more urgent for those suffering from long COVID given the current cost of living crisis in the UK.

#### Author affiliations

- <sup>1</sup>Department of Psychological Medicine, King's College London, London, UK <sup>2</sup>University College London, London, UK
- <sup>3</sup>ESRC Centre for Society and Mental Health, King's College London, London, UK <sup>4</sup>BE, Washington, District of Columbia, USA
- <sup>5</sup>Institute of Health and Wellbeing, University of Glasgow, Glasgow, UK
- <sup>6</sup>Social Research Institute, University College London, London, ŪK
- <sup>7</sup>Department of Epidemiology and Public Health, University College London, London, UK
- <sup>8</sup>MRC Unit for Lifelong Health and Ageing at UCL, UCL, London, UK
- <sup>9</sup>Faculty of Medicine, Imperial College London, London, UK
- <sup>10</sup>MRC/CSO Social and Public Health Sciences Unit, School of Health & Wellbeing, University of Glasgow, Glasgow, UK
- <sup>11</sup>Centre of Longitudinal Studies, University College London, London, UK

Twitter Richard John Shaw @rickwahs, Evangelia Demou @EvangeliaDemou and Srinivasa Vittal Katikireddi @vkatikireddi

**Acknowledgements** RR acknowledges funding from the Medical Research Council (MR/W021277/1). RJS, ED and SVK acknowledge funding from the Medical Research Council (MC\_UU\_00022/2) and the Scottish Government Chief Scientist Office (SPHSU17). SVK acknowledges funding from an NRS Senior Clinical Fellowship (SCAF/15/02) and additional funding from the European Research Council (949582). JW is funded by the Belgian National Scientific Fund (FNRS) Research Associate Fellowship (CQ) no. 40010931.

**Contributors** RR wrote the paper and conducted all analyses. JW calculated population age composition weights that were used to scale each cohort to reflect the actual size they would have in the total population. RR, JW, BM, RJS, RS, JZ, ED, SVK and GBP all contributed to the study design of the paper. All authors contributed to the final draft of the paper. GBP is the guarantor for this work.

**Funding** This work was supported by the National Core Studies, an initiative funded by UKRI, NIHR and the Health and Safety Executive. The COVID-19 Longitudinal Health and Wellbeing National Core Study was funded by the Medical Research Council (MC\_PC\_20030). MCS, NS, NCDS and BCS are supported by the Centre for Longitudinal Studies, Resource Centre 2015-20 grant (ES/M01660/1) and a host of other co-founders. The COVID-19 data collections in these four cohorts were funded by the UKRI grant Understanding the economic, social and health impacts of COVID-19 using lifetime data: evidence from 5 nationally representative UK cohorts (ES/V012789/1).

#### Competing interests None declared.

#### Patient consent for publication Not applicable.

Ethics approval Ethics approval has been obtained for each follow-up from an NHS Research Ethics Committee (REC) since 2000. In addition, separate REC approval is in place to cover the ongoing activities of the study in between major sweeps of data collection (ie, keeping in touch with and tracing cohort members; cleaning, documenting and providing access to the data for research; and linking data from administrative sources to survey data to increase the utility of the data for research). Participants gave informed consent to participate in the study before taking part.

Provenance and peer review Not commissioned; externally peer reviewed.

**Data availability statement** Data are available in a public, open access repository. Data for the National Child Development Study (SN 6137), British Cohort Study (SN 8547), Next Steps (SN 5545), Millennium Cohort Study (SN 8682) and all Cohort COVID-19 surveys (SN 8658) are available through the UK Data Service repository. There are no conditions for reuse (https://ukdataservice.ac.uk/help/data-types/longitudinal-data-studies/).

**Supplemental material** This content has been supplied by the author(s). It has not been vetted by BMJ Publishing Group Limited (BMJ) and may not have been peer-reviewed. Any opinions or recommendations discussed are solely those of the author(s) and are not endorsed by BMJ. BMJ disclaims all liability and responsibility arising from any reliance placed on the content. Where the content includes any translated material, BMJ does not warrant the accuracy and reliability of the translations (including but not limited to local regulations, clinical guidelines, terminology, drug names and drug dosages), and is not responsible for any error and/or omissions arising from translation and adaptation or otherwise.

**Open access** This is an open access article distributed in accordance with the Creative Commons Attribution 4.0 Unported (CC BY 4.0) license, which permits others to copy, redistribute, remix, transform and build upon this work for any purpose, provided the original work is properly cited, a link to the licence is given, and indication of whether changes were made. See: https://creativecommons.org/licenses/by/4.0/.

#### ORCID iDs

Rebecca Rhead http://orcid.org/0000-0002-5863-604X Jacques Wels http://orcid.org/0000-0002-9292-917X Bettina Moltrecht http://orcid.org/0000-0002-1838-428X Richard John Shaw http://orcid.org/0000-0002-7906-6066 Richard Silverwood http://orcid.org/0000-0002-2744-1194 Jingmin Zhu http://orcid.org/0000-0001-8325-7589 Alun Hughes http://orcid.org/0000-0001-5432-5271 Nishi Chaturvedi http://orcid.org/0000-0001-621-2775 Evangelia Demou http://orcid.org/0000-0001-8616-525X Srinivasa Vittal Katikireddi http://orcid.org/0000-0001-8593-9092 George Ploubidis http://orcid.org/0000-0002-8198-5790

# REFERENCES

- Buttery S, Philip KEJ, Williams P, et al. Patient symptoms and experience following COVID-19: results from a UK-wide survey. BMJ Open Respir Res 2021;8:e001075.
- 2 Chen C, Haupert SR, Zimmermann L, *et al.* Global prevalence of post COVID-19 condition or long COVID: a meta-analysis and systematic review. *J Infect Dis* 2022;226:jiac136:1593–607.:.
- 3 O'Mahoney LL, Routen A, Gillies C, et al. The prevalence and long-term health effects of long Covid among hospitalised and non-hospitalised populations: a systematic review and meta-analysis. EClinicalMedicine 2023;55:101762.
- 4 COVID-19 rapid guideline: managing the long-term effects of COVID-19. Available: https://www.nice.org.uk/guidance/ng188 [Accessed 19 Aug 2022].
- 5 Savarraj JPJ, Burkett AB, Hinds SN, et al. Pain and other neurological symptoms are present at 3 months after hospitalization in COVID-19 patients. Front Pain Res (Lausanne) 2021;2:737961.
- 6 Carfi A, Bernabei R, Landi F, *et al*. Persistent symptoms in patients after acute COVID-19. *JAMA* 2020;324:603–5.
- 7 Ward H, Cooke G, Whitaker M, et al. REACT-2 round 5: increasing prevalence of sarscov-2 antibodies demonstrate impact of the second wave and of vaccine roll-out in england. Infectious Diseases (except HIV/AIDS) [Preprint].
- 8 Cabrera Martimbianco AL, Pacheco RL, Bagattini ÂM, et al. Frequency, signs and symptoms, and criteria adopted for long COVID-19: a systematic review. Int J Clin Pract 2021;75:e14357.
- 9 Maxwell E. Living with Covid19. Natl Inst Health Res 2020.
- 10 Thompson EJ, Williams DM, Walker AJ, et al. Long COVID burden and risk factors in 10 UK longitudinal studies and electronic health records. Nat Commun 2022;13:3528.
- 11 Aiyegbusi OL, Hughes SE, Turner G, *et al.* Symptoms, complications and management of long COVID: a review. *J R Soc Med* 2021;114:428–42.
- 12 Burton A, Aughterson H, Fancourt D. 'I had no life. I was only existing'. factors shaping the mental health and wellbeing of people experiencing long Covid: a qualitative study.
- 13 Campbell D, Green MJ, Davies N, et al. Effects of depression on employment and social outcomes: a mendelian randomisation study. J Epidemiol Community Health 2022;76:563–71.
- 14 Westerlind E, Palstam A, Sunnerhagen KS, et al. Patterns and predictors of sick leave after COVID-19 and long Covid in a national Swedish cohort. BMC Public Health 2021;21:1023.
- 15 Huang C, Huang L, Wang Y, et al. 6-month consequences of COVID-19 in patients discharged from hospital: a cohort study. Lancet 2021;397:220–32.
- 16 Osikomaiya B, Erinoso O, Wright KO, et al. Long COVID': persistent COVID-19 symptoms in survivors managed in Lagos state, Nigeria. BMC Infect Dis 2021;21:304.

# **Original research**

- 17 Davis HE, Assaf GS, McCorkell L, et al. Characterizing long COVID in an international cohort: 7 months of symptoms and their impact. EclinicalMedicine 2021;38:101019.
- 18 Office for National Statistics. Opinions and lifestyle survey QMI. Available: https:// www.ons.gov.uk/peoplepopulationandcommunity/healthandsocialcare/healthan dlifeexpectancies/methodologies/opinionsandlifestylesurveyqmi [Accessed 3 Nov 2022].
- 19 Office for National Statistics. Coronavirus and the social impacts of 'long COVID' on people's lives in great Britain. Available: https://www.ons.gov.uk/peoplepopulation andcommunity/healthandsocialcare/conditionsanddiseases/articles/coronavirusandth esocialimpactsoflongcovidonpeopleslivesingreatbritain/7aprilto13june2021 [Accessed 19 Aug 2022].
- 20 Evans RA, McAuley H, Harrison EM, et al. Physical, cognitive, and mental health impacts of COVID-19 after hospitalisation (PHOSP-COVID): a UK multicentre, prospective cohort study. *Lancet Respir Med* 2021;9:1275–87.
- 21 Reuschke D, Houston D. The impact of long COVID on the UK workforce. Applied Economics Letters 2023;30:2510–4.
- 22 Yang H, Chen W, Hu Y, *et al*. Pre-pandemic psychiatric disorders and risk of COVID-19: a UK Biobank cohort analysis. *Lancet Healthy Longev* 2020;1:e69–79.
- 23 University College London, UCL Institute of Education, Centre for Longitudinal Studies. Millennium Cohort study. [data series]. 15th release. UK Data Service. SN: 2000031, 2023.
- 24 University College London, UCL Institute of Education, Centre for Longitudinal Studies. 1970 British Cohort study. [data series]. 10th release. UK Data Service. SN: 200001, 2023.
- 25 University College London, UCL Institute of Education, Centre for Longitudinal Studies. National Child Development study. [data series]. 13th release. UK Data Service. SN: 2000032, 2023.
- 26 University College London, UCL Institute of Education, Centre for Longitudinal Studies. Next steps (previously the longitudinal study of young people in England (LSPPE1)). [data series]. 9th release. UK Data Service. SN: 2000030,
- 27 Connelly R, Platt L. Cohort profile: UK millennium cohort study (MCS). Int J Epidemiol 2014;43:1719–25.
- 28 Calderwood L, Sanchez C. Next steps (formerly known as the longitudinal study of young people in England). Open Health Data 2016;4.
- 29 Sullivan A, Brown M, Hamer M, et al. Cohort profile update: the 1970 British cohort study (Bcs70). Int J Epidemiol 2023;52:e179–86.
- 30 Power C, Elliott J. Cohort profile: 1958 British birth cohort (national child development study). Int J Epidemiol 2006;35:34–41.

- 31 Brown M, Goodman A, Peters A, et al. COVID-19 survey in five national longitudinal studies: Waves 1, 2 and 3: User Guide (Version 3). 2021.
- 32 Chanfreau J, Burchardt T. *Equivalence scales: rationales, uses and assumptions*. Edinb Scott Gov, 2008.
- 33 Ploubidis GB, McElroy E, Moreira HC. A longitudinal examination of the measurement equivalence of mental health assessments in two British birth cohorts. *Longitudinal* and Life Course Studies 2019;10:471–89.
- 34 Pang M, Kaufman JS, Platt RW. Studying Noncollapsibility of the odds ratio with marginal structural and logistic regression models. *Stat Methods Med Res* 2016;25:1925–37.
- 35 Zou G. A modified Poisson regression approach to prospective studies with binary data. *Am J Epidemiol* 2004;159:702–6.
- 36 White IR, Royston P, Wood AM. Multiple imputation using chained equations: issues and guidance for practice. *Stat Med* 2011;30:377–99.
- 37 Office for National Statistics. Population estimates. Available: https://www.ons.gov. uk/peoplepopulationandcommunity/populationandmigration/populationestimates [Accessed 12 Sep 2022].
- 38 R Core Team. R: A language and environment for statistical computing. 2022.
- 39 Lipsitch M, Tchetgen Tchetgen E, Cohen T. Negative controls: a tool for detecting confounding and bias in observational studies. *Epidemiology* 2010;21:383–8.
- 40 Kahneman D, Deaton A. High income improves evaluation of life but not emotional well-being. *Proc Natl Acad Sci U S A* 2010;107:16489–93.
- 41 Thomson RM, Igelström E, Purba AK, et al. How do income changes impact on mental health and wellbeing for working-age adults? A systematic review and meta-analysis. Lancet Public Health 2022;7:e515–28.
- 42 Roelfs DJ, Shor E, Davidson KW, et al. Losing life and livelihood: a systematic review and meta-analysis of unemployment and all-cause mortality. Soc Sci Med 2011;72:840–54.
- 43 GOVUK. Direct and indirect health impacts of COVID-19 in England: emerging Omicron impacts. Available: https://www.gov.uk/government/publications/directand-indirect-health-impacts-of-covid-19-in-england-emerging-omicron-impacts/ direct-and-indirect-health-impacts-of-covid-19-in-england-emerging-omicron-impacts [Accessed 23 Sep 2022].
- 44 Office for National Statistics. Prevalence of ongoing symptoms following Coronavirus (COVID-19) infection in the UK. Available: https://www.ons.gov.uk/ peoplepopulationandcommunity/healthandsocialcare/conditionsanddiseases/ bulletins/prevalenceofongoingsymptomsfollowingcoronaviruscovid19infectionintheuk/ 2february2023 [Accessed 30 Oct 2023].