Journal Pre-proof

Association between prenatal antipsychotic exposure and the risk of attention-deficit/hyperactivity disorder and autism spectrum disorder: a systematic review and meta-analysis

Zixuan Wang, Andrew SC Yuen, Kirstie HTW Wong, Adrienne YL Chan, David Coghill, Emily Simonoff, Wallis CY Lau, Ian CK Wong, Sohee Park, Kenneth KC Man



PII: S0149-7634(24)00104-0

DOI: https://doi.org/10.1016/j.neubiorev.2024.105635

Reference: NBR105635

To appear in: Neuroscience and Biobehavioral Reviews

Received date: 27 November 2023 Revised date: 14 March 2024 Accepted date: 15 March 2024

Please cite this article as: Zixuan Wang, Andrew SC Yuen, Kirstie HTW Wong, Adrienne YL Chan, David Coghill, Emily Simonoff, Wallis CY Lau, Ian CK Wong, Sohee Park and Kenneth KC Man, Association between prenatal antipsychotic exposure and the risk of attention-deficit/hyperactivity disorder and autism spectrum disorder: a systematic review and meta-analysis, *Neuroscience and Biobehavioral Reviews*, (2024)

doi:https://doi.org/10.1016/j.neubiorev.2024.105635

This is a PDF file of an article that has undergone enhancements after acceptance, such as the addition of a cover page and metadata, and formatting for readability, but it is not yet the definitive version of record. This version will undergo additional copyediting, typesetting and review before it is published in its final form, but we are providing this version to give early visibility of the article. Please note that, during the production process, errors may be discovered which could affect the content, and all legal disclaimers that apply to the journal pertain.

© 2024 Published by Elsevier.

Association between prenatal antipsychotic exposure and the risk of attention-deficit/hyperactivity disorder and autism spectrum disorder: a systematic review and meta-analysis

Zixuan Wang, PhD^{1,2}, Andrew SC Yuen, MPharm³, Kirstie HTW Wong, BSc^{3,4}, Adrienne YL Chan, MPH^{2,3,5,6}, David Coghill, MD^{7,8}, Emily Simonoff, MD⁹, Wallis CY Lau, PhD^{2,3,5}, Ian CK Wong, PhD^{2,3,5,10}, Sohee Park, PhD^{2,3*}, Kenneth KC Man, PhD^{2,3,5*}

Authors affiliations:

- ¹ Department of Non-Communicable Disease Epidemiology, Faculty of Epidemiology and Population Health, London School of Hygiene & Tropical Medicine
- ² Laboratory of Data Discovery for Health (D²4H), Hong Kong Science Park, Hong Kong Special Administrative Region, China
- ³ Research Department of Practice and Policy, UCL School of Pharmacy, London, United Kingdom
- ⁴ Department of Paediatrics and Adolescent Medicine, Li Ka Shing Faculty of Medicine, University of Hong Kong, Hong Kong Special Administrative Region, China
- ⁵ Department of Pharmacology and Pharmacy, Li Ka Shing Faculty of Medicine, University of Hong Kong, Hong Kong Special Administrative Region, China
- ⁶ Groningen Research Institute of Pharmacy, Unit of PharmacoTherapy, -Epidemiology and -Economics, University of Groningen, Groningen, The Netherlands
- ⁷ Department of Paediatrics and Psychiatry, Faculty of Medicine, Dentistry and Health Sciences, University of Melbourne, Melbourne, Australia
- ⁸ Murdoch Children's Research Institute, Melbourne, Australia
- ⁹ Department of Child and Adolescent Psychiatry, King's College London, Institute of Psychiatry, Psychology and Neuroscience, London, United Kingdom
- ¹⁰ Aston Pharmacy School, Aston University, Birmingham, United Kingdom

(*co-senior author)

Correspondence to:

Dr Sohee Park,

Research Department of Practice and Policy, UCL School of Pharmacy, Mezzanine Floor, BMA House, Entrance A, Tavistock Square, London, United Kingdom. WC1H 9JP (Tel: +44 (0)7771583197,email: sohee.park@ucl.ac.uk)

Dr Kenneth KC Man,

Research Department of Practice and Policy, UCL School of Pharmacy, Mezzanine Floor, BMA House, Entrance A, Tavistock Square, London, United Kingdom. WC1H 9JP (Tel: +44 (0)7426956973, email: kenneth.man@ucl.ac.uk)

Abstract

The paucity of evidence regarding the safety of gestational antipsychotic exposure has led to treatment discontinuation in pregnant women with severe mental health conditions. This systematic review and meta-analysis aimed to summarise the current evidence on the association between gestational antipsychotic exposure and attention-deficit/hyperactivity disorder (ADHD) and autism spectrum disorder (ASD) in children (Study protocol registered in PROSPERO:CRD42022311354). Five studies included in our meta-analysis with around 8.6 million pregnancy episodes in nine different countries/regions. Results from our meta-analysis indicate that the heightened risks of ASD and ADHD in children gestationally exposed to antipsychotics appear to be attributable to maternal characteristics, rather than having a causal relationship with the antipsychotic exposure during pregnancy. The results underscore the importance of meticulously monitoring the neurodevelopment of children born to mothers with mental illnesses, which can facilitate early interventions and provide requisite support.

Key words:

Antipsychotic, Pregnancy, Attention-deficit/hyperactivity disorder, Autism spectrum disorder

Introduction

Antipsychotics are the basis of pharmacotherapy to treat several psychiatric disorders (Crystal et al., 2009). They exhibit the clinical effects by blocking dopamine receptors, and their indications range from schizophrenia, bipolar disorder, sleeping problems, major depression, and severe anxiety (Crystal et al., 2009). Antipsychotics have been increasingly prescribed for women who are pregnant and of childbearing age over recent years, largely driven by the

increase use of atypical antipsychotics which have received approvals for broader indications (e.g., mood stabilisation in bipolar disorder and adjunct therapy for major depressive disorder) (Camsarı et al., 2014; Park et al., 2017; Toh et al., 2013).

Furthermore, decisions on using antipsychotics to treat psychiatric disorders during pregnancy are complex. Untreated maternal mental illness is associated with poor health outcomes for both mothers and children (Bonari et al., 2004; Moore & Pytlarz, 2014), but pregnant women may not want to expose their foetus to any medications which may lead to unwanted effects. Antipsychotics can cross the placenta and the foetus can be exposed to higher concentrations than the mother's serum level in some cases (Newport et al., 2007). As dopamine receptors play a role in foetal development, concerns have been raised regarding potential neurodevelopmental impairment through alteration of dopaminergic system (Brisch et al., 2014; Moody et al., 1993; Popolo et al., 2004), which may increase risks for attention-deficit/hyperactivity disorder (ADHD) and autism spectrum disorder (ASD), two major neurodevelopmental disorders (NDDs).

ADHD and ASD are both debilitating conditions that can pose notable morbidity and mortality risks to individuals who suffer from them (Simonoff et al., 2008). Several observational studies have recently investigated the risks of ADHD and ASD in children with prenatal exposure to antipsychotics (Halfdanarson et al., 2020; Momen et al., 2021; Petersen et al., 2016; Straub et al., 2022; Wang et al., 2021; Yeh et al., 2021). However, due to infrequent prenatal use of antipsychotics, these were limited by small sample sizes, leading to imprecise risk estimates. To date, no systematic review and meta-analysis was conducted on this topic, and the clinical

decision about whether or not to continue antipsychotic treatment in patients who become pregnant has remained inconclusive.

The objective of this systematic review and meta-analysis of observational studies was to provide a summary of current evidence on the safety of gestational antipsychotic exposure with respect to the incidence of ADHD and ASD in children.

Methods

Search strategy and selection criteria

A systematic literature search was conducted on PubMed, EMBASE, APA PsycINFO, and Cochrane Library databases up to 12th March, 2023 since inception, following the Preferred Reporting Items for Systematic Reviews and Meta-analyses (PRISMA) guidelines and checklist (**Appendix 1**). We searched for all cohort or case-control studies that evaluated the association between gestational antipsychotic exposure (regardless of maternal psychiatric status) and the risk of ADHD and/or ASD using comprehensive search terms (**Appendix 2**). Only full-text original articles written in English were considered for review inclusion. If two or more articles had overlapping datasets, the article with the largest dataset, or longest follow-up period was retained for the meta-analysis. Our study protocol was registered in the International Prospective Register of Systematic Reviews database (PROSPERO: CRD42022311354).

Data extraction

All searched articles were screened independently by three investigators (ZW, KW and ASCY) to identify relevant studies based on titles, abstracts as well as full-text contents. Discrepancies

were resolved through discussion and consensus. Information from eligible articles was extracted independently by two authors (ZW and KW) using a standardised data collection form including study design (cohort or case-control), data source, study period, details of the study population, details of exposure and outcome ascertainment, follow-up, confounding adjustment, and statistical analysis.

Quality assessment

Three investigators (ZW, KW and ASCY) independently assessed the quality of included studies using two tools: Newcastle-Ottawa Scale (NOS), a tool assessing the methodological quality (Higgins et al., 2019; Stang, 2010) and Risk Of Bias In Non-randomised Studies – of Interventions (ROBINS-I), a tool for assessing risk of bias in non-randomized studies (Sterne et al., 2016). We only included studies rated as good (a score of at least one in each major section and a total score of six or above) in NOS and with overall bias other than 'critical risk' in ROBINS-I (**Appendix 3**).

Outcomes and outcome metrics

The primary outcomes are diagnosis of ADHD and/or ASD. NDD was considered as proxy if ADHD and/or ASD were/was captured. Outcome metrics such as adjusted risk ratios (RRs), odds ratios (ORs), hazard ratios (HRs) and the corresponding 95% confidence intervals (CIs) were extracted and included in the meta-analysis, if appropriate.

Primary comparisons

We pooled data comparing children with prenatal antipsychotic exposure to the unexposed in the primary analysis.

Other comparisons

We conducted several additional analyses according to the gestational antipsychotic exposure at different risk windows. First, we narrowed exposure period to the first trimester (early gestational exposure), which is the critical time for foetal neurological development (Stiles & Jernigan, 2010). Second, we compared those with gestational exposure versus gestational non-exposure of the sibling from the same mother (sibling-matched analysis), for addressing shared genetic and social factors at the family level. Third, we compared those with gestational exposure versus past exposure to address potential confounding by maternal psychiatric disorders. Fourth, as a negative control analysis, we compared those with past exposure versus never exposed to assess the impact of maternal psychiatric disorders.

Subgroup comparisons

Subgroup analysis by different classes of antipsychotics was performed for first-generation antipsychotics (FGAs) and second-generation antipsychotics (SGAs).

Statistical analysis

Adjusted estimates from five studies, details for confounding adjustment in each included study are presented in **Appendix 4** (**Table S7**), were pooled using a random-effect model with the corresponding 95% CI for each outcome in the analyses (DerSimonian & Laird, 1986). We presented results as RRs with 95% CIs. Heterogeneity among included studies was evaluated using I^2 , where a value of 0% is considered as no observed heterogeneity and a larger value indicates increasing heterogeneity (Higgins et al., 2003).

All analyses were conducted using STATA 15 and STATA/MP 17.

Results

Study selection

A total of 1943 records were identified for screening after removing 88 duplicates on 12 March 2023. Out of 12 full-text articles that were assessed for eligibility, six studies met the inclusion criteria for this systematic review (Halfdanarson et al., 2020; Momen et al., 2021; Petersen et al., 2016; Straub et al., 2022; Wang et al., 2021; Yeh et al., 2021). However, two studies (Halfdanarson et al., 2020; Momen et al., 2021) included the same population and only Halfdanarson et al., 2020 was included in the quantitative analysis of results due to a longer follow-up duration (**Figure 1**).

Characteristics of included studies

All studies were published in English from 2016 onwards; one was conducted in the United States of America (USA) (Straub et al., 2022), three in Europe (Halfdanarson et al., 2020; Momen et al., 2021; Petersen et al., 2016), and two in Asia (Wang et al., 2021; Yeh et al., 2021). All included studies utilised administrative databases/registries; four studies adopted a retrospective cohort study design, and one study implemented a case-control design (Yeh et al., 2021). Five studies evaluated any antipsychotic exposure in pregnancy (with either FGAs or SGAs) (Halfdanarson et al., 2020; Momen et al., 2021; Petersen et al., 2016; Straub et al., 2022; Wang et al., 2021), while one focused on SGAs only (Yeh et al., 2021). Five studies indicated the risks of ADHD and ASD separately (Halfdanarson et al., 2020; Momen et al., 2021; Straub et al., 2022; Wang et al., 2021; Yeh et al., 2021) and one study only identified NDDs generally (Petersen et al., 2016). Three studies offered adequate follow-up time for the outcomes of

interest: at least 5 years for ADHD and 2 years for ASD (Momen et al., 2021; Wang et al., 2019; Yeh et al., 2021). **Table 1** and **Table S7** (**Appendix 4**) summarise the characteristics of the included studies.

Risk of Bias of included studies

All studies were considered as of good quality according to NOS quality assessment (at least 8 scores) and moderate risk of bias based on ROBINS-I assessment, except for Yeh et al. (2021) (Yeh et al., 2021) – 'serious risk' as the study only included psychiatrically healthy individual as comparator group. Appendix 3 (Table S4-S6) shows the results of quality assessment. All included articles have dealt with confounding factors either using multivariable adjustments in the regression models, restriction in control group selection or propensity score (PS) methods (Halfdanarson et al., 2020; Petersen et al., 2016; Straub et al., 2022; Wang et al., 2021; Yeh et al., 2021). In addition to comparing the outcome rates between the gestationally exposed and unexposed groups, and in consideration of potential confounding effects related to maternal psychiatric status, all studies used additional methods to address confounding by indication: 1) 'discontinuers/past exposure' (mothers who had filled antipsychotic prescriptions prior to pregnancy but discontinued during pregnancy) used as a control group (Halfdanarson et al., 2020; Momen et al., 2021; Petersen et al., 2016; Straub et al., 2022; Wang et al., 2021; Yeh et al., 2021); 2) analyses stratified by different types or severity of maternal psychiatric disorders (Halfdanarson et al., 2020; Yeh et al., 2021); 3) sibling-matched analysis (Halfdanarson et al., 2020; Wang et al., 2021); and 4) paternal exposure during the same window (Momen et al., 2021).

Summary of results

Primary comparisons

Figure 2 shows the forest plots of the primary analyses. Four studies (8,087,966 pregnancy episodes) contributed to data of the primary outcomes. The pooled adjusted RR was 1.11 (95% CI, 1.03-1.19; I^2 =0.0%) for ADHD, and 1.10 (95% CI, 0.98-1.24; I^2 =0.0%) for ASD when comparing children with gestational antipsychotic exposure to the unexposed. One study only evaluated the risk of NDDs as a composite outcome (Petersen et al., 2016), with an adjusted RR of 1.22 (95% CI, 0.80-1.84) when compared to the gestationally unexposed. **Table S8-S10** shows detailed results for each outcome from all five studies (**Appendix 4**).

Other comparisons

Results from three studies that evaluated the risks of ADHD and ASD with early gestational antipsychotic exposure (Halfdanarson et al., 2020; Wang et al., 2021; Yeh et al., 2021), showed similar results to the main analysis (ADHD: pooled adjusted RR 1.07; 95% CI 0.93-1.23; I^2 =0.0%; ASD: pooled adjusted RR 1.09; 95% CI 0.56-2.14; I^2 =18.4%) (**Figure 3; Appendix 5 - Figure S1**). A post-hoc analysis was conducted to test the associations of antipsychotics exposure in the second trimester or the third trimester only, which showed consistent results to the first trimester only – no evidence supporting the causal association between antipsychotics exposure and ADHD/ASD development (**Appendix 5 - Figure S2**). Similarly, similar findings were observed within sibling comparisons (ADHD: pooled adjusted RR 1.11; 95% CI 0.78-1.60; I^2 =0.0%; ASD: pooled adjusted RR 1.17; 95% CI 0.73-1.87; I^2 =0.0%) (Halfdanarson et al., 2020; Wang et al., 2021) (**Figure 3; Appendix 5 - Figure S3**).

In exploring the potential confounding effect of maternal underlying psychiatric conditions, we found no increased risk with gestational exposure when compared to past exposure for ADHD (pooled adjusted RR 0.78; 95% CI 0.63-0.96; I²=16.3%) and ASD (pooled adjusted RR 0.90; 95% CI 0.73-1.12; I²=0.0%) (**Figure 3; Appendix 5 - Figure S4**). While, increased risks with past exposure when compared to never exposed were identified for both ADHD and ASD (ADHD: pooled adjusted RR 1.96; 95% CI 1.05-3.66; *I*²=95.8%; ASD: pooled adjusted RR 1.38; 95% CI 1.20-1.60; *I*²=0.0%) (**Figure 3; Appendix 5 - Figure S5**).

Subgroup comparisons

In relation to the class of antipsychotics, we observed small increased risks of ADHD and ASD associated with the gestational exposure to both FGAs and SGAs, which are broadly consistent with the main analysis (**Appendix 5 - Figure S6**).

Discussion

This study summarised the latest available evidence on the safety of gestational exposure to antipsychotics regarding developing ADHD or ASD. Considering the five observational studies which met our inclusion criteria, our meta-analyses showed slightly elevated risks of ADHD and ASD in gestationally exposed children compared to their unexposed counterparts. However, the results of our further analyses showed lower risks of ADHD and ASD when comparing gestational exposure to past exposure, and higher risks of ADHD and ASD when comparing past exposure to never exposed. The overarching results indicate that the association between gestational exposure to antipsychotics and development of ADHD and ASD is unlikely to be causal as this seems to be confounded by maternal characteristics.

Interpretation of results

Our study showed consistent results across comparison analyses between gestational exposure towards antipsychotics and non-exposure, including sibling-matched and early gestational exposure analyses (Figure 3). We observed slightly increased RRs for ADHD and ASD in children with gestational exposure to antipsychotics. However, the results are different when we implemented different comparison groups, considering antipsychotic exposure 'before pregnancy'. We observed no increased risks of ADHD and ASD with gestational antipsychotic exposure versus past exposure analysis, and notably increased risks when comparing past exposure to never exposed (Figure 3). In other words, children who were born to mothers who used antipsychotics before pregnancy but not during pregnancy, were at higher risks of developing ADHD and ASD than children who were born to mothers who had never been exposed to antipsychotics. This indicates an association between the risks of ADHD and ASD in children and underlying maternal characteristics rather than gestational exposure to antipsychotics. In addition, previous studies have identified increased risks of ADHD and ASD are associated with maternal psychiatric disorders (Fairthorne et al., 2016; Nidey et al., 2021; Vizzini et al., 2019), and may also be associated with poorly managed psychiatric conditions, which can arise from either the abrupt discontinuation of ongoing antipsychotic treatment during pregnancy or the decision to withhold starting such treatment when a new psychiatric condition emerges during pregnancy.

However, as there are ethical challenges for interventional studies to explore the risk of ADHD and ASD in children associated with gestational exposure to antipsychotics, all included studies

in this meta-analysis are observational studies, and some possess several limitations which warrant methodological considerations. Four studies were assigned a moderate risk of bias (Halfdanarson et al., 2020; Petersen et al., 2016; Straub et al., 2022; Wang et al., 2021), and one study was assigned a serious risk of bias (Yeh et al., 2021) when using the ROBINS-I tool (Table S6). Potential limitations identified in the selected studies include residual confounding, bias from missing data, exposure misclassification, and short follow-up time. The major limitations were confounding by indication and/or severity of maternal psychiatric disorders which is related to previous exposure to antipsychotics. Although most studies considered maternal factors in their statistical model, the genetic liability for ADHD and ASD were not adequately controlled for. Furthermore, sibling-matched analysis, in order to control for many maternal factors, was performed only in two studies (Halfdanarson et al., 2020; Wang et al., 2021), and only three studies compared antipsychotic exposure during and before pregnancy (Halfdanarson et al., 2020; Petersen et al., 2016; Wang et al., 2021).

Strengths and limitations

Our study has many strengths. This is the first meta-analysis to summarise available literature evaluating the association between gestational antipsychotic exposure and the risk of ADHD and ASD in children. Second, selection bias was minimised by using a comprehensive search strategy as well as independent article screening and data extraction. Third, we used validated tools assessing the quality and risk of different biases of the included studies, such as selection bias and confounding, to enable interpretation of our results in the context of potential limitations of these studies. Fourth, the overall sample size of all included studies for the meta-

analysis was over 8 million pregnancy episodes across nine different regions which allows us to extrapolate our findings to the broader population through west to east. However, this study does have some limitations. First, our review is influenced by the limitations inherent in the included studies, such as residual confounding due to the nature of observational studies, and relatively short follow-up periods when considering the age range at ASD and ADHD diagnosis. Second, methodological differences in the included studies could affect the accuracy of the pooled RRs. Nevertheless, we observed no or low heterogeneity in the pooled RRs which indicate consistency in the results.

Clinical implications and future directions

Overall, our findings support the safety of gestational antipsychotic use with respect to the risk of ADHD and ASD development in offspring. Therefore, antipsychotic treatment during pregnancy could be considered when clinically indicated. However, risks of ADHD and ASD related to individual antipsychotics and different dosing regimens are yet to be explored in the included studies. In addition, the association between the different types and severities of maternal psychiatric disorders and the development of ADHD and ASD in offsprings remains unclear. Future studies are warranted to investigate the effect of different antipsychotics, their dosing regimens and the types and severities of maternal psychiatric conditions. Future studies should also adopt a longer follow-up duration, extending into adolescence or adulthood, to assess the long-term outcomes of prenatal antipsychotic exposures.

Conclusion

Our systematic review and meta-analysis of observational studies indicates that the heightened risks of ADHD and ASD observed in children gestationally exposed to antipsychotics appear to be attributable to maternal characteristics, rather than having a causal relation to the antipsychotic itself. Hence, current evidence highlights the significance of close observation the neurodevelopment of offspring born to mothers with mental disorders, as this can enable early interventions and ensure the necessary support is provided. Additionally, this evidence emphasizes the importance of carefully considering antipsychotic treatment during pregnancy, which is crucial for managing maternal mental health while also taking into account the well-being of the offspring.

Funding

No funding was used to conduct for this study.

References

- Bonari, L., Pinto, N., Ahn, E., Einarson, A., Steiner, M., & Koren, G. (2004, Nov). Perinatal risks of untreated depression during pregnancy. *Can J Psychiatry*, 49(11), 726-735. https://doi.org/10.1177/070674370404901103
- Brisch, R., Saniotis, A., Wolf, R., Bielau, H., Bernstein, H. G., Steiner, J., Bogerts, B., Braun, K., Jankowski, Z., Kumaratilake, J., Henneberg, M., & Gos, T. (2014). The role of dopamine in schizophrenia from a neurobiological and evolutionary perspective: old fashioned, but still in vogue. *Front Psychiatry*, *5*, 47. https://doi.org/10.3389/fpsyt.2014.00047
- Camsarı, U., Viguera, A. C., Ralston, L., Baldessarini, R. J., & Cohen, L. S. (2014, Dec). Prevalence of atypical antipsychotic use in psychiatric outpatients: comparison of women of childbearing age with men. *Arch Womens Ment Health*, 17(6), 583-586. https://doi.org/10.1007/s00737-014-0465-0
- Crystal, S., Olfson, M., Huang, C., Pincus, H., & Gerhard, T. (2009, Sep-Oct). Broadened use of atypical antipsychotics: safety, effectiveness, and policy challenges. *Health Aff (Millwood)*, 28(5), w770-781.

https://doi.org/10.1377/hlthaff.28.5.w770

- DerSimonian, R., & Laird, N. (1986). Meta-analysis in clinical trials. Controlled clinical trials, 7(3), 177-188.
- Fairthorne, J., Hammond, G., Bourke, J., de Klerk, N., & Leonard, H. (2016, Feb). Maternal Psychiatric Disorder and the Risk of Autism Spectrum Disorder or Intellectual Disability in Subsequent Offspring. *J Autism Dev Disord*, 46(2), 523-533. https://doi.org/10.1007/s10803-015-2594-3
- Halfdanarson, O. O., Cohen, J. M., Karlstad, O., Cesta, C. E., Leinonen, M. K., Ozturk, B., Furu, K., Einarsdottir, K., Gissler, M., Norgaard, M., Kieler, H., Helene Bjork, M., Reutfors, J., & Zoega, H. (2020, October). Antipsychotic use during pregnancy and neurodevelopmental outcomes in children: A nordic population register-based study [Conference Abstract]. *Pharmacoepidemiology and Drug Safety, 29(SUPPL 3)*, 557-558.
- Higgins, J. P., Thomas, J., Chandler, J., Cumpston, M., Li, T., Page, M. J., & Welch, V. A. (2019). *Cochrane handbook for systematic reviews of interventions*. John Wiley & Sons.
- Higgins, J. P., Thompson, S. G., Deeks, J. J., & Altman, D. G. (2003). Measuring inconsistency in meta-analyses. *Bmj*, 327(7414), 557-560.
- Momen, N. C., Robakis, T., Liu, X., Reichenberg, A., Bergink, V., & Munk-Olsen, T. (2021). In utero exposure to antipsychotic medication and psychiatric outcomes in the offspring. (47), 759–766 (2022).
- Moody, C. A., Robinson, S. R., Spear, L. P., & Smotherman, W. P. (1993, Apr). Fetal behavior and the dopamine system: activity effects of D1 and D2 receptor manipulations. *Pharmacol Biochem Behav*, 44(4), 843-850. https://doi.org/10.1016/0091-3057(93)90015-1
- Moore, T., & Pytlarz, J. (2014). Untreated psychiatric disorder in pregnancy: Weighing the risks. *Mental Health Clinician*, *3*(2), 83-87. https://doi.org/10.9740/mhc.n163635
- Newport, D. J., Calamaras, M. R., DeVane, C. L., Donovan, J., Beach, A. J., Winn, S., Knight, B. T., Gibson, B. B., Viguera, A. C., Owens, M. J., Nemeroff, C. B., & Stowe, Z. N. (2007, Aug). Atypical antipsychotic administration during late pregnancy: placental passage and obstetrical outcomes. *Am J Psychiatry*, 164(8), 1214-1220. https://doi.org/10.1176/appi.ajp.2007.06111886
- Nidey, N. L., Momany, A. M., Strathearn, L., Carter, K. D., Wehby, G. L., Bao, W., Xu, G., Scheiber, F. A., Tabb, K., Froehlich, T. E., & Ryckman, K. (2021, 2021/11/01/). Association between perinatal depression and risk of attention deficit hyperactivity disorder among children: a retrospective cohort study. *Annals of Epidemiology*, 63, 1-6. https://doi.org/https://doi.org/10.1016/j.annepidem.2021.06.005
- Park, Y., Huybrechts, K. F., Cohen, J. M., Bateman, B. T., Desai, R. J., Patorno, E., Mogun, H., Cohen, L. S., & Hernandez-Diaz, S. (2017). Antipsychotic Medication Use Among Publicly Insured Pregnant Women in the United States. *Psychiatr Serv*, 68(11), 1112-1119. https://doi.org/10.1176/appi.ps.201600408
- Petersen, I., McCrea, R. L., Sammon, C. J., Osborn, D. P. J., Evans, S. J., Cowen, P. J., Freemantle, N., & Nazareth, I. (2016, March). Risks and benefits of psychotropic medication in pregnancy: Cohort studies based on UK electronic primary care health records. *Health Technology Assessment*, 20(23), 1-208.
- Popolo, M., McCarthy, D. M., & Bhide, P. G. (2004, Mar-Aug). Influence of dopamine on precursor cell proliferation and differentiation in the embryonic mouse telencephalon. *Dev Neurosci*, 26(2-4), 229-244. https://doi.org/10.1159/000082140
- Simonoff, E., Pickles, A., Charman, T., Chandler, S., Loucas, T., & Baird, G. (2008, Aug). Psychiatric disorders in children with autism spectrum disorders: prevalence, comorbidity, and associated factors in a population-derived sample. *J Am Acad Child Adolesc Psychiatry*, 47(8), 921-929. https://doi.org/10.1097/CHI.0b013e318179964f

- Stang, A. (2010). Critical evaluation of the Newcastle-Ottawa scale for the assessment of the quality of nonrandomized studies in meta-analyses. *European journal of epidemiology*, 25(9), 603-605.
- Sterne, J. A., Hernán, M. A., Reeves, B. C., Savović, J., Berkman, N. D., Viswanathan, M., Henry, D., Altman, D. G., Ansari, M. T., Boutron, I., Carpenter, J. R., Chan, A.-W., Churchill, R., Deeks, J. J., Hróbjartsson, A., Kirkham, J., Jüni, P., Loke, Y. K., Pigott, T. D., Ramsay, C. R., Regidor, D., Rothstein, H. R., Sandhu, L., Santaguida, P. L., Schünemann, H. J., Shea, B., Shrier, I., Tugwell, P., Turner, L., Valentine, J. C., Waddington, H., Waters, E., Wells, G. A., Whiting, P. F., & Higgins, J. P. (2016). ROBINS-I: a tool for assessing risk of bias in non-randomised studies of interventions. *Bmj*, 355, i4919. https://doi.org/10.1136/bmj.i4919
- Stiles, J., & Jernigan, T. L. (2010). The basics of brain development. Neuropsychology review, 20(4), 327-348.
- Straub, L., Hernández-Díaz, S., Bateman, B. T., Wisner, K. L., Gray, K. J., Pennell, P. B., Lester, B., McDougle, C. J., Suarez, E. A., Zhu, Y., Zakoul, H., Mogun, H., & Huybrechts, K. F. (2022, Mar 28). Association of Antipsychotic Drug Exposure in Pregnancy With Risk of Neurodevelopmental Disorders: A National Birth Cohort Study. *JAMA Intern Med*(182(5)), 522-533. https://doi.org/10.1001/jamainternmed.2022.0375
- Toh, S., Li, Q., Cheetham, T. C., Cooper, W. O., Davis, R. L., Dublin, S., Hammad, T. A., Li, D. K., Pawloski, P. A., Pinheiro, S. P., Raebel, M. A., Scott, P. E., Smith, D. H., Bobo, W. V., Lawrence, J. M., Dashevsky, I., Haffenreffer, K., Avalos, L. A., & Andrade, S. E. (2013, Apr). Prevalence and trends in the use of antipsychotic medications during pregnancy in the U.S., 2001-2007: a population-based study of 585,615 deliveries. Arch Womens Ment Health, 16(2), 149-157. https://doi.org/10.1007/s00737-013-0330-6
- Vizzini, L., Popovic, M., Zugna, D., Vitiello, B., Trevisan, M., Pizzi, C., Rusconi, F., Gagliardi, L., Merletti, F., & Richiardi, L. (2019). Maternal anxiety, depression and sleep disorders before and during pregnancy, and preschool ADHD symptoms in the NINFEA birth cohort study. *Epidemiology and psychiatric sciences*, 28(5), 521-531. https://doi.org/10.1017/S2045796018000185
- Wang, Chan, A. Y. L., Coghill, D., Ip, P., Lau, W. C. Y., Simonoff, E., Brauer, R., Wei, L., Wong, I. C. K., & Man, K. K. C. (2021, Oct 1). Association Between Prenatal Exposure to Antipsychotics and Attention-Deficit/Hyperactivity Disorder, Autism Spectrum Disorder, Preterm Birth, and Small for Gestational Age. *JAMA Internal Medicine*, 181(10), 1332-1340. https://doi.org/10.1001/jamainternmed.2021.4571
- Wang, Z., Ho, P. W., Choy, M. T., Wong, I. C., Brauer, R., & Man, K. K. (2019). Advances in epidemiological methods and utilisation of large databases: a methodological review of observational studies on central nervous system drug use in pregnancy and central nervous system outcomes in children. *Drug safety*, 42(4), 499-513.
- Yeh, T.-C., Bai, Y.-M., Hsu, J.-W., Huang, K.-L., Tsai, S.-J., Chu, H.-T., Liang, C.-S., & Chen, M.-H. (2021). Bipolar women's antepartum psychotropic exposure and offspring risk of attention-deficit/hyperactivity disorder and autism spectrum disorder. *Journal of Affective Disorders*(295), 1407-1414.

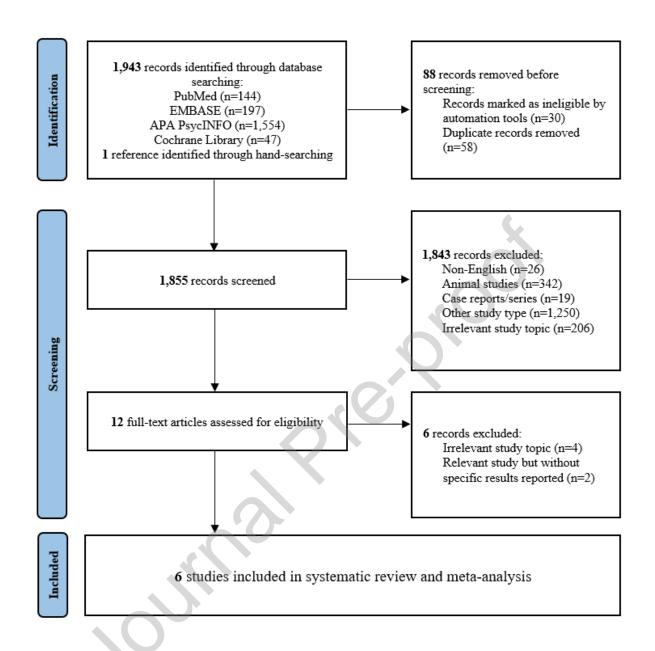


Figure 1 Study selection flow diagram

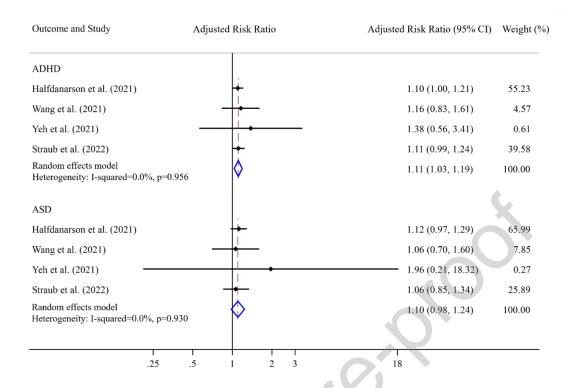


Figure 2. Forest plot demonstrating individual and pooled relative risks of primary analysis for the gestational antipsychotic exposure versus gestational non-exposure. ADHD: Attention-Deficit/Hyperactivity Disorder; ASD: Autism Spectrum Disorder; CI, confidence interval

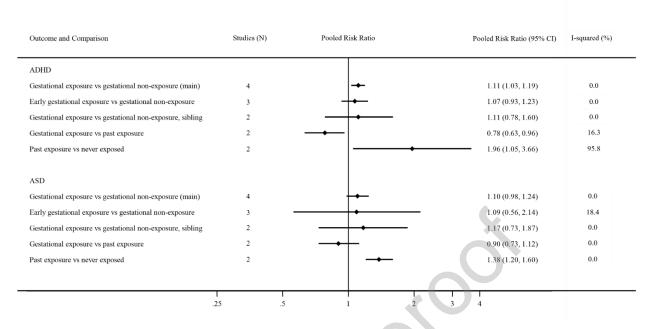


Figure 3. Results of meta-analyses of different comparisons with varying gestational exposure to antipsychotics. ADHD: Attention-Deficit/Hyperactivity Disorder; ASD: Autism Spectrum Disorder; CI, confidence interval; RR, adjusted risk ratio.

Table 1 Characteristics summary of included studies

Study	Count	Data	Study	Study	Antipsyc	Pregnanc	Follo	Outco
	ry	source	Popula	perio	hotics	y episodes	w-up	mes
			tion	d				
Petersen	UK	THIN	All	1995-	Any	495,953	2-3	NDDs
et al.		and	pregna	2012	antipsych	pregnancie	years	
(2016)		CPRD	nt		otic, FGA,	S		
			women		SGA			
Halfdana	Denm	Nation	All	Denm	Any	4,324,086	ADH	ADHD
rson et	ark,	wide	pregna	ark	antipsych	children	D: at	, ASD
al. (2021)	Finlan	register	nt	(1997	otic, FGA,		least	
	d,	s in five	women	-	SGA,		3	
	Icelan	Nordic	and	2017)			years	
	d,	countrie	their	,			;	
	Norw	S	live-	Finla			ASD	
	ay,		born	nd			: at	
	Swede		singleto	(1996			least	
	n		ns	-				

				2016)			1	
				,			year	
				Icelan				
				d				
				(2004				
				-				
				2017)				
				,				
				Norw				
				ay				
				(2004				
				-				
				2017)				
				,				
				Swed				
				en				
				(2006				
				2016	O_1			
				2016)				
Wang et	Hong	CDAR	All	2001-	Any	411,251	ADH	ADHD
al. (2021)		S	pregna	2019	antipsych		D: at	, ASD
un (2021)	110118	~	ncy	-417	otic, FGA,	mother-	least	, 1102
			women		SGA	child	6	
			aged			records for	years	
			15-50			ASD,	;	
			who			333,749	ASD	
			deliver			for ADHD	: at	
			ed a				least	
			live				3	
			birth				years	
Yeh et al.	Taiwa	Taiwan	All	2002-	SGA	5,669	Up to	ADHD
(2021)	n	Nationa	people	2011		pregnant	10	, ASD
		1 Health	register			women	years	
		Insuran	ed in			with		
		ce	Taiwan			bipolar		
		Researc	since			disorder		
		h	2002			and 5,669		
		Databas				psychiatric		
		e				ally		
						healthy		
						controls		

Straub et	USA	MAX,	Mother	2000-	Any	9,551/2,03	ADH	ADHD
al. (2022)		Market	s (12-	2015 ^a	antipsych	4,883 in	D: at	, ASD,
		Scan	55		otic, FGA,	MAX,	least	NDD
			years		SGA,	1,221/1,30	2	
			old),		individual	6,408 in	years	
					b	MarketSca	;	
						n	ASD	
							: at	
							least	
						A .	1	
						X	year	
Momen	Denm	Danish	Live-	1998-	Any	9011	At	ADHD
et al.	ark	Registri	born	2015	antipsych	liveborn	least	, ASD
(2021)		es and	singleto		otic	singletons	15	
		Statistic	ns				years	
		S						

Abbreviation: ADHD: Attention-Deficit/Hyperactivity Disorder; ASD: Autism Spectrum Disorder; CPRD: Clinical Practice Research Datalink; CDARS: Clinical Data Analysis and Reporting System; FGAs: First-Generation Antipsychotics; MarketScan: IBM Health MarketScan Research Database; MAX: Medicaid Analytic eXtract; NDD: Neurodevelopmental disorders; SGAs: Second-generation Antipsychotics; THIN: The Health Improvement Network; UK: United Kingdom; USA: United States of America a Straub et al. (2022) only stated cohort time - MAX (2000-2014), MarketScan (2003-2015) b Aripiprazole, olanzapine, quetiapine, risperidone and haloperidol

Highlights

- Increased risks of ADHD and ASD observed in children with prenatal antipsychotic exposure
 appear to be attributable to maternal characteristics, rather than having a causal relation to the
 antipsychotics itself.
- Antipsychotic treatment during pregnancy could be considered when clinically indicated.
- Future research investigating the effect of individual antipsychotics or dosing regimens is suggested.