





Health Technology Assessment

Volume 28 • Issue 6 • January 2024 ISSN 1366-5278

Clinical and cost-effectiveness of an adapted intervention for preschoolers with moderate to severe intellectual disabilities displaying behaviours that challenge: the EPICC-ID RCT

Tamara Ondruskova, Rachel Royston, Michael Absoud, Gareth Ambler, Chen Qu, Jacqueline Barnes, Rachael Hunter, Monica Panca, Marinos Kyriakopoulos, Kate Oulton, Eleni Paliokosta, Aditya Narain Sharma, Vicky Slonims, Una Summerson, Alastair Sutcliffe, Megan Thomas, Brindha Dhandapani, Helen Leonard and Angela Hassiotis



Clinical and cost-effectiveness of an adapted intervention for preschoolers with moderate to severe intellectual disabilities displaying behaviours that challenge: the EPICC-ID RCT

Tamara Ondruskova, ¹ Rachel Royston, ¹ Michael Absoud, ² Gareth Ambler, ³ Chen Que, ³ Jacqueline Barnes, ⁴ Rachael Hunter, ⁵ Monica Panca, ⁵ Marinos Kyriakopoulos, ^{6,7,8} Kate Oulton, ⁹ Eleni Paliokosta, ¹⁰ Aditya Narain Sharma, ¹¹ Vicky Slonims, ² Una Summerson, ¹² Alastair Sutcliffe, ¹³ Megan Thomas, ¹⁴ Brindha Dhandapani, ¹⁵ Helen Leonard, ¹⁶ and Angela Hassiotis, ^{1*}

¹Division of Psychiatry, University College London, London, UK

²Evelina Hospital, Guys and St Thomas's NHS Foundation Trust, London, UK

³Department of Statistical Science, University College London, London, UK

⁴Department of Psychological Sciences, Birkbeck University, University of London, London, UK

⁵Research Department of Primary Care and Population Health, University College London, Royal Free Medical School, London, UK

⁶South London and Maudsley NHS Foundation Trust, Michael Rutter Centre, Maudsley Hospital, London, UK

⁷National and Kapodistrian University of Athens, Vyronas-Kessariani Community Mental Health Centre, Athens, Greece

⁸Department of Child and Adolescent Psychiatry, Institute of Psychiatry, Psychology and Neuroscience, King's College London, London, UK

⁹Great Ormond Street Hospital, London, UK

¹⁰The Tavistock and Portman NHS Foundation Trust, Kentish Town Health Centre, London, UK

¹¹Cumbria, Northumberland, Tyne and Wear NHS Foundation Trust and Newcastle University, Walkergate Park Centre for Neurorehabilitation and Neuropsychiatry, Newcastle upon Tyne, UK

¹²Contact, London, UK

¹³Institute of Child Health, University College London, London, UK

¹⁴Blackpool Teaching Hospitals NHS Foundation Trust, Blackpool, UK

¹⁵Lewisham and Greenwich NHS Trust, Queen Elizabeth Hospital, London, UK

¹⁶Great North Children's Hospital, Victoria Wing, Royal Victoria Infirmary, Newcastle upon Tyne, UK

^{*}Corresponding author

Disclosure of interests

Full disclosure of interests: Completed ICMJE forms for all authors, including all related interests, are available in the toolkit on the NIHR Journals Library report publication page at https://doi.org/10.3310/JKTY6144.

Primary conflicts of interest: Professor Angela Hassiotis receives an annual honorarium from NADD for the editorship of the Journal of Mental Health Research in Intellectual Disabilities (since 2016). Her institution received £100 for her contributions to the British Association of Community Child Health. She is a DMEC member on the STRATA trial and has a non-fiduciary role on the HTA commissioning committee (2018–24). Dr Megan Thomas holds a grant with the Department of Paediatrics Development Fund of \$9500 for Sleep for Health in Hospital, Halifax (Shhh) exploring the sleep experiences of children and their coresident parent on the Paediatric Medical Unit at the IWK. She was also Chair of the Trial Steering Committee for the HTA-funded PREDNOS 2 trial (2013–20) and is an advisory board member for Martin House Children's Hospice Research Centre, York. Dr Marinos Kyriakopoulos receives support for attending meetings and/or travel as part of an NHS study leave budget for Continuous Professional Development. Dr Michael Absoud charges consulting fees with NIHR, Guy's and St Thomas' charity and the King's Health Partners. Ms Una Summerson holds grants with NIHR, Autistica and the GSTT charity. She is also a Trustee for Action for Stammering Children Charity. The remaining authors have no interests to declare.

Note: This trial is also known as EPICC-ID (Clinical and cost-effectiveness of a parent-mediated intervention to reduce challenging behaviour in preschoolers with moderate to severe intellectual disability) https://www.ucl.ac.uk/psychiatry/research/epidemiology-and-applied-clinical-research-depa/projects/challenging-behaviour-early-intervention.

Published January 2024 DOI 10.3310/JKTY6144

This report should be referenced as follows:

Ondruskova T, Royston R, Absoud M, Ambler G, Qu C, Barnes J, *et al.* Clinical and cost-effectiveness of an adapted intervention for preschoolers with moderate to severe intellectual disabilities displaying behaviours that challenge: the EPICC-ID RCT. *Health Technol Assess* 2024;**28**(6). https://doi.org/10.3310/JKTY6144

Health Technology Assessment

ISSN 1366-5278 (Print)

ISSN 2046-4924 (Online)

Impact factor: 3.6

Launched in 1997, *Health Technology Assessment* (HTA) has an impact factor of 3.6 and is ranked 32nd (out of 105 titles) in the 'Health Care Sciences & Services' category of the Clarivate 2021 Journal Citation Reports (Science Edition). It is also indexed by MEDLINE, CINAHL (EBSCO Information Services, Ipswich, MA, USA), Embase (Elsevier, Amsterdam, the Netherlands), NCBI Bookshelf, DOAJ, Europe PMC, the Cochrane Library (John Wiley & Sons, Inc., Hoboken, NJ, USA), INAHTA, the British Nursing Index (ProQuest LLC, Ann Arbor, MI, USA), UlrichswebTM (ProQuest LLC, Ann Arbor, MI, USA) and the Science Citation Index ExpandedTM (ClarivateTM Philadelphia, PA, USA).

This journal is a member of and subscribes to the principles of the Committee on Publication Ethics (COPE) (www.publicationethics.org/).

Editorial contact: journals.library@nihr.ac.uk

The full HTA archive is freely available to view online at www.journalslibrary.nihr.ac.uk/hta.

Criteria for inclusion in the Health Technology Assessment journal

Reports are published in *Health Technology Assessment* (HTA) if (1) they have resulted from work for the HTA programme, and (2) they are of a sufficiently high scientific quality as assessed by the reviewers and editors.

Reviews in *Health Technology Assessment* are termed 'systematic' when the account of the search appraisal and synthesis methods (to minimise biases and random errors) would, in theory, permit the replication of the review by others.

HTA programme

Health Technology Assessment (HTA) research is undertaken where some evidence already exists to show that a technology can be effective and this needs to be compared to the current standard intervention to see which works best. Research can evaluate any intervention used in the treatment, prevention or diagnosis of disease, provided the study outcomes lead to findings that have the potential to be of direct benefit to NHS patients. Technologies in this context mean any method used to promote health; prevent and treat disease; and improve rehabilitation or long-term care. They are not confined to new drugs and include any intervention used in the treatment, prevention or diagnosis of disease.

The journal is indexed in NHS Evidence via its abstracts included in MEDLINE and its Technology Assessment Reports inform National Institute for Health and Care Excellence (NICE) guidance. HTA research is also an important source of evidence for National Screening Committee (NSC) policy decisions.

This report

The research reported in this issue of the journal was funded by the HTA programme as project number 15/162/02. The contractual start date was in June 2017. The draft report began editorial review in June 2022 and was accepted for publication in November 2022. The authors have been wholly responsible for all data collection, analysis and interpretation, and for writing up their work. The HTA editors and publisher have tried to ensure the accuracy of the authors' report and would like to thank the reviewers for their constructive comments on the draft document. However, they do not accept liability for damages or losses arising from material published in this report.

This report presents independent research funded by the National Institute for Health and Care Research (NIHR). The views and opinions expressed by authors in this publication are those of the authors and do not necessarily reflect those of the NHS, the NIHR, the HTA programme or the Department of Health and Social Care. If there are verbatim quotations included in this publication the views and opinions expressed by the interviewees are those of the interviewees and do not necessarily reflect those of the authors, those of the NHS, the NIHR, the HTA programme or the Department of Health and Social Care.

Copyright © 2024 Ondruskova et al. This work was produced by Ondruskova et al. under the terms of a commissioning contract issued by the Secretary of State for Health and Social Care. This is an Open Access publication distributed under the terms of the Creative Commons Attribution CC BY 4.0 licence, which permits unrestricted use, distribution, reproduction and adaptation in any medium and for any purpose provided that it is properly attributed. See: https://creativecommons.org/licenses/by/4.0/. For attribution the title, original author(s), the publication source – NIHR Journals Library, and the DOI of the publication must be cited.

Published by the NIHR Journals Library (www.journalslibrary.nihr.ac.uk), produced by Newgen Digitalworks Pvt Ltd, Chennai, India (www.newgen.co).

NIHR Journals Library Editor-in-Chief

Dr Cat Chatfield Director of Health Services Research UK

NIHR Journals Library Editors

Professor Andrée Le May Chair of NIHR Journals Library Editorial Group (HSDR, PGfAR, PHR journals) and Editorin-Chief of HSDR, PGfAR, PHR journals

Dr Peter Davidson Interim Chair of HTA and EME Editorial Board, Consultant Advisor, School of Healthcare Enterprise and Innovation, University of Southampton, UK

Professor Matthias Beck Professor of Management, Cork University Business School, Department of Management and Marketing, University College Cork, Ireland

Dr Tessa Crilly Director, Crystal Blue Consulting Ltd, UK

Dr Eugenia Cronin Consultant in Public Health, Delta Public Health Consulting Ltd, UK

Ms Tara Lamont Senior Adviser, School of Healthcare Enterprise and Innovation, University of Southampton, UK

Dr Catriona McDaid Reader in Trials, Department of Health Sciences, University of York, UK

Professor William McGuire Professor of Child Health, Hull York Medical School, University of York, UK

Professor Geoffrey Meads Emeritus Professor of Wellbeing Research, University of Winchester, UK

Professor James Raftery Professor of Health Technology Assessment, School of Healthcare Enterprise and Innovation, University of Southampton, UK

Dr Rob Riemsma Consultant Advisor, School of Healthcare Enterprise and Innovation, University of Southampton, UK

Professor Helen Roberts Professor of Child Health Research, Child and Adolescent Mental Health, Palliative Care and Paediatrics Unit, Population Policy and Practice Programme, UCL Great Ormond Street Institute of Child Health, London, UK

Professor Jonathan Ross Professor of Sexual Health and HIV, University Hospital Birmingham, UK

Professor Helen Snooks Professor of Health Services Research, Institute of Life Science, College of Medicine, Swansea University, UK

Please visit the website for a list of editors: www.journalslibrary.nihr.ac.uk/about/editors

Editorial contact: journals.library@nihr.ac.uk

Abstract

DOI: 10.3310/JKTY6144

Clinical and cost-effectiveness of an adapted intervention for preschoolers with moderate to severe intellectual disabilities displaying behaviours that challenge: the EPICC-ID RCT

Tamara Ondruskova[®], ¹ Rachel Royston[®], ¹ Michael Absoud[®], ² Gareth Ambler[®], ³ Chen Qu[®], ³ Jacqueline Barnes[®], ⁴ Rachael Hunter[®], ⁵ Monica Panca[®], ⁵ Marinos Kyriakopoulos[®], ^{6,7,8} Kate Oulton[®], ⁹ Eleni Paliokosta[®], ¹⁰ Aditya Narain Sharma[®], ¹¹ Vicky Slonims[®], ² Una Summerson[®], ¹² Alastair Sutcliffe[®], ¹³ Megan Thomas[®], ¹⁴ Brindha Dhandapani[®], ¹⁵ Helen Leonard[®] and Angela Hassiotis[®]

Background: Stepping Stones Triple P is an adapted intervention for parents of young children with developmental disabilities who display behaviours that challenge, aiming at teaching positive parenting techniques and promoting a positive parent-child relationship.

Objective: To evaluate the clinical and cost-effectiveness of level 4 Stepping Stones Triple P in reducing behaviours that challenge in children with moderate to severe intellectual disabilities.

Design, setting, participants: A parallel two-arm pragmatic multisite single-blind randomised controlled trial recruited a total of 261 dyads (parent and child). The children were aged 30–59 months and had moderate to severe intellectual disabilities. Participants were randomised, using a 3:2 allocation ratio, into the intervention arm (Stepping Stones Triple P; n = 155) or treatment as usual arm (n = 106). Participants were recruited from four study sites in Blackpool, North and South London and Newcastle.

¹Division of Psychiatry, University College London, London, UK

²Evelina Hospital, Guys and St Thomas's NHS Foundation Trust, London, UK

³Department of Statistical Science, University College London, London, UK

⁴Department of Psychological Sciences, Birkbeck University, University of London, London, UK

⁵Research Department of Primary Care and Population Health, University College London, Royal Free Medical School, London, UK

⁶South London and Maudsley NHS Foundation Trust, Michael Rutter Centre, Maudsley Hospital, London, UK

⁷National and Kapodistrian University of Athens, Vyronas-Kessariani Community Mental Health Centre, Athens, Greece

⁸Department of Child and Adolescent Psychiatry, Institute of Psychiatry, Psychology and Neuroscience, King's College London, London, UK

⁹Great Ormond Street Hospital, London, UK

¹⁰The Tavistock and Portman NHS Foundation Trust, Kentish Town Health Centre, London, UK

 ¹¹Cumbria, Northumberland, Tyne and Wear NHS Foundation Trust and Newcastle University,
 Walkergate Park Centre for Neurorehabilitation and Neuropsychiatry, Newcastle upon Tyne, UK
 ¹²Contact, London, UK

¹³Institute of Child Health, University College London, London, UK

¹⁴Blackpool Teaching Hospitals NHS Foundation Trust, Blackpool, UK

¹⁵Lewisham and Greenwich NHS Trust, Queen Elizabeth Hospital, London, UK

¹⁶Great North Children's Hospital, Victoria Wing, Royal Victoria Infirmary, Newcastle upon Tyne, UK

^{*}Corresponding author a.hassiotis@ucl.ac.uk

Intervention: Level 4 Stepping Stones Triple P consists of six group sessions and three individual phone or face-to-face contacts over 9 weeks. These were changed to remote sessions after 16 March 2020 due to the coronavirus disease 2019 pandemic.

Main outcome measure: The primary outcome measure was the parent-reported Child Behaviour Checklist, which assesses the severity of behaviours that challenge.

Results: We found a small non-significant difference in the mean Child Behaviour Checklist scores (-4.23, 95% CI - 9.98 to 1.52, p = 0.146) in the intervention arm compared to treatment as usual at 12 months. Per protocol and complier average causal effect sensitivity analyses, which took into consideration the number of sessions attended, showed the Child Behaviour Checklist mean score difference at 12 months was lower in the intervention arm by −10.77 (95% CI −19.12 to −2.42, p = 0.014) and -11.53 (95% CI -26.97 to 3.91, p = 0.143), respectively. The Child Behaviour Checklist mean score difference between participants who were recruited before and after the coronavirus disease 2019 pandemic was estimated as -7.12 (95% CI -13.44 to -0.81) and 7.61 (95% CI -5.43 to 20.64), respectively (p = 0.046), suggesting that any effect pre-pandemic may have reversed during the pandemic. There were no differences in all secondary measures. Stepping Stones Triple P is probably value for money to deliver (-£1057.88; 95% CI -£3218.6 to -£46.67), but decisions to roll this out as an alternative to existing parenting interventions or treatment as usual may be dependent on policymaker willingness to invest in early interventions to reduce behaviours that challenge. Parents reported the intervention boosted their confidence and skills, and the group format enabled them to learn from others and benefit from peer support. There were 20 serious adverse events reported during the study, but none were associated with the intervention.

Limitations: There were low attendance rates in the Stepping Stones Triple P arm, as well as the coronavirus disease 2019-related challenges with recruitment and delivery of the intervention.

Conclusions: Level 4 Stepping Stones Triple P did not reduce early onset behaviours that challenge in very young children with moderate to severe intellectual disabilities. However, there was an effect on child behaviours for those who received a sufficient dose of the intervention. There is a high probability of Stepping Stones Triple P being at least cost neutral and therefore worth considering as an early therapeutic option given the long-term consequences of behaviours that challenge on people and their social networks.

Future work: Further research should investigate the implementation of parenting groups for behaviours that challenge in this population, as well as the optimal mode of delivery to maximise engagement and subsequent outcomes.

Study registration: This study is registered as NCT03086876 (https://www.clinicaltrials.gov/ct2/show/NCT03086876?term=Hassiotis±Angela&draw=1&rank=1).

Funding: This award was funded by the National Institute for Health and Care Research (NIHR) Health Technology Assessment programme (NIHR award ref: HTA 15/162/02) and is published in full in *Health Technology Assessment*; Vol. 28, No. 6. See the NIHR Funding and Awards website for further award information.

Contents

| List of tables | xiii |
|---|-------|
| List of figures | xv |
| List of supplementary material | xvii |
| List of abbreviations | xix |
| Plain language summary | xxi |
| Scientific summary | xxiii |
| Chapter 1 Introduction | 1 |
| Study aims and objectives | 2 |
| Research questions | 3 |
| Chapter 2 Method | 5 |
| Trial design and setting | 5 |
| Study design | 5 |
| Randomisation | 5 |
| Allocation concealment and implementation | 5 |
| Blinding | 5 |
| Outcomes | 6 |
| Primary outcome | 6 |
| Secondary outcomes | 7 |
| Other measures | 9 |
| Schedule of assessment visits | 9 |
| Participants | 9 |
| Sample size | 9 |
| Eligibility criteria | 9 |
| Exclusion criteria | 10 |
| Recruitment | 10 |
| Allocation arms | 11 |
| Intervention arm | 11 |
| Treatment as usual arm | 11 |
| Process evaluation | 12 |
| Treatment fidelity | 12 |
| Study procedures and assessments | 12 |
| Participant identification | 12 |
| Screening process | 13 |
| Informed consent procedure | 13 |
| Participant safety | 13 |
| Data management | 14 |
| Data collection methods and handling | 14 |
| Confidentiality | 14 |
| Trial database | 14 |
| Data entry | 14 |
| Ethics | 15 |
| Approval | 15 |

| Substantial amendments | 15 |
|--|----------|
| Deviations from the study protocol | 15 |
| Impact of the COVID-19 pandemic | 15 |
| Recruitment during the COVID-19 pandemic | 16 |
| Treatment as usual during the COVID-19 pandemic | 16 |
| Stepping Stones Triple P delivery during the COVID-19 pandemic | 17 |
| Statistical analysis plan | 17 |
| Assessment of baseline characteristics | 18 |
| Adherence to allocated programme and attrition | 18 |
| Analysis of primary outcome | 18 |
| Analysis of the secondary and other outcomes | 18 |
| Sensitivity analysis | 18 |
| Coronavirus disease 2019 considerations and additional analyses | 19 |
| Health economics analysis | 19 |
| Valuation of economic outcomes | 19 |
| Valuation of resource use | 19 |
| The overall economic evaluation | 20 |
| Missing data | 20 |
| Analysis of relative costs and outcomes | 20 |
| Sensitivity analyses | 20 |
| Chapter 3 Patient and public involvement | 21 |
| Study design | 21 |
| Feedback on newsletters and study documents | 22 |
| Improvements to recruitment strategies | 22 |
| Problem-solving challenges | 22 |
| Providing lived-experience perspectives and insight throughout the course of the study | 22 |
| Publication and involvement with research outputs | 23 |
| Parent 1 | 23 |
| Parent 2 | 24 |
| Parent 3 | 24 |
| Trial Steering Committee patient representatives | 24 |
| Dissemination | 24 |
| Chapter 4 Results | 25 |
| Clinical effectiveness | 25 |
| Participant flow and retention | 25 |
| Baseline characteristics | 25 |
| Analysis of the primary outcome | 28 |
| Analysis of the secondary outcomes | 30 |
| Other caregiver reported Child Behaviour Checklist caregiver–teacher report form | |
| at 4 and 12 months | 31 |
| General Health Questionnaire-12 at 4 and 12 months | 31 |
| Questionnaire on Resources and Stress-short Form at 4 and 12 months | 32 |
| Caregiving Problem Checklist at 4 and 12 months | 32 |
| Parenting Sense of Competence Scale at 4 and 12 months | 33 |
| Internalising and externalising domains of Child Behaviour Checklist at 4 and 12 months | 33 |
| Child Behaviour Checklist externalising score at 4 and 12 months | 34 |
| Parent-child interaction measured by the Revised Family Observation Schedule | 34 |
| Mullen Scales of Early Learning | 37 |
| Client Satisfaction Questionnaire | 37 |
| Adherence to allocated programme and attrition Baseline characteristics by primary outcome completion | 37 37 |
| Basemie characteristics by primary outcome completion | 57 |

| Baseline demographic characteristics by adherence | 41 |
|---|----|
| Per-protocol analysis | 41 |
| Complier-average causal effect analysis | 41 |
| Imputing Child Behaviour Checklist total score at baseline, 4 and 12 months | 45 |
| Group size | 45 |
| Subgroup analysis based on group size | 45 |
| The overall group sizes | 46 |
| The average group size in sessions attended | 46 |
| Unblinding | 47 |
| Coronavirus disease 2019 considerations | 47 |
| Baseline demographic characteristics before and after 16 March 2020 | 47 |
| Adherence to the programme and attrition | 47 |
| Subgroup analysis based on the coronavirus disease 2019 impact | 47 |
| Serious adverse event reporting | 51 |
| Cost-effectiveness | 52 |
| Cost of training and delivery of Stepping Stones Triple P | 52 |
| Healthcare resource use costs | 52 |
| Quality-adjusted life-years | 52 |
| Overall economic evaluation | 59 |
| Secondary analyses | 59 |
| Sensitivity analyses | 60 |
| Coronavirus disease 2019 pandemic considerations | 62 |
| Commentary | 62 |
| Chapter 5 Process evaluation | 65 |
| Introduction | 65 |
| Logic model | 65 |
| Implementation | 65 |
| Delivery challenges | 66 |
| Fidelity | 68 |
| Therapist training and Stepping Stones Triple P delivery | 68 |
| Adaptations | 69 |
| Dose and reach | 69 |
| Mechanisms of impact | 70 |
| Context | 71 |
| Therapist views | 71 |
| Qualitative study | 73 |
| 1. Treatment as usual Group Results: 'Need for intervention' | 74 |
| 2. Stepping Stones Triple P Group Results: 'Does the SSTP meet parents' needs?' | 75 |
| 3. Results from all parents (Stepping Stones Triple P and treatment as usual arms): | |
| 'What are families looking for in a group intervention?' | 77 |
| Chapter 6 Discussion | 81 |
| Summary of main findings | 81 |
| Findings in context | 82 |
| Clinical implications | 83 |
| Strengths and limitations | 84 |
| Equality, diversity and inclusion | 85 |
| Patient and Public Involvement and Engagement | 85 |
| Conclusions and future directions | 86 |
| Acknowledgements | 87 |
| References | 89 |

List of tables

DOI: 10.3310/JKTY6144

| the FOS-RIII measure | 8 |
|---|----|
| TABLE 2 Schedule of assessments | 10 |
| TABLE 3 Recruitment overview by site | 11 |
| TABLE 4 Outline of SSTP sessions | 12 |
| TABLE 5 Child baseline characteristics | 25 |
| TABLE 6 Parents baseline characteristics | 27 |
| TABLE 7 Summary statistics for the CBCL total score at baseline, 4 and 12 months | 29 |
| TABLE 8 Estimate of intervention effect for CBCL total score at 4 and 12 months | 30 |
| TABLE 9 Summary statistics for the secondary outcome measures at baseline, 4 and 12 months | 30 |
| TABLE 10 Estimate of intervention effect for C-TRF total score at 4 and 12 months | 31 |
| TABLE 11 Estimate of intervention effect for GHQ-12 total score at 4 and 12 months | 31 |
| TABLE 12 Estimate of intervention effect for QRS-F total score at 4 and 12 months | 32 |
| TABLE 13 Estimate of intervention effect for Caregiving Problem Checklist total score at 4 and 12 months | 32 |
| TABLE 14 Estimate of intervention effect for PSOC total score at 4 and 12 months | 33 |
| TABLE 15 Summary statistics for CBCL internalising and externalising T-scores at baseline, 4 and 12 months | 33 |
| TABLE 16 Estimate of intervention effect for CBCL internalising T-score at 4 and 12 months | 34 |
| TABLE 17 Estimate of intervention effect for CBCL externalising T-score at 4 and 12 months | 34 |
| TABLE 18 Summary statistics for child per cent negative behaviour at baseline, 4 and 12 months | 35 |
| TABLE 19 Descriptive statistics for the total number of intervals that each behaviour was observed, including both child and parent positive and negative behaviours | 35 |
| TABLE 20 Summary statistics for Mullen Scales at baseline | 38 |
| TABLE 21 Baseline characteristics for children if the primary outcome is missing | 38 |

| TABLE 22 Baseline characteristics for parents by if primary outcome is missing | 40 |
|---|----|
| TABLE 23 Baseline characteristics for children by adherence | 42 |
| TABLE 24 Baseline characteristics for parents by adherence | 43 |
| TABLE 25 Per-protocol analysis results showing the estimate of the effect of intervention for CBCL total scores at 12 months | 45 |
| TABLE 26 Complier-average causal effect analysis estimation of the effect of intervention for CBCL total scores at 12 months | 46 |
| TABLE 27 Estimate of the intervention effect for CBCL total scores at 12 months | 46 |
| TABLE 28 Estimate of intervention effect for CBCL total score at 12 months | 46 |
| TABLE 29 Estimate of the intervention effect for CBCL total score at 12 months | 47 |
| TABLE 30 Baseline characteristics of children by allocation arm before and after 16 March 2020 | 48 |
| TABLE 31 Baseline characteristics of parents by allocation arm before and after 16 March 2020 | 49 |
| TABLE 32 Summary of the number of participants that adheres to the programme and attrition before and after the COVID-19 pandemic | 51 |
| TABLE 33 Estimation of the effect of intervention before and after COVID-19, for CBCL total scores at 12 months | 51 |
| TABLE 34 Cost of training activities in the EPICC-ID trial | 52 |
| TABLE 35 Health and social care costs of participants in the EPICC-ID trial | 53 |
| TABLE 36 Utilities and QALYs | 58 |
| TABLE 37 The estimation of the intervention effect on HRQoL before and after the COVID-19 pandemic | 62 |
| TABLE 38 Number of individual and group sessions attended | 70 |
| TABLE 39 Themes and subthemes of the interviews | 74 |
| TABLE 40 Factors affecting the accessibility of the group interventions | 78 |

List of figures

DOI: 10.3310/JKTY6144

| FIGURE 1 The CONSORT flow diagram for the EPICC-ID RCT | 6 |
|---|----|
| FIGURE 2 Boxplots of CBCL total score at baseline, 4 and 12 months by allocation arm | 29 |
| FIGURE 3 Cost-effectiveness plane of SSTP compared to TAU from a health and social care cost perspective at 12 months, covering 10 months cost data | 59 |
| FIGURE 4 Cost-effectiveness acceptability curve of SSTP compared to TAU from a health and social care cost perspective at 12 months, covering 10 months of costs (results based on 3500 bootstraps of imputed data) | 60 |
| FIGURE 5 Cost-effectiveness plane and CEACs of SSTP compared to TAU from a societal cost perspective with QALYs derived for children at 12 months, covering 10 months of costs | 60 |
| FIGURE 6 Cost-effectiveness plane and CEACs of SSTP compared to TAU from a societal cost perspective with QALYs derived for parents at 12 months, covering 10 months of costs | 61 |
| FIGURE 7 Cost-effectiveness plane and CEACs of SSTP compared to TAU from a health and social care cost perspective with projected costs to cover 12 months | 61 |
| FIGURE 8 Cost-effectiveness plane and CEACs of SSTP compared to TAU from a health and social care cost perspective with reduced cost of intervention | 62 |
| FIGURE 9 Logic model adapted for the EPICC-ID trial | 66 |
| FIGURE 10 An example of parents approached and reasons for exclusions from the Site 3 PIC | 70 |
| FIGURE 11 Reasons for non-attendance reported by parents | 71 |

List of supplementary material

Report Supplementary Material 1 EPICC-ID COVID-19 Survey V1

Report Supplementary Material 3 EPICC-ID Health Economics Analysis Plan

Report Supplementary Material 4 H&E Analysis

Intervention materials and study questionnaires are available from the authors on request.

Supplementary material can be found on the NIHR Journals Library report page (https://doi.org/10.3310/JKTY6144).

Supplementary material has been provided by the authors to support the report and any files provided at submission will have been seen by peer reviewers, but not extensively reviewed. Any supplementary material provided at a later stage in the process may not have been peer reviewed.

List of abbreviations

| ABAS | Adaptive Behaviour | GCS | General Core Scales |
|---------------|--|---------|--|
| | Assessment System | GHQ-12 | General Health Questionnaire |
| APA | American Psychiatric Association | GP | general practitioner |
| ASD | autism spectrum disorder | HRA | Health Research Authority |
| CAMHS | Child and Adolescent Mental Health Services | ICER | incremental cost-effectiveness ratio |
| CA-SUS | Child and Adolescent Service | ID | intellectual disability |
| C/ (000 | Use Schedule | ITT | intention to treat |
| CBCL | Child Behaviour Checklist | NHS | National Health Service |
| CEAC | cost-effectiveness acceptability curve | NICE | National Institute of Health and Care Excellence |
| CEP | cost-effectiveness plane | PAG | Parent Advisory Group |
| CI | confidence interval | PedSQL™ | Pediatric Quality of Life |
| CONSORT | Consolidated Standards of | PI | principal investigator |
| | Reporting Trials | PSOC | Parenting Sense of |
| COVID-19 | coronavirus disease 2019 | | Competence Scale |
| CRF | case report form | PSS | personal social services |
| CSNF C-TRF | Camden Special Needs Forum Child Behaviour Checklist | PSSRU | Personal Social Services Research Unit |
| CTRF | caregiver-teacher report forms | QALY | quality-adjusted life-year |
| DSH | Data Safe Haven | QRS-F | Questionnaire on Resources and Stress-short Form |
| DSMB | Data Safety and Monitoring Board | RCT | randomised control trial |
| DSM-5 | Diagnostic and Statistical | REC | Research Ethics Committee |
| | Manual of Mental Disorders, 5th Edition American Psychiatric Association | SAE | serious adverse event |
| | | SOP | standard operating procedure |
| e-CRF | electronic case report form | SSTP | Stepping Stones Triple P |
| EOI | expression of interest | TAU | treatment as usual |
| EQ-5D | EuroQoL Five Dimensions Scale | TMG | Trial Management Group |
| FOS | • | TSC | Trial Steering Committee |
| FO3 | Revised Family Observation Schedule, FOS-RIII | UCL | University College London |
| GCP | Good Clinical Practice | WTP | willingness to pay |
| | | | |

Plain language summary

DOI: 10.3310/JKTY6144

esearch shows that in children without learning disabilities, parenting groups which support parents to develop skills to manage behaviours that challenge in their child can be helpful. The National Institute of Health and Care Excellence recommended that more research was needed to strengthen the evidence for such interventions for children with moderate to severe learning disability who are more likely to display behaviours that challenge in England. In this study, we tested in real-world conditions a programme called level 4 Stepping Stones Triple P, which has shown positive results in trials outside of the United Kingdom. Trained therapists delivered six groups and three individual sessions over 9 weeks to parents of children aged 30-59 months with moderate to severe learning disabilities. Two hundred and sixty-one parents were allocated to one of two arms by chance (randomisation): one received Stepping Stones Triple P and treatment as usual and the other treatment as usual only. Treatment as usual included support and advice by general practitioners or community child development teams. Our primary outcome was parent-reported child behaviour at 12 months after randomisation. We also collected data on other outcomes and carried out interviews with parents, service managers and therapists to find out their views about Stepping Stones Triple P. We did not find that Stepping Stones Triple P reduces behaviours that challenge in the child more than treatment as usual at 12 months. However, when we looked at people who received more than half of the sessions, there was a larger reduction in behaviours which suggests that Stepping Stones Triple P works for families if they attend the full programme. Stepping Stones Triple P seems to be good value for money, as we found that at 12 months (covering 10 months of costs), the Stepping Stones Triple P cost £1058 less than treatment as usual from a health and social care perspective. As such, Stepping Stones Triple P is fairly cheap to deliver and a suitable early intervention for behaviours that challenge especially because of positive feedback from parents. Throughout the trial, we included a Parent Advisory Group that oversaw study materials, interview topic guides and promotion of the study.

Scientific summary

Background

DOI: 10.3310/JKTY6144

Intellectual disability is a lifelong condition impairing an individual's intellectual and adaptive functioning, affecting approximately 1.2 million children, young people and adults in England. Between 10% and 45% of children with intellectual disability display behaviours that challenge, including self-injury, aggression, destructiveness and stereotypical behaviours. These behaviours can be very distressing for both the parent and the child, and parents may find them difficult to manage. Interventions for early-onset conduct problems and disruptive behaviour in the general population are known to reduce such behaviours, improve long-term outcomes and reduce care costs. Early interventions are often delivered through group parenting programmes, which are known to increase parent efficacy through learning positive parenting techniques and contingency management strategies within a social learning framework. One such intervention, adapted for children with intellectual disability and socio-emotional disabilities, is Stepping Stones Triple P (SSTP). The SSTP programme combines psycho-educational and behavioural components, which aim to promote a positive parent-child relationship. The intervention also encourages the development of children's skills within everyday parenting situations, for example during mealtimes, bathing or dressing. Studies outside the UK have shown that SSTP is effective, acceptable to parents, reduces behaviours that challenge and improves parenting styles. The current study (EPICC-ID) describes a randomised multicentre evaluation of level 4 group SSTP in very young children with moderate to severe intellectual disability. To our knowledge, it is the first study to test such an intervention in this population group in the UK (England).

Objectives

- 1. To undertake a pragmatic randomised controlled trial to evaluate level 4 group SSTP in addition to treatment as usual (TAU);
- 2. To undertake an economic evaluation to assess the cost-effectiveness of the intervention compared to TAU.

Research questions

- 1. Does the addition of level 4 SSTP to TAU reduce behaviour that challenges displayed by children aged 30–59 months with moderate to severe intellectual disability at 12 months post randomisation compared to TAU alone?
- 2. Does the addition of level 4 SSTP to TAU reduce behaviours that challenge at 12 months post randomisation in blind-rated observations and caregiver/teacher outcome measures?
- 3. Is the addition of level 4 SSTP to TAU more cost-effective than TAU alone?

Methods

The current study was a pragmatic parallel two-armed multisite single-blind randomised control trial with a 3:2 randomisation ratio (SSTP vs. TAU). The chief investigator, researchers and the lead statistician were blinded to participant allocation. Altogether, 261 dyads (parent with index child) were enrolled in this trial, of whom 155 were allocated to the SSTP and TAU arm and 106 were allocated to the TAU arm alone. The inclusion criteria were (1) to be a parent aged 18 years or over, (2) consenting to take part, (3) having a child with moderate to severe intellectual disability, (4) the child to be aged 30–59 months at identification and (5) the child to display behaviours that challenge as reported by a parent over a 6-month period prior to the study. The participant was excluded if the child had mild, profound or no intellectual disability, if a sibling was participating in the study, or if the parent had insufficient English

language skills to complete or understand the study questionnaires. Participants were recruited from various community services including Participant Identification Centres in four main areas in England: North West of England (Blackpool, Site 1), North London (Site 2), South London (Site 3) and North East of England (Newcastle, Site 4). The primary outcome measure was the parent-reported Child Behaviour Checklist (CBCL). We also assessed secondary outcomes using parent-child observations, other caregiver/teacher reports, questionnaires of parents' mental health, stress, sense of competence and parent and child health-related quality of life. We further conducted a process evaluation using a mixed methods approach to assess intervention delivery (fidelity, dose, adaptations, reach) and to capture the views of the participants, therapists and service managers. The study was ethically reviewed and approved by the London – Camden and Kings Cross Research Ethics Committee (reference: 17/LO/0659).

The last 18 months of the trial took place during the coronavirus disease 2019 (COVID-19) pandemic. Fifty-one out of 261 families were randomised after 16 March 2020 (i.e. the beginning of the pandemic) with 219 baseline and follow-up assessments carried out from that date to the end of the study (the last participant follow-up was completed in December 2021). We made changes to the study to comply with the public health measures implemented by the UK government. This ensured participant and researcher safety and allowed us to safeguard the study validity and quantify, where possible, the impact of this event. After the start of the pandemic, all study procedures, for example obtaining consent, carrying out assessments and delivering the intervention, were carried out remotely. We also adjusted the a priori statistical and health economic analysis plans to account for these changes. We were unable to continue carrying out behavioural observations and completing cognitive assessments with the children, as techniques for doing so remotely were unavailable at the time.

Stepping Stones Triple P

In the EPICC-ID study, we delivered a manualised level 4 SSTP intervention composed of six group sessions and three individual telephone or face-to-face contacts with the parent over a period of 9 weeks. Each group session lasted approximately 2.5 hours. Individual sessions took around 30 minutes. SSTP has the most evidence for efficacy, and while available in the UK via Triple P UK, it has not been formally tested for its clinical and cost-effectiveness and is not rolled out in the National Health Service or a part of the local offer (resources available from Local Authorities for children with disabilities).

The group sessions were delivered in person until March 2020 and on the online platforms zoom and Microsoft Teams thereafter. Parents allocated to both arms also received a list of national resources and the Contact (a Family) charity guide for managing behaviours that challenge, which included signposting to social and health care support.

Treatment as usual

Treatment as usual was available to participants in both trial arms. The local services provided professional health and social care support, which was available at the time of the study at all of the sites. Our survey of parenting programmes showed that none of the sites offered SSTP to parents of children with intellectual disabilities. However, it is possible that parents of children with mild developmental delay who were ineligible for the trial could have been attending other universal parenting groups.

Results

Clinical effectiveness

Our primary analysis was based on intention-to-treat in which we adjusted for baseline CBCL total score, centre, level of intellectual disability and therapist clustering, showed a mean difference between arms of -4.23 [95% confidence interval (CI) -9.98 to 1.52, p = 0.146]. We found that SSTP, as delivered in this trial, did not reduce behaviours that challenge compared to TAU at 12 months post-randomisation. Our

initial sample size estimation was predicated on a minimal clinically significant difference of eight points between the two study arms. Of the 155 patients who were randomised to the SSTP arm, 50 participants were adherent to the SSTP intervention, meaning they attended at least 4 (out of 6) group sessions and 2 (out of 3) individual sessions. We carried out a per-protocol analysis which excluded nonadherent participants; we found that the intervention effect at 12 months was −10.77 (95% CI −19.12 to -2.42, p = 0.014). We also carried out a complier-average causal effect (CACE) analysis to measure the effect of the intervention on CBCL total scores at 12 months. We found a reduction of -11.53 (95% CI - 26.97 to 3.91, p = 0.143) compared to TAU. We further performed a subgroup analysis to investigate whether the effect of SSTP differed depending on whether recruitment was before or after 16 March 2020. In this model, the mean difference of the effect of SSTP on CBCL total scores at 12 months was estimated as -7.12 (95% CI -13.44 to -0.81) and 7.61 (95% CI -5.43 to 20.64), respectively, with a p = 0.046. This suggests that the effect of SSTP was different before and during the pandemic. The point estimates suggest the direction of effect may have reversed during the pandemic. There were no statistically significant differences between arms in any of the secondary outcome measures. However, we noted a reduction in negative child behaviours as shown in observations of parent-child interaction.

A total of 20 serious adverse events were reported, with 12 in the SSTP and 8 in the TAU arms. Of these, 13 were reported for children and 7 for parents. None of these were determined to be related to the intervention.

Cost-effectiveness

We found that training in level 4 SSTP costs £26 per participant. From a health and social care perspective, SSTP is cost-effective at -£1057.88 per participant (95% CI -£3218.6 to -£46.67). A cost-utility analysis within the cost-effectiveness approach indicates a non-significant quality-adjusted life-year (QALY) difference of 0.005 (95% CI -0.023 to 0.051). Using National Institute of Health and Care Excellence (NICE) thresholds for willingness to pay (WPT) for the intervention, there is an 89% probability that SSTP is cost-effective compared to TAU at a WTP for a QALY gained of £20,000 and £30,000. There is a 90% probability that SSTP is cost-effective compared to TAU at a WTP for a QALY gained of £13,000. Therefore, a rollout of an alternative parenting programme such as SSTP is likely dependent on how behaviours that challenge may be prioritised within a host of other clinical considerations at local and national levels.

Process evaluation

A total of 155 parents were randomised to receive SSTP and 91 (59%) attended at least one group session. The remainder of parents did not attend any sessions. Group sizes ranged from 1 to 8 [M = 3.64, standard deviation (SD) = 1.66]. Eleven therapists delivered the intervention across all sites. Fidelity scores ranged from 7 to 10 (M = 9.38, SD = 0.96). Eight sessions (62%) were scored as having the maximum score for fidelity. In terms of quality, two sessions were rated as 3 (adequate), with the remainder of the sessions being rated at 4 (good). We interviewed service managers to understand their views on possible challenges with the implementation and delivery of this intervention. They expressed concerns about potential low interest by parents due to competition with other therapies being offered in their services. However, none of those other therapies specifically address behaviours that challenge displayed by children with developmental disabilities nor were delivered in groups. Service managers described challenges finding a venue with a good location, appropriate equipment and parking facilities.

There were several adaptations made to the delivery of SSTP, especially during COVID-19 when all sessions were moved online. The benefits and challenges of remote delivery were discussed with therapists and advice was obtained from the UK Triple P providers. Some benefits included larger group sizes and increased flexibility for parents and therapists with the timings and length of sessions. However, remote delivery limited opportunities for informal conversations between participants and was a challenge for rapport building, which is essential for group therapy.

Overall, therapists found the intervention helpful and enjoyed the training and delivery. They also appreciated the opportunity to have expert group supervision. Therapists expressed concerns about some parents' ability to comprehend and apply the skills taught. Therapists felt that flexibility may be needed in the number of sessions offered for parents who struggle with learning new skills or managing behaviour change.

We also conducted interviews with 18 parents from the study (9 in each arm). Parents who received the SSTP enjoyed learning new techniques and strategies for managing their child's behaviours, such as distraction the child during a meltdown, planning activities, setting house rules using visual aids (e.g. symbols, timetables) and using reward charts. The intervention boosted their confidence as a parent and helped them to better understand and accept their child's behaviours. Most of the respondents were in favour of the group format, which provided peer support, normalised their situation and allowed them to create valuable networks with others. Parents described timing, group size, transport and setting as barriers affecting the accessibility of the groups, which are important to consider when delivering this programme.

Conclusion

The main statistical analysis did not reveal any statistical differences in mean CBCL scores between the intervention arms, suggesting that SSTP at 12 months is not effective compared with TAU. However, the sensitivity analyses showed that those receiving the intervention experienced a positive, albeit non-statistically significant change in the child's behaviours of concern (reduction). Parents reported that the intervention boosted their confidence and skills, and the group format enabled them to learn from others and receive peer support. Overall, the findings suggest the intervention has clinical utility and should be available to underserved children who are more likely to have long-term adverse consequences due to the early onset of behaviours that challenge. Further, SSTP appears to be cost-effective and well within the NICE threshold for cost-effectiveness at £20,000–30,000 and at the lower cost of £13,000.

Therefore, there are indications the intervention may be beneficial under certain conditions and can be delivered within NHS care. Further research is needed to explore and find solutions to the implementation of parenting groups for behaviours that challenge in this underserved population, as well as the optimal mode of delivery to maximise engagement and outcomes.

Study registration

This study is registered as NCT03086876.

Funding

This award was funded by the National Institute for Health and Care Research (NIHR) Health Technology Assessment programme (NIHR award ref: HTA 15/162/02) and is published in full in *Health Technology Assessment*; Vol. 28, No. 6. See the NIHR Funding and Awards website for further award information.

Chapter 1 Introduction

DOI: 10.3310/JKTY6144

The Diagnostic and Statistical Manual of Mental Disorders¹ describes developmental disabilities as intellectual disabilities, communication disorders, autism spectrum disorder (ASD) and motor disorders. Intellectual disability is a lifelong condition impairing an individual's intellectual and adaptive functioning, affecting approximately 1.2 million children, young people and adults in England.¹.² Children with developmental disabilities are approximately three to four times more likely to develop internalising and externalising behaviour problems compared to their non-disabled peers.³.⁴ Figures from recent studies in England show that over 40,000 children with intellectual disabilities display behaviour that challenges, otherwise referred to as 'challenging behaviour'.⁵ Although the figures vary due to different methodologies used in the studies, the estimates show that between 10% and 45% of children with intellectual disabilities display behaviours that challenge.⁶-11

The Royal College of Psychiatrists¹² define behaviours that challenge as behaviours of such an intensity, frequency or duration; they threaten the quality of life and/or the physical safety of the individual or others and are likely to lead to responses that are restrictive, aversive or result in exclusion. These behaviours include self-injury, aggression, destructiveness and stereotypical behaviours, and are described as dangerous and interfere with participation in preschool, educational or adult services and often require special interventions.¹ Behaviours that challenge are reported to be more severe with a higher likelihood of long-standing presentation in children with intellectual disabilities and comorbid ASD, compared to children with intellectual disabilities only. 1,13,14 Multiple factors have been identified as vulnerabilities or risk factors of these behaviours, including underlying sensory problems, genetic syndromes, a higher degree of disability and a lack of communication skills. 49,15,16 The behaviours may only appear in specific environments and may be used to create sensory stimulation or to communicate the need for a carer's attention or help. Poor understanding of behaviours that challenge can lead to the exacerbation and maintenance of such behaviour, and also to poor psychological outcomes in carers. 17 Indeed, a recent study found that early behaviour problems in children with intellectual disabilities were related to increased parenting stress levels and greater child behavioural problems during later childhood.18

Parents or primary carers of children with intellectual disabilities play a key role in their child's daily support and usually throughout their lifespan. Parents perform complex care tasks, respond to their child's needs, manage behaviours that challenge and advocate for services and support for their child. These tasks are demanding and can lead to high levels of stress for the whole family. 18,19 In addition to daily tasks, parents may experience high distress from observing their child self-harming or can experience injuries from their child's aggressive behaviours. For example, some parents report having bruises from being repeatedly kicked or punched and in some cases even need emergency hospital care. 19 As such, this group is vulnerable and at increased risk of a variety of negative psychological and physical health outcomes compared to the general population.^{20,21} Interventions that aim to help parents effectively manage behaviours that challenge can lead to positive outcomes for both children and their parents and to create a more stable family environment. A common approach for children without intellectual or developmental disabilities is an early intervention delivered in groups to families, with children as young as 18 months.²² Early intervention is recommended as it reduces early-onset child behaviour problems while it also increases parent efficacy in managing the child's behaviours.²³ Parents learn new ways to manage behaviours that challenge which they can generalise to other areas of life, through positive parenting techniques (e.g. such as descriptive praise, reward charts, clear instructions) and contingency management strategies (e.g. exclusionary timeout, non-exclusionary timeout, logical consequences).^{24,25} Many of those interventions, known as parenting programmes, are provided in group settings. The group format allows for the creation of valuable social networks between parents in similar situations, provides space for parents to share ideas, normalises the challenges they face at home and can reduce perceived isolation.^{26,27} However, families with children with developmental delays and/or comorbid conditions may find these universal interventions inaccessible or unsuitable for their child's

needs or specific behaviours. Thus, it is essential to tailor universal parenting programmes to fit the needs of the families of children with more complex behaviours.

Several factors need to be considered when developing behaviour-management programmes for families with children with developmental disabilities to ensure they fit their needs. Qualitative research can inform us about what parents of disabled children are looking for from these interventions. For instance, parenting programmes that offer more specific information and education about coping with the child's disability are seen as more relevant.²⁶ In a study by McIntyre,²⁸ modifications to a universal parenting programme, the Incredible Years Parent Training, facilitated access and retention by adding content on functional assessment of behaviour problems in children with developmental disabilities. Furthermore, families with children with intellectual disabilities require high flexibility from parenting programmes because of the high likelihood of last-minute cancellations due to child behaviours or unexpected crisis moments.²⁹ If flexibility is not offered, parents may perceive these programmes as a burden adding to their daily stress levels.³⁰ The ability of the services to increase flexibility and adapt intervention delivery can facilitate access to families with children with intellectual disabilities. 31 Examples of reasonable adjustments for this population have been reported and include delivery of the programme in easily accessible locations (e.g. local community centres) or remotely, offering multiple times and dates for sessions, and offering catch-up sessions.^{29,32,33} Another factor considered to be important is providing on-call support for parents (e.g. by regular practitioner-parent contact).²⁹ As such, early intervention is essential and needs to be delivered according to the child's needs to ensure relevance and positive outcomes.

One of the most widely available parenting programmes to support parents of children with intellectual and socio-emotional disabilities and with sufficient evidence for efficacy is the Level 4 Stepping Stones Triple P (SSTP). SSTP is an adaptation of the Triple P Positive Parenting Programme (see www.triplep. uk.net/uken/home/) and was developed for families with children with intellectual disabilities who display behaviours that challenge. This programme combines psycho-educational and behavioural components and is designed for parents of children aged 2–8 years.

Stepping Stones Triple P aims to improve parental confidence and skills by promoting a positive parent–child relationship. The theoretical basis of this intervention is embedded in the social learning model, which emphasises the bidirectional and reciprocal nature of the parent–child interactions that surround behaviours that challenge.³⁴ The intervention encourages parents to develop skills to use in everyday situations, such as during mealtimes, bathing or dressing, rather than through artificial training scenarios. As such, SSTP aims to teach parents positive child management skills contrary to coercive parenting strategies.

Studies have shown that SSTP is effective, acceptable to parents, reduces problem behaviours and improves parenting styles. ^{25,35-38} While available to be delivered in the UK, it has yet to be tested in a randomised controlled trial. Following a research recommendation of the National Institute of Health and Care Excellence (NICE guideline 11), ³⁹ which recognised the paucity of available interventions for children with more severe intellectual or developmental delay, a randomised controlled trial to evaluate the SSTP in the UK was conducted. The current study provides a clinical and cost evaluation of SSTP to address behaviours that challenge in preschool children with intellectual disabilities (EPICC-ID). ⁴⁰ The trial's main objective was to assess whether SSTP reduces behaviours that challenge displayed by children with moderate and severe intellectual disabilities aged 3–5 years (30–59 months) when assessed at a 12-month follow-up.

Study aims and objectives

The study aimed to evaluate the clinical and cost-effectiveness of level 4 SSTP designed to reduce behaviours that challenge in preschool children with moderate to severe intellectual disability. The

primary objective was to undertake a pragmatic randomised controlled trial to evaluate level 4 group SSTP in addition to treatment as usual (TAU). The secondary objective was to undertake an economic evaluation to assess the cost-effectiveness of the intervention compared to TAU.

Research questions

- 1. Does the addition of level 4 SSTP to TAU reduce behaviours that challenge displayed by children with moderate to severe intellectual disabilities aged 30–59 months at 12 months post randomisation compared to TAU alone?
- 2. Does SSTP reduce behaviours that challenge at 12 months post randomisation in blind-rated observations and caregiver/teacher questionnaire measures?
- 3. Is SSTP more cost-effective compared to TAU?

Chapter 2 Method

Some text in this chapter has been reproduced from Farris *et al.*⁴⁰ This is an Open Access article distributed following the terms of the Creative Commons Attribution (CC BY 4.0) license, which permits others to distribute, remix, adapt and build upon this work, for commercial use, provided the original work is properly cited. See https://creativecommons.org/licenses/by/4.0/. The text below includes minor additions and formatting changes to the original text.

Trial design and setting

DOI: 10.3310/JKTY6144

Study design

A parallel two-armed pragmatic multisite single-blind randomised control trial (RCT) was conducted with blinding of outcome assessors. A process evaluation was also included utilising parent and service manager qualitative interviews to enhance understanding of the appropriateness and feasibility of the intervention. The study was planned and implemented following the Consolidated Standards of Reporting Trials (CONSORT) extension to compare the cost-effectiveness of the combination of SSTP plus TAU, versus TAU alone in reducing behaviours that challenge at 12 months post randomisation. The trial design is summarised in *Figure 1*.

Randomisation

Participants were randomised into the intervention arm using the 3 : 2 ratio (SSTP vs. TAU) using randomly permuted blocks of different block sizes and stratification by site and the level of intellectual disability (moderate and severe). Eligible participants were allocated online to the next available treatment code in the relevant randomisation list. All randomisation and data management were provided by an internet-based site called Sealed Envelope.

Allocation concealment and implementation

At the end of the baseline assessment, the researchers entered the results on a web-based case report form (CRF) form. Parents and therapists were informed about the allocation status and arranged the commencing of the group sessions. Researchers were based in a different location from the staff involved in the delivery of the level 4 SSTP. Therapists were not involved in any treatment of the families that were allocated to TAU.

Blinding

Since parents and therapists were aware of the treatment allocation, it was not possible to ensure a completely blind trial. All research assistants who were collecting the data remained blinded to treatment allocation throughout the study. Parents were reminded not to disclose any information about their treatment allocation to the research assistant during assessments.

The researcher entered the results of all study assessments on web-based electronic case report forms (eCRFs). They did not have access to eCRFs that may pose a risk of unblinding them [e.g. Child and Adolescent Service Use Schedule (CA-SUS) at 4 and 12 months, Client Satisfaction Questionnaire, serious adverse event (SAE) form]. During coronavirus disease 2019 (COVID-19), CA-SUS forms were collected remotely, and the question relating to parenting groups was omitted and collected later.

The lead study statistician remained blinded to arm allocation throughout and the subsidiary trial statistician attended the Data Safety and Monitoring Board (DSMB) meetings. The lead statistician attended the Trial Management Group (TMG) and Trial Steering Committee (TSC) meetings during the study.

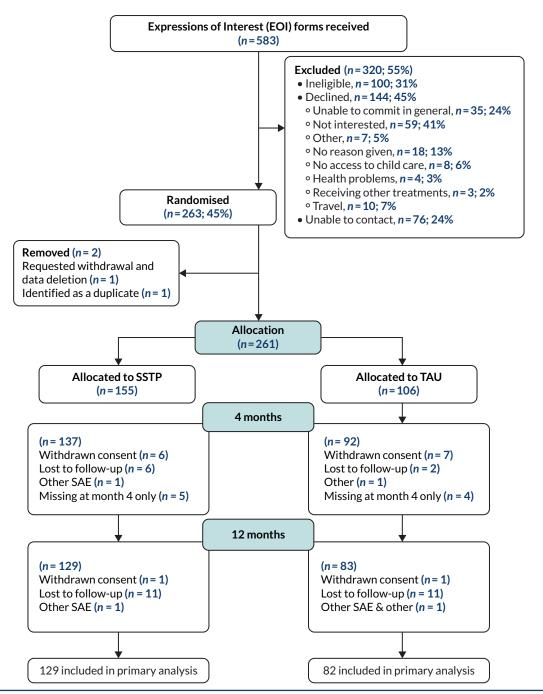


FIGURE 1 The CONSORT flow diagram for the EPICC-ID RCT.

Outcomes

Primary outcome

Child Behaviour Checklist (CBCL)⁴¹

The primary outcome was parent-reported child's behaviours that challenge at 12 months post randomisation. The severity of behaviours that challenge was measured by the preschool version of the CBCL. The CBCL is widely used in clinical trials and epidemiological studies assessing children with intellectual disabilities. 42,43 This version of the CBCL is used for children aged $1\frac{1}{2}$ –5 years. It measures behaviour on a 3-point Likert scale (0 – not true; 1 – somewhat/sometimes true; 2 – very/often true) over a period of 2 months. The 99 items measure emotional and behavioural problems. Respondents

are also asked to provide more details for certain items and are asked open-ended questions at the end to describe the child's illnesses and disabilities as well as their biggest concerns about the child and what the child does best. Items are grouped into seven subscales: (1) Emotionally Reactive, (2) Anxious/Depressed, (3) Somatic Complaints, (4) Withdrawn, (5) Sleep Problems, (6) Attention Problems and (7) Aggressive Behaviour. Subscale scores can also be grouped into two broader categories, Internalising Behaviours (problems that occur mainly within oneself) and Externalising Behaviours (involves conflicts with other people and their expectations for the child). The total raw score for each subscale is computed by summing the scores of 1 and 2 for all items of that subscale. A scoring algorithm is used to determine a T-score for the internalising and externalising behaviours and an overall T-score for the child's Total Problem Behaviours. Children with a T-score of 60–63 are in the borderline clinical range and a T-score of 64 and above indicates clinically significant difficulties. A participant is excluded from the analysis if 8 or more items are missing. See Achenbach and Rescorla⁴¹ for validity studies.

Secondary outcomes

Revised Family Observation Schedule (FOS-RIII)

Direct observations were carried out by researchers using the FOS-RIII, a measure of parent-child interaction.⁴⁴ This measure is commonly used in studies that investigate SSTP. Parents are asked to interact with their child while being filmed for 20 minutes carrying out various activities that reflect tasks that likely happen in their daily life at home. Overall, there are four 5-minute tasks: (1) child's free play; (2) a structured block task; (3) parent and child in the same room but each involved in separate activities; and (4) cleaning up after play. The FOS-RIII codes 10-second segments and computes four scores that indicate positive and negative child behaviours, and positive and negative parent behaviours (see *Table 1* for further details). A senior developmental psychologist scored the video observations. The FOS-RIII has demonstrated reliability and discriminant validity and is sensitive to the effects of behavioural interventions.⁴⁵

Child Behaviour Checklist Caregiver-Teacher Report Form (C-TRF)

We measured caregiver-reported child behaviour to allow additional perspective on the child's behaviour outside of the home setting. 46 This measure was completed by caregivers other than parents (e.g. teachers, teaching assistants, grandparents). Teachers were asked questions about child's behaviours that can be observed in a school setting, such as defiance, hyperactivity, destructiveness or social skill deficits. The behaviours are divided into two subscales, internalising and externalising problems. The preschool C-TRF measure is associated with other measures of child behaviour problems (see Achenbach and Rescorla⁴⁶ for review of validity studies).

Caregiving Problem Checklist – difficult child behaviour

Frequency of the child's behaviours that challenge during care-giving tasks was measured on a 7-point Likert scale ranging from 1 (never) to 7 (always).⁴⁷ The behaviour is assessed in seven care-giving areas, such as direct care, in-home therapy tasks, involvement in leisure activities and other. The total score is the sum of all items, whereby higher scores indicate a higher frequency of problematic behaviour.

General Health Questionnaire (GHQ-12)

Parent psychiatric morbidity was measured by the commonly used 12-item GHQ measure, following the recommendations by the Department of Health to include such measures in this type of study. The questionnaire assesses the severity of a mental problem over the past few weeks on a 4-point scale (from 0 to 3). The total score is the sum of all items. Validity studies report high internal consistency values (from α = 0.79 to 0.91).^{48,49}

Questionnaire on Resources and Stress (QRS-F short form)

This measure is used to assess parental stress in caregivers of children that are chronically ill or have intellectual disabilities.⁵⁰ It is a 31-item questionnaire with 'Yes' or 'No' response options.

TABLE 1 Categories of positive and negative child and parent behaviours assessed by the FOS-RIII measure

| Child behaviours | | |
|-------------------|-----------------------------|--|
| Positive | Engaged activity | Any interval with no negative behaviours and with no intelligible verbalisation or vocalisation |
| | Appropriate verbal activity | Any interval with no negative behaviours and in which intelligible speech/verbalisation/vocalisation occurs |
| | Affection | Any verbal or non-verbal affection directed towards the parent |
| Negative | Non-compliance | When a child does not follow an instruction given by a parent or another adult |
| | Complaint | Any instance of whining, crying, screaming, shouting, grizzling, intelligible vocal protests or displays of temper |
| | Physical negative | Any actual or threatened physical attack on an object or another person |
| | Interrupt | Child interrupts when parent is talking, in an intrusive, loud, annoying, abrupt or disruptive way |
| | Oppositional | Any inappropriate behaviour that cannot be categorised into any other negative behaviour category |
| Parent behaviours | | |
| Positive | Praise | Any praise comment directed to the child about a specific behaviour or child characteristic |
| | Positive physical contact | Parent initiated or parent maintained (e.g. hug, kiss) |
| | Positive instruction | Direct or indirect verbal commands that are used to initiate change in the child's behaviour, with no anger, sarcasm or harsh tone |
| | Positive social attention | Any verbal or non-verbal attention not scored in other categories (e.g. look up to monitor child) and not aversive |
| | Affection | Any affectionate words or affectionate physical contact |
| Negative | Negative physical contact | Contact that could cause pain or discomfort |
| | Negative instruction | Direct or indirect commands in a harsh, angry, abrupt or annoyed tone of voice |
| | Negative social attention | Comments in unpleasant, sarcastic or abrupt voice tone or criticism of child |

Parenting Sense of Competence Scale (PSOC)

Parents rated their perceived competence in the areas of satisfaction and efficacy as a parent.⁵¹ The measure comprises 17 items that are rated on a 6-point scale ranging from 6 (strongly disagree) to 1 (strongly agree). Studies report good internal consistency for this scale ($\alpha = 0.8$)⁵²

Child and Adolescent Service Use Schedule (CA-SUS)

A child's health and social care service use was measured on a modified version of the CA-SUS form.⁵³ The CA-SUS collects information on the child's use of a range of services for the 4 or 6 months preceding assessment. The form contains questions on contacts with primary and secondary healthcare services, social services, voluntary organisations and medication use.

Pediatric Quality of Life (PedsQL™)

Health-related quality of life (HRQoL) was measured using the PedsQLTM covering four domains, including Physical, Emotional, Social and School Functioning.⁵⁴ The current study uses this measure to derive the quality-adjusted life years (QALYs) for the health economic evaluation. Validity and reliability studies show high internal consistency values ($\alpha = 0.9$).⁵⁵

Euro-Qol-5D (EQ-5D)

Health-related quality of life in the parent/other caregiver was assessed using a self-completed EQ-5D questionnaire. ⁵⁶ These data will be used in the economic evaluation.

Other measures

Mullen Scales of Early Learning

The Mullen Scales of Early Learning was used to measure a child's level of disability at baseline.⁵⁷ It is a developmentally integrated system that assesses language, motor skills and perceptual abilities. This assessment was only used during face-to-face assessments.

Case report form (CRF)

Parent's and child's sociodemographic and clinical information about comorbidities were collected using the CRF.

Client Satisfaction Questionnaire

Parent intervention acceptability was measured using the Client Satisfaction Questionnaire.²³ This allowed parents to provide feedback about the intervention during the 4-month follow-up by commenting on their satisfaction with and experience of SSTP. This questionnaire was specifically created for use in research investigating SSTP and has high internal consistency (α = 0.92).

Schedule of assessment visits

Table 2 presents the schedule of assessment visits and measures used during each visit throughout the study.

Participants

Sample size

The original sample size calculation required a sample of 258 children in an allocation ratio of 3:2 (155 vs. 103) to detect a low to a moderate (standardised) effect size of 0.40 for the primary outcome CBCL at 12 months at the 5% significance level with 90% power; the equivalent to detecting a clinically important difference of 8 points, assuming a standard deviation (SD) of 20. This was calculated as follows: A standard calculation based on analysis of covariance (ANCOVA) leads to a sample size of 99 children per arm, assuming a correlation of 0.5 between baseline and follow-up measurements. An equivalent calculation (same power) based on an allocation ratio of 1.15: 1 gives group sizes of 107 and 93. Increasing the SSTP arm (only) to allow for therapist clustering leads to 139 children in the SSTP arm, assuming an intraclass correlation of 0.05 and an average therapist group size of 7 (design effect = 1.3). An adjustment for the anticipated dropout of 10% leads to 155 children in the SSTP group and 103 in the control group.

Eligibility criteria

The inclusion criteria for the study were as follows:

- 1. parents aged 18 years or over;
- 2. child aged 30-59 months at identification;
- 3. child had a moderate to severe intellectual disability, measured by parent-reported Adaptive Behaviour Assessment Schedule (ABAS) General Adaptive Functioning score between 40 and 69;
- 4. reported child's behaviours that challenge over a 6-month period prior to the study, but no less than 2 months:
- 5. obtain a written consent by parent/caregiver.

TABLE 2 Schedule of assessments

| Visit number | 1 | 2 | 3 | 4 |
|---------------------------------------|---------------|------------------|-------------------|--------------------|
| Tasks | Screening | Baseline | 4-month follow-up | 12-month follow-up |
| Allowed deviation window | N/A | ± 4 weeks | ± 4 weeks | ± 4 weeks |
| Informed consent (screening) | Х | | | |
| Assessment of eligibility criteria | Х | х | | |
| ABAS (< 69) | х | | | |
| Research assessments minimum 1 week, | maximum 4 wee | eks after screer | ning | |
| Informed consent (research) | | х | | |
| Mullen Scales of Early Learning | | х | | |
| CRF | | х | | |
| Preschool CBCL | | х | x | х |
| Parent-child observation and FOS-RIII | | х | х | Х |
| C-TRF | | х | x | х |
| GHQ-12 | | х | х | Х |
| QRS-F short form | | х | x | х |
| Caregiving Problem Checklist | | х | х | х |
| PSOC | | х | x | х |
| CA-SUS | | х | х | х |
| Client Satisfaction Questionnaire | | | x | |
| Peds-QL | | х | x | x |
| EQ-5D | | х | х | х |

a At baseline, all assessments were carried out prior to randomisation.

Exclusion criteria

Participants were not included in the study if:

- 1. child had a mild, profound or no intellectual disability on parent-reported ABAS form;
- 2. parent/carer had insufficient English language skills to complete the study questionnaires;
- 3. another sibling was taking part in the study.

Recruitment

Participants were recruited from various community services including Participant Identification Centres (PIC) in four main areas in England: Blackpool (and surrounding areas; Site 1), North London (Site 2), South London (Site 3) and Newcastle (and surrounding areas; Site 4). The services included National Health Services (NHS) settings (e.g. Child Development Teams), Child and Adolescent Mental Health Services (CAMHS), education (e.g. nursery, preschool) and third sector (e.g. caregiver groups). Health or social care professionals identified eligible participants through new referrals or existing cases. Children were assessed for developmental delay through the Healthy Child Programme, which aims to identify families that require further support with their children, and children aged 0–5 years who are at risk of 'poor outcomes'. Flyers were put up at local parent groups, nurseries, special schools and general practitioners (GPs) to promote the study among families. We followed a multisource referral strategy facilitated by the clinical research networks, our national, clinical and third-sector contacts and social media. We opened five PIC adjacent to Site 4, three PIC sites adjacent to Site 2 and two PIC sites

adjacent to Site 3 to reach our planned recruitment target at the sites. Several recruitment difficulties were addressed throughout the study. This included parents declining or not being eligible to take part in the study due to various reasons, such as time commitments, child-care issues, health problems, language barriers or parents not thinking that child has an intellectual disability or behaviours that challenge. *Table 3* presents the overview of recruitment at each study site.

TABLE 3 Recruitment overview by site

| Site | EOIs received | Participants randomised | EOI to randomisation rate (%) | 4-month follow- ups completed (%) | 12-month follow- ups completed (%) |
|--------|------------------|-------------------------|-------------------------------|--------------------------------------|---------------------------------------|
| Site 1 | 91 | 64 | 70 | 61/64 (95) | 55/64 (86) |
| Site 2 | 212 | 56 | 26 | 45/56 (80) | 44/56 (79) |
| Site 3 | 181 | 74 | 41 | 66/74 (89) | 61/74 (82) |
| Site 4 | 99 | 67 | 68 | 57/67 (85) | 53/67 (79) |
| Total | 583 | 261 | | 229/261 (88) | 213/261 (82) |

EOI, expression of interest.

Note

Statistics are shown in numbers and percentages.

Allocation arms

Intervention arm

SSTP is part of Triple P (Positive Parenting Program), a psycho-educational parenting and family intervention developed for families who have children with behavioural or emotional problems. SSTP was adapted specifically for parents of children with intellectual disabilities. This trial provided the SSTP level 4 manualised course, which offers six group sessions and three individual telephone or face-to-face contacts with the parent over a period of 9 weeks. Each group session lasted approximately 2.5 hours and individual sessions took about 30 minutes. The combination of group and individual sessions allowed parents to share experiences and build on skills gained while providing personalised support. The group sessions aimed to educate and actively train parents in skills and behaviour management. The individual consultations aimed to facilitate independent problem-solving and allowed parents to pick strategies most relevant to their child's difficulties. All parents also received a course book that covered topics from each session. Those who missed a session were contacted by the therapist to discuss their progress and were encouraged to attend the next sessions. The group sessions were delivered in person until March 2020. Afterwards, all group sessions were delivered online via Zoom or Microsoft Teams. Table 4 provides the outline of the SSTP sessions.

Treatment as usual arm

Treatment as usual was available to participants in both arms of the trial. Parents allocated to both arms also received a list of national resources and the Contact charity's guide for managing behaviours that challenge with recommendations about social and health care support. We identified a variety of services and support offered to families with children with intellectual disabilities and autism in each of the study's local areas. This included individual help from speech and language therapists, occupational therapists, child psychotherapists, clinical psychologists, child psychiatrists and family therapists. There were numerous children's centres offering support with parenting advice, local child-care options and access to specialist services for families and their children with intellectual disabilities and parenting classes (e.g. Camden MOSAIC centre in Site 2; SLAM Child and Family Service in Site 3, etc.). Parenting programmes were available in each of the study local areas (N = 3 in Site1; N = 8 in Site 2; N = 9 in Site 3; N = 9 in Site 4). For example, the Early Bird parenting programme was available in all four study

TABLE 4 Outline of SSTP sessions

| Group sessions | |
|--------------------|--|
| Session 1 | Positive Parenting |
| Session 2 | Promoting Children's Development |
| Session 3 | Teaching New skills and Behaviours |
| Session 4 | Managing Misbehaviour and Parenting Routines |
| Session 5 | Planning Ahead |
| Telephone sessions | |
| Session 6 | Implementing Parenting Routines 1 |
| Session 7 | Implementing Parenting Routines 2 |
| Session 8 | Implementing Parenting Routines 3 |
| Session 9 | Program Close |

areas. This is a 3-month programme for parents providing general information about autism and advice about looking after children with autism. It combines group training sessions for parents with individual home visits where video feedback is used to help parents apply what they have learnt with their child. Parenting programmes that focus on conduct problems in children without an intellectual disability were also available, such as The Incredible Years (Site 2, Site 3 and Site 4), The Family Links Course (Site 2) and Triple P (Site 3). Other support included third-sector organisations, which provided wide-ranging help through workshops, home visits, child care, information and advice and time-limited interventions. Most of the available programmes focused on autism awareness and general information for parents about autism or intellectual disabilities, providing limited advice on parenting strategies and techniques for addressing behaviours that challenge displayed by disabled children.

Process evaluation

A process evaluation is an essential part of a trial that reviews the implementation of an intervention and supports the interpretation of trial results and outcomes.⁵⁹ We conducted a process evaluation using a mixed-methods approach, including exploring the views and experiences of participants in the study, looking at contextual components and monitoring the intervention fidelity, dose and reach.

Treatment fidelity

To assess treatment adherence, therapists completed a session checklist after each session and other paperwork detailing the content covered in sessions. To assess the therapists' competence in delivering SSTP, we videotaped all group sessions and 10% were rated by an independent assessor and specialist in delivering SSTP.

Study procedures and assessments

Participant identification

The study population was parents of preschool children with moderate to severe intellectual disability, who were concerned about their child's behaviour living in the community in the four study sites. We excluded children with mild intellectual disabilities, as they are likely to access other interventions more

suitable for their needs. Similarly, children with profound intellectual disabilities were excluded as they were unlikely to be able to follow the observation tasks and the psychometric assessments. Eligible participants were identified by local community paediatric or CAMHS teams through new referrals or existing cases. Members of the clinical teams screened and reviewed identifiable personal information of potential participants. Parents who were approached by a member of clinical staff or a clinical study officer were given a description of the study, the study Patient Information Sheet and an Expression of Interest form to complete. Those who were eligible and interested in taking part completed the 'Expression of Interest' form, which was passed to the researchers, who then contacted the parents for further screening.

Screening process

The eligibility of each participant was confirmed during the screening assessment with a member of the research team. During the screening, the parent rated the child's level of functional abilities on the ABAS form. Children who had a General Adaptive Functioning score between 40 and 69 were considered to have moderate to severe intellectual disability, and thus were eligible to participate. Parents also had to confirm that their child displayed behaviours that challenge continually over the 2 months prior to the screening assessment. If the result of the screening assessment indicated the child's adaptive functioning to be outside of our inclusion criteria, parents were given the reason for non-inclusion, were thanked for their cooperation and time, and no further contact was made with the family. Those who were eligible after the screening assessment were contacted to schedule the baseline assessment. Following this, the participants were randomised into the intervention arm (SSTP plus TAU) or TAU.

Informed consent procedure

Informed consent was taken in two stages. First, the person who had parental responsibility for the child completed the consent form at the beginning of the screening assessment prior to completing the ABAS form. Second, if the child was eligible, the family was invited to enter the study and complete the consent form prior to their randomisation. Parents were given a minimum of 24 hours to decide whether they wanted to enter the study and were given contact details of the research assistant to ask further questions. For both stages, parents provided written or audio-recorded verbal informed consent. The right to withdraw at any time without giving a reason or affecting further treatment was explained to each participant. Each participant was given a copy of their informed consent form, and the signed original was retained at the study site.

The researchers were inducted into the study procedures about obtaining informed consent and completed the online Good Clinical Practice (GCP) course.

For the process evaluation, parents signed a consent form and were provided with a copy to keep if interviews were done in person. For telephone interviews, the consent process was audio-recorded and stored securely in Data Safe Haven (DSH), a secure online platform to store confidential data at University College London (UCL).

Participant safety

Reports of SAEs were collected by the trial manager who reported the information via the eCRF within 24 hours of becoming aware of the event. SAE was defined as any event that:

- resulted in the death of the participant;
- was life-threatening;
- required hospitalisation or prolonged existing hospitalisation;
- resulted in persistent or significant disability or incapacity;
- consisted of a congenital anomaly or birth defect;
- was otherwise considered medically significant by the investigator.

All reports of SAEs were reviewed by the Chief Investigators (CI) or Principal Investigators (PI) within 2 days of receiving the report and the review outcome was recorded in the eCRF. Each SAE was assessed to determine if the event was related to the intervention (e.g. resulted from the administration of the research procedures or SSTP) and if the event was unexpected (e.g. the type of event was not listed in the protocol as an expected occurrence).

Serious adverse events that were related and unexpected would have been reported to the Research Ethics Committee (REC) that approved the trial, and to the PRIMENT Clinical Trials Unit using the SAE report form within 15 days of the CI becoming aware of the event. These would also have been reported to the Joint Research Office at UCL.

Data management

Data collection methods and handling

Data management in this study complied with the UK Data Protection Act 1998, PRIMENT Standard Operating Procedures (SOPs) and GCP. Researchers uploaded and stored all data into DSH, which is a secure system for storing sensitive information. Audio and video recordings were uploaded to the system, and researchers deleted all other versions of the data from digital machines where they were originally recorded.

The investigator was responsible for ensuring the accuracy of all data entered in the CRFs. Data verification checks were completed on 100% of CBCLs (primary outcome measure), and 10% of all secondary outcome measures. The original application stipulated that 5% of all secondary outcome measures would be checked, but due to researcher turnover, it was deemed necessary to carry out a higher percentage of checks for quality assurance in three study sites (Site 2, 3 and 4), where 10% checks were carried out. All study staff were also reminded of the importance of careful data entry to minimise errors.

Confidentiality

All personal data collected about the participant was managed following the PRIMENT SOP for Managing Personal Data. Each participant was given a unique identification number at randomisation. The participant's initials, date of birth and unique randomisation number were used for identification. All other personal or identifiable information about the participants was stored separately and securely in the UCL DSH system. The CRFs did not contain identifiable information. We used a delegation log to track personnel responsible for data management.

Trial database

All data from the participants were entered into an online clinical data management system called Sealed Envelope. PRIMENT approved the quality management, software development and security of this system. The original paper forms of outcome measures were stored in secured locked cabinets in the office at each trial site. PRIMENT SOP Database Lock, Unlock and Closure was followed at the end of the trial.

Data entry

Baseline data for 261 randomised participants from all four sites were entered into the Sealed Envelope database. The primary outcome measure (CBCL) was available in the database for 261 participants and the CRFs for Source Data Verification (SDV) checking were available for all participants.

Four-month follow-up data for 229 participants from four sites have been entered into the database. The primary outcome measure was available for 223 participants.

Ethics

Approval

Approval for the study was given by the London – Camden and Kings Cross REC (reference: 17/LO/0659).

Substantial amendments

DOI: 10.3310/JKTY6144

Ethics and Health Research Authority (HRA) approval for the study was given on 19 May 2017. Overall, there were six substantial amendments approved by the REC as well as nine non-substantial amendments to the study protocol.

- Substantial amendment 1: added participant recruitment via third-sector organisations, such as 'Contact' (co-applicant) and added PIC sites to the study.
- Substantial amendment 2: extended the screening and baseline visit window from 2 to 4 weeks, approved giving the brochure and list of resources to all participants in both arms of the trial.
- Substantial amendment 3: included minor updates to the participant information sheets and the study poster, created treatment allocation letters for the participants and created a letter for clinicians, teachers or third-sector organisations to send the study information sheet and expression of interest form to potential participants.
- Substantial amendment 4: added an independent reviewer to code the video interviews, included
 the possibility of verbal consent and the possibility of conducting qualitative interviews for process
 evaluation over the phone, and added sections of the transparency wording from the HRA website in
 line with the new General Data Protection Regulation (GDPR), added intervention survey, created a
 letter for parents from the intervention group that did not attend any of the sessions, provided minor
 amendments to information sheets, consent forms and topic guide for interviewing service managers.
- Substantial amendment 5: approval to invite parents not taking part in the study to attend the SSTP groups to ensure viable group sizes, created a 'Thank you' card for parents to boost attendance at follow-up assessments, added a minor update to the information sheet.
- Substantial amendment 6: approved use of external transcription service to transcribe recorded audio files and to include some participants from the TAU group in qualitative interviews, including information regarding the 10-month costed extension approved by the study funders.

Deviations from the study protocol

There were 37 protocol deviations at 4 sites. Most of these deviations concerned baseline or follow-up assessments being completed outside of the assessment window as specified in the protocol. The assessment window between screening and baseline was extended to 4 weeks as part of substantial amendment 2. Other deviations included issues with the consent forms (e.g. a participant signed a consent form with the wrong site logo). These consent forms were corrected, or the correct forms were completed retrospectively. Protocol deviations relating to the COVID-19 pandemic are described later in the report under the heading 'COVID-19 Adaptations'.

Impact of the COVID-19 pandemic

The COVID-19 pandemic had a substantial impact on the study. Three non-substantial amendments (7, 8 and 9) were drafted to enable study changes to ensure participant and researcher safety and adherence to social distancing government regulations. These amendments allowed researchers to complete all assessments over the telephone and for the therapy to be conducted remotely. These amendments also included the addition of a COVID-19 parent survey to assess the impact of the pandemic on families (see *Report Supplementary Material 1*). Parents from the Parent Advisory Group (PAG) provided their views at the start of the pandemic, stating the situation was very stressful and families may need time to settle and find a routine before they can allocate time to the study.

We also discussed how to mitigate risks imposed on the conduct of the trial regarding the safety of participants and researchers, treatment delivery and adherence, data quality and completion, and statistical considerations with the Clinical Trials Unit and the Trial Oversight Committee.

Recruitment during the COVID-19 pandemic

In total, 51 out of 261 families in the trial were randomised on or after 16 March 2020. The non-substantial amendments also simplified the process for Clinical Study Officers to pass on expressions of interest to the study team and updated the study protocol to reflect all changes. Study recruitment was halted between 18 March 2020 and 18 May 2020, and the timescale for re-opening was determined independently by each site. Sites reopened gradually between May and August 2020. Study follow-ups continued throughout this period, although child-parent observations and cognitive neuropsychological assessments (i.e. Mullen Scales of Early Learning)⁵⁷ that required face-to-face contact were omitted from the study, as we were unable to find alternative ways to conduct the assessments (max n = 51). Wet signatures for logs were replaced with online signatures, and verbal recorded consent was obtained rather than written consent.

Observing government guidance on the spread of COVID-19 led to the study team working remotely. Before the pandemic, the CA-SUS forms at 4 and 12 months were completed by parents during visits and then handed to the Trial Manager for data entry. As this was no longer possible, research assistants completed the CA-SUS assessment over the phone but did not ask questions about attendance at parenting groups that would unblind them. These data were collected once the participant had completed the final follow-up. Moreover, the issues associated with the pandemic caused further difficulties with completing the study assessments with participants. For example, some parents found it challenging to find the time to complete all questionnaires over the phone, therefore many only completed the primary outcome measure (CBCL). Since all work, appointments, therapies and school responsibilities became remote, many assessments were re-scheduled and this increased the number of missing assessments and those completed outside of the assessment window.

The restrictions from the COVID-19 pandemic caused difficulties with obtaining the secondary outcome measure (C-TRF), which was meant to be completed by the child's teacher. Most of the schools were closed and many parents did not have other relatives or people who would know their child's behaviours well enough to complete this measure.

Parents from the PAG reflected on their own experiences during the pandemic, including big routine changes, which could affect the availability of parents to complete assessments. In particular, single parents may not have had the time to dedicate to the study. One parent reflected that during the pandemic situation, it was difficult to make phone calls without interruptions, but as the situation progressed, the family started to settle into a routine and this increased their capacity to take phone calls and allocate time to more responsibilities. They said this may also be similar for other parents. Another parent from the PAG noted that many of these families may not have education health care plans yet, which was allowing children to continue attending school during lockdowns. For those without a plan, routines are being disrupted, which may have been extremely difficult for both children and their families. Overall, the COVID-19 pandemic brought challenges not only to the delivery of SSTP and other services in TAU but also to the daily lives of every individual. This likely resulted in a deterioration in children's behaviour patterns, increased parental stress and poorer parental ability to manage behaviours. These disruptions likely challenged many parents' ability to comply with study directives.

Treatment as usual during the COVID-19 pandemic

Treatment as usual could not have been delivered in the conventional way as most of the services available in local areas were interrupted or completely suspended from March 2020. As such, families that were recruited in this study from this time had little to no help or support available to them.

During the qualitative interviews conducted for the process evaluation, parents shared their views about the COVID-19 pandemic and the national lockdowns. They described this time as extremely challenging

as the children's challenging behaviours worsened due to lack of routine and limited access to school. Parents were trying to balance working from home and caring for their child with no additional support from services or school. As such, parents felt even more abandoned during the times when they felt the most need to be supported.

The behaviour during the three months of lockdown took its toll. It escalated to where it was, like, unmanageable most days. Um, but there wasn't a lot we could do about that.

One of the biggest challenges I've ever had to face is being in three months lockdown with a child with needs ... It was really, really unfair to do I think, what they done originally, was said children who have EHCP plans would be taken care of. We'd be taken into consideration, the needs, and it wasn't.

Stepping Stones Triple P delivery during the COVID-19 pandemic

From March 2020, the intervention was adapted to follow the COVID-19 safety precautions and regulations. At the start of the pandemic, no online version of SSTP was available from the Triple P group. The therapists continued with the same session plans and content that was delivered before the COVID-19 pandemic and delivered this remotely. The final group combined participants from all sites to ensure a sufficient group size. The Triple P held a panel discussion on remote delivery in practice on 21 July 2020. This was attended by the Trial Manager. The Triple P developers granted permission for us to share the advice provided in this session, including:

- Using video conferencing software, which allows for better participation than the telephone as parents can see the therapist when skills are being demonstrated.
- Allowing space for discussing progress and being able to problem-solve technical challenges.
- Acknowledging the stressors parents are facing and normalising the feelings they are experiencing.
 Offer hope that with the plans and strategies to be discussed, they will feel more confident in how to tackle this new normal, reduce stress and enjoy their parent-child interaction.
- Maintain contact with fellow Triple P practitioners, including Peer-Assisted Supervision and Support (PASS) sessions, to support each other in learning this new format and maintain fidelity.
- For parents with children at home, consider proposing that parents use a Planned Activities Routine to occupy the children so parents can participate fully in the session.
- Consider sending parents text reminders of their upcoming session.
- Resources can be available to pick up from an office (if open) or mailed to families.
- Consider planning how to use behavioural rehearsal based on your chosen delivery format (on videoconference platforms, it can be done as usual).
- When parents or practitioners are stressed or anxious, it may be more difficult to come up with
 ideas. Practitioners may need to think about giving more examples or offering more specific prompts
 sooner if they realise that parents are struggling with idea generation.
- Provide an opportunity for informal communication between parents before or after the sessions.
- Show DVDs by sharing your screen or demonstrate live the strategies. The DVD could also be played in the background, sharing the audio only (additional commentary may be required), or therapists should read the relevant section of the Positive Parenting Booklet.
- Consider if the parent has safe activities for the children while they are taking part in the intervention.
- Content can be fully delivered remotely, and the process/strategies should not change.

Data on attendance at parenting groups were collected once the participant has completed the study. Forms were sent to the Trial Manager for data entry.

Statistical analysis plan

Unmasking of the data and analysis was initiated after the last participant had completed their 12-month follow-up. All relevant data had been entered, checked and locked, and the analysis plan had been

finalised and approved (see *Report Supplementary Material 2* for the full Statistical Analysis Plan). Before the analysis was conducted, data were checked for quality. Incomplete or inconsistent data included missing data, data outside the expected range and other inconsistencies between variables (e.g. on the dates the questionnaires were completed). Any inconsistencies that were found were checked with the researchers, corrected and documented by the trial statistician. The primary analysis was performed independently by two statisticians (CQ and GA) to ensure its accuracy. For the primary analysis, we analysed participants with outcome data (CBCL) at 12 months according to their original assigned groups. The secondary analyses were carried out by one statistician (CQ) and checked by the lead statistician (GA). All the statistical analyses were performed using Stata version 15 (or above) and R version 3.5.0 (or above).

Assessment of baseline characteristics

Summary measures for the baseline characteristics of each group are presented as mean and SDs for continuous, symmetric variables, medians and interquartile ranges (IQR) for continuous, skewed variables and frequencies and percentages for categorical variables. We compared baseline characteristics visually to assess whether the balance had been achieved. Any notable imbalances prompted additional adjusted analyses (see *later*).

Adherence to allocated programme and attrition

Some loss to follow-up was expected over 12 months. The proportion of participants missing was summarised for each outcome measure, in each arm, and at each time point. Potential bias due to missing data was initially investigated by comparing the baseline characteristics of the trial participants who have (analysable) primary outcome data to those who do not, using descriptive comparisons, *t*-tests, chi-squared tests and Fisher's exact tests as appropriate. Reasons for withdrawal from the programme were summarised. Participants' adherence with SSTP is defined as attendance to most of the planned group and individual sessions, that is participation in at least 4 (out of 6) group sessions and 2 (out of 3) individual sessions. Participants who engaged with SSTP were compared descriptively with those who did not in terms of their baseline characteristics.

Analysis of primary outcome

The primary outcome is the CBCL total score at 12 months. The primary analysis used mixed models to perform an individual-level analysis and followed Roberts and Roberts⁶⁰ in adjusting for therapist clustering in the intervention arm only (random coefficient model). This model also adjusted for baseline total CBCL score and randomisation stratification factors (centre, level of intellectual disability) using fixed effects. This was a complete case analysis. The only 'imputation' performed was done by following guidance from the CBCL scoring manual. That is, missing values for CBCL were scored as zero unless more than eight items were missing, in which case the participant was excluded. The presentation of all findings is in accordance with the latest CONSORT statement. The model assumes that the residuals are normally distributed and homoscedastic, which was checked using residual plots (e.g. normal Q–Q plots). Where substantial departures from normality occurred, a transformation of the outcome variable was considered.

Analysis of the secondary and other outcomes

In addition to the analysis of the total CBCL score, we analysed the internal and external scores separately using the same approach. In addition, analyses were performed for each of the secondary outcomes. Continuous outcomes were analysed using the same approach as that described for the primary outcome. For binary outcomes, we used analogous logistic mixed models, ⁶¹ although without adjustment for baseline outcome scores. All analyses of secondary and other outcomes should be considered supportive analyses. Missing values in the outcomes were handled, where possible, using guidance from the corresponding manual.

Sensitivity analysis

The following additional sensitivity analyses were performed. We repeated the primary analysis with additional adjustments to see if any notable baseline imbalances were encountered (due to chance

or missing data). We used a mixed model to analyse both the 4- and 12-month CBCL outcomes simultaneously. We repeated the primary analysis after imputing outcome data using multiple imputations using chained equations. Specifically, we imputed component items of the CBCL score (i.e. not the total score) using item information from the baseline, 4- and 12-month CBCL scores and other variables (as appropriate). Missing baseline data were imputed using single imputation methods where multiple imputation was not successful. Per-protocol and complier-average causal effect (CACE) analyses were performed as participant adherence was relatively low.

Coronavirus disease 2019 considerations and additional analyses

The following analyses were carried out to explore the effect of the COVID-19 pandemic on the trial findings. The baseline characteristics of children and parents were summarised by randomised group before and after 16 March 2020. In addition, adherence to the programme, attrition and adverse events were summarised before and after this time point. We performed a subgroup analysis to investigate whether the intervention effect differed depending on whether recruitment was before or after 16 March 2020. This was achieved using the primary analysis model with additional indicator and interaction terms. Finally, we considered whether the effect of the intervention depended on the size of session groups. Separate analyses considered: (1) the overall group size and (2) the average group size in sessions attended. These analyses were achieved using the primary analysis model with additional indicator and interaction terms. Similar health economics analyses were performed to assess whether the cost of the intervention was affected when intervention sessions were moved online. We also assessed whether the COVID-19 pandemic had an impact on children and carers' mental health and HRQoL during this period.

Health economics analysis

The economic evaluation aimed to assess the cost-effectiveness of delivering the level 4 SSTP intervention from the NHS, personal social services (PSS) and parents'/caregivers' perspectives (please see *Report Supplementary Material 3* for the full Health Economics Analysis Plan).

Valuation of economic outcomes

The primary economic outcome measure was the QALYs derived from utility scores obtained using the PedsQL™ General Core Scales (GCS). Mapped EQ-5D-Y utility scores algorithm⁶² provided an empirical basis for estimating health utilities. For parents/caregivers utility scores were derived from responses to the EuroQol-5 Dimensions, five-level version (EQ-5D-5L) using valuations obtained from an English population.⁶³ These were used to form QALYs over the 12-month period, adjusting for any imbalances in baseline scores.⁶⁴ Measurements have been recorded at baseline, 4 and 12 months.

Valuation of resource use

Study records of the number of therapists attending training sessions were used to track resources used in the delivery of the training programmes including trainee and trainer time (and preparation time), travel costs, attendance incentives and course materials to calculate the fixed cost of training. For the intervention delivery, we recorded the number of sessions delivered, the time each therapist spent with a family, and also any materials provided to parents/caregivers.

For the NHS and PSS analysis, data were collected on the use of health services in primary and community care, investigations and prescribed medication, hospital admission and outpatient attendance, ambulance use and social care. Data on health and social care resource use were collected at baseline (for the past 6 months), 4 months (for the past 4 months) and 12 months (for the past 6 months) post intervention.

For the analysis from the parent/caregiver perspective, we additionally collected data on out-of-pocket expenses. Expenditure on private use of treatments and therapies was captured in the CA-SUS.

Health and social care resource use was costed using unit costs from the most recent Unit Costs of Health and Social Care published by the Personal Social Services Research Unit (PSSRU)⁶⁵ and NHS reference costs. The costs of medications were estimated from the British National Formulary. The cost of each resource item was calculated by multiplying the number of resource units used by the unit cost. The total cost for each participant was estimated as the sum of the cost of resource use items consumed. The primary analysis included only health and social care data collected as part of the trial and hence covered only 10 months of the trial (missing months 4–6). We have projected costs from 4- and 12-month follow-ups to estimate the 12-month health and social care resource use as part of sensitivity analyses. All costs are reported in 2019–20 Great British pounds. No discounts were applied, as trial follow-up did not exceed 12 months.

The overall economic evaluation

All analyses were conducted using intention-to-treat (ITT) principles, comparing the two groups as randomised and including all participants in the analysis. Analyses were compliant with the accepted economic evaluation methods.⁶⁶

- Cost-effectiveness analysis: mean incremental cost from the NHS and PSS perspective per change in CBCL. Incremental cost-effectiveness ratios (ICER) were reported, and uncertainty was explored using cost-effectiveness acceptability curves (CEACs).^{67,68}
- Exploratory analysis of quality of life using PedsQL™ to predict utility scores. The mean cost per
 participant for the intervention and TAU was reported by type of service use. We calculated the
 mean cost per QALY using the mapped EQ-5D-Y. Mean QALY per participant was calculated as the
 area under the curve for the duration of the trial, adjusting for baseline values.

Cost-benefit analysis of the impact on the parents/caregivers: Responses to EQ-5D-5L were used to calculate QALYs in a standard format and valued as willingness to pay (WTP) for a QALY gained. We calculated the mean cost (including out-of-pocket expenditure) per QALYs. Mean QALY per participant was calculated as the area under the curve for the duration of the trial, adjusting for baseline values.

Missing data

Missing data were explored to determine any patterns, extent and association with participant characteristics. The primary analysis included all participants using multiple imputation to predict missing costs and outcomes.⁶⁹

Analysis of relative costs and outcomes

Cost and QALY data were combined to calculate an ICER. Uncertainty in the point estimate of the cost per QALY was quantified using bootstrapping methods to calculate confidence intervals around the ICER.

The results of the non-parametric bootstrap are presented on a cost-effectiveness plane (CEP). CEACs, showing the percentage of cases where the intervention is cost-effective, over a range of values of WTP for a QALY gained, were constructed using the bootstrap data from a range of values of WTP for a QALY gained for each different costing perspective and for the different methods of calculating QALYs. The probability that the intervention is cost-effective compared to TAU at a WTP for a QALY gained of £20,000 and £30,000, and £13,000 as a measure of opportunity cost were reported.⁷⁰

Sensitivity analyses

One-way sensitivity analyses were used to judge the potential impact of sources of uncertainty:

- complete case analysis;
- given that training costs may differ between the trial and implementation of the intervention due to learning or being delivered to a larger patient group, we tested the impact of varying training costs (particularly because of larger patient numbers per staff member trained) on the mean incremental cost per QALY gained.

Chapter 3 Patient and public involvement

Patient and public involvement (PPI) in this trial was defined as research carried out with members of the public at every stage of the project.⁷¹ This included helping to identify research priorities, forming an advisory group, reviewing study documentation, problem-solving challenges and supporting dissemination strategies. This level of involvement is similar to other comparable trials within this population.⁷²

Ms Una Summerson, the Head of Policy and Public Affairs for the charity Contact, is one of the study's co-applicants. Ms Summerson was involved with study design, recruitment strategies, documentation review and study dissemination. The research team produced a newsletter twice a year to provide study updates. This was shared with study participants and local investigators.

Parents of children with intellectual disabilities and behaviours that challenge were recruited from the Camden Special Needs Forum (CSNF) to assist in the development of the study proposal. Eight parents were originally invited to form the PAG. These parents were recruited through a national charity called Contact and meetings were facilitated by the Head of Policy and Public Affairs at Contact (Una Summerson). Three parent members regularly attended a meeting every 3 months to assist in overseeing the trial, discussing study progress and helping with materials. These parents were all mothers and were each based at different trial sites. After the first seven PAG meetings, it was agreed that from September 2019 onwards, the PAG meetings would be merged with the TMG meetings, and so, all PAG members were invited to attend every subsequent TMG meeting. Altogether, parents attended seven PAG meetings and 19 combined TMG and PAG meetings. The TMG meetings were held every month until January 2021 and it was then decided that meetings would be held every 2 months. All meetings were held face to face before March 2020. Due to the COVID-19 pandemic, all meetings after this time were held online via MS Teams.

Parents from the PAG group worked alongside researchers on tasks to oversee the successful running of the project. Parents were involved in the following tasks:

Study design

DOI: 10.3310/JKTY6144

Parents from the CSNF helped us to develop the study proposal. The PI met with six parents for a discussion about the study and another five parents were contacted to provide views about the study application. Some of these parents continued to be involved once funding for the study was received. Parents felt there was a real need for the study and were complementary of the behavioural approach which they saw as a critical ingredient. 'If we had the right strategies to use earlier, I could of gone back to work and the school wouldn't be ringing me all the time'. We discussed the number and type of assessments, randomisation and the lay summary, and asked about any issues they considered as challenging. They said that research would be helpful even for the control group as it allows time to think about the child and their needs and has a positive impact on both groups. The parents we consulted with argued that there would be short and medium term benefits from providing the resource and even suggested a summary of the research assessment to be shared with the parent who took part in the study. They were also interested in potentially adding to collection of data on other variables that may be associated with challenging behaviour including food items.

We held two face-to-face meetings with CSNF parents from diverse ethnic backgrounds on 13 January 2016 (for the outline) and 19 April 2016 for the main application. We also had extensive e-mail correspondence and discussions with the CSNF group leaders and with our co-applicants Contact regarding the best way to involve parents. This helped to formalise a plan for the PAG group and its role throughout the study.

The PAG members assisted in training the research assistants (a topic mentioned was how to talk to the parents without the latter feeling blamed), examining the study parent information materials and consent forms, assisting with drawing up topic guides and in the process evaluation, attending TMG meetings, helping to format feedback to parents and interpreting and disseminating the findings.

Feedback on newsletters and study documents

Parents made suggestions on how to make the study documentation more accessible and comprehensible for families, including comments on study posters, information sheets, etc. For example, feedback was provided on the study poster, and it was suggested that pictures of children with various disabilities be included to make it more welcoming to families who have children with less common disabilities.

Improvements to recruitment strategies

The PAG proposed many strategies to support recruitment and overcome challenges that arose over the course of the study. At the beginning of the study, parents suggested the trial be promoted in parent forums and that the study poster be given to parents at meetings of local parent groups. This led to parents from London sites being invited to attend a parent meet and greet morning where two parents from the PAG group talked about the study. Parents were provided with study information and expression of interest forms at this meeting and were asked to share the information with other parents. This helped to increase recruitment rates at the London sites.

Towards the end of the study, we experienced challenges reaching parents for the 12-month follow-up assessments. The PAG members suggested we provide e-mails or a newsletter to explain the importance of the study and what will happen with the results and outcomes of the research. The idea with this was to try and increase parents' motivation to complete the final study follow-up. This information was included as part of the study's Christmas newsletter.

Problem-solving challenges

To improve attendance at the SSTP group meetings, it was suggested to offer an incentive to parents, such as providing food or snacks at the intervention group each week. This was appraised by parents who attended the groups and who said the hospitality during sessions created a welcoming atmosphere.

Providing lived-experience perspectives and insight throughout the course of the study

Parents taking part in the study often expressed their gratitude to research assistants for the opportunity to be a part of the study and to be able to talk to someone who is interested in hearing about their child. The parents from the PAG agreed and shared personal experiences of feeling that often parents only get little time to speak about their child and being appreciative of the time they get to talk to a professional.

The parents also discussed the need for and utility of group interventions. It was discussed that usually, the main carer receives all the training, and this may leave the other parent or another carer feeling helpless. It would relieve the pressure and burden if all the family could receive the training/intervention. As a result of these discussions, we enabled additional caregivers to attend intervention sessions.

Publication and involvement with research outputs

DOI: 10.3310/JKTY6144

The PAG were involved in reviewing the full study report and dissemination plan. The parents have also provided commentaries and reflections that have been included in our study publications. The PAG provided the following commentary for the qualitative study results (publication being drafted for submission):

Intellectual disabilities occur in all racial, ethnic, and socioeconomic group/ lifestyles. Although its specific causes are still unknown, we do know one thing, the rate is increasing. Treatments and interventions are offered in brick and mortar centres, community providers, and by in-home therapists; derived from parent's enticement of therapies that promise to do everything. Unfortunately, parents only escape from the confusing unforgiving treatment's business is the NHS, which often through little fault of its own is stalled by unavoidable hurdles. The services are not efficient, and it often feels like parents know more than the professionals and are constantly teaching them rather than professionals providing support to parents. This makes parents lose trust and faith in the system. So, where does our support come from? The described points in this paper are concise and relevant, however parent's feeling of loneliness and exclusion also come from the overwhelming and confusing online information overload, which can take years to declutter, to select the credible resources and build supportive and convenient entourage. An arduous job for parents, specially under time pressure to find and implement necessary early intervention for the child.

The behaviour during the three months of lockdown took its toll. It escalated to where it was, like, unmanageable most days. But there wasn't a lot we could do about that.' This quote highlights the striking reality that postcode often defines the level of lockdown discomfort and opportunities. Actually, all parents want is a consistent professional proficient support that is able to comprehensively listen to them and work collaboratively toward a better life quality for the child. The quotes in the paper were about appreciating talking, listening, understanding, talking through, and sharing ideas, opinions, and techniques. The caring role is a very lonely journey that parents shouldn't have to take alone.

One parent from the PAG commented on their involvement with a publication of a case study:

I was part of the BMJ article writing a case study and doing a podcast. I believe having real parents on the panel helped the project understand real life problems that we face as families daily, including why we can't always make appointments at last minute and as much as we need/want the support offered, just the situation we can find ourselves in can be so chaotic that we can't always take part every time.

The three parents described their involvement with the study and experience of being part of the PAG:

Parent 1

As a parent of two children with additional needs that have very challenging behaviour, I was so excited to be part of this project to give the voices of parents who had genuine lived experience. I also had the benefit of being part of a large network, had opportunity to ask direct questions and got feedback from others. We were included in every part of the project. The information we gave as parents was always respected and included and we felt very much a part of the team. The professionals on the trial always listened to our opinions and genuinely wanted the support that we gave on the parent panel. I would definitely love to be part of any future projects like this and the whole team at UCL and NHS England treated us with respect and as a colleague with experience rather than just having to have us there as part of guidelines for the project. I found the face to face meetings beneficial as we all felt part of a wider team and network and they weren't as daunting as online meetings. I think having face-to-face meetings before the COVID-19 pandemic resulted in better working when we had no alternatives than working online as relationships had already been formed. I am extremely proud of this project and how they altered as much as possible to meet the COVID-19 requirements. I hope that it results in helping families struggling with their children and would have benefitted from it when my children were that age.

Parent 2

I was given the opportunity to join the parent advisory group for the EPICC-ID clinical trial as I was involved with various projects run by Contact – the Charity for families with disabled children. I did not know what to expect from the trial as I have never been involved with anything like this before. I knew that the trial was studying the impact of a particular intervention for children with intellectual disabilities who exhibited challenging behaviour. As this is something that affects myself and my family personally I felt very fortunate to have been asked to take part. I can honestly say I have learnt so much from the whole experience. From finer details such as defining exactly what challenging behaviour is, to the bigger picture of how National clinical trials actually work and the complexities of randomisation and blind controls. It was a steep learning curve but always a privilege to share time with so many brilliant, respected consultants working in the field of Child and Adolescent Psychiatry. Throughout the trial I gained a lot of confidence and was encouraged by the professionals to share views and opinions about the process and the Triple P intervention itself. I always felt my contributions were valued and it was amazing to be involved in the drafting of a journal for the BMJ. This is not something many people outside of medicine can say! I have seen how clinical trials – like EPICC-ID open doors to advancing prevention and improving lives. The team always made it clear that clinical trial volunteer participants like myself play an important part in the trial process and I would not hesitate to be involved with a parent advisory group again. I am very grateful to Contact, Professor Angela Hassiotis and all the team for inviting me to take part.

Parent 3

I really enjoyed being on the SSTP trial, from sitting on an advisory parent's group to analysing data. Progressively, I've seen perquisite effort to adapt contextual factors to improve recruitment numbers and resilience to complications like COVID-19 pandemic. Thank you for asking me to be part of the trial, I would love to do it again. It's very rewarding.

Trial Steering Committee patient representatives

The study TSC also included two independent PPI representatives. The committee met every 6 months (a total of nine meetings), and the PPI representatives attended these meetings and reviewed data reports produced for the Data and Safety Monitoring Board. Their roles included deciding on whether the trial should continue and approving strategies to improve recruitment or follow-up.

Dissemination

There are continued plans to involve members of our PAG in the dissemination of the study results. This includes the filming of a short accessible video to present the study results to the public and this will be shared through organisations such as Contact, Triple P and the Challenging Behaviour Foundation. The study findings will also be presented to public audiences at various events and will be shared to study participants via e-mail and social media channels.

Chapter 4 Results

Clinical effectiveness

Participant flow and retention

A total of 261 participants were enrolled in the trial and randomised. Of these participants, 155 were allocated to the SSTP intervention, and 106 were allocated to TAU. *Figure 1* shows a CONSORT flow diagram summarising the flow of participants into the trial.

Baseline characteristics

Participant baseline characteristics were well balanced between the allocation arms. *Table 5* and 6 present baseline characteristics of participating children and parents, respectively. We also explored

TABLE 5 Child baseline characteristics

| | TAU (n = 106) | SSTP (n = 155) | Total (N = 261) |
|------------------|-------------------------|-------------------------|-------------------------|
| | Mean (SD); median (IQR) | Mean (SD); median (IQR) | Mean (SD); median (IQR) |
| Age (years) | | | |
| | 3.7 (0.9); | 3.8 (1.0); | 3.7 (1.0); |
| | 3.8 (3.2-4.3) | 3.9 (3.2-4.4) | 3.9 (3.2-4.4) |
| Missing | 0 | 1 | 1 |
| | n (%) | n (%) | N (%) |
| Sex | | | |
| Female | 29 (27.4) | 37 (23.9) | 66 (25) |
| Male | 77 (72.6) | 118 (76.1) | 195 (75) |
| Ethnicity | | | |
| White | 62 (58.5) | 87 (56.1) | 149 (57) |
| Mixed | 10 (9.4) | 19 (12.3) | 29 (11) |
| Asian | 11 (10.4) | 17 (11.0) | 28 (11) |
| Black | 16 (15.1) | 25 (16.1) | 41 (16) |
| Other | 7 (6.6) | 7 (4.5) | 14 (5) |
| Severity of inte | llectual disability | | |
| Moderate | 101 (95.3) | 151 (97.4) | 252 (97) |
| Severe | 5 (4.7) | 4 (2.6) | 9 (3) |
| Site | | | |
| Site 1 | 25 (23.6) | 39 (25.2) | 64 (25) |
| Site 2 | 22 (20.8) | 34 (21.9) | 56 (21) |
| | | | continued |

TABLE 5 Child baseline characteristics (continued)

| | TAU (n = 106) | SSTP (n = 155) | Total (N = 261) |
|-----------------------|-------------------------|-------------------------|-------------------------|
| | Mean (SD); median (IQR) | Mean (SD); median (IQR) | Mean (SD); median (IQR) |
| Site 3 | 31 (29.2) | 43 (27.7) | 74 (28) |
| Site 4 | 28 (26.4) | 39 (25.2) | 67 (26) |
| ASD | | | |
| Yes | 68 (64.2) | 90 (58.4) | 158 (61) |
| No | 38 (35.8) | 64 (41.6) | 102 (39) |
| Missing | 0 | 1 | 1 |
| Physical health | | | |
| Yes | 61 (57.5) | 79 (51.0) | 140 (54) |
| No | 45 (42.5) | 76 (49.0) | 121 (46) |
| Mobility difficulties | 3 | | |
| Yes | 21 (34.4) | 31 (39.2) | 52 (37) |
| No | 40 (65.6) | 48 (60.8) | 88 (63) |
| Missing | 45 | 76 | 121 |
| Sensory impairmen | ts | | |
| Yes | 32 (52.5) | 41 (51.9) | 73 (52) |
| No | 29 (47.5) | 38 (48.1) | 67 (48) |
| Missing | 45 | 76 | 121 |
| Epilepsy | | | |
| Yes | 6 (9.8) | 5 (6.3) | 11 (8) |
| No | 55 (90.2) | 74 (93.7) | 129 (92) |
| Missing | 45 | 76 | 121 |
| Constipation | | | |
| Yes | 13 (21.3) | 26 (32.9) | 39 (28) |
| No | 48 (78.7) | 53 (67.1) | 101 (72) |
| Missing | 45 | 76 | 121 |
| Education, health o | or care plan | | |
| Yes | 36 (34.0) | 61 (39.4) | 97 (37) |
| No | 70 (66.0) | 94 (60.6) | 164 (63) |

Categorical variables are summarised using frequencies (*N*) and percentages (%), while continuous variables are summarised using means, SDs, medians and IQR. Summary statistics are presented for the total group and by allocation arm: TAU and intervention arm SSTP.

potential differences in the baseline data per allocation arm for the participants with completed follow-up data at 12 months (N = 211). As there were no differences found, we only present the baseline characteristics of the whole sample. The participating children had a mean age of 3.7 years (SD = 1; IQR = 3.2-4.4), 75% were male and 57% were of white ethnicity. The participating parents were on average 34.4 years old at baseline (SD = 6.4, IQR = 30-39), and 62% were of white ethnicity.

TABLE 6 Parents baseline characteristics

| | TAU (n = 106) | SSTP (n = 155) | Total (N = 261) |
|--|-------------------------|-------------------------|-------------------------|
| | Mean (SD); median (IQR) | Mean (SD); median (IQR) | Mean (SD); median (IQR) |
| Age (years) | | | |
| | 34.8 (6.2); | 34.0 (6.6); | 34.4 (6.4); |
| | 35 (31-39) | 33 (29-38) | 34 (30-39) |
| | n (%) | n (%) | N (%) |
| Respondent | | | |
| Mother | 94 (88.7) | 143 (92.3) | 237 (90.8) |
| Father | 11 (10.4) | 10 (6.5) | 21 (8.1) |
| Other | 1 (0.9) | 2 (1.3) | 3 (1.2) |
| Ethnicity | | | |
| White | 66 (62.3) | 95 (61.3) | 161 (62) |
| Mixed | 3 (2.8) | 6 (3.9) | 9 (3) |
| Asian | 12 (11.3) | 17 (11.0) | 29 (11) |
| Black | 18 (17.0) | 29 (18.7) | 47 (18) |
| Other | 7 (6.6) | 8 (5.2) | 15 (6) |
| Living situation | | | |
| Owned property | 31 (29.2) | 29 (18.7) | 60 (23) |
| Rented property | 71 (67.0) | 123 (79.4) | 194 (74) |
| Other | 4 (3.8) | 3 (1.9) | 7 (3) |
| Employment status | | | |
| Unemployed | 5 (4.7) | 11 (7.1) | 16 (6) |
| Part-time paid employ- ment – < 30 hours/week | 31 (29.2) | 47 (30.3) | 78 (30) |
| Full-time paid employment | 14 (13.2) | 11 (7.1) | 25 (10) |
| In education | 1 (0.9) | 4 (2.6) | 5 (2) |
| Looking after home and family | 53 (50.0) | 77 (49.7) | 130 (50) |
| Other | 2 (1.9) | 5 (3.2) | 7 (3) |
| Relationship status | | | |
| Single | 25 (23.6) | 52 (33.5) | 77 (30) |
| Married | 51 (48.1) | 60 (38.7) | 111 (43) |
| Separated | 4 (3.8) | 6 (3.9) | 10 (4) |
| Divorced | 4 (3.8) | 5 (3.2) | 9 (3) |
| Cohabitating | 22 (20.8) | 32 (20.6) | 54 (21) |

TABLE 6 Parents baseline characteristics (continued)

| | TAU (n = 106) | SSTP (n = 155) | Total (N = 261) |
|---|-------------------------|-------------------------|-------------------------|
| | Mean (SD); median (IQR) | Mean (SD); median (IQR) | Mean (SD); median (IQR) |
| Main income (can choose one or more) | | | |
| Salary/wage | 58 (54.7) | 82 (52.9) | 140 (54) |
| Family support | 11 (10.4) | 25 (16.1) | 36 (14) |
| State benefit | 91 (85.8) | 139 (89.7) | 230 (88) |
| Other | 4 (3.8) | 5 (3.2) | 9 (3) |
| Benefit (can choose one or more) | | | |
| Income support | 24 (26.4) | 40 (29.0) | 64 (28) |
| Housing benefit | 36 (39.6) | 68 (48.9) | 104 (45) |
| Job seeker allowance | 1 (1.1) | 3 (2.2) | 4 (2) |
| Child benefit | 67 (73.6) | 115 (82.7) | 182 (79) |
| Other | 78 (85.7) | 115 (83.3) | 193 (84) |
| Mental health problems | | | |
| Yes | 32 (30.2) | 41 (26.5) | 73 (28) |
| No | 74 (69.8) | 114 (73.5) | 188 (72) |
| Alcohol or drug abuse | | | |
| Yes | 0 (0) | 3 (1.9) | 3 (1) |
| No | 106 (100) | 152 (98.1) | 258 (99) |
| Family violence | | | |
| Yes | 7 (6.6) | 11 (7.1) | 18 (7) |
| No | 99 (93.4) | 144 (92.9) | 243 (93) |

Categorical variables are summarised using frequencies (N) and percentages (%), while continuous variables are summarised using means, SDs, medians and IQRs. Summary statistics are presented for the total group and by allocation arm: TAU and intervention arm SSTP.

The baseline demographic characteristics of the parents by allocation arm are presented in *Table 6*. The groups have been compared visually and appear similar except for living situation, employment and relationship status.

Analysis of the primary outcome

The primary outcome is the CBCL total score at 12 months. *Table* 7 provides a summary of the CBCL total scores, stratified by allocation arm at baseline, 4 and 12 months. *Figure* 2 displays the boxplots of CBCL total score at all time points, and it shows that the IQR is larger in TAU than SSTP at 4 months.

A linear mixed-effects model was fitted with CBCL total score at 12 months as the outcome variable, with fixed explanatory variables for (1) CBCL score at baseline, (2) centre, participant-level of intellectual disability indicator and (3) intervention group indicator (TAU = 0 and SSTP = 1). A random effect was

TABLE 7 Summary statistics for the CBCL total score at baseline, 4 and 12 months

| | Allocation arr | n | | |
|----------|----------------|-------------|--------------|-------------|
| | TAU (n = 106) | | SSTP (n = 15 | 5) |
| | n | Mean (SD) | n | Mean (SD) |
| Baseline | 105 | 93.3 (28.3) | 155 | 96.1 (24.8) |
| Month 4 | 92 | 91.6 (32.3) | 137 | 91.5 (28.9) |
| Month 12 | 83 | 91.0 (30.1) | 129 | 90.0 (31.2) |

Continuous variables are summarised using means and SDs. Summary statistics are presented for the total group and by allocation arm: TAU and intervention arm SSTP.

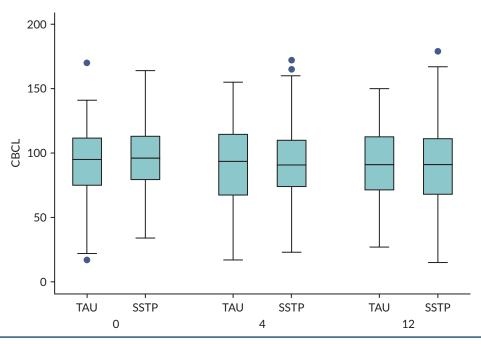


FIGURE 2 Boxplots of CBCL total score at baseline, 4 and 12 months by allocation arm.

included to account for clustering in the intervention arm and separate variance parameters estimated for the group-level error terms in the TAU and SSTP arms. This model included only those participants whose total CBCL scores were available at both baseline and 12-month follow-up.

The intervention reduced the CBCL score over 12 months by an average of 4.23 points (95% CI -9.99 to 1.53; p = 0.147). As such, there is no statistical evidence to suggest a difference in the CBCL total score at 12 months between the TAU and SSTP groups. The ICC was calculated as 0.04 in the SSTP arm. The model assumptions were checked and found to be appropriate.

The same linear mixed-effects model was fitted with CBCL total score at 4 months as the outcome variable. The intervention reduced the CBCL score over 4 months by an average point of 2.55 (95% CI -7.63 to 2.53; p = 0.322). As such, there is no statistical evidence to suggest a difference in the CBCL total score at 4 months between the TAU and SSTP groups. The model assumptions were checked and found to be appropriate.

The intervention effect estimate for the analysis of the primary outcome at 4 and 12 months is presented in *Table 8*.

Analysis of the secondary outcomes

Table 9 provides a summary of the descriptive statistics for the secondary outcomes stratified by allocation arm, at baseline, 4 and 12 months, namely (1) C-TRF, (2) GHQ-12, (3) QRS-F, (4) Caregiving Problem Checklist and (5) PSOC.

TABLE 8 Estimate of intervention effect for CBCL total score at 4 and 12 months

| | Difference | 95% CI | p-value |
|------------------|------------|-----------------|---------|
| CBCL (4 months) | | | |
| SSTP vs. TAU | -2.55 | (-7.63 to 2.53) | 0.322 |
| CBCL (12 months) | | | |
| SSTP vs. TAU | -4.23 | (-9.99 to 1.53) | 0.147 |

Notes

Estimate of intervention effect for CBCL total score at 4 months: N (Total) = 228, n (TAU) = 91, n (SSTP) = 137. Estimate of intervention effect at 12 months: N (Total) = 211, n (TAU) = 82, n (SSTP) = 129. Both analyses were adjusted for centre, baseline values of CBCL total and participant's level of intellectual disability.

TABLE 9 Summary statistics for the secondary outcome measures at baseline, 4 and 12 months

| | | Allocatio | | | |
|------------------------------|------------|-----------|-------------|----------------|-------------|
| | | TAU (n = | 106) | SSTP (n = 155) | |
| Measure | Assessment | n | Mean (SD) | n | Mean (SD) |
| C-TRF | Baseline | 52 | 70.1 (28.3) | 90 | 69.6 (33.1) |
| | 4 months | 46 | 69.1 (28.0) | 65 | 67.8 (33.1) |
| | 12 months | 33 | 59.4 (32.5) | 49 | 65.7 (28.6) |
| GHQ-12 | Baseline | 104 | 14.8 (6.3) | 150 | 15.1 (6.4) |
| | 4 months | 86 | 13.2 (5.9) | 131 | 13.1 (6.2) |
| | 12 months | 74 | 13.2 (6.6) | 114 | 13.2 (6.9) |
| QRS-F | Baseline | 93 | 15.1 (3.8) | 141 | 16.0 (4.1) |
| | 4 months | 77 | 15.8 (4.6) | 124 | 15.8 (4.2) |
| | 12 months | 69 | 15.2 (4.3) | 107 | 15.2 (4.0) |
| Caregiving Problem Checklist | Baseline | 100 | 33.5 (8.8) | 144 | 34.1 (7.8) |
| | 4 months | 85 | 32.8 (10.3) | 127 | 33.6 (7.7) |
| | 12 months | 70 | 31.6 (10.0) | 108 | 30.4 (9.7) |
| PSOC | Baseline | 99 | 67.5 (11.2) | 143 | 69.4 (11.3) |
| | 4 months | 82 | 70.0 (11.4) | 127 | 68.9 (10.8) |
| | 12 months | 71 | 72.0 (12.7) | 109 | 69.8 (9.9) |

Note

Categorical variables are summarised using means and SDs.

Other caregiver reported Child Behaviour Checklist caregiver–teacher report form at 4 and 12 months

A linear mixed-effects model was fitted with C-TRF total score at 4 months as the outcome variable. This model included only those participants for whom total C-TRF scores were available at baseline and 4-month follow-up. The intervention increased the C-TRF total score at 4 months by an average of 6.17 points (95% CI -7.05 to 19.38; p = 0.351). As such, there is no statistical evidence to suggest a difference in the C-TRF total score at 4 months between the TAU and SSTP groups. The model assumptions were checked and found to be appropriate. Similarly, a linear mixed-effects model was fitted with C-TRF total score at 12 months as the outcome variable. This model included only those participants for whom total C-TRF scores were available at both baseline and 12-month follow-up. The intervention increased the C-TRF score over 12 months by an average of 10.920 points (95% CI -4.07 to 25.91; p = 0.147). As such, there is no statistical evidence to suggest a difference in the C-TRF total score at month 12, between the TAU and SSTP groups. The intervention effect estimate is given in *Table 10*.

TABLE 10 Estimate of intervention effect for C-TRF total score at 4 and 12 months

| | Difference | 95% CI | p-value |
|-------------------|------------|------------------|---------|
| C-TRF (4 months) | | | |
| SSTP vs. TAU | 6.17 | (-7.05 to 19.38) | 0.351 |
| C-TRF (12 months) | | | |
| SSTP vs. TAU | 10.92 | (-4.07 to 25.91) | 0.147 |

Notes

Number of participants at 4 months: N (Total) = 75; n (TAU) = 28; n (SSTP = 47); number of participants at 12 months: N (Total) = 55; n (TAU) = 20; n (SSTP = 35); estimates of intervention effect were adjusted for centre, baseline values of C-TRF total and participant-level of intellectual disability.

General Health Questionnaire-12 at 4 and 12 months

A linear mixed-effects model was fitted with GHQ-12 total score at 4 months as the outcome variable. The intervention reduced the GHQ-12 score over 4 months by an average of 0.23 points (95% CI -1.75 to 1.29; p = 0.764). As such, there is no statistical evidence to suggest a difference in the GHQ-12 total score at 4 months between the TAU and SSTP groups. The model assumptions were checked and found to be appropriate. Similarly, a linear mixed-effects model was fitted with GHQ-12 total score at month 12 as the outcome variable. The intervention reduced the GHQ-12 score over 12 months by an average of 0.42 points (95% CI -2.37 to 1.52; p = 0.666). As such, there is no statistical evidence to suggest a difference in the GHQ-12 total score at month 12, between the TAU and SSTP groups. Again, the model assumptions were checked and found to be appropriate. The intervention effect estimate is given in *Table 11*.

TABLE 11 Estimate of intervention effect for GHQ-12 total score at 4 and 12 months

| | Difference | 95% CI | p-value |
|--------------------|------------|-----------------|---------|
| GHQ-12 (4 months) | | | |
| SSTP vs. TAU | -0.23 | (-1.75 to 1.29) | 0.764 |
| GHQ-12 (12 months) | | | |
| SSTP vs. TAU | -0.42 | (-2.37 to 1.52) | 0.666 |

Notes

Number of participants at 4 months: N (Total) = 212; n (TAU) = 84; n (SSTP = 128); number of participants at 12 months: N (Total) = 182; n (TAU) = 72; n (SSTP = 110); estimates of intervention effect were adjusted for centre, baseline values of GHQ-12 total and participant's level of intellectual disability.

Questionnaire on Resources and Stress-short Form at 4 and 12 months

Similarly, a linear mixed-effects model was fitted with QRS-F total score at month 4 as the outcome variable. The intervention reduced the QRS-F score over 4 months by an average of 0.38 points (95% CI -1.40 to 0.63; p = 0.456). As such, there is no statistical evidence to suggest a difference in the QRS-F total score at month 4 between the TAU and SSTP groups. The model assumptions were checked and found to be appropriate. Similarly, a linear mixed-effects model was fitted with QRS-F total score at month 12 as the outcome variable, the intervention effect estimate is given in *Table 11*. The intervention increased the QRS-F score over 12 months by an average of 0.09 points (95% CI -1.02 to 1.20; p = 0.874). As such, there is no statistical evidence to suggest a difference in the QRS-F total score at month 12, between the TAU and SSTP groups. Again, the model assumptions were checked and found to be appropriate. The intervention effect estimate is given in *Table 12*.

TABLE 12 Estimate of intervention effect for QRS-F total score at 4 and 12 months

| | Difference | 95% CI | p-value |
|-------------------|------------|-----------------|---------|
| QRS-F (4 months) | | | |
| SSTP vs. TAU | -0.38 | (-1.40 to 0.63) | 0.456 |
| QRS-F (12 months) | | | |
| SSTP vs. TAU | 0.09 | (-1.02 to 1.20) | 0.874 |

Notes

Number of participants at 4 months: N (Total) = 188; n (TAU) = 72 n (SSTP = 116); number of participants at 12 months: N (Total) = 156; n (TAU) = 60; n (SSTP = 96); estimates of intervention effect were adjusted for centre, baseline values of QRS-F total and participant-level of intellectual disability.

Caregiving Problem Checklist at 4 and 12 months

The same linear mixed-effects model was fitted with Caregiving Problem Checklist total score at 4 months as the outcome variable. The intervention increased the Caregiving Problem Checklist total score over 4 months by an average of 0.09 points (95% CI -2.08 to 2.25; p = 0.937). As such, there is no statistical evidence to suggest a difference in the Caregiving Problem Checklist total score at month 4, between the TAU and SSTP groups. The model assumptions were checked and found to be appropriate. Similarly, a linear mixed-effects model was fitted with Caregiving Problem Checklist total score at month 12 as the outcome variable. The intervention reduced the Caregiving Problem Checklist total score over 12 months by an average of 2.05 points (95% CI -4.72 to 0.61; p = 0.129). As such, there is no statistical evidence to suggest a difference in the Caregiving Problem Checklist total score at month 12, between the TAU and SSTP groups. Again, the model assumptions were checked and found to be appropriate. The intervention effect estimate is presented in *Table 13*.

TABLE 13 Estimate of intervention effect for Caregiving Problem Checklist total score at 4 and 12 months

| | Difference | 95% CI | p-value | | |
|--|------------|-----------------|---------|--|--|
| Caregiving Problem Checklist | (4 months) | | | | |
| SSTP vs. TAU | 0.09 | (-2.08 to 2.25) | 0.937 | | |
| Caregiving Problem Checklist (12 months) | | | | | |
| SSTP vs. TAU | -2.05 | (-4.72 to 0.61) | 0.129 | | |

Notes

Number of participants at 4 months: N (Total) = 200; n (TAU) = 80 n (SSTP = 120); number of participants at 12 months: N (Total) = 188; n (TAU) = 75; n (SSTP = 113); estimates of intervention effect were adjusted for centre, baseline values of Caregiving Problem Checklist total and participant's level of intellectual disability.

Parenting Sense of Competence Scale at 4 and 12 months

The same linear mixed-effects model was fitted with PSOC total score at month 4 as the outcome variable. The intervention reduced the PSOC score over 4 months by an average of 1.66 points (95% CI -4.14 to 0.81; p = 0.186). As such, there is no statistical evidence to suggest a difference in the PSOC total score at month 4, between the TAU and SSTP groups. The model assumptions were checked and found to be appropriate. Similarly, a linear mixed-effects model was fitted with PSOC total score at month 12 as the outcome variable. The intervention increased the PSOC score over 12 months by an average of 2.20 points (95% CI -5.29 to 0.88; p = 0.160). As such, there is no statistical evidence to suggest a difference in the PSOC total score at month 12, between the TAU and SSTP groups. Again, the model assumptions were checked and found to be appropriate. The intervention effect estimate is given in *Table 14*.

Internalising and externalising domains of Child Behaviour Checklist at 4 and 12 months

Table 15 provides a summary of CBCL internalising and externalising scores, stratified by allocation arm, at baseline, 4 and 12 months.

Two linear mixed-effects models were fitted with CBCL internalising score at 4 months and at 12 months as the outcome variable. The intervention reduced the CBCL internalising score over 4 months by an average of 0.32 points (95% CI -2.37 to 1.72; p = 0.756). As such, there is no statistical evidence to

TABLE 14 Estimate of intervention effect for PSOC total score at 4 and 12 months

| | Difference | 95% CI | p-value |
|------------------|------------|-----------------|---------|
| PSOC (4 months) | | | |
| SSTP vs. TAU | -1.66 | (-4.14 to 0.81) | 0.186 |
| PSOC (12 months) | | | |
| SSTP vs. TAU | -2.20 | (-5.29 to 0.88) | 0.160 |

Notes

Number of participants at 4 months: N (Total) = 197; n (TAU) = 79 n (SSTP = 118); number of participants at 12 months: N (Total) = 170; n (TAU) = 68; n (SSTP = 102); estimates of intervention effect were adjusted for centre, baseline values of PSOC total and participant-level of intellectual disability.

TABLE 15 Summary statistics for CBCL internalising and externalising T-scores at baseline, 4 and 12 months

| | | Allocation | Allocation arm | | | | |
|---------------|------------|------------|----------------|-----------|-------------|--|--|
| | | TAU (n = 1 | 106) | SSTP (n = | 155) | | |
| CBCL domain | Assessment | n | Mean (SD) | n | Mean (SD) | | |
| Internalising | Baseline | 105 | 69.5 (8.7) | 155 | 70.0 (8.0) | | |
| | 4 months | 92 | 68.9 (9.7) | 137 | 69.6 (8.3) | | |
| | 12 months | 83 | 69.5 (8.6) | 129 | 69.9 (9.6) | | |
| Externalising | Baseline | 105 | 73.3 (11.9) | 155 | 74.5 (11.2) | | |
| | 4 months | 92 | 72.5 (13.9) | 137 | 71.8 (12.4) | | |
| | 12 months | 83 | 70.7 (12.7) | 129 | 70.3 (13.2) | | |

Note

Categorical variables are summarised using means and SDs.

suggest a difference in the CBCL internalising score at 4 months, between the TAU and SSTP groups. The model assumptions were checked and found to be appropriate. The intervention increased the CBCL internalising score over 12 months by an average of 0.21 points (95% CI -2.12 to 2.54; p = 0.856). As such, there is no statistical evidence to suggest a difference in the CBCL internalising T-score at 12 months, between the TAU and SSTP groups. Again, the model assumptions were checked and found to be appropriate. The intervention effect estimate is given in *Table 16*.

Child Behaviour Checklist externalising score at 4 and 12 months

The same linear mixed-effects model was fitted with CBCL externalising score at 4 months as the outcome variable. The intervention reduced the CBCL externalising score over 4 months by an average of 1.21 points (95% CI -2.97 to 0.54; p = 0.174). As such, there is no statistical evidence to suggest a difference in the CBCL externalising score at 4 months, between the TAU and SSTP groups. The model assumptions were checked and found to be appropriate. Similarly, a linear mixed-effects model was fitted with CBCL externalising score at 12 months as the outcome variable. The intervention effect estimates of both models at 4 and 12 months are given in *Table* 17. The intervention reduced the CBCL externalising score over 12 months by an average of 1.59 points (95% CI -3.58 to 0.39; p = 0.114). As such, there is no statistical evidence to suggest a difference in the CBCL externalising score at 12 months, between the TAU and SSTP groups. Again, the model assumptions were checked and found to be appropriate.

Parent-child interaction measured by the Revised Family Observation Schedule

Table 18 provides a summary of child per cent negative behaviour, indicated by the percentage of 30-second observation intervals where at least one (often more than one) of the negative behaviours had occurred (Non-compliance, Complaint, Physical Negative, Oppositional, Interrupt). Table 19

TABLE 16 Estimate of intervention effect for CBCL internalising T-score at 4 and 12 months

| | Difference | 95% CI | p-value |
|---|------------|-----------------|---------|
| CBCL internalising T-score (4 months) | | | |
| SSTP vs. TAU | -0.32 | (-2.37 to 1.72) | 0.756 |
| CBCL internalising T-score (12 months) | | | |
| SSTP vs. TAU | 0.21 | -2.12 to 2.54 | 0.856 |

Notes

Number of participants at 4 months: N (Total) = 228; n (TAU) = 91; n (SSTP) = 137; number of participants at 12 months: N (Total) = 211; n (TAU) = 82; n (SSTP) = 129; estimates of intervention effect were adjusted for centre, baseline values of CBCL internalising T-score and participant-level of intellectual disability.

TABLE 17 Estimate of intervention effect for CBCL externalising T-score at 4 and 12 months

| | Difference | 95% CI | p-value |
|---|------------|-----------------|---------|
| CBCL externalising T-score (4 months) | | | |
| SSTP vs. TAU | -1.21 | (-2.97 to 0.54) | 0.174 |
| CBCL externalising T-score (12 months) | | | |
| SSTP vs. TAU | -1.59 | (-3.58 to 0.39) | 0.114 |

Notes

Number of participants at 4 months: N (Total) = 228; n (TAU) = 91; n (SSTP) = 137; number of participants at 12 months: N (Total) = 211; n (TAU) = 82; n (SSTP) = 129; estimates of intervention effect were adjusted for centre, baseline values of CBCL externalising T-score and participant-level of intellectual disability.

TABLE 18 Summary statistics for child per cent negative behaviour at baseline, 4 and 12 months

| | Allocation arm | Allocation arm | | | | |
|-----------|----------------|----------------|-----|-------------|--|--|
| | TAU (n = 106) | TAU (n = 106) | | | | |
| | n | Mean (SD) | n | Mean (SD) | | |
| Baseline | 77 | 32.6 (20.3) | 102 | 34.3 (21.1) | | |
| 4 months | 54 | 26.3 (17.7) | 75 | 28.3 (20.2) | | |
| 12 months | 35 | 26.9 (20.0) | 45 | 24.0 (18.2) | | |

Continuous variables are summarised using means and SDs. Summary statistics are presented by allocation arm: TAU and intervention arm SSTP.

TABLE 19 Descriptive statistics for the total number of intervals that each behaviour was observed, including both child and parent positive and negative behaviours

| | Allocation arm | | | | | |
|----------------------|----------------|-------------|-------|----------------|-------------|-----------|
| | TAU (n = | = 106) | | SSTP (n = 155) | | |
| | n | Mean (SD) | Range | n | Mean (SD) | Range |
| Child behaviours | | | | | | |
| Positive behaviours | | | | | | |
| Appropriate verbal a | activity | | | | | |
| Baseline | 77 | 7.3 (8.8) | 0-33 | 102 | 9.1 (10.2) | 0-36 |
| 4 months | 54 | 9.6 (9.5) | 0-32 | 75 | 10.1 (10.7) | 0-36 |
| 12 months | 35 | 12.2 (11.1) | 0-29 | 45 | 12.6 (11.1) | 0-36 |
| Engaged activity | | | | | | |
| Baseline | 77 | 19.4 (9.1) | 1-39 | 102 | 17.0 (9.6) | 0-38 |
| 4 months | 54 | 19.8 (8.5) | 2-37 | 75 | 18.5 (9.0) | 0-37 |
| 12 months | 35 | 17.0 (12.3) | 1-40 | 45 | 17.3 (10.1) | 1-38 |
| Negative behaviours | s | | | | | |
| Non-compliance | | | | | | |
| Baseline | 77 | 10.3 (6.4) | 0-28 | 102 | 10.5 (6.6) | 0-30 |
| 4 months | 54 | 8.0 (5.6) | 0-19 | 75 | 9.2 (7.3) | 0-32 |
| 12 months | 35 | 6.4 (5.5) | 0-23 | 45 | 6.2 (5.2) | 0-20 |
| Complaint | | | | | | |
| Baseline | 77 | 3.6 (5.4) | 0-29 | 102 | 4.3 (6.9) | 0-40 |
| 4 months | 54 | 2.9 (3.6) | 0-15 | 75 | 3.4 (5.4) | 0-28 |
| 12 months | 35 | 2.9 (3.9) | 0-16 | 45 | 1.9 (3.1) | 0-16 |
| Physical negative | | | | | | |
| Baseline | 77 | 1.2 (2.8) | 0-16 | 102 | 1.3 (2.4) | 0-13 |
| | | | | | | continued |

TABLE 19 Descriptive statistics for the total number of intervals that each behaviour was observed, including both child and parent positive and negative behaviours (*continued*)

| | Allocat | ion arm | | | | |
|-------------------|---------|------------|-------|----------------|------------|-------|
| | TAU (n | | | SSTP (n = 155) | | |
| | n | Mean (SD) | Range | n | Mean (SD) | Range |
| 4 months | 54 | 1.1 (2.3) | 0-9 | 75 | 0.9 (2.0) | 0-12 |
| 12 months | 35 | 1.3 (2.2) | 0-9 | 45 | 0.9 (2.1) | 0-12 |
| Oppositional | | | | | | |
| Baseline | 77 | 1.0 (1.7) | 0-6 | 102 | 1.2 (2.0) | 0-9 |
| 4 months | 54 | 0.9 (2.1) | 0-10 | 75 | 0.5 (1.3) | 0-7 |
| 12 months | 35 | 1.5 (2.7) | 0-12 | 45 | 0.8 (1.8) | 0-10 |
| Parent behaviours | 5 | | | | | |
| Positive behaviou | rs | | | | | |
| Praise | | | | | | |
| Baseline | 77 | 5.7 (3.8) | 0-14 | 102 | 5.0 (3.9) | 0-21 |
| 4 months | 54 | 6.3 (3.7) | 0-19 | 75 | 6.5 (4.5) | 0-19 |
| 12 months | 35 | 7.5 (4.5) | 0-20 | 45 | 5.0 (4.6) | 0-18 |
| Contact positive | | | | | | |
| Baseline | 77 | 9.7 (7.4) | 0-29 | 102 | 8.8 (7.7) | 0-32 |
| 4 months | 54 | 8.6 (8.3) | 0-29 | 75 | 9.8 (8.4) | 0-38 |
| 12 months | 35 | 8.7 (8.3) | 0-30 | 45 | 7.7 (6.2) | 0-23 |
| Instruction | | | | | | |
| Baseline | 77 | 25.7 (6.0) | 10-38 | 102 | 25.3 (5.5) | 6-39 |
| 4 months | 54 | 24.3 (4.7) | 14-36 | 75 | 25.7 (4.3) | 14-37 |
| 12 months | 35 | 25.5 (5.0) | 14-36 | 45 | 23.6 (5.5) | 9-36 |
| Social attention | | | | | | |
| Baseline | 77 | 6.4 (4.8) | 0-23 | 102 | 6.9 (4.4) | 0-23 |
| 4 months | 54 | 7.3 (4.6) | 0-16 | 75 | 5.6 (3.8) | 0-19 |
| 12 months | 35 | 7.2 (4.8) | 0-16 | 45 | 7.2 (5.1) | 0-19 |
| Affection | | | | | | |
| Baseline | 77 | 8.8 (4.6) | 1-18 | 102 | 7.8 (4.7) | 0-21 |
| 4 months | 54 | 9.7 (4.9) | 1-25 | 75 | 9.8 (4.9) | 0-21 |
| 12 months | 35 | 11.1 (5.5) | 3-22 | 45 | 8.0 (5.9) | 1-26 |
| Negative behavio | urs | | | | | |
| Contact negative | | | | | | |
| Baseline | 77 | 0.0 (0.3) | 0-2 | 102 | 0.1 (0.7) | 0-6 |
| 4 months | 54 | 0.0 (0.1) | 0-1 | 75 | 0.1 (0.7) | 0-5 |
| 12 months | 35 | 0.1 (0.3) | 0-2 | 45 | 0.1 (0.5) | 0-3 |

TABLE 19 Descriptive statistics for the total number of intervals that each behaviour was observed, including both child and parent positive and negative behaviours (*continued*)

| | Allocati | Allocation arm | | | | |
|---------------------|----------|----------------|-------|----------------|------------|-------|
| | TAU (n | = 106) | | SSTP (n = 155) | | |
| | n | Mean (SD) | Range | n | Mean (SD) | Range |
| Instruction negat | ive | | | | | |
| Baseline | 77 | 0.1 (0.6) | 0-5 | 102 | 0.3 (1.2) | 0-9 |
| 4 months | 54 | 0.1 (0.5) | 0-3 | 75 | 0.1 (0.4) | 0-2 |
| 12 months | 35 | 0.2 (0.6) | 0-3 | 45 | 0.0 (0.0) | 0-0 |
| Social attention n | egative | | | | | |
| Baseline | 77 | 0.0 (0.0) | 0-0 | 102 | 0.0 (0.1) | 0-1 |
| 4 months | 54 | 0.0 (0.2) | 0-1 | 75 | 0.0 (0.1) | 0-1 |
| 12 months | 35 | 0.3 (1.9) | 0-11 | 45 | 0.0 (0.0) | 0-0 |
| Number of intervals | | | | | | |
| Baseline | 77 | 39.6 (1.9) | 26-40 | 102 | 39.8 (1.2) | 33-40 |
| 4 months | 54 | 39.9 (0.8) | 34-40 | 75 | 39.9 (0.7) | 35-40 |
| 12 months | 35 | 39.9 (0.3) | 38-40 | 45 | 39.2 (2.8) | 26-40 |

Continuous variables are summarised using means, SDs and ranges. Summary statistics are presented by allocation arm: TAU and intervention arm SSTP.

provides descriptive statistics for the total number of intervals that each child and parent behaviour was observed, at baseline, 4 and 12 months, respectively.

Mullen Scales of Early Learning

The summary statistics of child level of disability of cognitive functioning measured using the Mullen Scales of Early Learning is provided in *Table 20*.

Client Satisfaction Questionnaire

Forty-nine participants from the SSTP group provided feedback at 4 months of their experience of the intervention, including ease of use, format and helpfulness. The total score of the questionnaire is 32. The average score from 49 participants is 27.6 points [SD = 3.0; median = 29 (18, 30)].

Adherence to allocated programme and attrition

Baseline characteristics by primary outcome completion

Whether the participants in the primary analysis were representative of those randomised was initially investigated by comparing the baseline characteristic of the trial participants who had complete primary outcome data to those who did not. Summaries of demographic and outcome variables at baseline, stratified by if the primary outcome is missing, are provided in *Tables 21* and *22* for children and parents, respectively. *p*-values indicate that there is no evidence to suggest a difference between the two groups, except for increased rates of mental health problems in parents who dropped out of the study (40% vs. 25%).

TABLE 20 Summary statistics for Mullen Scales at baseline

| | Allocation arm | | | | |
|--|----------------|-------------|-----------|-------------|--|
| | TAU (n = | 106) | SSTP (n = | 155) | |
| | n | Mean (SD) | n | Mean (SD) | |
| Cognitive T Score | 68 | 98.2 (30.5) | 99 | 97.4 (31.6) | |
| Early Learning Composite Standard Score | 68 | 56.1 (11.7) | 98 | 55.6 (13.1) | |
| Age equivalent scores | | | | | |
| Visual reception | 69 | 27.0 (11.3) | 99 | 26.1 (11.9) | |
| Fine motor | 70 | 25.7 (10.2) | 101 | 26.5 (10.6) | |
| Receptive language | 69 | 22.9 (10.7) | 99 | 23.7 (12.0) | |
| Expressive language | 68 | 23.0 (11.2) | 101 | 23.3 (11.6) | |

Continuous variables are presented using means and SDs. Summary statistics are presented by allocation arm: TAU and intervention arm SSTP.

TABLE 21 Baseline characteristics for children if the primary outcome is missing

| | Missing in primary o | utcome | |
|----------------------------------|----------------------|-----------------|-----------------|
| | Yes (n = 50) | No (n = 211) | |
| | Mean (SD) | Mean (SD) | p-value |
| Age (years) | | | 0.39 |
| | 3.6 (1.0) | 3.8 (1.0) | |
| | n (%) | n (%) | <i>p</i> -value |
| Sex | | | 0.39 |
| Female | 15 (30.0) | 51 (24.2) | |
| Male | 35 (70.0) | 160 (75.8) | |
| Ethnicity | | | 0.46 |
| White | 32 (64.0) | 117 (55.5) | |
| Mixed | 7 (14.0) | 22 (10.4) | |
| Asian | 3 (6.0) | 25 (11.8) | |
| Black | 5 (10.0) | 36 (17.1) | |
| Other | 3 (6.0) | 11 (5.2) | |
| Severity intellectual disability | | | 0.81 |
| Moderate | 48 (96.0) | 204 (96.7) | |
| Severe | 2 (4.0) | 7 (3.3) | |
| Site | | | 0.46 |
| Site 1 | 9 (18.0) | 55 (26.1) | |
| Site 2 | 14 (28.0) | 42 (19.9) | |

TABLE 21 Baseline characteristics for children if the primary outcome is missing (continued)

| | Missing in primary outcome | | |
|--------------------------------|----------------------------|-----------------|---------|
| | Yes (n = 50) | No (n = 211) | |
| | Mean (SD) | Mean (SD) | p-value |
| Site 3 | 13 (26.0) | 61 (28.9) | |
| Site 4 | 14 (28.0) | 53 (25.1) | |
| ASD/other disorder | | | 0.60 |
| Yes | 32 (64.0) | 126 (60.0) | |
| No | 18 (36.0) | 84 (40.0) | |
| Missing | 0 | 1 | |
| Physical health problems | | | 0.32 |
| Yes | 30 (60.0) | 110 (52.1) | |
| No | 20 (40.0) | 101 (47.9) | |
| Mobility problems | | | 0.36 |
| Yes | 9 (30.0) | 43 (39.1) | |
| No | 21 (70.0) | 67 (60.9) | |
| Missing | 20 | 101 | |
| Sensory problems | | | 0.79 |
| Yes | 15 (50.0) | 58 (52.7) | |
| No | 15 (50.0) | 52 (47.3) | |
| Missing | 20 | 101 | |
| Epilepsy | | | 0.62 |
| Yes | 3 (10.0) | 8 (7.3) | |
| No | 27 (90.0) | 102 (92.7) | |
| Missing | 20 | 101 | |
| Constipation | | | 0.28 |
| Yes | 6 (20.0) | 33 (30.0) | |
| No | 24 (80.0) | 77 (70.0) | |
| Missing | 20 | 101 | |
| Education, health or care plan | | | 0.85 |
| Yes | 18 (36.0) | 79 (37.4) | |
| No | 32 (64.0) | 132 (62.6) | |

Total number of participants was N = 261. Categorical variables are summarised using frequencies and percentages while continuous variables using means and SDs. p-values are from t-tests or chi-squared tests as appropriate.

TABLE 22 Baseline characteristics for parents by if primary outcome is missing

| | Missing in primar | y outcome | |
|---|-------------------|-----------------|---------|
| | Yes (n = 50) | No (n = 211) | |
| | Mean (SD) | Mean (SD) | p-value |
| Age (years) | | | 0.17 |
| | 33.2 (6.0) | 34.6 (6.5) | |
| | n (%) | n (%) | p-value |
| Ethnicity | | | 0.60 |
| White | 34 (68.0) | 127 (60.2) | |
| Mixed | 2 (4.0) | 7 (3.3) | |
| Asian | 4 (8.0) | 25 (11.8) | |
| Black | 6 (12.0) | 41 (19.4) | |
| Other | 4 (8.0) | 11 (5.2) | |
| Living situation | | | 0.93 |
| Owned property | 12 (24.0) | 48 (22.7) | |
| Rented property | 37 (74.0) | 157 (74.4) | |
| Other | 1 (2.0) | 6 (2.8) | |
| Employment status | | | 0.13 |
| Unemployed | 4 (8.0) | 12 (5.7) | |
| Part-time paid employment – < 30 hours/week | 8 (16.0) | 70 (33.2) | |
| Full-time paid employment | 7 (14.0) | 18 (8.5) | |
| In education | 1 (2.0) | 4 (1.9) | |
| Looking after home and family | 30 (60.0) | 100 (47.4) | |
| Other | O (O) | 7 (3.3) | |
| Relationship status | | | 0.60 |
| Single | 15 (30.0) | 62 (29.4) | |
| Married | 21 (42.0) | 90 (42.7) | |
| Separated | O (O) | 10 (4.7) | |
| Divorced | 2 (4.0) | 7 (3.3) | |
| Cohabitating | 12 (24.0) | 42 (19.9) | |
| Main income (can choose one or more) | | | |
| Salary/wage | 25 (50.0) | 115 (54.5) | 0.57 |
| Family support | 7 (14.0) | 29 (13.7) | 0.96 |
| State benefit | 44 (88.0) | 186 (88.2) | 0.98 |
| Other | 2 (4.0) | 7 (3.3) | 0.81 |
| Benefit (can choose one or more) | | | |
| Income support | 12 (27.3) | 52 (28.1) | 0.91 |
| Housing benefit | 19 (43.2) | 85 (45.7) | 0.76 |

TABLE 22 Baseline characteristics for parents by if primary outcome is missing (continued)

| | Missing in primary outcome | | |
|------------------------|----------------------------|-----------------|---------|
| | Yes (n = 50) | No (n = 211) | |
| | Mean (SD) | Mean (SD) | p-value |
| Job seeker allowance | O (O) | 4 (2.2) | 1.00 |
| Child benefit | 31 (70.5) | 151 (81.2) | 0.12 |
| Other | 39 (88.6) | 154 (83.2) | 0.38 |
| Mental health problems | | | 0.04 |
| Yes | 20 (40.0) | 53 (25.1) | |
| No | 30 (60.0) | 158 (74.9) | |
| Alcohol or drug abuse | | | |
| Yes | 1 (2.0) | 2 (0.9) | 0.47 |
| No | 49 (98.0) | 209 (99.1) | |
| Family violence | | | 0.73 |
| Yes | 4 (8.0) | 14 (6.6) | |
| No | 46 (92.0) | 197 (93.4) | |

Notes

Total number of participants was N = 261. Categorical variables are summarised using frequencies and percentages while continuous variables using means and SDs. p-values are from t-tests, chi-squared tests and Fisher's exact tests as appropriate.

Baseline demographic characteristics by adherence

Participants' adherence is defined as attendance at the majority of the planned group and individual sessions, that is participation in at least 4 (out of 6) group sessions and 2 (out of 3) individual sessions. Of the 155 participants who were randomised to the SSTP arm, 50 participants were adhering to the SSTP intervention. Participants who were adhering to SSTP were compared descriptively with participants who did not adhere to the intervention in terms of their baseline characteristics and results are provided in *Tables 23* and *24* for children and parents, respectively. *p*-values indicate there is a difference between the groups based on adherence in children's mobility problems, parents' living situation, relationship status and the receiving of state benefits.

Per-protocol and CACE analyses were performed as the participant adherence to intervention was relatively low.

Per-protocol analysis

To account for non-adherence in the SSTP arm, a per-protocol analysis was calculated to measure the effect of the intervention on CBCL total score at 12 months, using a linear mixed regression. This analysis excludes non-adhering participants from SSTP and compares the adherence with the TAU group. The effect of the SSTP on CBCL total score at 12 months was estimated as -10.77 (95% CI -19.12 to -2.42). This implies there is a large difference to the previous conclusions concerning the effect of the SSTP intervention on CBCL total score at 12 months. The per-protocol analysis results are presented in *Table 25*.

Complier-average causal effect analysis

A CACE estimate was also calculated to measure the effect of the intervention on CBCL total score at 12 months, using a two-stage least squares approach. This analysis adjusts for non-adherence and

 TABLE 23
 Baseline characteristics for children by adherence

| | Adherence | | |
|----------------------------------|------------------------------|-----------------|---------|
| | No (n = 105) Mean (SD) | Yes (n = 50) | |
| | | Mean (SD) | p-value |
| Age (years) | | | 0.26 |
| | 3.7 (1.1) | 3.9 (0.9) | |
| | n (%) | n (%) | p-value |
| Sex | | | 0.41 |
| Female | 23 (21.9) | 14 (28.0) | |
| Male | 82 (78.1) | 36 (72.0) | |
| Ethnicity | | | 0.70 |
| White | 56 (53.3) | 31 (62.0) | |
| Mixed | 15 (14.3) | 4 (8.0) | |
| Asian | 12 (11.4) | 5 (10.0) | |
| Black | 18 (17.1) | 7 (14.0) | |
| Other | 4 (3.8) | 3 (6.0) | |
| Severity intellectual disability | | | 0.61 |
| Moderate | 102 (97.1) | 49 (98.0) | |
| Severe | 3 (2.9) | 1 (2.0) | |
| Site | | | 0.16 |
| Site 1 | 22 (21.0) | 17 (34.0) | |
| Site 2 | 21 (20.0) | 13 (26.0) | |
| Site 3 | 32 (30.5) | 11 (22.0) | |
| Site 4 | 30 (28.6) | 9 (18.0) | |
| ASD/other disorder | | | 0.79 |
| Yes | 60 (57.7) | 30 (60.0) | |
| No | 44 (42.3) | 20 (40.0) | |
| Missing | 1 | 0 | |
| Physical health problems | | | 0.39 |
| Yes | 51 (48.6) | 28 (56.0) | |
| No | 54 (51.4) | 22 (44.0) | |
| Mobility problems | | | 0.05 |
| Yes | 24 (47.1) | 7 (25.0) | |
| No | 27 (52.9) | 21 (75.0) | |
| Missing | 54 | 22 | |
| Sensory problems | | | 0.25 |
| Yes | 24 (47.1) | 17 (60.7) | |
| No | 27 (52.9) | 11 (39.3) | |

TABLE 23 Baseline characteristics for children by adherence (continued)

| | Adherence | | |
|--------------------------------|-----------------|-----------------|---------|
| | No (n = 105) | Yes (n = 50) | |
| | Mean (SD) | Mean (SD) | p-value |
| Missing | 54 | 22 | |
| Epilepsy | | | 0.05 |
| Yes | 1 (2.0) | 4 (14.3) | |
| No | 50 (98.0) | 24 (85.7) | |
| Missing | 54 | 22 | |
| Constipation | | | 0.69 |
| Yes | 16 (31.4) | 10 (35.7) | |
| No | 35 (68.6) | 18 (64.3) | |
| Missing | 54 | 22 | |
| Education, health or care plan | | | 0.64 |
| Yes | 40 (38.1) | 21 (42.0) | |
| No | 65 (61.9) | 29 (58.0) | |

Notes

Total number of participants was N = 155. Categorical variables are summarised using frequencies and percentages while continuous variables using means and SDs. p-values are from t-tests, chi-squared tests and Fisher's exact tests as appropriate.

TABLE 24 Baseline characteristics for parents by adherence

| | Adherence | | |
|------------------|-----------------|-----------------|-----------|
| | No (n = 105) | Yes (n = 50) | |
| | Mean (SD) | Mean (SD) | p-value |
| Age (years) | | | 0.66 |
| | 33.9 (6.7) | 34.4 (6.4) | |
| | n (%) | n (%) | p-value |
| Ethnicity | | | 0.74 |
| White | 63 (60.0) | 32 (64.0) | |
| Mixed | 3 (2.9) | 3 (6.0) | |
| Asian | 12 (11.4) | 5 (10.0) | |
| Black | 22 (21.0) | 7 (14.0) | |
| Other | 5 (4.8) | 3 (6.0) | |
| Living situation | | | 0.04 |
| Owned property | 14 (13.3) | 15 (30.0) | |
| Rented property | 89 (84.8) | 34 (68.0) | |
| | | | continued |

TABLE 24 Baseline characteristics for parents by adherence (continued)

| | Adherence | | |
|---|-----------------|-----------------|---------|
| | No (n = 105) | Yes (n = 50) | |
| | Mean (SD) | Mean (SD) | p-value |
| Other | 2 (1.9) | 1 (2.0) | |
| Employment status | | | 0.32 |
| Unemployed | 8 (7.6) | 3 (6.0) | |
| Part-time paid employment - < 30 hours/week | 32 (30.5) | 15 (30.0) | |
| Full-time paid employment | 10 (9.5) | 1 (2.0) | |
| In education | 4 (3.8) | O (O) | |
| Looking after home and family | 48 (45.7) | 29 (58.0) | |
| Other | 3 (2.9) | 2 (4.0) | |
| Relationship status | | | 0.01 |
| Single | 43 (41.0) | 9 (18.0) | |
| Married | 34 (32.4) | 26 (52.0) | |
| Separated | 6 (5.7) | O (O) | |
| Divorced | 3 (2.9) | 2 (4.0) | |
| Cohabitating | 19 (18.1) | 13 (26.0) | |
| Main income (can choose one or more) | | | |
| Salary/wage | 56 (53.3) | 26 (52.0) | 0.88 |
| Family support | 14 (13.3) | 11 (22.0) | 0.17 |
| State benefit | 98 (93.3) | 41 (82.0) | 0.03 |
| Other | 5 (4.8) | O (O) | 0.18 |
| Benefit (can choose one or more) | | | |
| Income support | 30 (30.9) | 10 (24.4) | 0.44 |
| Housing benefit | 50 (51.0) | 18 (43.9) | 0.44 |
| Job seeker allowance | 2 (2.1) | 1 (2.4) | 1.00 |
| Child benefit | 82 (83.7) | 33 (80.5) | 0.65 |
| Other | 79 (81.4) | 36 (87.8) | 0.36 |
| Mental health problems | | | 0.39 |
| Yes | 30 (28.6) | 11 (22.0) | |
| No | 75 (71.4) | 39 (78.0) | |
| Alcohol or drug abuse | | | 0.55 |
| Yes | 3 (2.9) | O (O) | |
| No | 102 (97.1) | 50 (100) | |

TABLE 24 Baseline characteristics for parents by adherence (continued)

| | Adherence | | |
|-----------------|-----------------|-----------------|---------|
| | No (n = 105) | Yes (n = 50) | |
| | Mean (SD) | Mean (SD) | p-value |
| Family violence | | | 0.71 |
| Yes | 8 (7.6) | 3 (6.0) | |
| No | 97 (92.4) | 47 (94.0) | |

Notes

Total number of participants was N = 155. Categorical variables are summarised using frequencies and percentages while continuous variables using means and SDs. p-values are from t-tests, chi-squared tests and Fisher's exact tests as appropriate.

TABLE 25 Per-protocol analysis results showing the estimate of the effect of intervention for CBCL total scores at 12 months

| CBCL (12 months) | Difference | 95% CI | p-value |
|------------------|------------|-------------------|---------|
| SSTP vs. TAU | -10.77 | (-19.12 to -2.42) | 0.014 |

Notes

Number of participants: N (Total) = 129; n (TAU) = 82; n (SSTP) = 47; estimates of intervention effect were adjusted for centre, baseline values of CBCL total scores and participant-level of intellectual disability.

maintains randomisation balance by comparing SSTP compliers with TAU participants who would have complied if randomised to SSTP. The effect of the SSTP intervention on CBCL total score at 12 months was estimated as -11.53 (95% CI -26.97 to 3.91). The treatment effect is similar to that from the per-protocol analysis, and the p-value tends to be similar to that from the primary (ITT) analysis. CACE analysis results are presented in *Table 26*.

Imputing Child Behaviour Checklist total score at baseline, 4 and 12 months

Fifty out of 261 participants were missing in the ITT analysis. Therefore, we imputed the primary outcome data using multiple imputation techniques based on chained equations. Specifically, we imputed the total score of the CBCL by two arms using information from the baseline (child age, child sex and baseline CBCL), 4- and 12-month CBCL total scores and other variables (site and level-LD). A total of 19 imputed data sets were created, as there are 19% missing values in the CBCL total at 12 months. Estimates from imputed data sets were combined using Rubin's rule. The effect of the SSTP intervention on CBCL total score at 12 months was estimated as -4.85 (95% CI -10.24 to 0.54). The results of this analysis are presented in *Table 27*. The treatment effect is slightly larger than that of the primary analysis, and the *p*-value indicates that there is weak statistical evidence to suggest a difference in the CBCL total score at 12 months, between the TAU and SSTP groups.

Group size

Subgroup analysis based on group size

We also considered whether the intervention effect depends on the size of the session groups. Separate analyses were conducted for: (1) the overall group size; (2) the average group size in sessions attended. We note that these analyses feature post-randomisation variables (session size) and that groups are not balanced by randomisation. Hence these analyses should be regarded as exploratory.

TABLE 26 Complier-average causal effect analysis estimation of the effect of intervention for CBCL total scores at 12 months

| CBCL (12 months) | Difference | 95% CI | p-value |
|------------------|------------|------------------|---------|
| SSTP vs. TAU | -11.53 | (-26.97 to 3.91) | 0.143 |

Notes

Number of participants: N (Total) = 211; estimates of intervention effect were adjusted for centre, baseline values of CBCL total scores and indicator of participant-level of intellectual disability.

TABLE 27 Estimate of the intervention effect for CBCL total scores at 12 months

| CBCL (12 months) | Difference | 95% CI | p-value |
|------------------|------------|------------------|---------|
| SSTP vs. TAU | -4.85 | (-10.24 to 0.54) | 0.078 |

Note

Total number of participants was N = 261.

The overall group sizes

The participants were assigned into the following four groups:

- 0 = TAU
- 1 = SSTP (not assigned to SSTP group)
- 2 = SSTP (assigned to SSTP group with at most five people)
- 3 = SSTP (assigned to SSTP group with more than five people).

The same linear mixed-effects model was fitted with CBCL total score at 12 months as the outcome variable. The estimates of the effect of the three intervention groups on CBCL total score at 12 months are given in *Table 28*.

This exploratory analysis suggests that children allocated to smaller groups saw bigger reductions in CBCL scores (compared to TAU).

The average group size in sessions attended

The participants were again assigned into the following four groups:

- 0 = TAU
- 1 = SSTP (no group sessions)
- 2 = SSTP (average size 1–3)
- 3 = SSTP (average size > 3).

TABLE 28 Estimate of intervention effect for CBCL total score at 12 months

| CBCL (12 months) | N | Difference | 95% CI | p-value |
|------------------|----|------------|-------------------|---------|
| 1: SSTP vs. TAU | 20 | -0.80 | (-11.67 to 10.08) | 0.885 |
| 2: SSTP vs. TAU | 47 | -8.26 | (-16.20 to -0.33) | 0.041 |
| 3: SSTP vs. TAU | 62 | -2.08 | (-10.11 to 5.96) | 0.595 |

Note

Total number of participants was N = 211.

A linear mixed-effects model was fitted with CBCL total score at 12 months as the outcome variable. The estimates of the effect of the three intervention groups on CBCL total score at 12 months are given in *Table 29*.

TABLE 29 Estimate of the intervention effect for CBCL total score at 12 months

| CBCL (12 months) | N | Difference | 95% CI | p-value |
|------------------|----|------------|-------------------|---------|
| 1: SSTP vs. TAU | 48 | -0.93 | (-8.40 to 6.54) | 0.806 |
| 2: SSTP vs. TAU | 41 | -10.08 | (-18.04 to -2.12) | 0.014 |
| 3: SSTP vs. TAU | 40 | -1.79 | (-10.46 to 6.88) | 0.676 |
| Nete | ' | · | | |

Note

Total number of participants was N = 211.

This exploratory analysis again suggests that parents of children allocated to smaller session groups saw bigger reductions in CBCL scores (compared to TAU).

Unblinding

There were 47 reported unblinding events. Most of the unblindings occurred in the process of scheduling assessments or during a follow-up visit. When unblinding occurred, another researcher from the same or different site completed the subsequent follow-up assessment when possible. Researchers obtained letters of access for other sites and were able to complete follow-ups for other researchers when needed. If researchers were unblinded during the 12-month follow-up, no further action was taken.

Coronavirus disease 2019 considerations

Baseline demographic characteristics before and after 16 March 2020

To study the effect of the COVID-19 pandemic on this trial, the baseline characteristics of children and parents were summarised in *Tables* 30 and 31 by allocation arm, before and after 16 March 2020.

Adherence to the programme and attrition

The adherence to the programme and attrition are also summarised before and after 16 March 2020 in *Table 32*.

Subgroup analysis based on the coronavirus disease 2019 impact

We performed a subgroup analysis to investigate whether the intervention effect differed depending on whether recruitment was before or after 16 March 2020, using the primary mixed model with an interaction term. In this model, the mean difference of the effect of the SSTP intervention on CBCL total score at 12 months between those participants who were recruited before 16 March 2020 and those after 16 March 2020 were estimated as -7.12 and 7.61, respectively. The interaction p-value of 0.046 suggests the effect of SSTP was significantly different pre-pandemic compared to during the pandemic. In addition, the point estimates suggest the direction of effect may have reversed after the start of the pandemic, though the confidence interval for the 'during' estimate is wide due to small patient numbers. See *Table 33* for further details.

TABLE 30 Baseline characteristics of children by allocation arm before and after 16 March 2020

| | Before 16 March 2020 | After 16 March 2020 | | p-value | |
|------------------------|----------------------------|----------------------------|-------------------------|----------------------------|------------------------|
| | TAU (n = 87) | SSTP (n = 123) | TAU (n = 19) | SSTP (n = 32) | Defens |
| | Mean (SD), median (IQR) | Mean (SD), median (IQR) | Mean (SD), median (IQR) | Mean (SD), median (IQR) | Before vs. After |
| Age (years) | | | | | 0.87 |
| | 3.7 (0.9) | 3.7 (1.1) | 3.8 (1.0) | 3.8 (0.9) | |
| | 3.9 (3.1-4.3) | 3.9 (3.2-4.5) | 3.8 (3.3-4.4) | 4.0 (3.1-4.3) | |
| Missing | 0 | 1 | | | |
| | n (%) | n (%) | n (%) | n (%) | |
| Sex | | | | | 0.27 |
| Female | 21 (24.1) | 29 (23.6) | 11 (57.9) | 24 (75.0) | |
| Male | 66 (75.9) | 94 (76.4) | 8 (42.1) | 8 (25.0) | |
| Ethnicity | | | | | 0.27 |
| White | 51 (58.6) | 76 (61.8) | 11 (57.9) | 11 (34.4) | |
| Mixed | 8 (9.2) | 14 (11.4) | 2 (10.5) | 5 (15.6) | |
| Asian | 11 (12.6) | 10 (8.1) | O (O) | 7 (21.9) | |
| Black | 12 (13.8) | 18 (14.6) | 4 (21.1) | 7 (21.9) | |
| Other | 5 (5.7) | 5 (4.1) | 2 (10.5) | 2 (6.3) | |
| Severity of intellectu | ıal disability | | | | 0.52 |
| Moderate | 82 (94.3) | 120 (97.6) | 19 (100) | 31 (96.9) | |
| Severe | 5 (5.7) | 3 (2.4) | 0 (0) | 1 (3.1) | |
| Site | | | | | < 0.01 |
| Site 1 | 25 (28.7) | 39 (31.7) | O (O) | O (O) | |
| Site 2 | 17 (19.5) | 21 (17.1) | 5 (26.3) | 13 (40.6) | |
| Site 3 | 24 (27.6) | 32 (26.0) | 7 (36.8) | 11 (34.4) | |
| Site 4 | 21 (24.1) | 31 (25.2) | 7 (36.8) | 8 (25.0) | |
| ASD | | | | | 0.66 |
| Yes | 55 (63.2) | 74 (60.2) | 13 (68.4) | 16 (51.6) | |
| No | 32 (36.8) | 49 (39.8) | 6 (31.6) | 15 (48.4) | |
| Missing | 0 | 0 | 0 | 1 | |
| Physical health | | | | | 0.67 |
| Yes | 49 (56.3) | 65 (52.8) | 12 (63.2) | 14 (43.8) | |
| No | 38 (43.7) | 58 (47.2) | 7 (36.8) | 18 (56.3) | |
| Mobility difficulties | | | | | 0.88 |
| Yes | 16 (32.7) | 26 (40.0) | 5 (41.7) | 5 (35.7) | |
| No | 33 (67.3) | 39 (60.0) | 7 (58.3) | 9 (64.3) | |

TABLE 30 Baseline characteristics of children by allocation arm before and after 16 March 2020 (continued)

| | Before 16 March 2020 | After 16 March 2020 | ס | p-value | |
|------------------------|----------------------------|----------------------------|----------------------------|----------------------------|--------------|
| | TAU (n = 87) | SSTP (n = 123) | TAU (n = 19) | SSTP (n = 32) | Before |
| | Mean (SD), median (IQR) | Mean (SD), median (IQR) | Mean (SD), median (IQR) | Mean (SD), median (IQR) | vs. After |
| Missing | 38 | 58 | 7 | 18 | |
| Sensory impairments | | | | | < 0.01 |
| Yes | 23 (46.9) | 30 (46.2) | 9 (75.0) | 11 (78.6) | |
| No | 26 (53.1) | 35 (53.8) | 3 (25.0) | 3 (21.4) | |
| Missing | 38 | 58 | 7 | 18 | |
| Epilepsy | | | | | 0.40 |
| Yes | 5 (10.2) | 5 (7.7) | 1 (8.3) | O (O) | |
| No | 44 (89.8) | 60 (92.3) | 11 (91.7) | 14 (100) | |
| Missing | 38 | 58 | 7 | 18 | |
| Constipation | | | | | 0.39 |
| Yes | 9 (18.4) | 21 (32.3) | 4 (33.3) | 5 (35.7) | |
| No | 40 (81.6) | 44 (67.7) | 8 (66.7) | 9 (64.3) | |
| Missing | 38 | 58 | 7 | 18 | |
| Education, health or | care plan | | | | 0.51 |
| Yes | 30 (34.5) | 46 (37.4) | 6 (31.6) | 15 (46.9) | |
| No | 57 (65.5) | 77 (62.6) | 13 (68.4) | 17 (53.1) | |

Notes

Total number of participants was N = 261; Categorical variables are summarised using frequencies (N) and percentages (N) while continuous variables using means, SDs, medians and IQR. p-values are from t-tests, chi-squared tests and Fisher's exact tests as appropriate.

 TABLE 31
 Baseline characteristics of parents by allocation arm before and after 16 March 2020

| | Before 16 March 2020 | | After 16 March 2020 | | p-value | |
|-------------|----------------------|-------------------|---------------------|------------------|------------|--|
| | TAU (n = 87) | SSTP (n = 123) | TAU (n = 19) | SSTP (n = 32) | Before vs. | |
| | Mean (SD) | Mean (SD) | Mean (SD) | Mean (SD) | After | |
| Age (years) | | | | | 0.23 | |
| | 34.6 (6.4) | 33.8 (6.4) | 35.7 (5.7) | 34.9 (7.3) | | |
| | 34 (30-39) | 33 (29-38) | 35 (32-37) | 33.5 (29-41) | | |
| | n (%) | n (%) | n (%) | n (%) | | |
| Ethnicity | | | | | 0.59 | |
| White | 52 (59.8) | 82 (66.7) | 14 (73.7) | 13 (40.6) | | |
| | | | | | continued | |

 TABLE 31 Baseline characteristics of parents by allocation arm before and after 16 March 2020 (continued)

| | Before 16 Marc | :h 2020 | After 16 Mai | rch 2020 | p-value |
|---|-----------------|-------------------|-----------------|------------------|------------|
| | TAU (n = 87) | SSTP (n = 123) | TAU (n = 19) | SSTP (n = 32) | Before vs. |
| | Mean (SD) | Mean (SD) | Mean (SD) | Mean (SD) | After |
| Mixed | 3 (3.4) | 4 (3.3) | 0 (0) | 2 (6.3) | |
| Asian | 12 (13.8) | 10 (8.1) | 0 (0) | 7 (21.9) | |
| Black | 15 (17.2) | 22 (17.9) | 3 (15.8) | 7 (21.9) | |
| Other | 5 (5.7) | 5 (4.1) | 2 (10.5) | 3 (9.4) | |
| Living situation | | | | | 0.65 |
| Owned property | 26 (29.9) | 25 (20.3) | 5 (26.3) | 4 (12.5) | |
| Rented property | 58 (66.7) | 96 (78.0) | 13 (68.4) | 27 (84.4) | |
| Other | 3 (3.4) | 2 (1.6) | 1 (5.3) | 1 (3.1) | |
| Employment status | | | | | 0.10 |
| Unemployed | 3 (3.4) | 8 (6.5) | 2 (10.5) | 3 (9.4) | |
| Part-time paid employment - < 30 hours/week | 24 (27.6) | 39 (31.7) | 7 (36.8) | 8 (25.0) | |
| Full-time paid employment | 12 (13.8) | 4 (3.3) | 2 (10.5) | 7 (21.9) | |
| In education | 1 (1.1) | 4 (3.3) | 0 (0) | 0 (0) | |
| Looking after home and family | 45 (51.7) | 64 (52.0) | 8 (42.1) | 13 (40.6) | |
| Other | 2 (2.3) | 4 (3.3) | 0 (0) | 1 (3.1) | |
| Relationship status | | | | | 0.36 |
| Single | 21 (24.1) | 42 (34.1) | 4 (21.1) | 10 (31.3) | |
| Married | 41 (47.1) | 42 (34.1) | 10 (52.6) | 18 (56.3) | |
| Separated | 3 (3.4) | 6 (4.9) | 1 (5.3) | 0 (0) | |
| Divorced | 3 (3.4) | 5 (4.1) | 1 (5.3) | 0 (0) | |
| Cohabitating | 19 (21.8) | 28 (22.8) | 3 (15.8) | 4 (12.5) | |
| Main income (can choose one or more) | | | | | |
| Salary/wage | 46 (52.9) | 62 (50.4) | 12 (63.2) | 20 (62.5) | 0.19 |
| Family support | 10 (11.5) | 22 (17.9) | 1 (5.3) | 3 (9.4) | 0.16 |
| State benefit | 73 (83.9) | 113 (91.9) | 18 (94.7) | 26 (81.3) | 0.68 |
| Other | 3 (3.4) | 5 (4.1) | 1 (5.3) | 0 (0) | 0.50 |
| Benefit (can choose one or more) | | | | | |
| Income support | 22 (30.1) | 35 (31.3) | 2 (11.1) | 5 (19.2) | 0.04 |
| Housing benefit | 32 (43.8) | 58 (51.3) | 4 (22.2) | 10 (38.5) | 0.04 |
| Job seeker allowance | 1 (1.4) | 2 (1.8) | 0 (0) | 1 (3.8) | 0.78 |
| Child benefit | 55 (75.3) | 95 (84.1) | 12 (66.7) | 20 (76.9) | 0.16 |
| Other | 62 (84.9) | 95 (84.8) | 16 (88.9) | 20 (76.9) | 0.66 |

TABLE 31 Baseline characteristics of parents by allocation arm before and after 16 March 2020 (continued)

| | Before 16 March 2020 | | After 16 Mai | rch 2020 | p-value |
|------------------------|----------------------|-------------------|-----------------|------------------|------------|
| | TAU (n = 87) | SSTP (n = 123) | TAU (n = 19) | SSTP (n = 32) | Before vs. |
| | Mean (SD) | Mean (SD) | Mean (SD) | Mean (SD) | After |
| Mental health problems | | | | | 0.39 |
| Yes | 28 (32.2) | 33 (26.8) | 4 (21.1) | 8 (25.0) | |
| No | 59 (67.8) | 90 (73.2) | 15 (78.9) | 24 (75.0) | |
| Alcohol or drug abuse | | | | | 0.39 |
| Yes | O (O) | 3 (2.4) | 0 (0) | 0 (0) | |
| No | 87 (100) | 120 (97.6) | 19 (100) | 32 (100) | |
| Family violence | | | | | 0.18 |
| Yes | 6 (6.9) | 7 (5.7) | 1 (5.3) | 4 (12.5) | |
| No | 81 (93.1) | 116 (94.3) | 18 (94.7) | 28 (87.5) | |

Notes

Total number of participants was N = 261; Categorical variables are summarised using frequencies (N) and percentages (N) while continuous variables using means, SDs, medians and IQR. P-values are from t-tests, chi-squared tests and Fisher's exact tests as appropriate.

TABLE 32 Summary of the number of participants that adheres to the programme and attrition before and after the COVID-19 pandemic

| | Before 16 March | Before 16 March 2020 | |)20 |
|-------------------------|---------------------|-----------------------|---------------------|----------------------|
| | TAU (n = 87) (%) | SSTP (n = 123) (%) | TAU (n = 19) (%) | SSTP (n = 32) (%) |
| Adherence | N/A | 40 (33) | N/A | 10 (31) |
| Missing primary outcome | 20 (23) | 21 (17) | 4 (21) | 5 (16) |

TABLE 33 Estimation of the effect of intervention before and after COVID-19, for CBCL total scores at 12 months

| CBCL (12 months) | Period | Difference | 95% CI |
|--|--------------|------------|-------------------|
| SSTP vs. TAU | Before | -7.12 | (-13.44 to -0.81) |
| | During | 7.61 | (-5.43 to 20.64) |
| Note Total number of participants | was N = 211. | | |

Serious adverse event reporting

Twenty SAEs were reported in total, with 12 in the SSTP arm and 8 in the TAU arm. Thirteen children were reported to have SAE incidents, with five from SSTP and eight from TAU; seven parents from the SSTP group reported SAEs. In the intervention arm, four children were admitted to hospital for illnesses such as tonsillitis and breathing problems. Two parents were also admitted to the hospital during the

study for burns and other reasons. There was also one reported case of domestic abuse, two cases of child removal from the parent's care and two cases of significant parent distress. One further parent reported persistent and significant disability. In the TAU arm, seven children were admitted to the hospital due to illnesses, such as ear or chest infections, or acute exacerbation of chronic conditions, including asthma. The final SAE was related to a child being removed from the parent's care. None of these adverse events was deemed to be related to the intervention. All of these events were not side effects or outcomes of participation in the intervention.

Six SAEs were reported after 16 March 2020, with two parents and one child from the SSTP arm, and two children from the TAU arm.

Cost-effectiveness

Cost of training and delivery of Stepping Stones Triple P

In total, 11 therapists across the four services received training in delivering SSTP. The cost of the training was £26 per participant (*Table 34*). Details of the activities carried out by therapists were estimated at an average cost of £270 (see *Report Supplementary Material 4*). Training and delivery of the SSTP were estimated at a total average cost of £296 per study participant.

Healthcare resource use costs

The participants accessed a wide range of health, education, social care and child-care services and attended a range of schools and child-care facilities (including nurseries, playgroups and childminders). Unit costs of health and social care and medication are presented in *Report Supplementary Material 4 Tables S2 and S3*. Descriptive statistics for resource use are reported in *Report Supplementary Material 4 Table S4*. Statistical tests were applied to cost differences. Health and social care and societal costs are reported in *Table 35*. Parental group costs were significantly higher for the SSTP arm (adjusted mean difference = £38.97, p = 0.013), whereas health visitor costs were significantly higher for the TAU arm (adjusted mean difference = £53.08, p = 0.001).

Quality-adjusted life-years

There were no significant differences between the SSTP and the TAU arms for QALYs (Table 36).

TABLE 34 Cost of training activities in the EPICC-ID trial

| Activity | Total cost |
|--|------------|
| 1. Leaflet (postage) | £1827 |
| 2. Workshops | |
| I. SSTP – 3 days | £2107 |
| II. Accreditation (30 minutes) | |
| III. SSTP trainer | |
| 3. Preparation for workshops (3 days × 0.5 hours) | £75 |
| Grand total | £4009 |
| Cost per participant (assuming 155 participants in intervention arm) | £26 |

TABLE 35 Health and social care costs of participants in the EPICC-ID trial

| | | SSTP | | | TAU | | | *** | | <u> </u> | , |
|--------------------------|------------|------|------|------|-----|------|------|-----------------------------|---------|--------------|---------------|
| | | u | Mean | SD | u | Mean | SD | Adjusted mean difference | p-value | lower limit) | (upper limit) |
| Hospital services costs | | | | | | | | | | | |
| Inpatient stays | Baseline | 155 | 584 | 5005 | 106 | 336 | 1763 | | | | |
| | 4 months | 137 | 118 | 709 | 92 | 195 | 266 | | | | |
| | 12 months | 129 | 29 | 232 | 83 | 669 | 4842 | | | | |
| | Total cost | 124 | 844 | 5808 | 79 | 1413 | 6637 | -903.45 | 0.057 | -1833.80 | 26.90 |
| Outpatient appointments | Baseline | 155 | 348 | 559 | 106 | 423 | 848 | | | | |
| | 4 months | 137 | 182 | 344 | 92 | 242 | 498 | | | | |
| | 12 months | 129 | 174 | 424 | 83 | 280 | 589 | | | | |
| | Total cost | 124 | 299 | 1018 | 79 | 966 | 1716 | -101.58 | 0.247 | -274.10 | 70.94 |
| Accident and emergency | Baseline | 155 | 72 | 168 | 106 | 117 | 292 | | | | |
| attendances | 4 months | 137 | 41 | 119 | 92 | 61 | 141 | | | | |
| | 12 months | 129 | 49 | 251 | 83 | 64 | 210 | | | | |
| | Total cost | 124 | 171 | 464 | 79 | 254 | 292 | 8.07 | 0.842 | -71.60 | 87.74 |
| Community services costs | | | | | | | | | | | |
| В | Baseline | 155 | 57 | 66 | 106 | 72 | 122 | | | | |
| | 4 months | 137 | 37 | 137 | 91 | 36 | 69 | | | | |
| | 12 months | 129 | 24 | 44 | 83 | 42 | 95 | | | | |
| | Total cost | 124 | 118 | 208 | 78 | 161 | 222 | -15.16 | 0.474 | -56.81 | 26.49 |
| | | | | | | | | | | | continued |

TABLE 35 Health and social care costs of participants in the EPICC-ID trialN (continued)

| | | SSTP | | | TAU | | | Adineted* mean | | 05% CI | 05% CI |
|--------------------------|------------|------|------|-----|-----|------|-----|----------------|---------|---------------|---------------|
| | ı | u | Mean | SD | u | Mean | SD | difference | p-value | (lower limit) | (upper limit) |
| Practice nurse | Baseline | 155 | 12 | 35 | 106 | 16 | 40 | | | | |
| | 4 months | 137 | 6 | 45 | 92 | 2 | 17 | | | | |
| | 12 months | 129 | 2 | 15 | 83 | 10 | 30 | | | | |
| | Total cost | 124 | 26 | 72 | 79 | 33 | 62 | -1.60 | 0.785 | -13.16 | 96.6 |
| Health visitor | Baseline | 155 | 72 | 160 | 106 | 9 | 117 | | | | |
| | 4 months | 137 | 24 | 92 | 92 | 46 | 107 | | | | |
| | 12 months | 129 | ∞ | 29 | 83 | 24 | 74 | | | | |
| | Total cost | 124 | 67 | 209 | 79 | 133 | 205 | -53.08 | 0.001 | -85.37 | -20.79 |
| Community paediatrician | Baseline | 155 | 250 | 350 | 106 | 227 | 285 | | | | |
| | 4 months | 137 | 108 | 192 | 91 | 119 | 238 | | | | |
| | 12 months | 129 | 94 | 185 | 83 | 147 | 309 | | | | |
| | Total cost | 124 | 480 | 559 | 78 | 909 | 545 | -72.84 | 0.139 | -169.54 | 23.85 |
| Social worker | Baseline | 155 | 49 | 197 | 106 | 36 | 131 | | | | |
| | 4 months | 137 | 42 | 284 | 92 | 43 | 221 | | | | |
| | 12 months | 129 | 85 | 517 | 83 | 24 | 82 | | | | |
| | Total cost | 124 | 175 | 819 | 79 | 109 | 322 | 88.87 | 0.352 | -99.15 | 276.89 |
| Educational psychologist | Baseline | 155 | 47 | 201 | 106 | 26 | 29 | | | | |
| | 4 months | 137 | 15 | 40 | 91 | 21 | 64 | | | | |
| | 12 months | 129 | 18 | 46 | 83 | 39 | 165 | | | | |
| | Total cost | 124 | 80 | 230 | 78 | 86 | 207 | -32.63 | 0.091 | -70.47 | 5.22 |

| | | SSTP | | | TAU | | | *************************************** | | |) () |
|--|------------|------|------|------|-----|------|------|---|---------|--------------|---------------|
| | | ِ ء | Mean | SD | u | Mean | SD | Adjusted mean difference | p-value | lower limit) | (upper limit) |
| Special educational need | Baseline | 155 | 38 | 105 | 106 | 33 | 86 | | | ı | |
| co-ordinator/early years co-ordinator | 4 months | 137 | 22 | 124 | 91 | 13 | 27 | | | | |
| | 12 months | 129 | 17 | 62 | 83 | 17 | 46 | | | | |
| | Total cost | 124 | 81 | 187 | 78 | 61 | 112 | 13.98 | 0.430 | -20.89 | 48.85 |
| Any parental group | Baseline | 155 | 34 | 91 | 106 | 16 | 29 | | | | |
| | 4 months | 137 | 51 | 88 | 92 | 13 | 90 | | | | |
| | 12 months | 128 | 17 | 51 | 83 | 13 | 99 | | | | |
| | Total cost | 123 | 100 | 129 | 79 | 47 | 120 | 38.97 | 0.013 | 8.48 | 69.47 |
| Play therapist | Baseline | 155 | 26 | 183 | 106 | 15 | 88 | | | | |
| | 4 months | 137 | œ | 48 | 92 | 13 | 29 | | | | |
| | 12 months | 129 | 1 | 7 | 83 | 13 | 73 | | | | |
| | Total cost | 124 | 33 | 197 | 79 | 43 | 163 | -22.20 | 0.087 | -47.65 | 3.25 |
| Art/music/drama | Baseline | 155 | 9 | 46 | 106 | 7 | 42 | | | | |
| tnerapist | 4 months | 137 | 7 | 15 | 92 | က | 17 | | | | |
| | 12 months | 129 | 2 | 13 | 83 | 9 | 43 | | | | |
| | Total cost | 124 | œ | 51 | 79 | 14 | 89 | -6.54 | 0.233 | -17.33 | 4.25 |
| Occupational therapist | Baseline | 155 | 175 | 484 | 106 | 189 | 623 | | | | |
| | 4 months | 137 | 79 | 305 | 92 | 133 | 512 | | | | |
| | 12 months | 129 | 195 | 299 | 83 | 289 | 787 | | | | |
| | Total cost | 124 | 450 | 1352 | 79 | 673 | 1637 | -88.81 | 0.436 | -313.21 | 135.58 |
| | | | | | | | | | | | continued |

TABLE 35 Health and social care costs of participants in the EPICC-ID trial (continued)

| | | SSTP | | | TAU | | | Adinsted* mean | | 95% CI | 95% CI |
|------------------------|------------|------|------|------|-----|------|------|----------------|---------|---------------|---------------|
| | | u | Mean | SD | u | Mean | SD | difference | p-value | (lower limit) | (upper limit) |
| Speech and language | Baseline | 155 | 407 | 729 | 106 | 459 | 924 | | | | |
| tnerapist | 4 months | 137 | 235 | 556 | 92 | 302 | 908 | | | | |
| | 12 months | 129 | 363 | 1203 | 83 | 429 | 874 | | | | |
| | Total cost | 124 | 1008 | 1889 | 79 | 1272 | 2250 | -50.78 | 0.812 | -471.72 | 370.16 |
| Physiotherapist | Baseline | 155 | 54 | 166 | 106 | 63 | 312 | | | | |
| | 4 months | 137 | 23 | 110 | 92 | 29 | 66 | | | | |
| | 12 months | 129 | 48 | 216 | 83 | 94 | 406 | | | | |
| | Total cost | 124 | 114 | 421 | 79 | 209 | 790 | -4.78 | 0.886 | -70.68 | 61.11 |
| Dietician/nutritionist | Baseline | 155 | 16 | 26 | 106 | 34 | 142 | | | | |
| | 4 months | 137 | 11 | 38 | 92 | 13 | 47 | | | | |
| | 12 months | 129 | 9 | 35 | 83 | 2 | 22 | | | | |
| | Total cost | 124 | 27 | 73 | 79 | 29 | 181 | 0.93 | 0.912 | -15.49 | 17.34 |
| Osteopath | Baseline | 155 | 0.3 | ო | 106 | 7 | 12 | | | | |
| | 4 months | 137 | 0.3 | ო | 92 | 0 | 0 | | | | |
| | 12 months | 129 | 0 | 0 | 83 | 0 | 4 | | | | |
| | Total cost | 124 | 0.3 | 4 | 79 | ო | 16 | 0.31 | 0.554 | -0.72 | 1.34 |
| Alternative therapies | Baseline | 154 | 9.0 | 7 | 104 | 23 | 168 | | | | |
| | 4 months | 134 | 9.0 | 4 | 88 | 119 | 1105 | | | | |
| | 12 months | 129 | 243 | 2679 | 80 | 2 | 40 | | | | |
| | Total cost | 121 | 254 | 2765 | 71 | 41 | 258 | 251.63 | 0.470 | -434.71 | 937.97 |

| | | SSTP | | | TAU | | | Adine+ed* meson | | I) %50 | 05% (7) |
|--|---------------------------|------------|--------------|--------------|-------------|------------|------------|-----------------|---------|---------------|---------------|
| | | u | Mean | SD | u | Mean | SD | difference | p-value | (lower limit) | (upper limit) |
| Equipment | Baseline | 155 | 113 | 674 | 106 | 70 | 268 | | | | |
| | 4 months | 137 | 100 | 999 | 92 | 36 | 206 | | | | |
| | 12 months | 129 | 33 | 173 | 83 | 34 | 129 | | | | |
| | Total cost | 124 | 284 | 1377 | 79 | 112 | 306 | 39.20 | 0.561 | -93.67 | 172.06 |
| Prescriptions | Baseline | 155 | 61 | 148 | 106 | 96 | 413 | | | | |
| | 4 months | 137 | 38 | 86 | 92 | 46 | 148 | | | | |
| | 12 months | 129 | 54 | 144 | 83 | 106 | 381 | | | | |
| | Total cost | 124 | 154 | 302 | 79 | 268 | 992 | -13.27 | 0.564 | -58.57 | 32.04 |
| Out-of-pocket expenditure | | | | | | | | | | | |
| Equipment | Baseline | 155 | 801 | 8032 | 106 | 106 | 232 | | | | |
| | 4 months | 137 | 99 | 286 | 92 | 53 | 140 | | | | |
| | 12 months | 129 | 792 | 5584 | 83 | 261 | 1646 | | | | |
| | Total cost | 124 | 1006 | 5712 | 79 | 415 | 1698 | 497.23 | 0.468 | -851.42 | 1845.88 |
| Supplements | Baseline | 155 | 17 | 30 | 106 | 16 | 33 | | | | |
| | 4 months | 137 | 11 | 26 | 92 | 13 | 64 | | | | |
| | 12 months | 129 | 17 | 36 | 83 | 10 | 28 | | | | |
| | Total cost | 124 | 48 | 63 | 79 | 41 | 66 | 1.28 | 0.878 | -15.15 | 17.71 |
| * Adjusted for baseline costs, site and level of intellectual disability; summary statistics presented as means and SDs. | site and level of intelle | ctual disa | bility; summ | ary statisti | cs presente | ed as mean | s and SDs. | | | | |

Copyright © 2024 Ondruskova et al. This work was produced by Ondruskova et al. under the terms of a commissioning contract issued by the Secretary of State for Health and Social Care. This is an Open Access publication distributed under the terms of the Creative Commons Attribution CC BY 4.0 licence, which permits unrestricted use, distribution, reproduction and adaptation in any medium and for any purpose provided that it is properly attributed. See: https://creativecommons.org/licenses/by/4.0/. For attribution the title, original author(s), the publication source – NIHR Journals Library, and the DOI of the publication must be cited.

TABLE 36 Utilities and QALYs

| | | SSTP | | | TAU | | | *************************************** | | 0.5% | 0E% CI |
|--------|-----------|------|-------|-------|-----|-------|-------|---|----------|---------------|---------------|
| | | u | Mean | SD | u | Mean | SD | mean difference | p- value | (lower limit) | (upper limit) |
| Child | | | | | | | | | | | |
| | Baseline | 140 | 0.637 | 0.145 | 86 | 0.615 | 0.157 | | | | |
| | 4 months | 119 | 0.643 | 0.174 | 80 | 0.626 | 0.154 | | | | |
| | 12 months | 109 | 0.641 | 0.155 | 70 | 0.613 | 0.152 | | | | |
| | QALYs | 88 | 0.653 | 0.138 | 59 | 0.609 | 0.140 | -0.002 | 0.930 | -0.038 | 0.035 |
| Parent | | | | | | | | | | | |
| | Baseline | 152 | 0.799 | 0.189 | 106 | 0.799 | 0.211 | | | | |
| | 4 months | 130 | 0.810 | 0.216 | 98 | 0.811 | 0.180 | | | | |
| | 12 months | 116 | 0.827 | 0.203 | 75 | 0.826 | 0.194 | | | | |
| | QALYs | 108 | 0.820 | 0.171 | 29 | 0.823 | 0.148 | 0.007 | 0.718 | -0.032 | 0.046 |

* Adjusted for baseline costs, site and level of intellectual disability; summary statistics presented as means and SDs.

Overall economic evaluation

DOI: 10.3310/JKTY6144

All economic analyses were carried out on an ITT basis using an analysis plan finalised prior to data analysis. Assuming the data are missing at random, multiple imputation by chained equations (MICE) was used to impute missing costs and utilities at 4 and 12 months. Thirty-five per cent of participants had missing data for at least one follow-up point, and hence 35 imputed data sets were created. Seemingly unrelated regression was used to account for the correlation between costs and outcomes, with adjustment for baseline costs, utilities, CBCL, site and level of intellectual disability. The results for total costs and QALYs are based on imputed data for calculating CEACs using bootstrapping and MICE for 100 draws of each of the 35 imputed data sets for 3500 replications in total.

The primary economic evaluation was a within-trial cost-effectiveness analysis at 12 months, covering 10 months of cost data, from a health and social care cost perspective with QALYs derived from health utility scores, obtained from the PedsQL™ GCS and mapped EQ-5D-Y utility scores algorithm to provide an empirical basis for estimating health utilities. Using imputed, bootstrapped, adjusted data, SSTP dominates TAU, with a mean cost saving of −£1057.88 per participant (95%CI −£3218.6 to −£46.67) and a mean QALY difference of 0.005 (95% CI −0.023 to 0.051). The CEP and CEAC are reported in Figures 3 and 4, respectively. There is an 89% probability that SSTP is cost-effective compared to TAU at a WTP for a QALY gained of £20,000 and £30,000. There is a 90% probability that SSTP is cost-effective compared to TAU at a WTP for a QALY gained of £13,000.

Secondary analyses

Societal costs include private service use and out-of-pocket expenses. We conducted cost-effectiveness analyses from the societal perspective with QALYs derived for children and parents/caregivers.

Analyses conducted with QALYs derived for children show that there is a mean cost difference of -£511.01 per participant (95% CI -£2378.17 to £1175.53) and a mean QALY difference of 0.006 (95% CI -0.023 to 0.050) between study arms. There is 70% probability that SSTP is cost-effective compared

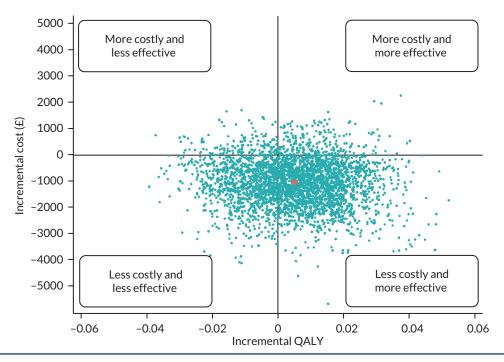


FIGURE 3 Cost-effectiveness plane of SSTP compared to TAU from a health and social care cost perspective at 12 months, covering 10 months cost data.

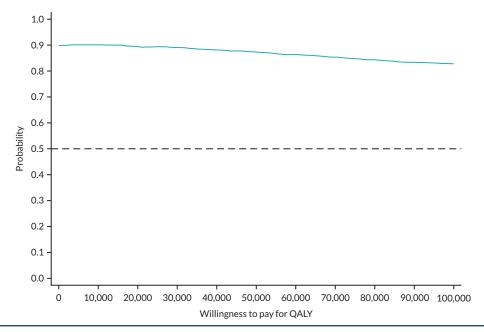


FIGURE 4 Cost-effectiveness acceptability curve of SSTP compared to TAU from a health and social care cost perspective at 12 months, covering 10 months of costs (results based on 3500 bootstraps of imputed data).

to TAU at a WTP for a QALY gained of £20,000 and 71% probability at a WTP for a QALY gained of £30,000. There is 69% probability that SSTP is cost-effective compared to TAU at a WTP for a QALY gained of £13,000 (*Figure 5*).

Analyses conducted with QALYs derived for parents/caregivers show that there is a mean cost difference of -£984.87 per participant (95% CI -£2378.17 to £1175.53) and a mean QALY difference of 0.002 (95% CI -0.031 to 0.044) between the study arms. There is 78% probability that SSTP is cost-effective compared to TAU at a WTP for a QALY gained of £20,000, £30,000 and £13,000 (Figure 6).

Sensitivity analyses

We projected costs using linear regression from 4- and 12-month follow-ups to estimate the 12-month health and social care data to calculate cost-effectiveness from 200 participants with complete primary outcome and cost data. The mean cost difference for the imputed, bootstrapped, adjusted data was

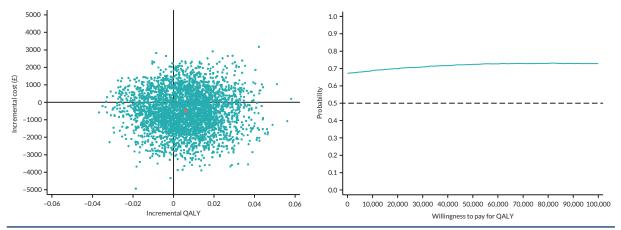


FIGURE 5 Cost-effectiveness plane and CEACs of SSTP compared to TAU from a societal cost perspective with QALYs derived for children at 12 months, covering 10 months of costs.

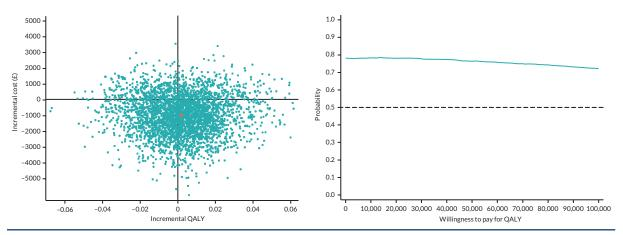


FIGURE 6 Cost-effectiveness plane and CEACs of SSTP compared to TAU from a societal cost perspective with QALYs derived for parents at 12 months, covering 10 months of costs.

-£1133.79 per participant (95% CI -£3226.21 to -£78.51). The mean QALY difference was 0.004 (95% CI -0.023 to 0.050). There is an 88% probability that SSTP is cost-effective compared to TAU at a WTP for a QALY gained of £20,000, £30,000 and £13,000 (Figure 7).

We tested the impact of varying training costs (particularly because of larger participant numbers per staff member trained) on the mean incremental cost per QALY gained. If all participants in the trial would have received the intervention, the cost of the training would have been reduced to £15 per participant. The mean cost difference for the imputed, bootstrapped, adjusted data was -£1068.88 per participant (95% CI -£3229.60 to -£57.67). The mean QALY difference was 0.005 (95% CI -0.023 to 0.050). There is an 89% probability that SSTP is cost-effective compared to TAU at a WTP for a QALY gained of £20,000 and £30,000 and a 90% probability at a WTP for a QALY gained of £13,000 (Figure 8).

We conducted a sensitivity analysis using imputed, bootstrapped, adjusted data including therapist clustering in the intervention arm as a random effect. This model also adjusted for baseline CBCL score and randomisation stratification factors (centre, level of intellectual disability) using fixed effects. The mean t difference in cost is -£1158.85 per participant (95% CI -£1896.46 to -£421.24) and the mean QALY difference is 0.007 (95% CI -0.008 to 0.021).

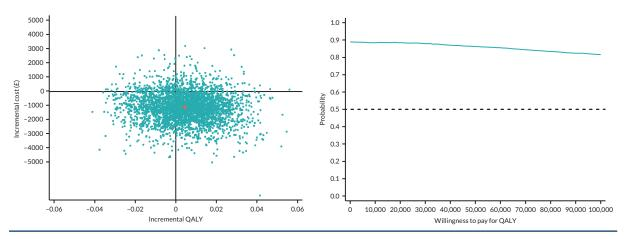


FIGURE 7 Cost-effectiveness plane and CEACs of SSTP compared to TAU from a health and social care cost perspective with projected costs to cover 12 months.

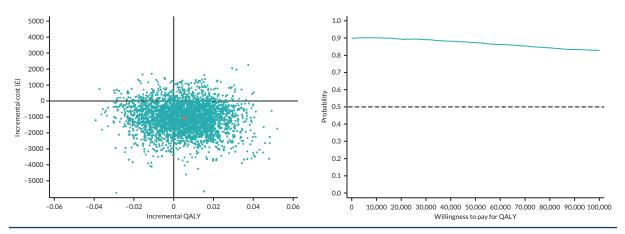


FIGURE 8 Cost-effectiveness plane and CEACs of SSTP compared to TAU from a health and social care cost perspective with reduced cost of intervention.

Coronavirus disease 2019 pandemic considerations

We performed a subgroup analysis to investigate whether the effect of intervention on participants' HRQoL differs depending on whether recruitment was before or after 16 March 2020 (start of lockdown), using the multilevel (mixed) model. The mean difference in the effect of the SSTP intervention on HRQoL in participants recruited before and after lockdown was estimated as 0.055 and -0.042, respectively, with a *p*-value of 0.119 which suggests that there is no interaction between the COVID-19 pandemic and the effect of the intervention on HRQoL (*Table 37*).

Commentary

At 12 months, covering 10 months of costs, the intervention dominated TAU in that it cost £1058 less than TAU from a health and social care cost perspective with a positive mean point estimate for QALYs, although there was no significant QALY difference between trial arms. There is a high probability that SSTP is cost-effective compared to TAU for a range of WTP values for a QALY gained. The cost of training to deliver the SSTP intervention is relatively low for a psychological intervention at £26 per participant; this is also accompanied by a slight increase in QALYs, in the intervention arm compared with TAU, although not statistically significant. Nevertheless, this finding should be considered with caution as QALYs are a secondary trial outcome and PedsQL™ GCS and the mapped EQ-5D-Y utility scores algorithm were used to calculate QALYs. We were unable to include a generic outcome measure as there is no valid, preference-based measure for health state valuation in children under the age of 5 or children with intellectual disabilities.

In terms of service use, there were a few differences observed between the two arms. Parental group costs were significantly higher for the SSTP arm (adjusted mean difference = £38.97, p = 0.013), whereas health visitor costs were significantly higher for the TAU arm (adjusted mean difference = £53.08,

TABLE 37 The estimation of the intervention effect on HRQoL before and after the COVID-19 pandemic

| Health utilities (12 months) | Period | Difference | 95% CI |
|---------------------------------|--------|------------|-------------------|
| SSTP vs. TAU | Before | 0.055 | (-0.027 to 0.137) |
| | After | -0.042 | (-0.173 to 0.088) |

p = 0.001). There was a statistically significant difference in total cost when analyses were conducted from the health and social care cost perspective. However, the results should be interpreted cautiously. Confidence intervals were wide due to substantial variation in several community services. The societal perspective only includes private service use and out-of-pocket expenses. Information on informal care and productivity losses however were not collected as part of the trial and hence the true wider societal cost will have been higher, with potentially greater differences between the two groups. Any future health economic evaluations in this area should continue to measure the impact on parents/carers by collecting all relevant information that might affect parents/careers to ensure a robust analysis.

In conclusion, the addition of the SSTP intervention to TAU for children aged between 3 and 5 years with intellectual disabilities did generate statistically significant cost savings alongside a positive mean point estimate in HRQoL compared to TAU; however, the improvements in HRQoL (QALYs) were not statistically significant.

Chapter 5 Process evaluation

Introduction

DOI: 10.3310/JKTY6144

Stepping Stones Triple P can be defined as a complex intervention, meaning it includes a number of interacting components.⁷³ It can be challenging to evaluate whether complex interventions work and whether they are effective in practice. Process evaluations can be used to provide information on how an intervention may be replicated and assess factors that influence study outcomes and trial effects.^{73,74} This can help to identify whether a lack of effect is linked to implementation shortcomings rather than the intervention itself and whether additional factors should be considered for the successful implementation of the intervention in the real world.

The process evaluation conducted in this trial was based on the revised Medical Research Council (MRC) guidance.⁷⁴ The framework incorporates several key functions that are essential to a process evaluation, including exploring implementation, mechanisms of impact, context and outcomes. The framework also recommends the development of a logic model to map out assumptions about how an intervention may work and includes several components, including inputs, processes, outputs and outcomes.⁷⁵

To explore how the intervention was implemented, we will present an evaluation of delivery challenges, treatment fidelity, adaptations, dose and reach. Looking at how the intervention brings about change and the context was explored using qualitative interviews with 18 participants across both trial arms and interviews with service managers and therapists. The interviews with service managers (n = 3) were used to explore implementation challenges with SSTP delivery and therapist views on group participation, retention, programme delivery and perceived impact of the intervention were captured during a therapist interview and through reviewing minutes from supervision notes.

Logic model

The logic model presented here (*Figure 9*) was adapted for the trial from the original Triple P model. Inputs include appropriate therapist training and supervision, ensuring access to resources, and fidelity assessments to check the quality of implementation relevant to the UK (England) context. The process and outputs predominantly focus on the therapists delivering the intervention as intended and the participants implementing the skills they learn outside of sessions. Anticipated outcomes include a reduction in behaviours that challenge, improvements in parental well-being and a reduction in service use.

Implementation

Stepping Stones Triple P is a parenting intervention designed to support parents who have children with intellectual disabilities. Stepping Stones was adapted from the original Triple P programme for parents of typically developing children. It aims to help with parents' concerns about their child's behaviour and provide training for parenting skills to promote the child's prosocial behaviour.

In the EPICC-ID study, SSTP was delivered in sessions consisting of a small number of parents and one to two therapists. Group sizes ranged from 1 to 8 (mean = 3.64, SD = 1.66). Each intervention group lasted for 9 weeks, including six face-to-face group sessions and three individual phone consultations with the therapists. Session breaks were included if sessions coincided with a school holiday. A total

| Inputs | Process and o | utputs | Anticipated outcomes | |
|--|--|---|---|--|
| Training by experts in Triple P | Therapists received 3-day training in level 4 SSTP and accreditation workshop after | Stepping Stones Triple P is implemented by | Reduction of challenging behaviour | |
| Support from EPICC-ID Research team (phone | 6 weeks | parents | Improved quality of life (physical, emotional, social | |
| calls, site visits) | SSTP training provided to parents | Parents' tasks: Homework? | and school functioning) | |
| Supervision from a co- applicant trained in level 4 SSTP | 6 group Stepping Stones Triple P sessions and 3 individual Stepping Stones | Parents developed strategies in | Increased parental competence, knowledge, confidence in using positive parenting; | |
| Supervision offered to therapists by Triple P trainers | Triple P sessions | managing the child's behaviours, e.g. activity planning, | reduced coercive parenting | |
| Access to Triple P | Parents receive list of national and local resources and the Contact a Family guide to challenging | Parents developed an understanding of | Reduction of parenting stress | |
| Fidelity assessments to check the quality of | behaviour with tips and advice on social and health care supports | the underlying functions behind the challenging | Reduction of service use | |
| Clinical supervision by line managers according to clinical governance processes | Therapists' tasks: complete session checklists, intervention checklists, Parenting Scale and Parenting Tasks Checklist | Professional support from the therapists and social support from other parents in the group | Reduction of hospitalisation rates and mental health problems later in children' lives | |
| | Each therapist spends an average of 37 ½ hours for each family receiving therapy | | | |

FIGURE 9 Logic model adapted for the EPICC-ID trial.

of 25 groups were run across the four sites [Site 1 (N = 6); Site 2 (N = 4); Site 3 (N = 7); Site 4 (N = 7); combined group from all sites (N = 1)]. The first group session commenced on 9 November 2017 and the last group started on 15 January 2021, with the last session being held on 12 March 2021. Therapy sessions at the London sites included participants from both North and South London due to the close geographical proximity of the sites. Due to the COVID-19 pandemic, all therapy sessions were moved online after March 2020. Five groups (out of the total 25) were delivered remotely [Site 2 (N = 1), Site 3 (N = 2), Site 4 (N = 1), combined group from all sites (N = 1)].

Delivery challenges

To understand the challenges of implementation of the SSTP intervention in healthcare settings, we interviewed three service managers. They were interviewed remotely during the first 9 months of the study as part of the internal pilot. The interviews discussed the recruitment and training of the therapists, any issues with delivery, and how they felt about facilitating the adoption of the intervention into their services. All interviews were audio-recorded, transcribed verbatim and entered into the NVivo® (2020) (QSR International, Warrington, UK) software for further analysis. The transcripts were read and coded by the research assistant who identified all important information that came up during the interviews.

The service managers discussed the perceived interest in a group parenting programme like SSTP and expressed concerns about whether parents would be interested in SSTP, specifically since their services already offered a variety of therapies, including Early Bird or the My Child Programme.

I was slightly concerned that we already offer quite a lot of interventions for families that meet the criteria anyway. So, I wasn't sure about the difference between the intervention group and the control group. So that's basically what my feeling about it was first, but I thought that if we can enhance anything then we would want to.

Service Manager 1

Despite this, service managers said they felt SSTP would be a valuable addition to their service, especially as it addresses behaviours that challenge displayed by young children. However, they also expressed concerns about costs and funding.

I thought this was going to be very helpful for families particularly coming through our child development team, which is often children aged nought to five with very complex needs. Behaviour is a very big issue and one that comes up from parents quite a lot. So, the idea of doing this enhanced Triple P seems like a very good thing to be able to offer them.

Service Manager 3

I would like to mainstream it and when that funding is coming to an end, so we have been thinking about we might mainstream the skills, but as with everything I really would struggle to fund it.

Service Manager 1

Running the sessions smoothly required careful preparation, including finding the right venue with appropriate equipment and setting up the room before sessions. Service managers described difficulties with finding a venue with a good location, size, equipment and parking facilities.

And that's been tight in terms of getting rooms that are large enough to accommodate all of this that also provide the audio-visual facilities to play the videos, you know, which is what the therapy requires. So that's caused a lot of challenges. We've eventually found the space, but parking isn't great, and travelling is not great from here, you know, which is probably why we found the space. But no, eventually it worked out. But it has caused some challenges.

Service Manager 2

When providing SSTP in their service, managers emphasised the need to consider the timing of the sessions to ensure regular attendance by parents, who are often busy and cannot afford to spend long hours in group sessions.

My only concern would be that our experience of running groups and I think in particular with this research project is that it does take quite a lot of man hours to set up and run the groups. Also, some families that we work with really struggle to participate in the group setting so they would be my two caveats really ...

Service Manager 1

Service managers also described difficulties with finding therapists to be trained in delivering SSTP. For example, service providers had to externally recruit a therapist to deliver three groups due to the limited availability of therapists in London and due to another therapist taking unexpected sick leave.

We had quite a lot of difficulty recruiting because we did have some people in the borough who are already trained, which we hoped we would be able to link with, but we actually weren't able to do that because the service they were local authority employed and that service were not keen to give up their skills.

Service Manager 2

However, once recruited, service managers were happy with the skills and provision of the therapy.

The people that we did recruit, we were particular pleased that they both were embedded in our local specialist schools, so we thought would be a good link and also once they were trained that they maybe would be able to continue using those skills, so it's all skill development.

Service Manager 1

Fidelity

The fidelity of the intervention was reviewed by an independent reviewer with experience delivering SSTP. A fidelity form was adapted from the i-Basis Intervention Fidelity rating scale (first developed for use in the Preschool Autism Communication Trial study).⁷⁶ This form balances the contribution between session content and delivery style. The therapists completed checklists from SSTP providers and attendance worksheets for every session.

The fidelity form includes:

- general group procedures;
- interpersonal effectiveness;
- specific criteria for each session;
- deviations from the manual;
- video and sound.

Each section included items scored as '0' for No, '1' for Yes or N/A. These scores are summed to give a total fidelity score (max score = 10). A quality score is also given on a rating of 1–5 (poor–excellent). Sessions were video recorded and stored in the online platform, DSH.

Ten per cent of sessions were randomly selected from the total number of sessions, ensuring an even spread of site, group and session number. The selection was generated by the study statistician. This resulted in a total of 13 sessions being reviewed by an external reviewer (Maeve Darroux – SSTP deliverer at Brilliant Parents). Three out of the 10 sessions reviewed were delivered remotely. Fidelity scores ranged from 7 to 10 (M = 9.38, SD = 0.96). Eight sessions (62%) were scored as having the maximum score for fidelity. In terms of quality, two sessions were rated as 3 – adequate, with the remainder of the sessions being rated at 4 – good (N = 11).

Across the 13 sessions, therapists reported some deviations from the manual:

- 1. A practitioner referred to 'quiet time' being discussed before 'logical consequences' rather than after.
- 2. A practitioner demonstrated role play which the parent was not required to copy, but this was still described to be beneficial by the external reviewer.
- 3. Practitioner did not use a whiteboard or flip chart to support the strategies as recommended by Triple P. This occurred in three sessions, all at different sites. On one of the occasions, the whiteboard was not used because only one parent was present in the session.
- 4. Due to a small number of participants in one of the group sessions (N = 1), the therapist accommodated the attending parent's preference to have an individual phone call session instead of a face-to-face session.

Therapist training and Stepping Stones Triple P delivery

Therapists were health professionals involved with assessing or treating children with behaviours that challenge. The trained therapists had the following professions: community social worker, specialist health visitor, assistant psychologist, specialist nurse, family and inclusion mentor and occupational therapist. The therapists were not involved in the routine care of study participants and were based

at separate facilities from the researchers to avoid contamination and unblinding. We recruited 11 therapists to deliver SSTP: 2 therapists from Sites 1, 2 and 4, and four therapists from Site 3.

All therapists were trained in the Group Stepping Stones Training and Accreditation programme. This included three training days and a further half-day accreditation workshop after 6 weeks. SSTP requires a therapist to spend an average of 37.5 hours on each family receiving the intervention, including time spent on pre-session preparation, post-session reporting, fidelity checklist completion and supervision. The training was conducted by Dominic Weston, Deputy Head of Training (UK) and Implementation Consultant of Triple P UK and Ireland. Dominic Weston provided 28 hours of supervision to therapists. Triple P trainers observed therapist sessions to help build therapist competence to run the groups. Monthly supervision was provided to maintain and monitor therapist skills over time by a co-applicant trained in SSTP (seven times during the study duration). Each therapist took part in the supervision and had access to the wider Triple P network of practice, which provides ongoing advice about the programme delivery and a range of clinical resources. The learning objectives focus on maintaining behavioural change, using skills within a group learning environment, learning from peers in the group and sharing difficulties or achievements, providing support, considering if more intensive work is required, referring further if needed, and talking about risk and protective factors operating within families.

All groups were delivered by at least one therapist and six groups were delivered by two therapists.

Adaptations

The therapists discussed any adaptations they made to sessions during supervision meetings. These included:

- Therapists agreed for parents to bring very young children if they struggled to find child care during the session time.
- Parents were allowed to bring partners to the sessions, as this was the most common request at all sites.
- To boost the number of people attending group sessions, we obtained ethical approval to include parents of children who had been screened for the study but were ineligible to take part due to not fulfilling the inclusion criteria.
- As per protocol, therapists contacted parents who missed a session to remind them of the next
 scheduled meeting and asked parents to read the relevant chapter in the workbook. Due to the
 concerns about the impact of the missed session, therapists offered a catch-up session to explain the
 missed content. The catch-up sessions were helpful, but therapists had concerns about how many
 catch-up sessions could be provided as it interfered with their work schedules, was time-consuming,
 and was difficult to provide sufficient information about the session on the phone call.

Dose and reach

Participants were recruited through participating NHS healthcare services (including primary care), parent support groups and online multimedia channels through the charity Contact. This charity reaches 20% of families with disabled children each year. The majority of participants were recruited through Child Development Centres which provide the main point of access for assessment and diagnosis of children with developmental delay, and outpatient clinics provided by the CAMHS. It was not possible to keep a structured record of all patients approached due to the number of PIC and the number of clinicians supporting the project. However, expressions of interest were obtained from 583 patients. Data on the number of participants approached were available from a Site 3 PIC, and this provides an example of the proportions of people being approached that were then randomised into the intervention (*Figure 10*). A total of 79 participants were approached at Site 3 PIC and 54% of these expressed an interest in taking part in the study, with 17 people (22%) being randomised into the study. Based on these figures, we can approximate that the reach of the trial may have been around 1100–1300 people.

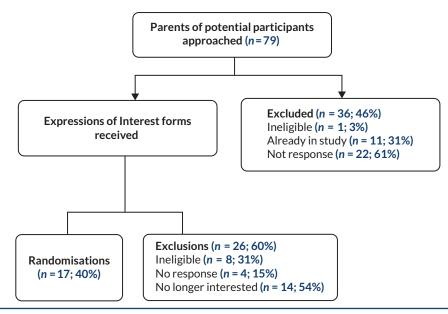


FIGURE 10 An example of parents approached and reasons for exclusions from the Site 3 PIC.

A total of 155 parents were invited to attend the SSTP group and 91 attended at least one session (59%). Sixty-four people did not attend any of the intervention sessions. The minimum acceptable dose of the intervention was stipulated to be four group sessions and two individual sessions. A total of 50 participants received this level of dosage (see *Table 38* for the attendance breakdown by type of session).

Therapists were asked to record reasons for non-attendance at sessions. Some reasons included the parent being in education, the child being unwell, lack of support with child care and clashes with other obligations or medical appointments (see *Figure 11* for further details).

Mechanisms of impact

Stepping Stones Triple P is built on parents practising and giving feedback and thinking about what they have done well and what they can do differently. The intervention offers a variety of strategies and parents can choose which strategy they think will work for them. It was helpful to use concrete demonstrations for the parents, such as presenting examples of behavioural charts or videos that model specific situations. This made the content of the session more comprehensible and made parents feel that the goals of the session were more achievable. Some formats were seen as helpful. For example,

TABLE 38 Number of individual and group sessions attended

| | | Number o | of individual sess | ions attended | |
|-----------------------------------|---|----------|--------------------|---------------|----|
| | | 0 | 1 | 2 | 3 |
| Number of group sessions attended | 0 | 64 | | | |
| | 1 | 8 | | | |
| | 2 | 8 | 2 | 1 | |
| | 3 | 5 | 1 | 2 | 2 |
| | 4 | 3 | 6 | 3 | 4 |
| | 5 | 1 | 1 | 8 | 11 |
| | 6 | 0 | 1 | 7 | 17 |

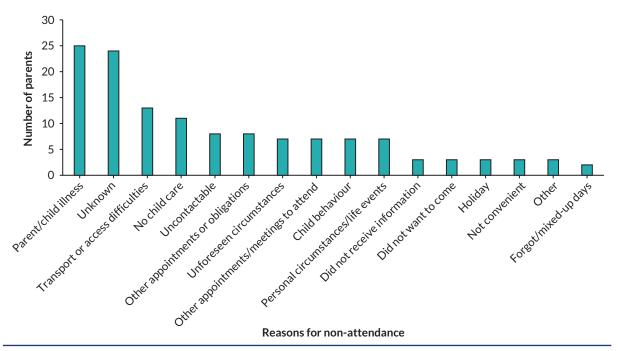


FIGURE 11 Reasons for non-attendance reported by parents.

the role-play format where parents are trying things out is unique. One of the therapists complimented the way information is presented: 'It is really distilled down to the best takeaway messages and I think that is difficult to do and they have done it quite well.' Another important factor to improve the impact of the intervention is 'to get to know the families before the start of the intervention to encourage attendance and build rapport', as a therapist said. The intervention offered a variety of strategies, and the parent can choose which strategy they think will work for them. Some of the useful techniques that resulted in the child's behaviour changes were distraction, planned activities, house rules and reward charts. Overall, the strategies provided in SSTP aimed to help children to improve their self-care skills.

Moreover, the group format of the SSTP created an opportunity for parents to meet others, normalise their struggles, learn from others' experiences and made parents feel helpful to others by sharing their experiences.

Context

Parents and therapists described several contextual factors that affected the accessibility of the group sessions, namely, timing, group size, transport and setting. These are presented in further detail below.

Therapist views

Therapists noticed that the impact of the group depended highly on the parents' abilities to comprehend and apply the skills presented:

I found the way the therapy is set up, to go through one session each week, is a lot of material and so the demand on the parent is quite large in terms of their ability to follow along, to understand and to be coached. It requires that both the person administering it has confidence in their coaching skills and that the parent is coachable. I think that some considerations didn't go all the way to ensure participants are coachable.

Therapist 1, Interview

One therapist expressed the need for flexibility in offering more sessions depending on how quickly parents grasp the information being covered:

I would like to have more flexibility to gear the program to each particular group, i.e., to be able to add in an extra week if we weren't getting through the sessions as quickly as we had hoped or to spend a bit more time on something or go back to something.

Therapist 1, Interview

One therapist expressed their thoughts on the length of sessions and potential need for splitting the sessions into shorter or more frequent sessions to be able to cover all material:

I could have easily used an extra day and could have broken down the 5 sessions into 6. The sessions are really long for everyone and that is definitely something to consider. By the end of running one, you are exhausted. You need to go through the material and watch the room to ensure everyone is engaged and be the cohesive glue for the group. Whoever is running it really needs experience in coaching. It is not an entry level experience programme and people really need coaching experience.

Therapist 1

Besides the struggles to find the best time for each parent in the group, the timing highly depended on the flexibility of the therapist, which was restricted by working hours:

One significant reason could be related to the timing of the groups, Site 1 has tried an evening group. One parent requested this, and it had to be early evening which didn't suit everyone else. In most sites the therapists are only employed for 1 day and have other commitments so they cannot be flexible in offering differing days of the week.

Therapist supervision meeting

There were also concerns about parents with English as a second language and their understanding of the content.

Some of my personal experiences were that there were parents who had significant learning needs that meant they were not coachable and there were participants who struggled because English was not their first language. A lot of the material is explained clearly but I felt that some of the participants struggled due to their understanding of English.

Therapist 1, Interview

Several aspects of the SSTP therapy made it easier for parents to follow, even if their comprehension of the session was lower. For example, providing workbook exercises and a handbook that can be taken home were seen as helpful to keep parents on track. Moreover, the SSTP handouts are translated into five languages, which is useful for parents whose first language is not English.

When delivering the remote sessions, some parents found it difficult to log into MS Teams, and therapists found it challenging to not be able to see all participants when presenting slides. Zoom seemed to work better for therapists and allowed them to see more people on the screen. Session videos were shown by sharing the screen and the therapists acted out role plays with a second therapist remotely.

Therapists discussed the benefits and challenges of remote delivery of SSTP therapy. Some of the benefits included increased group sizes, the opportunity to be more flexible with timing and session length, and a greater possibility of additional caregivers joining sessions. Many parents preferred the convenience and flexibility of online delivery, which likely boosted attendance.

More parents have been able to attend, however some have been more distracted. Some of them have their child at home so there were situations where parents had to step away to manage something. I experienced better attendance and great opportunities by delivering remotely but this was balanced by distraction.

Therapist 1, Interview

Some challenges also included a limited opportunity for informal conversation between parents and therapists, which is important for building rapport and making parents more comfortable sharing with others. Therapists noticed fewer natural discussions, which meant they had to be more directive in their approach and invite people to comment. One way of tackling this was by using breakout rooms to encourage conversations between the parents without the therapist present.

Another challenge was internet and connectivity issues. Many people did not have unlimited data, and sometimes their broadband width was insufficient, making it hard to see their faces or resulting in crashes. This interrupted the flow of the session and wasted valuable time. Some parents commented that 2.5 hours spent online is a long time for many parents with young children at home.

Qualitative study

A subgroup of 18 parents from the four study sites participated in the qualitative interview study and were chosen at random. Nine of these parents had received SSTP, and nine parents were from the TAU group. Five interviews were conducted in person, and 13 interviews were conducted remotely. Separate topic guides were developed for participants from each trial arm to understand their experiences of the study and of the services they had received. Parents from the SSTP group were interviewed about their attendance at the SSTP sessions and their opinions on the impact of the group. Parents from the TAU group were asked about their experiences of usual treatment offered to their family and any experiences of previous group intervention participation. All interviews took 20–40 minutes. Following participation, each parent received a £15 voucher. All interviews were audio-recorded, transcribed verbatim by a professional company 'Way with Words' and were pseudo-anonymised. Data were entered into NVivo® (2020) with identifiable information removed. Based on the study timelines, there was a time difference of approximately 10 months between the two sets of interviews, and the TAU group was interviewed during the first wave of the COVID-19 pandemic.

The interviews were analysed using thematic analysis,77 involving the development of codes and themes driven by the data and grounded in participants' experiences. The analysis process allowed us to work in a series of interconnected stages, moving back and forth across the data set until a coherent account of themes emerged for both trial groups. The first stage included identifying themes for each of the trial groups separately. After familiarisation with the data, two researchers (TO, KO) reviewed half of the transcripts to create an initial list of codes, followed by a discussion to create the provisional coding framework, which was extended and refined with the coding of subsequent transcripts. One researcher (TO) then coded all transcripts using the refined coding framework. All coding was inductive and datadriven, whereby equal attention was given to each data item. Once all interviews were analysed, the researcher (TO) re-read the transcripts to explore patterns and themes present in the coded data. The provisional coding matrix was discussed and was extended and refined with the coding of subsequent transcripts. Each code formed a potential category, and as the coding progressed, the code categories were grouped and formed initial themes. Final set of themes was developed and revised by the research team (TO, KO, AH, RR, HS), who identified themes that required merging or subdividing. The resulting themes were checked by the PAG group to ensure these reflected their experiences. The themes from the interviews were organised into three domains depending on the parent's treatment group allocation (Table 39).

TABLE 39 Themes and subthemes of the interviews

TAU group

- 1. Need for intervention
 - 1.1. Feeling of abandonment: 'You are left to your own devices'
 - 1.2. The role of parents: 'Constant battle'

SSTP Group

- 2. Does the SSTP meet parents' needs?
 - 2.1. Tools for managing the child's behaviours
 - 2.2. Improved parenting
 - 2.3. Peer-to-peer support
 - 2.4. Therapist's input

All parents (both SSTP and TAU groups)

- 3. What are families generally looking for in a group intervention?
 - 3.1. Relevance of the group sessions
 - 3.2. Accessibility of the groups

1. Treatment as usual Group Results: 'Need for intervention'

Parents in the TAU group described their experiences of receiving usual care that was locally offered to their children and described what they felt worked well and what did not work well.

1.1. Feeling of abandonment: 'You are left to your own devices'

Parents described difficulties accessing support for their children. The support by the NHS depended on the family's location, local signposting and the family's motivation to fight for support. The support offered was viewed as insufficient to meet the children's complex needs. While individual therapies (e.g. speech and language therapy, occupational therapy) were perceived as beneficial and specific to the child's needs, they were deemed infrequent or too short-lived for parents to see improvements in the child's behaviours:

... any progress would purely be because we've been doing it every single day with him.

Parent 1, TAU Group

As the following quote highlights, a lack of communication and signposting of the available services left parents feeling isolated and marginalised:

... there should be better signposting to parents, maybe at schools, maybe at GP surgeries, places that parents would go. Because you feel very alone when you have a child that has needs and you don't know what to do as a parent, you don't know what's available, what services are available to you.

Parent 3, TAU Group

Most parents who were receiving usual care wanted further support and said they would welcome anything that could help their child, either with learning or managing behaviours:

I think it's a very lonely experience having a child with special needs or with behavioural issues. They feel very marginalised and misunderstood, so I imagine parents just want all the help they can get. Especially with behavioural management ...

Parent 2, TAU Group

1.2. The role of parents: 'Constant battle'

Parents from the TAU arm reflected on their own role and felt their efforts were futile due to a lack of skills and limited understanding of their child's behaviours. The lack of service provision left parents feeling overburdened and responsible for seeking and delivering most of the help for their child. Parents

felt their child's progress depended on their constant efforts to provide everyday support, which was often exhausting and time-consuming. Finding and receiving support was described as a battle:

Everything has been a battle, whether I've had to get a diagnosis, whether I've had to get speech therapy... Getting any sort of help has been a constant battle. Um, getting the HC [healthcare] plan in place, getting him into a specialist provision, everything is a battle. And it's a really, really hard fight.

Parent 9, TAU Group

Parents felt supported when help was offered through schools, family and friends. Schools, particularly special needs schools, provided good signposting to professionals and therapies, and teaching assistants offered individual support, which benefited the child's learning.

My (child) goes to a special needs school, so we managed this afterward. So, I felt like a lot of the pressure came off me at that point, to try and support her, to try and provide her with a range of therapies or input outside of school, now that it's embedded in her school day.

Parent 2, TAU Group

Family and friends were described as a 'sounding board', providing emotional support to the parents, and allowing parents to have a break by offering child care. However, it was evident that this support was limited by a lack of skills and understanding of the complex behaviours of the child:

As my son gets older, it gets more difficult... to get parents or our parental support or grandparents support. You know, they just can't handle it. And, he has epilepsy seizures, quite a big risk, and obviously you need more skill and confidence in dealing with that.

Parent 4, TAU Group

2. Stepping Stones Triple P Group Results: 'Does the SSTP meet parents' needs?'

Parents who received SSTP provided their reflections on which aspects of the intervention they found helpful.

2.1. Tools for managing the child's behaviours

Parents from the SSTP group thought the therapy provided them with valuable techniques for managing their child's behaviours. Parents were motivated to attend the sessions because they were 'eager to learn' how to help their children more effectively. Several parents appreciated the use of resources, such as watching the intervention videos, which made it easier to comprehend the content of each session and apply what they were taught in practice:

Especially the practical videos because that was very helpful to see again, how you did it in real life rather than just theoretically saying

Parent 14, SSTP Group

For instance, learning to anticipate and distract the child's attention during a 'meltdown' was helpful:

We can deal with all sorts of different situations now. We see the tantrum coming and we sort of steer the attention to something else and it stops a lot of the meltdown

Parent 11, SSTP Group

Other useful techniques included planning activities and setting house rules using symbols or timetables, which made it easier for the child to comprehend what was expected of them and thus move from one activity to the next and reduce behaviours that challenge. Reward charts and stickers were seen to promote positive behaviours. Parents said they saw a positive change in the child's behaviours, communication and manners:

The techniques that were learnt brought him out of himself, he makes a lot more eye contacts, he communicates a lot more in his own way, he's a lot less demanding, he's at the request stage

Parent 11, SSTP Group

2.2. Gaining confidence in the parenting role

Parents appraised SSTP sessions for boosting their confidence and said the sessions helped them to have a more open mind and adjust their parenting styles to be more suitable for their child's needs. Parents felt like they understood and accepted their child's behaviours more due to the course and learnt how their parenting behaviours could influence their child's actions and responses.

You see things differently and don't go back to the old way of thinking. You don't look at it as naughty behaviour, but you know you should look for a reason behind it

Parent 14, SSTP Group

One parent described that:

The course opened my eyes to know what I can and can't do with my child' and that 'autism got better explained to me

Parent 10, SSTP Group

2.3. Peer-to-peer support

Group intervention created an opportunity for parents to meet others in the same situation, learn from their experiences and share information. Parents reported being able to share issues they usually have no one else to talk with while receiving an empathetic response. This made people feel less marginalised and allowed them to form future networks. However, sometimes the differences in child's difficulties meant that parents were less able to relate to each other and hence stay in touch.

It was nice to speak to people who understood what I was saying, and this is the first time I've met parents with the same situation

Parent 11, SSTP Group

Parents found the advice from others in the group extremely valuable, even comparing it to the advice given during the sessions by the therapist.

Group sessions were better than the one-to-one sessions because you have all the other parents' experiences as well and that's helpful, it's almost as helpful as the advice given in the group because of being through it

Parent 18, SSTP Group

2.4. The role of the therapist

In general, parents held a positive opinion concerning the therapists, describing them as knowledgeable, professional and non-judgemental. Parents valued being able to receive feedback from the therapist who guided and supported them. Therapists made parents feel valued by 'giving each person space to talk' (Parent 14, SSTP Group).

She seems very knowledgeable, kind of somebody who knows as well, not just somebody who studied all the theory and is telling you what to do. Somebody who got a deeper understanding of how children's minds work

Parent 14, SSTP Group

Despite SSTP being delivered in a group setting, many parents praised its individualised approach. Parents liked the additional phone calls with the therapist, which allowed them to talk about problems that came up at home and seek further advice:

Having a mix of that phone calls and that was actually really helpful. That would be a way of supporting people to talk through some of the issues that have come up that week or fortnight.

Parent 16, SSTP Group

The main issue with the individual support was that parents wanted more of it. Parents welcomed having more opportunities to speak to the professional and ask questions, or to have a one-to-one session with the professional and the child in the home setting:

I think it would be really helpful, maybe, if you swapped one of the telephone interviews if the person could come to your house and do a one-to-one session with your child. I think that would be really fantastic.

Parent 12, SSTP Group

While most of the parents had a positive experience with their therapist, one parent was critical of the therapist's style of teaching and running the group.

They were constantly reading from the book, and it was kind of a little bit obvious. It didn't give me an impression at the start like, do these people really know what the topic is or are they just reading the book Parent 18, SSTP Group

3. Results from all parents (Stepping Stones Triple P and treatment as usual arms): 'What are families looking for in a group intervention?'

The parents from both trial arms talked about their experience with group interventions, and their concerns and expectations if they were to be offered one.

3.1. Relevance of the group intervention

Parents reported being more likely to attend if the content of the sessions was relevant to them. Parents were hoping to learn more about practical help (e.g. toileting, hygiene, dressing), techniques for managing behaviours, strategies to help the child's concentration and discover different learning methods that would be suitable for their child.

Several parents talked about the format of the groups, whereby having children present in the session was considered an asset, allowing parents to practice the tasks directly with their child under a specialist's supervision:

It would be just someone else to observe your child and then, give you some ideas or things that they had tried. So then, rather than just describing what they do or how they behave, then somebody else can see it too. Then, might have an idea for you to try.

Parent 7, TAU Group

The majority of the parents stressed the importance of being in a group with parents who have children at the same developmental level to ensure that the content covered in the sessions was most relevant:

I think it's not necessarily the same age. It is the same cognitive ability or the same disability. Obviously, autism is a spectrum and there's another mum that her son is at the more extreme end of the spectrum, like my (child). So, we have quite a lot in common, even though her boy is 10. We can relate, based on disability.

Parent 7, TAU Group

A few parents suggested that having parents of children of older age would also be useful:

One of the mums who dropped out with an older child and at the same time at least you could see... where potentially you might be heading to or... you know like when you talk to a mum who says oh you

know, the tantrums are fine now after they pass or whatever... three and a half, so at least you've got something to look forward to!

Parent 14, SSTP Group

These quotes highlight the usefulness of understanding what the future might look like for their child and the value of hearing from those with lived experience. Seeing others in a more difficult situation helped parents to realise that their own difficulties were manageable and to feel more appreciative of their situation:

All the other children had much more severe diagnoses, with more difficulties in daily life... which in a way made me happy, because always at home I kept telling my husband 'I think we are lucky to have (child)...'.

Parent 15, SSTP Group

One parent with previous experience with group interventions valued techniques that boosted parental well-being, such as meditation or relaxation to improve parents' self-care.

It is just as important to take care of myself as it is to take care of the children... I can't care for him if I don't care for me so that was a big focus like what are you doing for yourself, what support do you have in place for yourself and I think that was very useful

Parent 12, SSTP Group

Another factor seen to increase the relevance of the group sessions contributing to more efficient parenting was including the additional partner or another family member:

Because I think there's nothing worse in the home than non-continuity. You're doing one thing, one way and your husband's doing it another way... It just causes yet more problems than it sometimes solves. I just think it would be really useful if they could attend some of the sessions, or at least, have some kind of input with it.

Parent 12, SSTP Group

3.2. Accessibility of the groups

Parents in both trial arms described four factors that affected the perceived accessibility of group interventions, namely, timing, group size, transport and setting (*Table 40*).

TABLE 40 Factors affecting the accessibility of the group interventions

| Factor | Description | Quotes |
|---------------|--|---|
| Timing | Each family has a different preference for the timing of the group sessions (e.g. during school times or after work). Offering regular appointments would allow more flexibility for parents to choose when to attend. | 'The only thing is I work full time and none of it happens out of working hours [laughs] it's generally in the middle of the day and I just can't make those kinds of things, so I think that really makes it difficult for our family, you know'. (Parent 4, TAU Group) |
| Group size | Big groups offer better chance to network and find someone to relate to and learn from more parents. Small groups allow more space to talk and discuss child-specific difficulties. | 'Generally, you can chat about whatever you want to chat about but there are some people that go there, that talk a lot and hijack it, sometimes. Then, you don't really get a chance to say anything'. (Parent 7, TAU Group) 'It was a small group we were able to go through things more quickly. But at the same time, if it was a bigger group, it would've been interesting to share more personal experiences' (Parent 14, SSTP Group) 'If it was a bigger group there would've been more opportunity to swap stories and stay in touch with' (Parent 12, SSTP Group) |

TABLE 40 Factors affecting the accessibility of the group interventions (continued)

| Factor | Description | Quotes |
|-----------|--|---|
| Transport | Choosing accessible locations would facilitate attendance. Offering travel reimbursement or providing free parking facilities would also reduce additional expenses for parents. | 'It was our local walk-in centre, so it was a health clinic with all sorts of things, there was parking and stuff, so it was a nice place' (Parent 11, SSTP Group) 'It was £15 in a taxi to get there and I was thinking that even if my mum was able to drop us, it would've been a bit of a trek. If it had been more local to me that would've been better' (Parent 17, SSTP Group) |
| Setting | A more relaxed setting creates an open atmosphere to share and bond with others. This can be boosted by hospitality, such as having tea and coffee before the session to allow parents to interact informally. | 'I don't know whether if it would work in some less formal setting. I mean we were sitting behind a table and of course it was a video, but maybe somewhere where you can just kind of relax maybe more?' (Parent 14, SSTP Group) 'There was teas and coffees and biscuits, yes Yes, I mean it's really nice to have. Yes, particularly as it was in the morning, and we were all a bit tired. It made us laugh, about the coffee because we tend to have some coffee try to stay awake. So yeah, that was good'. (Parent 12, SSTP Group) |

Chapter 6 Discussion

Summary of main findings

DOI: 10.3310/JKTY6144

For the primary outcome, using parent-reported child behaviours measured by the CBCL, we found evidence that a combined group and individual SSTP model reduces behaviours that challenge in preschool children with moderate to severe intellectual disability at 12 months post randomisation; however, this difference is not significant when compared to TAU. This pattern was also similar at 4 months. Additional analyses based on those who received at least four group sessions and two individual sessions indicated that the magnitude of change was greater and above the minimal clinically important difference of eight points on the CBCL, providing a clear signal that the intervention could be beneficial for those families. The T-scores which categorise the child's behaviours into internalising and externalising scores show that the children appear to be within the clinically significant range for both internalising and externalising problems throughout the trial.

Regarding the secondary outcome of other caregiver-reported child behaviours, measured by the CBCL, we found that though not statistically significant, there was an increase in child behaviours at both 4 and 12 months. Although this appears to be counterintuitive given that parent-reported child behaviours decreased, behaviours that challenge are remitting-relapsing conditions and therefore, the finding may indicate a regression to the mean in either arm of the study. Further, there were substantially fewer completed C-TRF forms than expected and therefore, the result needs to be considered with caution.

In terms of clinical significance, it was surprising that parent-reported CBCL internalising and externalising scores placed the children in the clinical case range (> 64) in both study arms. In contrast, the other caregiver-reported CBCL internalising and externalising domains indicated a reduction in internalising and externalising behaviours in a borderline clinical case only in the TAU arm but not in the SSTP arm. However, as these results are based on returned questionnaires for a third of the sample, we advise caution in how the finding is to be interpreted. The children may display more severe behaviours in the home environment than when in structured settings such as schools. Also, a third of the research assessments occurred during the first and second lockdowns which may have influenced parental reporting. This may be reflected in our finding that the impact of the intervention was greater in those enrolled in the study pre-pandemic compared to after March 2020.

The researcher observed child-parent interaction, all of which occurred pre-pandemic, indicated that there was a sustained reduction in child negative behaviours at 12 months, as well as decreasing time during which those behaviours were observed, though parents in both arms of the trial displayed positive and negative behaviours for similar lengths of time.

We do not believe that the length of SSTP was unsuitable as it is considered a rather brief early intervention, but it is possible that these families have a greater need due to the severity of the child's behaviour as well as multiple adversities. Therefore, the format of the intervention delivery might need to be tailored to families at greater risk. For example, there is an individual version of SSTP (level 5), but given the lack of evidence in the UK context of such interventions for children of this age group, we concluded that a hybrid version would be more appropriate for a wide range of clinical presentations.

The primary economic evaluation shows that SSTP is not only at least as effective as TAU but that there is a high probability that it is cost-effective compared to TAU, although the differences in service use cost between the trial arms were not significant. The cost of delivering training for the intervention was relatively low and was accompanied by slightly higher QALYs in the SSTP group compared to TAU. Both

trial arms were similar in terms of service use, except for the total costs from the health and social care cost perspective. Overall, the pattern of service use costs and HRQoL were similar across groups.

In terms of service use, there was a statistically significant difference in total cost when analyses were conducted from the health and social care perspective. However, the results should be interpreted cautiously. Confidence intervals were wide due to substantial variation in services across the study sites. The inclusion of wider societal costs reduced the cost difference because of lower expenditure for specialist equipment or adaptations. The societal perspective only includes private service use and out-of-pocket expenses. Data on informal care and productivity losses were not collected.

At 10 months (as we collected data for the previous 6 months so missing the period between 4 and 6 months) the intervention dominated TAU in that it costs £1058 less than TAU from a health and social care cost-perspective with a positive, though non-significant, mean point estimate for QALYs. There is a high probability that SSTP is cost-effective compared to TAU for a range of cost-effectiveness thresholds for QALYs gained. Nevertheless, this finding should be considered with caution as QALYs are a secondary trial outcome and PedsQL™ GCS and the mapped EQ-5D-Y utility scores algorithm were used to calculate QALYs. We were unable to include a generic outcome measure as there is no valid, preference-based measure for health state evaluation in children under the age of 5 or children with intellectual disabilities.

The cost of training to deliver the SSTP intervention is relatively low for a psychological intervention at £26 per participant. It should be noted that intervention costs commonly reduce in the longer term, as therapists become more skilled, and service providers and commissioners benefit from both experience and economies of scale. All but one trial therapist were new to the SSTP intervention and were trained specifically to deliver SSTP for the trial. The SSTP developers suggest that a therapist requires 37.5 hours per participant, which may not be possible to reduce much further, even if more experienced therapists are employed. This should be considered in relation to any longer-term plans to invest in SSTP for this population with significant complex needs and comorbidity.

Overall, we did not find generalised symptom reduction with this intervention; however, there was a greater effect of the intervention when there was good adherence and during pre-pandemic with in-person groups. Further, SSTP is a feasible and inexpensive early intervention alternative to TAU and should be considered as part of the local offer for children with developmental delays at risk of displaying behaviours that challenge.

Findings in context

The study findings add novel data for younger children with intellectual disability and behaviours that challenge compared to a range of other clinical trials outside the UK that have found evidence for SSTP in mainly older children. ^{35,36} An Irish study with 84 families of children with developmental disabilities found significant improvements in parent-reported child behaviour and parental confidence, maintained after 5 months. ⁷⁸ Similar results are echoed across other studies conducted in Australia, Canada and Germany, and with samples of children with ASD, genetic syndromes and intellectual disability. ^{38,79-81} A systematic review and meta-analysis found significant effects of SSTP on reducing child behaviours that challenge, with particularly robust results for level 4 SSTP³⁷ (replicated in a more recent systematic review including 16 studies and 900 participants for children with significant morbidity). ²⁵ We were unable to show such an effect in this trial.

The clinically important difference set in this study was eight points reduction for the primary outcome measure, the CBCL, based on a moderate standardised effect size of 0.4, which is in accord with the effect sizes reported in previous meta-analyses. It is possible that the minimal clinically significant difference may be lower for this population and the results could still be clinically important and useful.

DOI: 10.3310/JKTY6144

However, there is no such study yet available that has estimated the minimal clinically important difference in children with developmental disabilities and very small differences would require a significantly larger sample size that would make the conduct of the trial unachievable. A 4-point change would be a reduction from 2 to 0 in two items (e.g. cries a lot/avoids looking others in the eye/hits others) or a 1-point reduction in more items for example from 2 to 1 or 1 to 0 (very true to somewhat/ sometimes true to not true).

Despite limited evidence for the primary analysis, the sensitivity analyses showed that the null result may be related to the low average dose of the intervention received; those receiving a sufficient dose (four out of six groups and two out of three individual sessions) did see positive effects above the pre-determined eight points. Of the 155 participants who were randomised to the SSTP arm, only 50 received the minimum acceptable dose of the intervention. The majority of previous SSTP trials have not reported challenges with uptake and intervention dosage, although, as noted above, these studies included slightly older children rather than those of preschool age. Surveillance including screening for the developmental delay is usually undertaken from the age of 9 months, but many children enrolled in the study had a suspected developmental delay though not yet having received a formal diagnosis. This can be a lengthy process with about one in four referrals to children's mental health services not having received an appointment pre-pandemic after 3 months.82 The process of seeking and obtaining a diagnosis and coming to terms with having a child with a disability can be a stressful and distressing time for parents.83 The complexity of these parents' lives may prevent them from being able to fulfil their commitment to attending weekly sessions even for moderate to severe behaviours that challenge. A UK-based trial for the Incredible Years parenting intervention also reported similar problems with attendance with parents of preschool children, with only half of parents attending more than 50% of sessions.⁸⁴ Child and family factors may influence attendance, for example we found that attenders in our trial were less likely than non-attenders to have children with mobility problems.

There was evidence to suggest SSTP was effective before the COVID-19 pandemic started, but not during the pandemic based on pre-specified subgroup analyses. There was a multitude of changes that occurred during this period, and it is not possible to pinpoint a single contributory factor that can account for these results. While some surveys reported improvements in children's behaviour during lockdowns, ^{85,86} we found that parents reported increased stress, deterioration in their own mental health and severe interruption of support from educational, social and healthcare services. ^{87,88} This may have impacted parents' ability to engage successfully with the intervention during this time.

Families may have found it harder to engage during online delivery, particularly if their children were at home with them. Therapists reported that it was more challenging to build rapport and relationships with participants and this may have impacted engagement. Although there is evidence to suggest the utility of remote delivery of Triple P interventions, ⁸⁹⁻⁹¹ it may not be the best method of delivery for this specific population, who may gain more from the camaraderie and social support provided within group contexts.

Our economic evaluation indicates that SSTP is affordable and therefore, remains an option for children with intellectual disabilities whose parents cannot access or find universal parenting groups unsuitable.

Clinical implications

Stepping Stones Triple P appears to be a well-tolerated and possibly cost-neutral intervention, and it may be beneficial for children when parents are able to attend enough sessions. However, this trial indicates that many parents of preschool children with moderate to severe intellectual disabilities found it difficult to commit to the intervention at this stage in their child's life. It is clear from other research on children without intellectual disabilities that such groups may experience low turnout reducing the justification for this use of often limited resources. However, the NICE guidelines have found enough evidence to

state that parenting groups should be considered as a therapeutic option for those children and their families.³⁹ This is also supported by observations of the child-parent interaction during the trial that show a reduction in the display of negative behaviours in the child over 12 months. Parents are generally only offered one option of support with no alternative if that is not suitable. A more personalised and participatory approach is likely to be needed to ensure the intervention suits the needs of each family. Some may be able to benefit from group sessions, but others may require more intensive 1-1 support. We also believe that the extraordinary circumstances that were created due to the pandemic, including the pause of regular services, may in part be the reason behind the reversal of the direction of effect of SSTP compared to pre-pandemic.

Early intervention is endorsed as both preventing the display of behaviours that challenge and improving child outcomes in the medium to longer term. 92-94 However, interventions such as parent groups have the potential to be effective only if parents can engage in them successfully; therefore, incentives such as providing child care for other children, transport and other infrastructures are likely to be needed for programmes such as SSTP to ensure adequate implementation of delivery.

Remote delivery may go some way towards addressing some of the issues associated with in-person attendance but may not be suitable for all families and may be a particular problem for those who struggle to use technology, as well as more deprived families who experience digital poverty. Still, some families may prefer the convenience and flexibility of remote delivery and with the move to a more online world in the post-pandemic era, services will need to reconsider their approach and potentially offer a choice in the modes of delivery to parents. The experience of telehealth during the pandemic may not be necessarily reflective of the host of facilitators and barriers that could operate during 'normal' times.

A further clinical challenge is the availability of trained therapists. In our trial, some left their posts midway through the study. We tried to overcome these issues by employing therapists outside the initial cohort of 8 and therapists delivering the intervention across sites where this was feasible, for example London sites. We boosted group numbers by inviting participants who were ineligible to enrol in the trial to join SSTP groups (e.g. where the child was older or had a mild intellectual disability).

Strengths and limitations

To our knowledge, this is the first pragmatic randomised controlled trial of an intervention to reduce behaviours that challenge displayed by preschool children with moderate to severe intellectual disability in the UK. The study also benefits from the first cost-effectiveness analysis of a complex early intervention in this population which makes it a significant contribution to the scientific literature and of benefit to commissioners of services and policymakers. There was also consistently high fidelity across therapists, indicating the intervention was delivered as intended. Participants were recruited and received the intervention via a range of local services including secondary paediatric care, and therefore, the findings have real-world relevance. Moreover, parents reported that they found SSTP helpful in boosting their confidence and improving their understanding of their child's diagnoses and behaviours.

However, the study also has some limitations. The main threat to the trial validity is the lower-than-anticipated attendance to group and individual sessions. However, we are of the opinion that given the dearth of evidence regarding early intervention in this population, the findings uncover important challenges that must be addressed in the UK health and social care system in future research. As such, learning points can also be used by commissioners and services to identify ways in which they can support parents to attend such groups, including incentivisation (contributing to fares or child care expenses for families who qualify), appointing local champions, adopting behaviour change techniques which are all relevant to optimising implementation. These proposals are further supported by the results of the per-protocol and CACE analyses which indicate that adherence is central to achieving the

DOI: 10.3310/JKTY6144

intervention effect, though they must be interpreted with caution given the limitations of the underlying methodological assumptions.

During the pandemic, all data collection became remote in order to comply with the public health restrictions; that prevented us from collecting data for some of the research assessments including baseline cognitive assessments and parent–child observations. It was also more difficult to identify other caregivers to complete the C-TRF as families were unable to meet and schools and nurseries were closed. Collecting the latter was also challenging even prior to the COVID-19 pandemic because researchers relied on parents to pass on the study information and did not have direct contact with these caregivers.

In summary, we have fully reported on all the potential impacts of the COVID-19 pandemic, including participant safety, intervention adherence, protocol compliance, data quality and completeness, study power and integrity. We have also reported on how we have mitigated some of those challenges where relevant.⁹⁷

Equality, diversity and inclusion

The study recruited its target sample size and retained study power (89.4%) despite a higher attrition rate than anticipated (20%). The sample was ethnically diverse, with 43% of participants from black, Asian, mixed or other backgrounds. These groups are often under-represented within research, and this study recruited a larger sample of people from ethnic backgrounds than is generally represented in the UK population (14%).⁹⁸

Patient and Public Involvement and Engagement

Five parents expressed interest in being members of the trial PAG but subsequently, two dropped out. Our PAG members advised us on how to optimise recruitment and problem-solve challenges that arose (e.g. those during COVID-19). They took part in the trial management meetings and took part in all the discussions about findings and interpretation as reported in *Chapter 3*. Parents reflected that their experiences of being involved with the EPICC-ID trial were very positive and felt their contributions were always valued. They also reported feeling proud of the project and that they had learnt a lot from their involvement. The paper reporting the survey of parent participants in the EPICC-ID trial, which includes a commentary from the PAG members, has already been cited 13 times and has 5440 views (as of 10 June 2022).⁸⁷ Finally, one of the parents (Mrs Rebecca Scurr) contributed the case vignette on a *BMJ* practice pointer article reviewing the management of a child with developmental disorders and subsequently took part in the *BMJ* Talk Medicine podcast alongside Absoud *et al.*⁹⁹

We experienced some challenges with meeting attendance for parent representatives on the TSC. Although there were two parent representatives, both were unavailable to attend 40% of the meetings.

We produced plain English language newsletters twice per annum throughout the trial duration to inform participants and services about the study status. We are also planning to produce a short video of a parent testimonial and a videocast of the study findings.

The CONTACT co-applicant (Summerson) and a parent (to be confirmed) will run a joint workshop with Hassiotis at the in-person annual national conference of the British Association of Community Child Health in September 2022.

Conclusions and future directions

Overall, our study cannot draw definitive conclusions about the clinical and cost-effectiveness of SSTP as an intervention to address behaviours that challenge displayed by children with moderate to severe intellectual disabilities in the UK. However, there are clear indications the intervention can be beneficial under certain conditions, and this trial highlights the importance of sufficient dosage, and method of delivery, and highlights the difference in needs between families. Further research should investigate factors impacting parent engagement and delivery. Any future health economic evaluations on this topic and population should measure the impact of early onset behaviours that challenge on parents/carers by collecting all relevant information that might affect parents/carers to ensure that there exists robust evidence of the benefits of early intervention in reversing high care costs associated with behaviours that challenge over time. 100

Stepping Stones Triple P and other parenting interventions are complex interventions, and it is important that we consider their effect outside the conventional narrow parameters of statistical and clinical significance. As we have reported, the study faced several challenges including the impact of the pandemic. While we were unable to show that SSTP is superior to TAU, our work raises questions that must be considered and provide a wider perspective such as optimal implementation and personalisation of format and target population,¹⁰¹ especially given the heterogeneity of child behaviours and comorbidities. Children with intellectual disabilities are some of the most neglected population groups in terms of healthcare access and other inequalities. SSTP should be considered a worthwhile option for such children at risk and their families until firm recommendations can be made following updated meta-analyses that include emerging research.

Acknowledgements

Contributions of authors

DOI: 10.3310/JKTY6144

Tamara Ondruskova (https://orcid.org/0000-0003-4904-8040) (Research Assistant, Psychology) was responsible for data collection and the write-up of the final study report.

Rachel Royston (https://orcid.org/0000-0002-9901-2284) (Clinical Trial Manager, Neurodevelopmental Disorders) conducted the day-to-day management of the trial and supported the write-up of the study report.

Michael Absoud (https://orcid.org/0000-0002-0577-1897) (Consultant, Paediatric Neurodisability) was a recruitment lead and supported the write-up for publication.

Gareth Ambler (https://orcid.org/0000-0002-5322-7327) (Associate Professor, Medical Statistics) oversaw the completion of the statistical analysis for the trial.

Chen Qu (https://orcid.org/0000-0001-8746-8105) (Research Associate, Statistical Science) conducted the statistical analyses for the trial and prepared the results for publication.

Jacqueline Barnes (https://orcid.org/0000-0001-5566-8997) (Emerita Professor of Psychology, Human Development) is an early intervention expert and supported all aspects of the process evaluation and the collection and coding of observational data.

Rachael Hunter (https://orcid.org/0000-0002-7447-8934) (Associate Professor, Health Economics) oversaw the completion of the health economics analysis.

Monica Panca (https://orcid.org/0000-0002-4031-6478) (Health Economist, Primary Care and Population Health) conducted the health economic analysis for the trial and prepared the results for publication.

Marinos Kyriakopoulos (https://orcid.org/0000-0002-4594-2646) (Consultant Psychiatrist, Child and Adolescent Psychiatry) was a patient and public involvement lead.

Kate Oulton (https://orcid.org/0000-0002-5778-3849) (Senior Research Fellow, Qualitative methodology and process evaluation) oversaw the interpretation, analysis and write-up of qualitative data for the process evaluation.

Eleni Paliokosta (https://orcid.org/0000-0003-4330-965X) (Child and Adolescent Psychiatrist, Neurodevelopmental Disorders) was one of the Principal Investigators and a recruitment lead for the North London site and contributed intellectual content to the report and other publications.

Aditya Sharma (https://orcid.org/0000-0003-4632-4521) (Clinical Academic Psychiatrist, Child and Adolescent Psychiatry) was one of the Principal Investigators and a recruitment lead for the Northeast England site and contributed intellectual content to the report and other publications.

Vicky Slonims (https://orcid.org/0000-0003-3339-2365) (Senior Speech and Language Therapist, Children's Neuroscience) was a recruitment lead for the South London site, provided therapist supervision and supported with the development of a fidelity assessment for the process evaluation.

Una Summerson (https://orcid.org/0000-0001-5730-2147) (Head of Policy and Public Affairs, Disabled Children) co-ordinated patient and public involvement activities, facilitated PPI meetings for this study, and also read and commented on the final report.

Alastair Sutcliffe (https://orcid.org/0000-0001-8542-6155) (Consultant Paediatrician, Community Child Health) was a trialist and pathways lead and provided expertise on the running of the trial, also contributed to the funding application, trial conduct including promotion of the study. Contributed to the interpretation of findings and the report content.

Megan Thomas (https://orcid.org/0000-0002-4358-6166) (Associate Professor and Consultant, Paediatric Neurodisability) was one of the Principal Investigators and a recruitment lead for the Northwest England site and contributed intellectual content to the report and other publications.

Brindha Dhandapani (https://orcid.org/0000-0003-2032-6844) (Consultant Community Paediatrician) was a clinician at the Lewisham and Greenwich NHS Trust and recruited over 10 participants to the study. Authorship was used as an incentive to support recruitment.

Helen Leonard (https://orcid.org/0000-0003-4148-6281) (Consultant in Paediatric Neurodisability) was a clinician at the Newcastle Upon Tyne NHS Trust and recruited over 10 participants to the study. Authorship was used as an incentive to support recruitment.

Angela Hassiotis (https://orcid.org/0000-0002-9800-3909) (Professor and Honorary Consultant Psychiatrist) was the study chief investigator and was involved with all aspects and oversight of the trial. She reviewed and contributed to all iterations of the report.

Publications

Absoud M, Wake H, Ziriat M, Hassiotis A. Managing challenging behaviour in children with possible learning disability. *BMJ* 2019;365.

Farris O, Royston R, Absoud M, Ambler G, Barnes J, Hunter R, *et al.* Clinical and cost effectiveness of a parent mediated intervention to reduce challenging behaviour in pre-schoolers with moderate to severe intellectual disability (EPICC-ID) study protocol: a multi-centre, parallel-group randomised controlled trial. *BMC Psychiatry* 2020;**20**:1.

Paulauskaite L, Farris O, Spencer HM, EPICC-ID Group, Hassiotis A. My son can't socially distance or wear a mask: how families of preschool children with severe developmental delays and challenging behavior experienced the COVID-19 pandemic. *J Mental Health Res Intellect Disabil* 2021;**14**:225–36.

Data-sharing statement

All data requests should be submitted to the corresponding author for consideration. Access to anonymised data may be granted following review.

Ethics statement

This research was conducted in accordance with the World Medical Association Declaration of Helsinki. The study was approved by the London-Camden and Kings Cross Research Ethics Committee on 19 May 2017 (reference: 17/LO/0659).

References

DOI: 10.3310/JKTY6144

- 1. American Psychiatric Association. *Diagnostic and Statistical Manual of Mental Disorders: DSM-5*. Vol. 5. Washington, DC; 2013.
- 2. Learning Disabilities and Behaviour That Challenges: Service Design and Delivery. NICE guideline. 2018. URL: www.nice.org.uk/guidance/ng93 (accessed 14 June 2022).
- de Ruiter KP, Dekker MC, Verhulst FC, Koot HM. Developmental course of psychopathology in youths with and without intellectual disabilities. J Child Psychol Psychiatry Allied Discip 2007;48:498–507.
- 4. McClintock K, Hall S, Oliver C. Risk Markers Associated with Challenging Behaviours in People with Intellectual Disabilities: A Meta-analytic Study. J Intellect Disabil Res 2003 Sep;47:405–16.
- Emerson E, Blacher J, Einfeld S, Hatton C, Robertson J, Stancliffe RJ. Environmental risk factors associated with the persistence of conduct difficulties in children with intellectual disabilities and autistic spectrum disorders. Res Dev Disabil 2014;35:3508–17.
- 6. Parmenter TR, Einfeld SL, Tonge BJ, Dempster JA. Behavioural and emotional problems in the classroom of children and adolescents with intellectual disability. *J Intellect Dev Disabil* 1998;23:71–7.
- 7. Molteno G, Molteno CD, Finchilescu G, Dawes ARL. Behavioural and emotional problems in children with intellectual disability attending special schools in Cape Town, South Africa. *J Intellect Disabil Res* 2001;45:515–20.
- 8. Emerson E, Kiernan C, Alborz A, Reeves D, Mason H, Swarbrick R, et al. The prevalence of challenging behaviors: a total population study. *Res Dev Disabil* 2001;**22**:77–93.
- 9. Cooper SA, Smiley E, Jackson A, Finlayson J, Allan L, Mantry D, Morrison J. Adults with intellectual disabilities: prevalence, incidence and remission of aggressive behaviour and related factors. *J Intellect Disabil Res* 2009;53:217–32.
- 10. Lundqvist LO. Prevalence and risk markers of behavior problems among adults with intellectual disabilities: a total population study in Örebro County, Sweden. *Res Dev Disabil* 2013;**34**:1346–56.
- 11. Davies L, Oliver C. The age related prevalence of aggression and self-injury in persons with an intellectual disability: a review. *Res Dev Disabil* 2013;34:764–75.
- 12. Royal College of Psychiatrists. *Challenging Behaviour: A Unified Approach*. College Report CR144, 2007.
- 13. Rydzewska E, Hughes-McCormack LA, Gillberg C, Henderson A, Macintyre C, Rintoul J, Cooper S-A. Prevalence of long-term health conditions in adults with autism: observational study of a whole country population. *BMJ Open* 2018;8:e023945.
- Farmer C, Butter E, Mazurek MO, Cowan C, Lainhart J, Cook EH, et al. Aggression in children with autism spectrum disorders and a clinic-referred comparison group. Autism 2015;19:281–91.
- 15. Kiernan C, Kiernan D. Challenging Behaviour in Schools for Pupils with Severe Learning Difficulties. Ment Handicap Res 1994 Sep;**7**:177–201.
- Hastings R, Allen D, Baker P, Gore N, Hughes C, McGill P, et al. A conceptual framework for understanding why challenging behaviours occur in people with developmental disabilities. Int J Posit Behav Support 2013;3:5–13.

- 17. Totsika V, Hastings RP, Emerson E, Hatton C. Early years parenting mediates early adversity effects on problem behaviors in intellectual disability. *Child Dev* 2020;**91**:e649–64.
- 18. Woodman AC, Mawdsley HP, Hauser-Cram P. Parenting stress and child behavior problems within families of children with developmental disabilities: transactional relations across 15 years. *Res Dev Disabil* 2015;**36**:264–76.
- 19. Griffith GM, Hastings RP. 'He's hard work, but he's worth it'. The experience of caregivers of individuals with intellectual disabilities and challenging behaviour: a meta-synthesis of qualitative research. *J Appl Res Intellect Disabil* 2014;27:401–19.
- 20. Gallagher S, Phillips AC, Oliver C, Carroll D. Predictors of psychological morbidity in parents of children with intellectual disabilities. *J Pediatr Psychol* 2008;**33**:1129–36.
- 21. Most DE, Fidler DJ, LaForce-Booth C, Kelly J. Stress trajectories in mothers of young children with Down syndrome. *J Intellect Disabil Res* 2006;**50**:501–14.
- 22. Ramchandani PG, O'Farrelly C, Babalis D, Bakermans-Kranenburg MJ, Byford S, Grimas ESR, et al. Preventing enduring behavioural problems in young children through early psychological intervention (Healthy Start, Happy Start): study protocol for a randomized controlled trial. *Trials* 2017;**18**:1–11.
- 23. Roberts C, Mazzucchelli T, Studman L, Sanders MR. Behavioral family intervention for children with developmental disabilities and behavioral problems. *J Clin Child Adolesc Psychol* 2006;**35**:180–93.
- 24. Sanders MR. Development, evaluation, and multinational dissemination of the Triple P Positive Parenting Program. *Annu Rev Clin Psychol* 2012;**8**:345–79.
- Ruane A, Carr A, Moffat V, Finn T, Murphy A, O'Brien O, et al. A randomised controlled trial of the Group Stepping Stones Triple P training programme for parents of children with developmental disabilities. Clin Child Psychol Psychiatry 2019;24:728–53.
- 26. Whittingham K, Sofronoff K, Sheffield J, Sanders MR. Stepping Stones Triple P: an RCT of a parenting program with parents of a child diagnosed with an autism spectrum disorder. *J Abnorm Child Psychol* 2009;**37**:469–80.
- 27. Furlong M, McGilloway S. The incredible years parenting program in Ireland: a qualitative analysis of the experience of disadvantaged parents. *Clin Child Psychol Psychiatry* 2012;**17**:616–30.
- 28. McIntyre LL. Adapting Webster-Stratton's incredible years parent training for children with developmental delay: findings from a treatment group only study. *J Intellect Disabil Res* 2008;**52**:1176–92.
- 29. Smith E, Koerting J, Latter S, Knowles MM, McCann DC, Thompson M, *et al.* Overcoming barriers to effective early parenting interventions for attention-deficit hyperactivity disorder (ADHD): parent and practitioner views. *Child Care Health Dev* 2015;**41**:93–102.
- 30. Koerting J, Smith E, Knowles MM, Latter S, Elsey H, McCann DC, et al. Barriers to, and facilitators of, parenting programmes for childhood behaviour problems: a qualitative synthesis of studies of parents' and professionals' perceptions. Eur Child Adolesc Psychiatry 2013;22:653–70.
- 31. Sapiets SJ, Totsika V, Hastings RP. Factors influencing access to early intervention for families of children with developmental disabilities: a narrative review. *J Appl Res Intellect Disabil* 2021;34:695–711.
- 32. Carr T, Lord C. A pilot study promoting participation of families with limited resources in early autism intervention. *Res Autism Spectr Disord* 2016;**25**:87–96.

- 33. Hudson A, Cameron C, Matthews J. The wide-scale implementation of a support program for parents of children with an intellectual disability and difficult behaviour. *J Intellect Dev Disabil* 2008;33:117–26.
- 34. Patterson GR. The early development of coercive family process. In Reid JB, Patterson GR, Snyder J, editors. Antisocial Behavior in Children and Adolescents: A Developmental Analysis and Model for Intervention. Washington, DC; 2002. pp. 25–44.
- 35. Whittingham K, Sofronoff K, Sheffield JK. Stepping Stones Triple P: a pilot study to evaluate acceptability of the program by parents of a child diagnosed with an autism spectrum disorder. *Res Dev Disabil* 2006:**27**:364–80.
- 36. Roux G, Sofronoff K, Sanders M. A randomized controlled trial of group Stepping Stones Triple P: a mixed-disability trial. *Fam Process* 2013;**52**:411–24.
- 37. Tellegen CL, Sanders MR. A randomized controlled trial evaluating a brief parenting program with children with autism spectrum disorders. *J Consult Clin Psychol* 2014;82:1193–200.
- 38. Kasperzack D, Schrott B, Mingebach T, Becker K, Burghardt R, Kamp-Becker I. Effectiveness of the Stepping Stones Triple P group parenting program in reducing comorbid behavioral problems in children with autism. *Autism* 2020;**24**:423–36.
- 39. National Institute for Health and Care Excellence (NICE). Challenging Behaviour and Learning Disabilities: Prevention and Interventions for People with Learning Disabilities Whose Behaviour Challenges. NICE Guideline [NG11]. London: NICE; 2015. URL: www.nice.org.uk/guidance/ng11 (accessed 14 June 2022).
- 40. Farris O, Royston R, Absoud M, Ambler G, Barnes J, Hunter R, *et al.* Clinical and cost effectiveness of a parent mediated intervention to reduce challenging behaviour in pre-schoolers with moderate to severe intellectual disability (EPICC-ID) study protocol: a multi-centre, parallel-group randomised controlled trial. *BMC Psychiatry* 2020;**20**:1–11.
- 41. Achenbach T, Rescorla LA. Achenbach System of Empirically Based Assessment. Retrieved from Mental Measurements Yearbook via EBSCOhost. 2007.
- 42. Dekker MC, Nunn R, Koot HM. Psychometric properties of the revised developmental behaviour checklist scales in Dutch children with intellectual disability. *J Intellect Disabil Res* 2002;**46**:61–75.
- 43. Wallander JL, Dekker MC, Koot HM. Risk factors for psychopathology in children with intellectual disability: a prospective longitudinal population-based study. *J Intellect Disabil Res* 2006;**50**:259–68.
- 44. Sanders MR, Waugh L, Tully L, Hynes K. *The Revised Family Observation Schedule*. 3rd edn. Brisbane, QLD, Australia: Parenting and Family Support Centre; 1996.
- 45. Sanders MR, Christensen AP. A comparison of the effects of child management and planned activities training in five parenting environments. *J Abnorm Child Psychol* 1985;13:101–17.
- 46. Achenbach TM, Rescorla LA. *Manual for the ASEBA Preschool Forms and Profiles*. Vol. 30. Burlington, VT: University of Vermont, Research Center for Children, Youth, & Families; 2000.
- 47. Plant KM, Sanders MR. Reducing problem behavior during care-giving in families of preschool-aged children with developmental disabilities. *Res Dev Disabil* 2007;**28**:362–85.
- 48. Hankins M. The reliability of the twelve-item general health questionnaire (GHQ-12) under realistic assumptions. *BMC Public Health* 2008;**8**:1–7.
- 49. Shevlin M, Adamson G. Alternative factor models and factorial invariance of the GHQ-12: a large sample analysis using confirmatory factor analysis. *Psychol Assess* 2005;**17**:231–6.

- 50. Rousey A, Best S, Blacher J. Mothers' and fathers' perceptions of stress and coping with children who have severe disabilities. *Am J Ment Retard* 1992;**97**:99–110.
- 51. Johnston C, Mash EJ. A measure of parenting satisfaction and efficacy. *J Clin Child Psychol* 1989;**18**:167–75.
- 52. Ohan JL, Leung DW, Johnston C. The Parenting Sense of Competence Scale: Evidence of a Stable Factor Structure and Validity. Can J Behav Sci 2000 Oct;**32**:251.
- 53. Byford S, Barrett B, Roberts C, Wilkinson P, Dubicka B, Kelvin RG, *et al.* Cost-effectiveness of selective serotonin reuptake inhibitors and routine specialist care with and without cognitive-behavioural therapy in adolescents with major depression. *Br J Psychiatry* 2007;**191**:521–7.
- 54. Varni JW, Seid M, Rode CA. The PedsQL™: measurement model for the pediatric quality of life inventory. *Med Care* 1999;37:126–39.
- 55. Varni JW, Seid M, Kurtin PS. PedsQL[™] 4.0: reliability and validity of the pediatric quality of life Inventory[™] Version 4.0 generic core scales in healthy and patient populations. *Med Care* 2001;39:800–12.
- 56. EuroQol Research Foundation. EQ-5D-5L User Guide. 2019.
- 57. Mullen E. Mullen Scales of Early Learning. MInnesota MN: AGS, Circle Pines; 1995. pp. 58-64.
- 58. Sanders MR. Triple P-positive parenting program: towards an empirically validated multilevel parenting and family support strategy for the prevention of behavior and emotional problems in children. Clin Child Fam Psychol Rev 1999;2:71–90.
- 59. Oakley A, Strange V, Bonell C, Allen E, Stephenson J. Process evaluation in randomised controlled trials of complex interventions. *Br Med J* 2006;**332**:413–6.
- 60. Roberts C, Roberts SA. *Design and Analysis of Clinical Trials with Clustering Effects due to Treatment*. URL: www.SCTjournal.com (accessed 14 June 2022).
- 61. Roberts C, Batistatou E, Roberts SA. Design and analysis of trials with a partially nested design and a binary outcome measure. *Stat Med* 2016;**35**:1616–36.
- 62. Khan KA, Petrou S, Rivero-Arias O, Walters SJ, Boyle SE. Mapping EQ-5D utility scores from the PedsQL™ generic core scales. *PharmacoEcon* 2014;**32**:693–706.
- 63. Hernández Alava M, Pudney S, Wailoo A. Final report: estimating the relationship between EQ-5D-5L and EQ-5D-3L: results from an English Population Study. *PharmacoEcon* 2023;**41**:199–207.
- 64. Manca A, Hawkins N, Sculpher MJ. Estimating mean QALYs in trial-based cost-effectiveness analysis: the importance of controlling for baseline utility. *Health Econ* 2005;**14**:487–96.
- 65. Curtis L, Burns A. *Unit Costs of Health and Social Care*. Canterbury: Personal Social Services Research Unit, University of Kent; 2017.
- 66. National Institute for Health and Care Excellence (NICE). *The Manual Process and Methods*. Health Technology Evaluations. NICE; 2022. URL: www.nice.org.uk/process/pmg36 (accessed 14 June 2022).
- 67. Fenwick E, Byford S. A guide to cost-effectiveness acceptability curves. *Br J Psychiatry* 2005;**187**:106–8.
- 68. Stinnett AA, Mullahy J. Net health benefits: a new framework for the analysis of uncertainty in cost-effectiveness analysis. *Med Decis Making* 2016;**16**:S68–80.
- 69. Wimo A, Gustavsson A, Jonsson L, Winblad B, Hsu MA, Gannon B. Application of resource utilization in dementia (RUD) instrument in a global setting. *Alzheimers Dement* 2013;**9**:429–35.

- 70. Claxton K, Martin S, Soares M, Rice N, Spackman E, Hinde S, *et al.* Methods for the estimation of the National Institute for Health and care excellence cost-effectiveness threshold. *Health Technol Assess* 2015;**19**(14):1–504.
- 71. INVOLVE. Briefing Notes for Researchers: Involving the Public in NHS, Public Health and Social Care Research. Eastleigh: INVOLVE; 2012.
- 72. Hassiotis A, Poppe M, Strydom A, Vickerstaff V, Hall I, Crabtree J, et al. Positive behaviour support training for staff for treating challenging behaviour in people with intellectual disabilities: a cluster RCT. Health Technol Assess 2018;22(15):1–110.
- 73. Craig P, Dieppe P, Macintyre S, Mitchie S, Nazareth I, Petticrew M. Developing and evaluating complex interventions: the new Medical Research Council guidance. *BMJ* 2008;**337**:979–83.
- 74. Moore GF, Audrey S, Barker M, Bond L, Bonell C, Hardeman W, et al. Process evaluation of complex interventions: Medical Research Council guidance. BMJ 2015;350:h1258. https://doi.org/10.1136/bmj.h1258
- 75. Savaya R, Waysman M. The logic model: a tool for incorporating theory in development and evaluation of programs. *Admin Soc Work* 2005;**29**:85–103.
- 76. Green J, Charman T, McConachie H, Aldred C, Slonims V, Howlin P, et al.; PACT Consortium. Parent-mediated communication-focused treatment in children with autism (PACT): a randomised controlled trial. *Lancet* 2010;375:2152–60.
- 77. Braun V, Clarke V. Using thematic analysis in psychology. Qual Res Psychol 2006;3:77-101.
- 78. Ruane A, Carr A. Systematic review and meta-analysis of Stepping Stones Triple P for parents of children with disabilities. *Fam Process* 2019;**58**:232–46.
- 79. Brian J, Tint A, Chiba Branson J, Pilkington M, Program D, Bloorview H. Effectiveness of Group Stepping Stones positive parenting program for children with autism spectrum disorder and disruptive behaviour: program evaluation from a large community implementation. *JoDD J De Disabil* 2021;**26**:1–9.
- 80. Schrott B, Kasperzack D, Weber L, Becker K, Burghardt R, Kamp-Becker I. Effectiveness of the Stepping Stones Triple P group parenting program as an additional intervention in the treatment of autism spectrum disorders: effects on parenting variables. *J Autism Dev Disord* 2019;**49**:913–23.
- 81. Sofronoff K, Jahnel D, Sanders M. Stepping Stones Triple P seminars for parents of a child with a disability: a randomized controlled trial. *Res Dev Disabil* 2011;**32**:2253–62.
- 82. NHS Digital. Waiting Times for Children and Young People's Mental Health Services 2018–2019. 2019.
- 83. Watson SL, Hayes SA, Radford-Paz E. 'Diagnose me Please!': a review of research about the journey and initial impact of parents seeking a diagnosis of developmental disability for their child. In *International Review of Research in Developmental Disabilities*. 2011. pp. 31–71.
- 84. Morpeth L, Blower S, Tobin K, Taylor RS, Bywater T, Edwards RT, *et al.* The effectiveness of the Incredible Years pre-school parenting programme in the United Kingdom: a pragmatic randomised controlled trial. *Child Care Pract* 2017;23:141–61.
- 85. Rogers G, Perez-Olivas G, Stenfert Kroese B, Patel V, Murphy G, Rose J, *et al.* The experiences of mothers of children and young people with intellectual disabilities during the first COVID-19 lockdown period. *J Appl Res Intellect Disabil* 2021;34:1421–30.
- 86. Rose J, Willner P, Cooper V, Langdon PE, Murphy GH, Stenfert Kroese B. The effect on and experience of families with a member who has intellectual and developmental disabilities of the COVID-19 pandemic in the UK: developing an investigation. *Int J Dev Disabil* 2020;**1**:3.

- 87. Paulauskaite L, Farris O, Spencer HM, Absoud M, Ambler G, Barnes J, et al. My son can't socially distance or wear a mask: how families of preschool children with severe developmental delays and challenging behavior experienced the COVID-19 pandemic. *J Mental Health Res Intellect Disabil* 2021;14:225–36.
- 88. Lee V, Albaum C, Tablon Modica P, Ahmad F, Gorter JW, Khanlou N, *et al*. The impact of COVID-19 on the mental health and wellbeing of caregivers of autistic children and youth: a scoping review. *Autism Res* 2021;**14**:2477–94.
- 89. Hinton S, Sheffield J, Sanders MR, Sofronoff K. A randomized controlled trial of a telehealth parenting intervention: a mixed-disability trial. *Res Dev Disabil* 2017;**65**:74–85.
- 90. Reese RJ, Slone NC, Soares N, Sprang R. Telehealth for underserved families: an evidence-based parenting program. *Psychol Serv* 2012;**9**:320–2.
- 91. Reese RJ, Slone NC, Soares N, Sprang R. Using telepsychology to provide a group parenting program: a preliminary evaluation of effectiveness. *Psychol Serv* 2015;**12**:274–82.
- 92. Gore N, Hastings R, Brady S. Early intervention for children with learning disabilities: making use of what we know. *Tizard Learn Disabil Rev* 2014;**19**:181–9.
- 93. Roberts C, Mazzucchelli T, Taylor K, Reid R. Early intervention for behaviour problems in young children with developmental disabilities. *Int J Disabil Dev Educ* 2003;**50**:275–92.
- 94. Cooper V, Emerson E, Glover G, Gore N, Hassiotis A, Hastings R, *et al.* Early intervention for children with learning disabilities whose behaviour challenges. Briefing paper. Challenging Behaviour Foundation; 2014.
- 95. Aref-Adib G, Hassiotis A. Frontline 2020: the new age for telemental health. *Lancet Psychiatry* 2021;**8**:3–4.
- 96. Sanders MR, Mazzucchelli TG. Mechanisms of change in population-based parenting interventions for children and adolescents. *J Clin Child Adolesc Psychol* 2022;**51**:277–94.
- 97. Meyer RD, Ratitch B, Wolbers M, Marchenko O, Quan H, Li D, *et al.* Statistical issues and recommendations for clinical trials conducted during the COVID-19 pandemic. *Stat Biopharm Res* 2020;**12**:399–411.
- 98. Office for National Statistics. *Ethnicity and National Identity in England and Wales*. 2011. URL: https://www.ons.gov.uk/peoplepopulationandcommunity/culturalidentity/ethnicity/articles/ethnicityandnationalidentityinenglandandwales/2012-12-11 (accessed 14 June 2022).
- 99. Absoud M, Wake H, Ziriat M, Hassiotis A. Managing challenging behaviour in children with possible learning disability. *BMJ* 2019;365:l1663. https://doi.org/10.1136/bmj.l1663
- 100. Einfeld SL, Ellis LA, Doran CM, Emerson E, Horstead SK, Madden RH, Tonge BJ. Behavior problems increase costs of care of children with intellectual disabilities. *J Mental Health Res Intellect Disabil* 2010;3:202–9.
- Kennedy EMM, French L, Roberts C. Personalised interventions for subgroups of children with conduct problems. *Cochrane Database Syst Rev* 2017;2017. https://doi. org/10.1002/14651858.CD012746

EME HSDR HTA PGfAR PHR

Part of the NIHR Journals Library www.journalslibrary.nihr.ac.uk

This report presents independent research funded by the National Institute for Health and Care Research (NIHR). The views expressed are those of the author(s) and not necessarily those of the NHS, the NIHR or the Department of Health and Social Care

Published by the NIHR Journals Library