WD 0141-675: a case study on how to follow-up astrometric planet candidates around white dwarfs

Laura K. Rogers⁽¹⁾, ¹* John Debes,² Richard J. Anslow,¹ Amy Bonsor⁽¹⁾, ¹ S. L. Casewell,³ Leonardo A. Dos Santos⁽¹⁾, ² Patrick Dufour,⁴ Boris T. Gänsicke⁽¹⁾, ⁵ Nicola Gentile Fusillo⁽¹⁾, ⁶ Detlev Koester⁽¹⁾, ⁷ Louise Dyregaard Nielsen,⁸ Zephyr Penoyre⁽¹⁾, ⁹ Emily L. Rickman,¹⁰ Johannes Sahlmann⁽¹⁾, ¹¹ Pier-Emmanuel Tremblay,⁵ Andrew Vanderburg⁽¹⁾, ¹² Siyi Xu(许偲艺)⁽¹⁾, ¹³ Erik Dennihy, ¹⁴ Jay Farihi⁽¹⁾, ¹⁵ J. J. Hermes⁽¹⁾, ¹⁶ Simon Hodgkin, ¹ Mukremin Kilic⁽¹⁾, ¹⁷ Piotr M. Kowalski, ¹⁸ Hannah Sanderson⁽¹⁾, ¹⁹ and Silvia Toonen²⁰

Affiliations are listed at the end of the paper

Accepted 2023 October 6. Received 2023 September 19; in original form 2023 July 7

ABSTRACT

This work combines spectroscopic and photometric data of the polluted white dwarf WD 0141–675, which has a now retracted astrometric super-Jupiter candidate, and investigates the most promising ways to confirm *Gaia* astrometric planetary candidates and obtain follow-up data. Obtaining precise radial velocity measurements for white dwarfs is challenging due to their intrinsic faint magnitudes, lack of spectral absorption lines, and broad spectral features. However, dedicated radial velocity campaigns are capable of confirming close-in giant exoplanets (a few M_{Jup}) around polluted white dwarfs, where additional metal lines aid radial velocity measurements. Infrared emission from these giant exoplanets is shown to be detectable with *JWST* Mid-Infrared Instrument (MIRI) and will provide constraints on the formation of the planet. Using the initial *Gaia* astrometric solution for WD 0141–675 as a case study, if there were a planet with a 33.65 d period or less with a nearly edge-on orbit, (1) ground-based radial velocity monitoring limits the mass to <15.4 M_{Jup} , and (2) space-based infrared photometry shows a lack of infrared excess and in a cloud-free planetary cooling scenario, a substellar companion would have to be <16 M_{Jup} and be older than 3.7 Gyr. These results demonstrate how radial velocities and infrared photometry can probe the mass of the objects producing some of the astrometric signals, and rule out parts of the brown dwarf and planet mass parameter space. Therefore, combining astrometric data with spectroscopic and photometric data is crucial to both confirm and characterize astrometric planet candidates around white dwarfs.

Key words: techniques: radial velocities – planets and satellites: composition – planets and satellites: detection – planets and satellites: dynamical evolution and stability – stars: individual: WD 0141–675 – white dwarfs.

1 INTRODUCTION

Exoplanets are known to be ubiquitous, with over 5000 discovered around main-sequence stars; however, few planets have been confirmed around white dwarf stars. White dwarfs are the final products of stellar evolution for low- and intermediate-mass stars with an initial main-sequence mass less than 9–12 M_{\odot} (e.g. Lauffer, Romero & Kepler 2018; Althaus et al. 2021); roughly 97 per cent of the stars in the Milky Way will evolve to white dwarfs (Fontaine, Brassard & Bergeron 2001). The accurate *Gaia* parallax measurements for stars in the Milky Way have enabled the number of white dwarfs discovered to increase by an order of magnitude, with the most recent catalogue reporting 359 000 high-confidence white dwarf candidates (Gentile Fusillo et al. 2021).

* E-mail: laura.rogers@ast.cam.ac.uk

There is an ever-increasing number of remnant planetary systems discovered around white dwarf stars. The most common observations are metal pollution in the white dwarfs' photosphere that is attributed to the accretion of planetesimals that have been tidally disrupted when on star-grazing orbits. This is observed in 25-50 per cent of white dwarfs cooler than 25000 K, where radiative levitation effects are negligible so the pollution source must be external (Zuckerman et al. 2003, 2010; Koester, Gänsicke & Farihi 2014; Wilson et al. 2019). Observations of the circumstellar environment reveal infrared excesses from circumstellar dust in 1.5-4 per cent of white dwarfs (e.g. Wilson et al. 2019), double-peaked gaseous emission features in 0.067 per cent of white dwarfs (Manser et al. 2020), and transiting debris around of order 10 white dwarfs (e.g. Vanderburg et al. 2015). However, there are still very few confirmed planets around white dwarfs, and they are either inferred to be present or remain unconfirmed (Sigurdsson et al. 2003; Gänsicke et al. 2019; Blackman et al. 2021). The most notable candidate is WD 1856+534 b, a giant transiting planet candidate found from the

[©] The Author(s) 2023.

Published by Oxford University Press on behalf of Royal Astronomical Society. This is an Open Access article distributed under the terms of the Creative Commons Attribution License (https://creativecommons.org/licenses/by/4.0/), which permits unrestricted reuse, distribution, and reproduction in any medium, provided the original work is properly cited.

 Table 1. Properties of WD 0141-675 from Gaia DR3 and the astrometric orbital solution for the (now retracted) candidate planet.

Gaia DR3 number	4698424845771339520	
RA	01:43:00.98	
Dec.	-67:18:30.35	
D(pc)	9.72	
G band (mag)	13.69	
$G_{\rm BP}$ band (mag)	13.94	
$G_{\rm RP}$ band (mag)	13.29	
SpT	DAZ^{a}	
RUWE	1.049	
Subasavage et al. (2017) ^b		
$T_{\rm eff}$ (K)	6380 (120)	
$\log\left(g\right)\left(\operatorname{cm}\mathrm{s}^{-2}\right)$	7.97 (0.03)	
$\tau_{\rm cool}$ (Gyr)	$1.94^{+0.13}_{-0.12}$ ^d	
Total age (Gyr)	$8.02^{+3.62}_{-2.99}$ d	
$M(\mathrm{M}_{\odot})$	$(0.58 (0.02)^d)$	
$\log(q)^c$	-7.59	
Spectroscopic method (this work)		
$T_{\rm eff}$ (K)	6421 (90)	
$\log(g) \text{ (cm s}^{-2})$	8.10 (0.04)	
$\tau_{\rm cool}$ (Gyr)	$2.30 \substack{+0.27 \ d}{-0.18}$	
···· • •		
Total age (Gyr)	$4.03 \stackrel{+2.38}{_{-0.59}} d$	
$M(\mathrm{M}_{\odot})$	$0.65 (0.03)^d$	
$\log(q)^c$	-7.80	
Photometric method (this work)		
$T_{\rm eff}$ (K)	6321 (50)	
$\log\left(g\right)\left(\mathrm{cm}\;\mathrm{s}^{-2}\right)$	7.97 (0.03)	
$\tau_{\rm cool}$ (Gyr)	$1.98^{+0.10d}_{-0.09}$	
Total age (Gyr)	$8.06^{+3.64}_{-2.98}$ d	
$M(M_{\odot})$	$(0.57 (0.02)^d)^{-2.98}$	
$\log(q)^{c}$	-7.55	
Planet period (d)	33.65 ± 0.05^{e}	
Planet mass (M_{Jup})	$9.26^{+2.64}_{-1.15}$	
Inclination (°)	87.0 ± 4.1^{e}	

Notes. ^aSpT from Debes & Kilic (2010).

 b White dwarf parameters from Subasavage et al. (2017) derived using photometry.

 $^{c}q = \log_{10}(M_{\text{CVZ}}/M_{\text{WD}})$, the mass ratio of the convective zone of the white dwarf, M_{CVZ} , to the total mass of the white dwarf, M_{WD} .

^dTotal age, cooling age (τ_{cool}), and mass are calculated using WDWARFDATE (Kiman et al. 2022).

^{*e*}Planet parameters from Gaia Collaboration (2023b), inferred from Monte Carlo resampling, the median of the planet mass is 9.26 M_{Jup} , and the mode is 8.3 M_{Jup} . The posterior distribution of the mass overlaps with the brown dwarf mass regime.

Transiting Exoplanet Survey Satellite (TESS) data on an orbit of 1.4 d (Vanderburg et al. 2020). The tidal disruption scenario as the origin of the observed metal pollution requires the presence of surviving large planets in the outer system, capable of scattering smaller rocky bodies within the tidal disruption radius of the white dwarf (e.g. Debes & Sigurdsson 2002). In order for 25–50 per cent of white dwarfs to be polluted, surviving giant planets must therefore be relatively common. However, planets around white dwarfs remain difficult to detect due to, for example, low transit probabilities or few/no narrow absorption lines for precise radial velocity measurements (e.g. Maxted, Marsh & Moran 2000; Faedi et al. 2011; Belardi et al. 2016).

There are more detections of white dwarfs with substellar companions than there are detections of planets around white dwarfs, however, these are still rare with estimates of an occurrence rate of approximately 0.5 per cent (Steele et al. 2011). This low number is partly a result of substellar companions not surviving the evolution of the host star due to their masses and orbital locations (Nelemans & Tauris 1998; Nordhaus et al. 2010; Mustill et al. 2013). The commonly accepted origin of close white dwarf substellar binaries is post-common-envelope evolution, where one star in a binary system evolves to a red giant and overflows its Roche lobe forming a common envelope around the binary (e.g. Lagos et al. 2021). Drag causes orbital angular momentum to be lost, resulting in the binary separation decreasing. If the envelope is ejected, this leaves a white dwarf in a binary with a close companion (e.g. Maxted et al. 2006). It is unknown whether pollution is correlated or uncorrelated with the presence of a close substellar companion. Only one white dwarf-brown dwarf system shows metal pollution; Farihi, Parsons & Gänsicke (2017) reported a white dwarf substellar binary, where a circumbinary dust disc orbiting a polluted white dwarf (SDSS J155720.77+091624.6) was identified with a brown dwarf companion on a 2.27 h orbit.

The exquisite astrometric capabilities of Gaia open a new window of opportunity to discover planets around white dwarfs; with the release of Gaia Data Release 5 (DR5) around 10 gas giants on wide orbits (0.03–13 M_{Jup} with semimajor axes 1.6–3.91 au) are expected to be discovered around white dwarfs (Perryman et al. 2014; Sanderson, Bonsor & Mustill 2022). The first astrometric orbital solutions were released as part of the Gaia Data Release 3 (DR3; Gaia Collaboration 2023a). This presented the first astrometric planet candidate around a white dwarf (Gaia Collaboration 2023b), a super-Jupiter around Gaia DR3 4698424845771339520 (WD 0141-675). Because of its proximity to the Sun (9.72 pc) and its brightness, WD 0141-675 is a well-studied white dwarf with archival photometric and spectroscopic data covering the ultraviolet through to mid-infrared wavelengths. It was first classified as a DA white dwarf in Hintzen & Jensen (1979), and high-resolution spectra later revealed the presence of Ca H&K lines, a sign that this white dwarf is polluted with heavy metals (Debes & Kilic 2010). Both accretion from the interstellar medium (ISM) and intermediate absorption from the ISM are unlikely to explain the pollution as WD 0141-675 is 9.72 pc away and lies within the local bubble. As it is nearby, bright, and polluted it was included in the search for astrometric companions with Gaia DR3 (Holl et al. 2023). The astrometric data were better fitted by including a companion instead of a single star. The Gaia DR3 non-single star orbital solution had a companion mass of $9.26 M_{Jup}$ and a period of 33.65 d, see Table 1 for further details. In 2023 May it was announced that there were false positives in the Gaia astrometric solutions, and WD 0141-675 no longer has a non-single star astrometric solution.¹

This work presents a case study using the nearby polluted white dwarf WD 0141–675 to place constraints on the planetary material being accreted by the white dwarf and investigate how to follow-up astrometric candidate planets to confirm and characterize them. This paper presents a detailed photometric and spectroscopic analysis of WD 0141–675 to probe what could be done to confirm and characterize astrometric planet candidates given an astrometric solution similar to that originally posed with a planetary mass of 9.26 M_{Jup} and a period of 33.65 d. Section 2 reports the optical and ultraviolet spectroscopic observations that were used to obtain the

¹https://www.cosmos.esa.int/web/gaia/dr3-known-issues

Table 2. Radial velocities (RV) from MIKE and X-shooter. S/N measuredper pixel at the continuum around the Ca K line (3933 Å).

Instrument	MJD (d)	S/N	RV (km s ⁻¹)	
MIKE	KE 54698.691		63.19 ± 0.19	
MIKE	MIKE 55119.604		63.78 ± 1.05	
MIKE	MIKE 55363.876		64.23 ± 1.17	
MIKE	55410.775	14.5	62.98 ± 0.50	
MIKE	55412.774	35.0	62.51 ± 0.28	
X-shooter	57961.845	170.0	64.60 ± 0.55	
X-shooter 58822.521		120.0	66.39 ± 0.85	

abundance of the material polluting the white dwarf, constrain the accretion rate onto the white dwarf, and put limits on the composition of the parent body accreted, as derived in Section 5. Section 3 reports the full spectral energy distribution (SED) with details on how to calculate limits to emission from planetary companions calculated using planetary cooling models. Radial velocities were calculated using the optical spectra to put constraints on the mass of the planet candidate, as described in Section 4. Section 6 investigates the origin of the pollutant material in the photosphere of the white dwarf. Finally, the discussions and conclusions on how to use this work to follow up astrometric planet candidates are presented in Sections 7 and 8.

2 SPECTROSCOPIC OBSERVATIONS

2.1 MIKE/Magellan

WD 0141-675 was observed five times with the Magellan Inamori Kyocera Echelle (MIKE) spectrograph (Bernstein et al. 2003) on the 6.5 m Magellan Clay Telescope at Las Campanas Observatory between 2008 and 2010 (PI: Debes). The MIKE spectrograph is a double echelle spectrograph with two arms covering wavelengths of 3350–5000 Å (blue) and 4900–9500 Å (red). The data were obtained under varying atmospheric conditions with the $0.7 \times 5 \operatorname{arcsec}^2$ slit. This gave a spectral resolution of \sim 35000 for the red arm and 46000 for the blue arm. The spectra were binned at 2 \times 2 and had a slow readout speed. The data were reduced with the standard CARNEGIE PYTHON MIKE pipeline including extraction, flat-fielding, and wavelength calibration (Kelson et al. 2000; Kelson 2003). Because of the conditions, this gave a signal-to-noise ratio (S/N) per pixel of 8-43, as reported in Table 2. To determine the pollutant abundance, these data were stacked together, weighted by their S/N, to achieve a final stacked spectrum with an S/N of 50-60 at the continuum around the Ca K line (3933 Å). These data were corrected for radial velocity shifts before they were stacked.

2.2 VLT X-shooter

WD 0141–675 was observed with the echelle spectrograph Xshooter (Vernet et al. 2011) on Unit Telescope 3 of the Very Large Telescope (VLT) at Paranal Observatory, Chile. X-shooter enables simultaneous observations in the three arms: ultraviolet-blue (UVB; 3000–5595 Å), visible (VIS; 5595–10240 Å), and near-Infrared (NIR; 10240–24800 Å). Observations of WD 0141–675 have been taken in two modes: STARE mode, where a spectrum is taken using a fixed point on the sky, and NOD mode, where the telescope is nodded between two positions to reduce the effect of the sky background, important for NIR observations. The NOD mode observations were taken on 2017 July 27 with run ID 099.D-0661 (PI: Gänsicke) with a nodding throw length of 5 arcsec, and the STARE mode observations were taken on 2019 December 5 with run ID 1103.D-0763 (PI: Gänsicke). For all observations a 1.0, 0.9, and 0.9 arcsec slit width are used for the UVB, VIS, and NIR arms, this gives an optimal resolution $(\lambda/\Delta\lambda)$ of 5400, 8900, and 5600, respectively. The data reduction was performed using the standard procedures within the REFLEX reduction tool² developed by the European Southern Obseratory (ESO) with minor changes adopted to optimize the spectral extraction (Freudling et al. 2013). Telluric line removal was performed on the reduced spectra using MOLECFIT (Kausch et al. 2015; Smette et al. 2015). This gave a S/N per pixel of 170 and 120, as reported in Table 2.

2.3 Hubble STIS

WD 0141–675 was observed with the Space Telescope Imaging Spectrograph (STIS) on the *Hubble Space Telescope (HST)* on 2016 May 4 (PI: Gänsicke). The G230L grating was used with a central wavelength of 2376 Å, this gives wavelength coverage of 1570–3180 Å and a resolving power of 500. The exposure time was 2293 s giving an S/N of 70.

3 SED AND SPECTRAL MODELLING

3.1 White dwarf parameters

Two methods were used to derive the white dwarf parameters: the first fitted white dwarf models to the pressure-broadened hydrogen spectral lines (the spectroscopic method), and the second fitted white dwarf models to broad-band photometry (the photometric method). A description of these techniques, the models, and minimization methods used are discussed in detail in Bergeron et al. (2019) and Genest-Beaulieu & Bergeron (2019). The spectroscopic fit to the hydrogen absorption lines is shown in Fig. 1, with an effective temperature of 6421 ± 90 K and $\log(g)$ of 8.10 ± 0.04 . The adopted uncertainties are from Liebert, Bergeron & Holberg (2005), giving 1.4 per cent in effective temperature and 0.04 dex in $\log(g)$; this does not take into account systematic errors from the model atmospheres. For the photometric method, Galaxy Evolution Explorer (GALEX) near-ultraviolet (NUV), SkyMapper *uvgriz* (Wolf et al. 2018), and Two Micron All-Sky Survey (2MASS) JHK photometry (Cutri et al. 2003) were fitted. Parallaxes from Gaia were required to obtain log(g) and evolutionary models described in Bédard et al. (2020) were used to derive the mass of the white dwarf. Reddening is not considered as it only becomes important for objects >100 pc. The best-fitting photometric effective temperature and $\log(g)$ were 6321 ± 50 K and 7.97 \pm 0.03, respectively (Table 1), with 1σ errors calculated separately using a reduced χ^2 analysis. The derived values for the spectroscopic and photometric methods are reported in Table 1. Previously derived photometric parameters from Subasavage et al. (2017) are reported for reference; it should be noted that these parameters were derived prior to the Gaia parallax measurements. The total ages derived from the photometric and spectroscopic parameters are different by a factor of 2, this has a significant impact on the detectability and properties of planets around these stars.

3.2 Spectral energy distribution

In order to assess the spectral energy distribution (SED) of WD 0141–675, photometry was collated from *GALEX* in the NUV

²http://www.eso.org/sci/software/esoreflex/

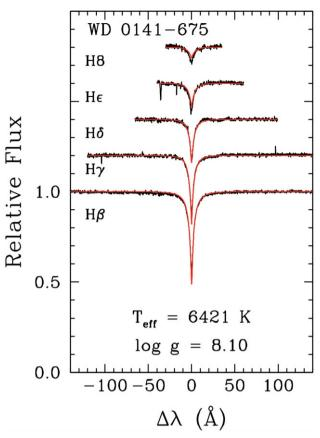


Figure 1. Normalized sections of the X-shooter spectrum for WD 0141–675 showing the Balmer lines vertically offset from one another. The best-fitting white dwarf model from the spectroscopic method (see Section 3.1 for further details) is overplotted in red with an effective temperature of 6421 K and $\log(g)$ of 8.10.

band, SkyMapper in the optical (*uvgriz*), 2MASS for the NIR photometry *JHK* bands, and *Spitzer* for the mid-infrared (Kilic et al. 2008). The Kilic et al. (2008) data were used for all *Spitzer* bands except for the 4.5 μ m band, where data from programme 60161 (PI: Burleigh) were used due to the higher S/N. The Infrared Array Camera (IRAC) Channel 2 (IRAC2; 4.5 μ m) had 20 frames taken, each with an exposure time of 30 s. These data were reduced using the MOPEX pipeline, and aperture photometry was performed using APEX and using the recommended pixel-to-pixel and array location corrections for the IRAC warm mission, resulting in an S/N of 210.

The full SED, including the spectra from VLT X-shooter and *HST* STIS, and the photometry as outlined above are shown in Fig. 2. The white dwarf model overplotted on the data assumes the photometric temperature and log (*g*). The STIS and *GALEX* data in the NUV lie systematically above the white dwarf models. Different white dwarf models were tested in an attempt to reproduce the observed ultraviolet excess including models at higher effective temperatures, atmospheric models that included He and metal pollutants (Dufour et al. 2012), models that included 3D effects (Tremblay et al. 2013), and independent models that previous work used to successfully reproduce NUV through IRAC spectra of cool ($T_{\text{eff}} < 5600$ K) white dwarfs (Saumon, Holberg & Kowalski 2014). None of the models reproduce the ultraviolet excess. This may point to some minor problems with the existing models, however, this is not important for the analysis performed in this paper.

Assuming the *Gaia* astrometric solution for WD 0141–675 with the planet candidate having a period of 33.65 d, the companion is an unresolved source that could cause an infrared excess (e.g. Steele et al. 2011), if bright enough. Previous studies that assessed the SED of WD 0141–675 reported no excess infrared emission (Kilic et al. 2006; Mullally et al. 2007). This work corroborates these claims with neither the *Spitzer* photometry nor the NIR X-shooter arm displaying excess infrared emission above what is expected from an isolated white dwarf. Therefore, strong constraints can be put on the emission from a candidate cool companion.

Planetary cooling models are used to place photometric limits on a substellar companion with the properties identified by the Gaia astrometric solution. It is difficult to precisely predict the spectra of planets around white dwarfs as the age is unknown, the upper atmosphere may have been altered during post-mainsequence evolution, or the companion could have gained significant mass during common-envelope evolution with the host star. When assessing emission from planets around white dwarfs it is therefore crucial to consider a range of potential ages. The following considers two bounding cases in order to help place constraints on what might be possible to detect with existing observatories and to check for upper limits to existing mid-infrared photometry of this object from Spitzer and Wide-field Infrared Survey Explorer (WISE; Kilic et al. 2006, 2008; Mullally et al. 2007). The first bounding case is that the object was rejuvenated by the post-main sequence (e.g. Spiegel & Madhusudhan 2012; or formed during the start of the post-main sequence), and therefore for this case study of WD 0141-675 it would have a planetary cooling age of 2 Gyr. This corresponds to the average cooling age of the white dwarf from the three sets of white dwarf parameters in Table 1 calculated from WDWARFDATE (Kiman et al. 2022) using cooling models from Bédard et al. (2020). The second bounding case is that it formed in the protoplanetary disc and has been untouched by the stellar evolution of its host and it consequently has a cooling age equivalent to the total age of the system (equal to the white dwarf cooling age plus the time on the main sequence). The total age was calculated with WDWARFDATE using the Cummings et al. (2018) initial-final mass relation. Given the uncertainties on total age from different white dwarf parameters and that the initial-final mass relation is less reliable for the mass range of WD 0141-675 (Heintz et al. 2022), a conservative bounding case of 10 Gyr is used. To calculate the predicted planetary emission, SONORA-BOBCAT cloud-free, substellar atmosphere models were used (Marley et al. 2021). In the following analysis it is assumed that the object has both a solar metallicity and a C/O ratio.

The optimistic case is first considered where the companion accreted a significant amount of material during post-main-sequence evolution such that it has a young cooling age. For this case study, at the best-fitting mass of 9.26 M_{Jup} , a 2 Gyr cooling age implies a $T_{eff} = 370$ K and log (g) = 4.3. For these objects, the companion is brightest in the mid-infrared at *Spitzer* IRAC2 and *WISE* W2, with an expected flux of 0.2 mJy. As seen in Fig. 3, there is high-quality photometry of *Spitzer* IRAC2 and *WISE* W2 bands for WD 0141–675 and these observations would have detected excesses above the photosphere at 3σ significance for fluxes of 0.15 and 0.11 mJy, respectively. Therefore, these limits are below the expected flux for a young companion with a mass of 9.26 M_{Jup} , so a 2 Gyr old planet with this mass is ruled out. The *Spitzer* and *WISE* upper limit corresponds to an upper mass limit of 7 M_{Jup} for a 2 Gyr planet cooling age assuming a $T_{eff} = 330$ K and a log (g) = 4.3.

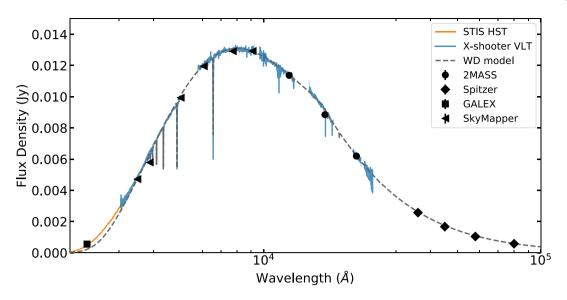


Figure 2. SED of WD 0141–675. The spectra are from *HST* STIS (orange), and VLT X-shooter (blue) that has been smoothed for clarity. The ultraviolet photometry is from the *GALEX* NUV band, the optical photometry is from SkyMapper, the NIR photometry (*JHK*) is from 2MASS, and the mid-infrared photometry from *Spitzer* is taken from Kilic et al. (2008). The white dwarf model assumes the parameters derived in Section 3 using the photometric method, with a temperature of 6321 K and log (g) of 7.97, and is overlaid as a grey dashed line. The spectra are scaled to this model to account for slit losses.

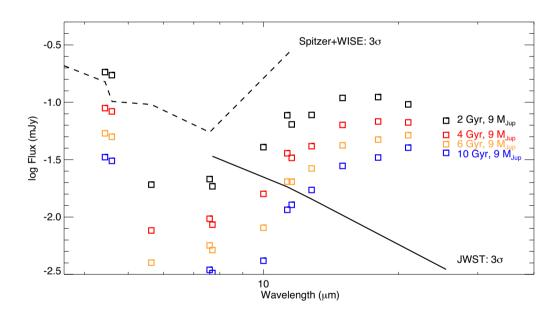


Figure 3. The expected emission from a 9.26 M_{Jup} planetary companion using SONORA-BOBCAT models for planetary cooling ages between 2 and 10 Gyr as a function of wavelength for WD 0141–675. The dashed black line shows the 3σ upper limits from *Spitzer* and *WISE* photometry of WD 0141–675; any models that lie above this should have been detected and can therefore be ruled out. From these limits, a companion temperature down to 330 K is ruled out, equivalent to planetary cooling ages of up to 3.7 Gyr. The predicted *JWST* 3σ infrared excess limits (6 per cent) are additionally shown as a black line; above 12 µm *JWST* Mid-Infrared Instrument (MIRI) can detect infrared emission from a 9.26 M_{Jup} cloud-free planet, regardless of whether it was 2 or 10 Gyr old.

Next, the case where the planet was unaffected by post-mainsequence evolution and matches the total age of the host white dwarf is considered. In this case for WD 0141–675, a 10 Gyr cooling age for a 9.26 M_{Jup} companion implies a $T_{eff} = 250$ K and log (g) = 4.4. Again, the companion is brightest at IRAC2 and W2, with predicted fluxes of 0.026 and 0.024 mJy, respectively, well below the upper limits and not detectable at these wavebands as seen in Fig. 3. The upper limits from *Spitzer* and *WISE* correspond to a 16 M_{Jup} companion for a 10 Gyr planet age, assuming $T_{eff} = 330$ K and log (g) = 4.5. Therefore, if the planet has a clear atmosphere, this rules out companions more massive than $16 M_{Jup}$. However, if the planet were cloudy, which would suppress the infrared flux, then no mass limits could be placed.

Assuming the case study where WD 0141–675 has a 9.26 M_{Jup} planetary-mass companion, the *Spitzer* and *WISE* 3σ upper limits correspond to an age of 3.7 Gyr, implying the planet candidate must be at least 3.7 Gyr old. Fig. 3 demonstrates that *JWST* is capable of detecting infrared emission from a 9.26 M_{Jup} planet of any age around WD 0141–675. The 21 µm *JWST* 3σ limit is equivalent to a planet just 16 per cent brighter than Jupiter, when scaled to the

distance of WD 0141-675 (9.72 pc). Therefore, as shown by this case study, JWST is sensitive enough to detect infrared emission from giant planets around white dwarf stars.

3.4 Photometric variability limits from existing surveys

Photometric surveys conducted in optical and infrared wavebands can produce key information on the orbit of candidate companions. Optical photometric surveys can put constraints on transiting planets, and if detected can place stringent limits on planetary radius and period. This can enable follow-up spectroscopic observations of the transit or eclipse of the companion to constrain the structure and composition of the atmosphere. Infrared surveys may provide information on the emission from the planet (Limbach et al. 2022), and time series data may detect variability in the planetary emission. This can be used to constrain the albedo of the companion.

For the case study of WD 0141-675, assuming the Gaia astrometric orbital solution and the errors associated with this, the candidate companion would have a 2.7 per cent transit probability. The TESS (Ricker et al. 2015) obtained data of WD 0141-675 in Sectors 1 and 2 (with a cadence of 2 min), and Sector 29 (with a cadence of 20 s), with each sector lasting approximately 27 d. LIGHTKURVE (Lightkurve Collaboration 2018) was used to assess whether any optical variability was observed that could be due to a transiting companion, or transiting tidally disrupted material. Lomb-Scargle periodograms were constructed that found no coherent, periodic variability (on any time-scale ranging from minutes to days) to a limit of at least 0.02 per cent amplitude, and as each sector spans most of the planet period (each sector is 27 d and the companion period was 33.65 ± 0.05 d). There is a 99.3 per cent likelihood that a transit should have been observed with TESS, this likelihood takes into account the gaps in the middle of the sectors. Including All-Sky Automated Survey 3 (ASAS3),³ All-Sky Automated Survey for SuperNovae (ASASSN),⁴ and Asteroid Terrestrial-impact Last Alert System (ATLAS; Tonry et al. 2018) ground-based data, this increases to 99.5 per cent. If the candidate planet were transiting the host star, an inclination of at least 89.8 would be required ($R = 1 R_{Jup}$). Therefore, with 99.5 per cent confidence, an inclination of 89.8-90°.2 can be ruled out for the candidate companion. Therefore, photometric surveys can rule out a range of inclinations that would otherwise be compatible with the Gaia astrometric solution.

WISE and NEOWISE observations from 2010 to 2020 were investigated using the untimely catalogue from Meisner et al. (2023) to investigate whether the mid-infrared fluxes varied over this baseline. There are 16 detections of WD 0141–675 in each of the 3.4 and 4.6 μ m bands taken over 4000 d. The resulting mid-infrared light curves were found to be consistent with a straight line within the errors, so over 4000 d there were no changes detected in the midinfrared flux for WD 0141–675.

4 RADIAL VELOCITIES

For main-sequence stars, radial velocities are crucial to detect exoplanets and determine their masses (e.g. Mayor & Queloz 1995). This is more difficult for white dwarfs as some white dwarfs have no spectral features (DCs) and if they do, the features are pressure broadened, making it difficult to obtain precise radial velocities. However, the astrometric candidates that *Gaia* will identify around white dwarfs are in the gas giant regime (massive planets with large radial velocity amplitudes), and therefore, for some candidates, they may show detectable radial velocity signatures. Additionally, if these planets are discovered around *polluted* white dwarfs, the metal lines tend to be narrower enabling increased radial velocity precision.

WD 0141-675 is both bright and polluted with narrow metal lines, therefore, it is an ideal target for precision radial velocities. Radial velocities were calculated for the available mid- and high-resolution optical spectra of WD 0141-675 as described in Section 2. The radial velocities were calculated by fitting a Gaussian profile to the core of the narrowest lines: the H α Balmer line, and the Ca H&K metals lines from the polluted material. For each spectrum, these lines were first measured to ensure they were detected at the 3σ level before it was used for the radial velocity calculation. A Gaussian profile was fitted to the core of these lines using the IDL program GAUSSFIT that gave the position of the centre of the line and the estimated uncertainty on the fit parameters. From this, the weighted average of the line centres was found using the estimated uncertainties as the weights, and these were converted to a radial velocity per spectrum and are reported in Table 2. Fig. 4 shows five epochs of radial velocities derived from photospheric calcium lines and hydrogen lines taken with the MIKE spectrograph between 2008 and 2010 and two epochs with the X-shooter spectrograph in 2017 and 2020. The uncertainties are dominated by the stability of the instruments and for MIKE this is estimated by observations of another nearby white dwarf ($1\sigma =$ 0.50 km s^{-1}). For X-shooter, Parsons et al. (2017) report that the velocity precision is approximately 1 km s⁻¹; measurements of sky emission lines in the VIS arm for WD 0141-675 corroborate this precision. The rms of the radial velocities including the X-shooter and MIKE data for WD 0141-675 is 0.94 km s⁻¹, and excluding the X-shooter data is 0.47 km s⁻¹. Therefore, using the MIKE data the rms of the radial velocity data is 0.47 \pm 0.50 km s^{-1} and there is no evidence that the MIKE radial velocities have an additional radial velocity component due to a planetary companion. Taking this rms value as 1σ , the 3σ upper limit for a companion is 15.4 M_{Jup} ; this upper limit assumes the Gaia orbital period (33.65 \pm 0.05 d), Gaia inclination (87°.0 \pm 4°.1), and that these data are sampling the full period. Therefore, at the 3σ limit, companions more massive than 15.4 M_{Jup} could be ruled out for this case study, shown as the shaded grey region in Fig. 4.

Monte Carlo models were used to show the range of parameter space of planets that can be ruled out based on a radial velocity campaign using MIKE data that sampled the period five times. The aim was to calculate the probability of detecting a planet with a particular mass and period on a circular orbit around a white dwarf of mass 0.6 M_{\odot} using the MIKE observations as the basis for the observing strategy. Two models were conducted, as shown in Fig. 5, the first assuming an inclination of $i = 87^{\circ}.0 \pm 4^{\circ}.1$, and the second assuming no prior information on the inclination. For each mass and period, 5000 simulated observations were constructed, the first model drew random inclinations from a Gaussian distribution centred on 87°.0 with a standard deviation of 4°.1, and the second drew random orbital inclination from a uniform distribution between 0° and 90° . This produced a radial velocity curve that was sampled five times, with each radial velocity measurement being drawn from a Gaussian centred on that velocity and a standard deviation given by the median radial velocity error from MIKE (0.5 km s^{-1}). This data were then fitted with a radial velocity curve and if the signal could be detected at >3 σ , where σ is the spread in radial velocities expected for WD 0141-675 (0.47 km s⁻¹), then it is characterized as a planet detection. Fig. 5 shows the results of the Monte Carlo models. If the orbital inclination were close to edge-on, companions of mass

³http://www.astrouw.edu.pl/asas/?page = asas3

⁴https://www.astronomy.ohio-state.edu/asassn/

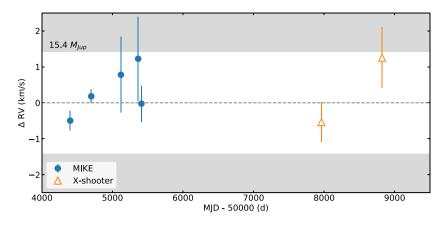


Figure 4. Seven radial velocity measurements of WD 0141–675 taken between 2008 and 2020 with MIKE (blue circle data points) and X-shooter (orange triangle data points). For the MIKE and X-shooter radial velocities separately, the weighted mean has been subtracted from each. Assuming a companion on a close to edge-on orbit, 87° , with a period of 33.65 d and that the five MIKE data points are sampling the full period, companions more massive than 15.4 M_{Jup} are ruled out for this case study and the grey regions represent radial velocity signatures that would result in a companion mass above this mass limit.

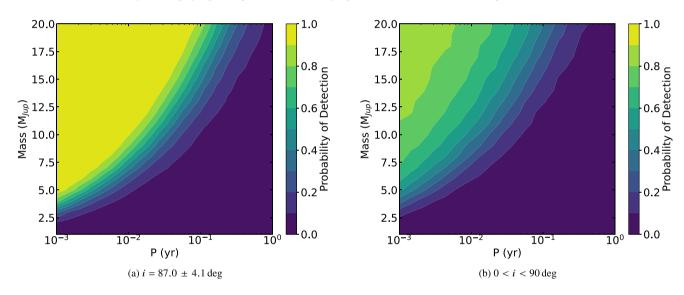


Figure 5. Contour plots showing Monte Carlo models that calculate the probability of detecting a planet around WD 0141–675 of a particular mass on an orbit with period, *P*, assuming that five spectra were taken that sample the period with the radial velocity precision taken as the median of that of the MIKE data sets (0.5 km s⁻¹). (a) Model assuming the inclination from the astrometric orbit $i = 87?0 \pm 4?1$, and (b) model assuming no prior information is known about the inclination. See Section 4 for further details.

>15 M_{Jup} with periods of <15 d and >6.5 M_{Jup} with periods of <1 d can be ruled out confidently. However, if the astrometric signal resulted in an unconstrained inclination, then none of the parameter space can be ruled out with certainty.

5 ABUNDANCE ANALYSIS

Using the new white dwarf parameters derived in Section 3.1, the stacked spectra from the five sets of Magellan MIKE observations, and the VLT X-shooter spectra introduced in Section 2 were fitted separately to obtain the abundance of the polluting planetary material. The [Ca/H] abundance was measured for the stacked MIKE data, and the X-shooter data following methods in Dufour et al. (2012). The spectra were divided into regions of 5–15 Å around the Ca H&K absorption lines. The white dwarf effective temperature and log (*g*) were inputted using the spectroscopic and photometric temperature and log (*g*) from Table 1, and the best-fitting abundance for that spectral line was found; model fits to the data are shown in Fig. 6. Table 3

reports the average abundances calculated using the spectroscopic and photometric temperatures. The reported uncertainties contain contributions from the abundance spread from measuring multiple calcium lines including with two instruments, the propagated error in the equivalent width measurements, and error induced from differing white dwarf parameters. Updated diffusion time-scales from Koester, Gänsicke & Farihi (2014) and Koester, Kepler & Irwin (2020) were used to derive the calcium accretion rate using the spectroscopic and photometric temperature and $\log(g)$, reported in Table 3. The total accretion rate was calculated, assuming that calcium makes up 1.6 per cent of the mass of the body as in bulk Earth (Allègre et al. 1995). Fig. 7 shows the accretion rate as a function of effective temperature for white dwarfs between 4000 and 8000 K from Blouin & Xu (2022). The accretion rate of WD 0141-675 is low compared to the population of polluted white dwarfs of this temperature range.

The spectra are found to be consistent with the accretion of material of either bulk Earth, as may be expected for rocky asteroids, or

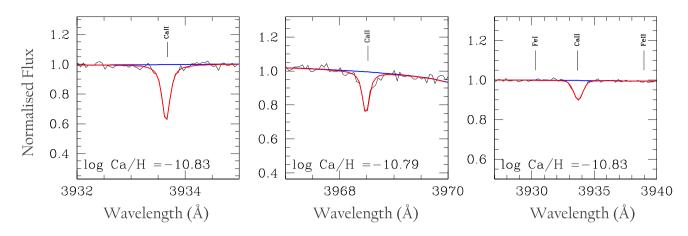


Figure 6. White dwarf model fits (red lines) to the Ca H&K lines from the MIKE data (left and middle), and the calcium K line from the X-shooter data (right). The abundance was calculated per line, with the fitted $\log(Ca/H)$ abundance labelled at the bottom of each panel. These values assume the spectroscopic temperature and $\log(g)$ reported in Section 3.1.

Table 3. Abundance of the pollutant of WD 0141–675, and inferred accretion rates from calcium, and a total accretion rate assuming a bulk Earth composition (where calcium makes up 1.6 per cent of the mass of the body).

	Spec.	Phot.
Average [Ca/H]	-10.72 ± 0.10	-10.82 ± 0.10
$\log(\tau_{Ca})$ (yr)	3.94	4.24
\dot{M}_{Ca} (g s ⁻¹)	5.0×10^{4}	3.6×10^{4}
\dot{M}_{Total} (g s ⁻¹)	3.1×10^{6}	2.2×10^6

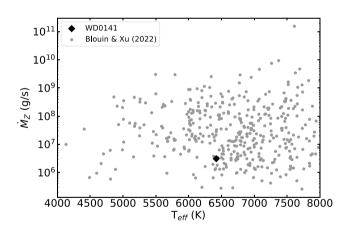


Figure 7. Accretion rate as a function of effective temperature for white dwarfs between 4000 and 8000 K from Blouin & Xu (2022), calculated assuming the white dwarf is accreting material with bulk Earth-like abundances. WD 0141-675 is overplotted as a black diamond and sits at the lower end of the distribution.

solar composition, as may be expected from comets or the outer layers of gas giants. The [Ca/H] abundance was used to scale to bulk Earth (McDonough 2003) and solar (Grevesse, Asplund & Sauval 2007) abundance, and models were computed for these abundances assuming the spectroscopic temperature and $\log (g)$. The models were compared to the data, and no further features that should have been detected were observed in the data. From the models, the next strongest lines in the spectra are the Mg I and Mg II lines around 2790–2850 Å. Fig. 8 shows the predicted models convolved to the resolution of STIS. No detection of Mg II is made in the STIS

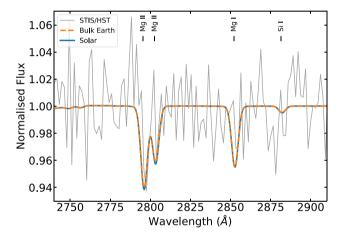


Figure 8. Non-detection of magnesium in the *HST* STIS data. After the calcium lines, assuming either bulk Earth or solar abundances in the build-up accretion phase, the next strongest lines in the spectra are Mg1 and Mg1I lines around 2790–2850 Å. No detection of Mg1I is made in the STIS data, however, the data are consistent with the models.

data, and the spectra are consistent with bulk Earth and solar-like compositions. Magnesium abundances are similar for bulk Earth and solar compositions, so to differentiate them the detection of more volatile species such as oxygen or carbon would be required. Additionally, to determine the phase of accretion: build-up, steady-state, or declining phase, at least three elements are required covering a range of elemental sinking time-scales. Therefore, higher resolution or higher S/N data would be required to confirm whether the pollutant composition was bulk Earth or solar-like, and the phase of accretion.

6 ORIGIN OF CALCIUM IN THE WHITE DWARF

The case study system, WD 0141-675, is a polluted white dwarf, meaning planetary material must have arrived in the photosphere of the white dwarf. This section models WD 0141-675 with a planet on the astrometric orbit and investigates the origin of calcium in the white dwarf, and whether pollution in white dwarfs with close-in astrometric planet candidates is a positive indication that the planet is real.

6.1 Mass loss from close-in planets

Atmospheric mass loss, or escape, has been extensively detected in short-period transiting exoplanets (e.g. Vidal-Madjar et al. 2003; Fossati et al. 2010; Ehrenreich et al. 2015; Allart et al. 2018; Spake et al. 2018; Sing et al. 2019). Most of these are observed in hot gas giants that receive extreme levels of high-energy irradiation, which drives mass-loss rates >10⁹ g s⁻¹ (e.g. Erkaev et al. 2015; Salz et al. 2016b). Gänsicke et al. (2019) inferred a gas giant planet around WD J091405.30+191412.25, this has an expected mass-loss rate that matches that of the white dwarf accretion rate, highlighting this scenario as a plausible pollution mechanism in the post-main sequence. The energy-limited mass-loss formulation (see e.g. Salz et al. 2016a) predicts that the escape rate \dot{M} of a planet with an H/He-dominated atmosphere is given by

$$\dot{M} = \frac{\epsilon \pi R_{\rm p}^{\,\rm s} F_{\rm XUV}}{K G M_{\rm p}},\tag{1}$$

where ϵ is the efficiency of converting irradiation into an outflow, F_{XUV} is the incident extreme ultraviolet (XUV) flux, K is a correction factor that takes into account the tidal effects (Erkaev et al. 2007), $R_{\rm p}$ is planetary radius, and $M_{\rm p}$ is the planetary mass. For the test case system of WD 0141-675, a planet mass of 9.26 M_{Jup}, radius of 1.0 R_{Jup}, semimajor axis of 0.172 au, and an XUV SED, as estimated in Section 3.2, gives a photoionization escape rate of just 15 g s⁻¹. In addition, it is unlikely that the planet is losing significant amounts of mass from Jeans escape due to its inferred high gravity and low temperature. Thus, photoionization and thermal escape from the planet are unlikely to be the cause of the pollution observed in the host star. These models show that for cooler white dwarfs ($T_{\rm eff}$ < 7000 K), mass loss from close-in giant planets cannot cause significant atmospheric pollution, such as is observable for WD 0141-675, due to the low incident XUV flux. However, for hotter white dwarfs with close-in planets, this effect can explain the accretion rate (Gänsicke et al. 2019), so must be considered as a potential source of pollution.

6.2 Can scattering supply the observed pollution?

A standard pathway for white dwarf pollution involves planetesimals scattered inwards by planets. The following work considers whether scattering is a viable option to explain the observed accretion. The scenario is considered that the white dwarf is orbited by a close-in giant planet and there is an unseen reservoir of planetesimals in the outer white dwarf planetary system, similar to an asteroid belt that has survived the star's evolution. The material from this outer belt would be either directly scattered by the candidate planetary companion (e.g. Bonsor, Mustill & Wyatt 2011; Debes, Walsh & Stark 2012) or scattered inwards towards the observed planetary companion by further undetected planets (e.g. Bonsor, Augereau & Thébault 2012; Marino et al. 2018).

To determine the likelihood of planetesimals being scattered towards the white dwarf and making it past the planet, simulations were conducted using the REBOUND *N*-body code (Rein & Liu 2012). The MERCURIUS integrator was used (Rein et al. 2019), which uses the high-order adaptive integrator IAS15 during close encounters (Rein & Spiegel 2015) and otherwise the symplectic integrator WHFAST (Wisdom & Holman 1991; Rein & Tamayo 2015). In this work, massless test particles were injected at a constant rate, $R_{\rm in}$, into the chaotic region, $\delta a_{\rm chaos}$, of the planet, where the chaotic region is defined as $\delta a_{\rm chaos} = 1.3 a_{\rm pl} \left(\frac{M_{\rm pl}}{M_*}\right)^{2/7}$ (Wisdom 1980), and then

scattered from this region. The number of particles ejected from the system and collided with the white dwarf or the planet was tracked, as shown in Fig. 9. The criterion for a particle to hit the white dwarf is taken to be when it enters the Roche sphere (approximately 1.0 R_{\odot}), the criterion for a particle to collide with the planet is when it enters the physical radius of the planet ($1.0 R_{Jup}$), and particles are removed from the simulation when the semimajor axis exceeds 150 au, thus ensuring that all particles on extreme eccentric orbits can still return and interact with the system.

Fig. 9 shows that across the wide range of initial particle eccentricities, few particles make it past the planet and hit the white dwarf. Given a constant input rate of particles with a specific orbital eccentricity, the simulations demonstrate that there is an almost constant ratio of particles that are ejected from the system, collide with the super-Jupiter, and are accreted by the white dwarf, compared to the total number of particles scattered. These scattering rates are determined by the relative probability of each outcome, which is found to be dependent on the eccentricity of the planetesimal belt. The corresponding probability of each scattering outcome is given in Table 4. The few particles that do make it past the planet may be sufficient to supply the observed accretion. Given the accretion rate of 3.1×10^6 g s⁻¹ (assuming the spectroscopic white dwarf parameters), over a cooling time of 2.3 Gyr, an efficiency of 1 per cent (for the e = 0 case), 2.3×10^{25} g in small bodies must enter the chaotic zone of the inner planet over the cooling age of the white dwarf. This is equivalent to 0.4 per cent of Earth's mass or 10 asteroid belts (0.06 Kuiper belts). This assumes that accretion began as the white dwarf formed and continued accreting at the same rate in steady state. However, in reality, this would not be the case, given the stochastic nature of white dwarf planetary systems (Wyatt et al. 2014), it is likely that there were periods of enhanced or no accretion. The most massive observed debris discs contain hundreds of Earth masses (Krivov & Wyatt 2021), thus, it remains plausible that the observed accretion for this case study was supplied by the scattering of small bodies.

The eccentricity of the disc affects the fraction of bodies that collide with the white dwarf and planet. As the eccentricity increases, the fraction of bodies that collide with the white dwarf increases, whereas the fraction that collides with the planet decreases, as seen in Fig. 9 and Table 4. It is only at an eccentricity of 0.75 that the fraction of particles colliding with the white dwarf is greater than the fraction of particles colliding with the planet. These findings agree with previous works on the importance of highly eccentric belts to polluting white dwarfs. From Table 4 it is shown that the planet would also accrete a significant mass of small bodies. Over the cooling age of the white dwarf, the planet will accrete 0.01 per cent of its mass (9.26 M_{Jup}) in small bodies for the e = 0 case down to 0.000001 per cent of its mass for the e = 0.75 case. This may result in detectable metallicity enhancements to the atmosphere of the gas giant planet.

Whilst the models reported in Section 6.1 indicate that mass loss directly from the atmospheres of close-in giant planets is unlikely to lead to atmospheric pollution for this case study, scattering can continue to supply pollution in systems with close-in planets, given a sufficiently massive reservoir of material. Thus, whilst pollution may not be the natural companion to close-in giant planets (for full details see Sanderson, Bonsor & Mustill 2022), this work shows that pollution in the atmosphere of a white dwarf with an astrometric planet detection does not suggest that the signal is not real, rather that the white dwarf is orbited by a massive active outer planetary system.

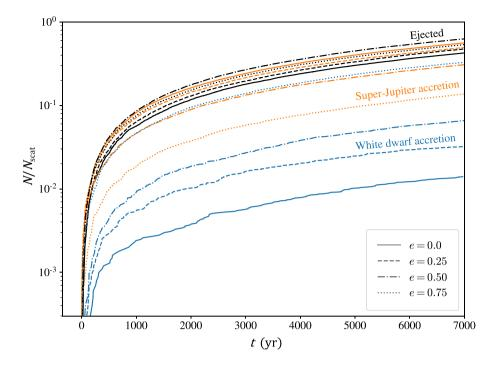


Figure 9. Results from the *N*-body simulations described in Section 6.2. The number of particles ejected from the system, accreted onto the super-Jupiter, and accreted onto WD 0141–675 are plotted as a function of time, normalized to the total number of scattered particles. The fractions are plotted for four separate simulations in which test particles are injected at a constant rate into the chaotic region, δa_{chaos} , of the super-Jupiter with initial eccentricities 0.0, 0.25, 0.50, and 0.75, respectively. This behaviour represents the evolution at any time period when particles enter the planet's chaotic zone as the fraction remains unchanged, and Table 4 reports the fractions ejected from the system, accreted onto the super-Jupiter, and accreted onto the white dwarf.

Table 4. Scattering outcomes from the *N*-body simulations described in Section 6.2. The table gives the fraction of the different scattering outcomes compared to the total number of particles scattered from the chaotic zone (N_{Scat}) across the total time of the simulations. These outcomes are that the particles: (1) get ejected from the system (N_{esc}) , (2) collided with the super-Jupiter (N_{SJ}) , and (3) collided with the white dwarf (N_{WD}) ; these are shown for different eccentricities (e) of the disc. Given the accretion rate onto the white dwarf using the spectroscopic and photometric white dwarf parameters (see Table 1), the total mass scattered from the disc over the cooling time was calculated (2.3 and 1.95 Gyr for the spectroscopic and photometric white dwarf parameters, respectively) using $M_{\tau_{\text{cool}}} = \tau_{\text{cool}} \dot{M}_{\text{WD}} \frac{N_{\text{set}}}{N_{\text{WD}}}$, where \dot{M}_{WD} is the derived accretion rate onto the white dwarf from Section 5.

е	$\frac{N_{\rm esc}}{N_{\rm Scat}}$	$\frac{N_{\rm SJ}}{N_{\rm Scat}}$	$\frac{N_{\rm WD}}{N_{\rm Scat}}$	Spec $M_{\tau_{\rm cool}}$ (g)	Phot $M_{\tau_{\rm cool}}$ (g)
0.00	0.42	0.56	0.01	2.3×10^{25}	1.4×10^{25}
0.25	0.47	0.49	0.03	7.5×10^{24}	4.5×10^{24}
0.50	0.62	0.30	0.06	3.8×10^{24}	2.3×10^{24}
0.75	0.52	0.13	0.32	7.0×10^{23}	4.2×10^{23}

7 DISCUSSION

Over the lifetime of *Gaia*, it is expected to increase the total number of detected exoplanets by a factor of 14 (Perryman et al. 2014). These astrometric detections provide the full orbital solutions and the mass of the exoplanet (Holl et al. 2023). However, to get down to planetary masses, high-precision astrometry is required and even then, binaries with two similar stellar components can mimic these astrometric signals (Marcussen & Albrecht 2023). Therefore, follow-up observations are crucial to confirm the planetary nature of these astrometric signals. This work presents a case study using the nearby polluted white dwarf WD 0141–675, which had a *Gaia* astrometric planet candidate (now retracted) of mass 9.26 M_{Jup} on a period of 33.65 d. The posterior distribution of masses for this companion overlapped with the brown dwarf mass regime, therefore, in order to confirm an astrometric planet candidate it is crucial to obtain follow-up data to place tighter constraints on the mass of the companion. This work collated spectroscopic and photometric observations of WD 0141–675 with the aim of demonstrating how to follow-up astrometric companions to confirm their planetary nature.

7.1 Confirming the planetary nature of a companion

One potential false positive for astrometric planet candidates is a binary, where the two stars are similar - a double degenerate binary with two nearly equal-brightness white dwarfs (Gaia Collaboration 2023b; Marcussen & Albrecht 2023). Using the case study of WD 0141-675, this can be ruled out. First, no secondary lines are observed in the high-resolution spectra. Additionally, two independent methods are used to find the best-fitting white dwarf parameters, the photometric and spectroscopic methods. If there were two white dwarfs, a larger radii would be needed to explain the luminosity, which would give a much lower $\log(g)$ than a 0.13 dex difference for the photometric method. The radial velocities can provide further constraints on the candidate mass that rules out white dwarf masses on a period of 33.65 d with an inclination of 87°.0. However, caution should be taken as there could be a blend in lines where two stars have overlapping lines and this can create the illusion of no net radial velocity shift (Torres et al. 2004). This can lead to asymmetric line profiles, so to rule this out the shape of the absorption feature should be studied over time. For WD 0141-675 no asymmetric shifts are observed in the absorption line profiles. The Renormalized Unit Weight Error (RUWE) measured from Gaia can indicate the

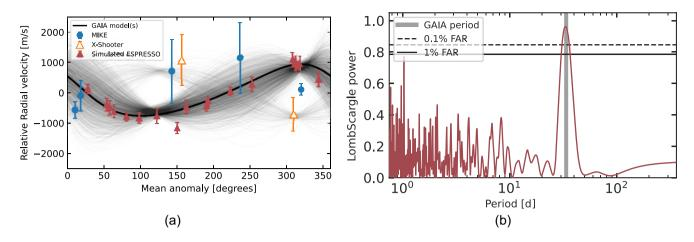


Figure 10. (a) A comparison between the radial velocities presented in this paper and simulated radial velocities with increased numbers of observations taken at a higher frequency with VLT ESPRESSO. The MIKE and X-shooter radial velocities phase folded on a 33.65 d period, where the weighted mean values have been subtracted to illustrate the relative radial velocity shift and take any absolute radial velocity shift between the two instruments into account. The black opaque solid line is the *Gaia* best-fitting model. The translucent lines are 1000 randomly chosen models from the resampled posterior solution of the original astrometric solution. The red triangles are simulated data for a high-resolution stable spectrograph such as VLT ESPRESSO. (b) The Lomb–Scargle periodogram of the 18 simulated ESPRESSO radial velocities. The planet signal is recovered with better than 0.1 per cent false alarm rate (FAR).

presence of close binary companions (e.g. Belokurov et al. 2020) by introducing excess scatter into astrometric solutions. Stars with high excess scatter would have RUWE values >1.25 (if using *Gaia* DR3), and those with average excess scatter would have a RUWE value closer to 1 (Penoyre, Belokurov & Evans 2022). For WD 0141–675, the RUWE is 1.049 implying no excess scatter, this means that if there were a companion it only causes a very slight perturbation to the single body fit. The *Gaia* RUWE value is consistent with a single-body astrometric solution, implying no large deviation from a massive close-in (<30 yr orbit) tertiary companion. As demonstrated by this case study, by collating spectroscopic and photometric data, this false-positive scenario can be ruled out for astrometric planets around white dwarfs.

Radial velocities provide a powerful tool to constrain the mass of the object inducing the astrometric signals, if the orbital inclination is favourable. For the case study of WD 0141-675, using sparsely sampled, archival low- and medium-resolution spectra, assuming a nearly edge-on orbit from the astrometric signature allows closein $(P \sim d)$ planets >6 M_{Jup} to be ruled out (Fig. 5a). However, with no prior information on the inclination, it is not viable to confidently constrain the mass of a planetary companion (Fig. 5b). There are significant radial velocity shifts between instruments, as seen from Table 2, making the use of archival data with multiple instruments more challenging. Additionally, using instruments that are not designed for precise radial velocity precision means that for this case study, only companions with orbits that produce signals >1.41 km s⁻¹ are detectable. However, with dedicated radial velocity campaigns using a high-resolution stable spectrograph such as VLT Echelle SPectrograph for Rocky Exoplanets and Stable Spectroscopic Observations (ESPRESSO: $R = 140\,000$ with a radial velocity noise floor of 0.5 m s^{-1}), constraining companion masses for white dwarf stars is possible (Pasquini et al. 2023). The typical ESPRESSO radial velocity uncertainty was assessed by scaling the errors from X-shooter and MIKE with the expected S/N, spectral resolution, and number of useful spectral lines across the wide ESPRESSO wavelength coverage. Here, the increase in spectral resolution is predominantly taken into account as an improved sampling of each spectral line (resulting in a higher S/N). Error bars

of $125-250 \text{ m s}^{-1}$ are achievable with ESPRESSO in 1 h exposure. The observation campaign simulated covers a baseline of 90 d (2.5 planetary orbits) where WD 0141-675 is observed with a five-night cadence, with some randomness added to the sampling to avoid aliases. Fig. 10 shows 18 simulated radial velocities for ESPRESSO, and the Lomb–Scargle periodogram of this simulated data that clearly shows detection of a planet with period 33.65 d. It should be noted, however, that even though the metal lines are narrower than the hydrogen and helium features, broadening effects are still present that give a limit to the radial velocity precision that is independent from the instrument's limit.

With the successful launch of *JWST*, highly sensitive photometric measurements are possible beyond 10 μ m with the Mid-Infrared Instrument (MIRI) imager, where the emission of the white dwarf is significantly fainter but still easily detected at high S/N in a reasonable integration time. Using WD 0141–675 as a case study, Fig. 3, especially at *F*1500W, *F*1800W, and *F*2100W, the predicted emission from the companion will be 15, 27, and 47 per cent of the white dwarf's emission, while the expected absolute flux calibration accuracy is approximately 2 per cent. Therefore, *JWST* is an invaluable tool to help confirm the presence and properties of a planet candidate around a white dwarf.

Fig. 11 shows the probability of astrometrically detecting a planet around WD 0141-675 of a given mass and semimajor axes with Gaia. If no astrometric signals are observed, planets greater than 7 M_{Jup} can be ruled out, out to a few au, and outside of 1 au planets down to 0.5 M_{Jup} can be ruled out. If an astrometric signal is detected, JWST MIRI could detect infrared emission from the companion that can confirm the planetary nature, and targeted radial velocity campaigns can further constrain the mass. For this case study, combining the radial velocity limits with the infrared emission limits, if a cloudless planet had a 33.65 d period with an inclination of 87° , the planet would be less than 15.4 M_{Jup} . This is approximately in the planetary-mass regime. However, if the planet were further from the white dwarf than predicted, on a less inclined orbit, or had a cloudy atmosphere, this could result in a significant reduction in the strength of the infrared emission of the companion and the amplitude of the radial velocity signature.

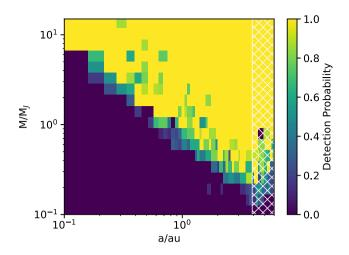


Figure 11. Probability of an astrometric planet detection as a function of mass and semimajor axis for WD 0141–675 using Sanderson, Bonsor & Mustill (2022). The white hatched region highlights semimajor axes with periods longer than the *Gaia* mission length. The regions where the detectability drops below one above the yellow boundary are numerical, see Sanderson, Bonsor & Mustill (2022) for further details.

7.2 WD 0141-675 pollution

Previous works using the 2017 X-shooter data derived a [Ca/H] abundance of -10.96 ± 0.11 for WD 0141-675 using a temperature of 6150 K and log (g) of 7.58 (Kawka et al. 2019). This is consistent within errors to the abundance derived in this work, with the differences likely due to the differing white dwarf parameters used to fit the [Ca/H] abundance.

Based on abundance estimates from the spectra, a total accretion rate of 10^6 g s⁻¹ was inferred, the equivalent of a small asteroid's worth of material accreted each year. This is not enough to expect a bright and warm infrared excess due to dust (Rafikov 2011a,b), especially given that dust discs around cool white dwarfs are rare, and is consistent with the lack of an infrared excess as seen in Fig. 2.

7.3 Is atmospheric pollution expected for white dwarfs with close-in giant planets?

Spectroscopic observations, such as those described in Section 2, can indicate whether metals are present in the atmosphere of these white dwarfs. These metals are generally associated with the presence of an outer planetary system. However, in the case of close-in giant planets, it is crucial to consider whether atmospheric pollution is an indicator that supports the presence of the planet.

Sanderson, Bonsor & Mustill (2022) show that it is harder to scatter material onto star-grazing orbits in the presence of a closein giant planet due to the likely dynamical gaps in the planetary system following mass loss on the giant branch. In Section 6.2, this work shows that whilst this is the case, in the scenario that sufficient material is present in the outer planetary system, the relatively low levels of metals observed in the atmosphere of WD 0141–675 could be supplied by scattering, whilst the star was orbited by a planet on the original *Gaia* astrometric solution (see Table 1 for details). On the other hand, atmospheric pollution from photoionization atmospheric mass loss and Jeans escape were both found to be implausible to explain the level of accretion onto the white dwarf (see discussion in Section 6.1). Thus, whilst the conclusion remains that on a pollution level, there is unlikely to be as high levels of pollution in white dwarf planetary systems with close-in giant planets compared to those with only lower mass (rocky) planets, it is not possible to use atmospheric pollution to rule out the presence of close-in giant planets in an individual white dwarf planetary system.

8 CONCLUSIONS

Gaia is expected to astrometrically reveal of order 10 planets orbiting white dwarfs (Perryman et al. 2014; Sanderson, Bonsor & Mustill 2022). This work shows that follow-up observations, notably photometric and spectroscopic observations, are crucial to confirm the planetary nature of such companions. This work focuses on the retracted astrometric planet candidate orbiting WD 0141–675 with planetary mass of 9.26 M_{Jup} on an orbit with a period of 33.65 d as a case study. The main conclusions are as follows.

(i) Infrared observations from *Spitzer* and *WISE* can be used to rule out young, massive planets. *JWST* MIRI is the only infrared instrument with the sensitivity to detect close-in giant planets of any age orbiting white dwarfs.

(ii) Archival low- and medium-resolution spectra can be used to obtain radial velocities if the signal is $\gg 1$ km s⁻¹. However, short-cadence radial velocity time series using high-resolution stable instruments such as VLT ESPRESSO have the power to detect planetary-mass objects on close-in orbits around white dwarfs with radial velocity signatures $\ll 1$ km s⁻¹. This is however very costly in terms of telescope time, and thus most useful for systems with robust companions.

(iii) Double degenerates with nearly equal-brightness companions are a false positive for astrometric planet signals. This is ruled out as an explanation of the astrometric signal for the case study: the lack of spectral features detected from the secondary, radial velocities constrain the binary mass to be much less than a typical white dwarf mass, and fitting the white dwarf parameters with the spectroscopic and photometric method separately reveal consistent parameters. For future detections this kind of analysis will allow the double degenerate false positive to be ruled out.

(iv) *N*-body simulations showed that atmospheric pollution from inwards scattering of small asteroids is unlikely, but not impossible, in white dwarf planetary systems with close-in giant planets. Therefore, when planets are found around polluted white dwarfs, it should be considered whether it is dynamically and physically feasible to pollute the white dwarf with small bodies.

(v) WD 0141-675 is being polluted at a rate of 10^6 g s⁻¹ the equivalent of a small asteroid's worth of material accreted each year. Scaling the calcium abundance ([Ca/H] = -10.72) to bulk Earth and solar abundances, no additional features should have been detected, meaning the spectra are consistent with both bulk Earth and solar. Additional high-S/N and high-resolution data would be required to determine further details on the composition of the pollutant.

Given that so few planet candidates are known around white dwarfs, every confirmation gives crucial insights into these evolving planetary systems and the future of planetary systems. In particular, which planets survive post-main-sequence evolution and which ones do not; this provides information on the efficiency of commonenvelope evolution for low-mass companions, impacting both occurrence rates of substellar objects and binary evolution at high mass ratios. Therefore, following up astrometric planet candidates identified with *Gaia* around white dwarfs is crucial.

ACKNOWLEDGEMENTS

We thank the referee for helpful comments that improved the paper. LKR acknowledges support of an ESA co-sponsored research agreement no. $4000138341 \ge NL GLC = Tracing the Geology of$ Exoplanets. AB and LKR acknowledge support of a Royal Society University Research Fellowship, URF\R1\211421. RJA is grateful for a PhD Studentship from the Science and Technology Facilities Council (STFC). SLC acknowledges support from an STFC Ernest Rutherford Fellowship: ST\R003726\1. ZP acknowledges that this project has received funding from the European Research Council (ERC) under the European Union's Horizon 2020 Framework Programme (grant agreement no. 101002511 - VEGA P). SX is supported by the international Gemini Observatory, a program of NSF's NOIRLab, which is managed by the Association of Universities for Research in Astronomy (AURA) under a cooperative agreement with the National Science Foundation, on behalf of the Gemini partnership of Argentina, Brazil, Canada, Chile, the Republic of Korea, and the United States of America. This project has received funding from the European Research Council (ERC) under the European Union's Horizon 2020 Framework Programme (grant agreement no. 101020057). MK acknowledges support by the National Science Foundation under grant AST-2205736 and NASA under grant 80NSSC22K0479.

This work has made use of data from the European Space Agency (ESA) mission *Gaia* (https://www.cosmos.esa.int/gaia), processed by the *Gaia* Data Processing and Analysis Consortium (DPAC, https: //www.cosmos.esa.int/web/gaia/dpac/consortium). Funding for the DPAC has been provided by national institutions, in particular the institutions participating in the *Gaia* Multilateral Agreement. This research made use of PYSTROMETRY, an open-source PYTHON package for astrometry time series analysis (Sahlmann 2019).

DATA AVAILABILITY

VLT X-shooter data available from the ESO archive with run IDs 099.D-0661 and 1103.D-0763 (http://archive.eso.org/eso/eso_archi ve_main.html). Magellan MIKE spectra are available on reasonable request. The *TESS* data are available from the Mikulski Archive for Space Telescopes (https://archive.stsci.edu/tess/). *Spitzer* data available from the NASA/IPAC Infrared Science Archive (https: //irsa.ipac.caltech.edu/Missions/spitzer.html). *HST* STIS data are available from the Mikulski Archive for Space Telescopes under proposal ID: 14076 (https://mast.stsci.edu/search/ui/#/hst).

REFERENCES

- Allart R. et al., 2018, Science, 362, 1384
- Allègre C. J., Poirier J.-P., Humler E., Hofmann A. W., 1995, Earth Planet. Sci. Lett., 134, 515
- Althaus L. G. et al., 2021, A&A, 646, A30
- Bédard A., Bergeron P., Brassard P., Fontaine G., 2020, ApJ, 901, 93
- Belardi C., Kilic M., Munn J. A., Gianninas A., Barber S. D., Dey A., Stetson P. B., 2016, MNRAS, 462, 2506
- Belokurov V. et al., 2020, MNRAS, 496, 1922
- Bergeron P., Dufour P., Fontaine G., Coutu S., Blouin S., Genest-Beaulieu C., Bédard A., Rolland B., 2019, ApJ, 876, 67
- Bernstein R., Shectman S. A., Gunnels S. M., Mochnacki S., Athey A. E., 2003, in Iye M., Moorwood A. F. M., eds, Proc. SPIE Vol. 4841, Instrument Design and Performance for Optical/Infrared Ground-based Telescopes. SPIE, Bellingham, p. 1694

Blackman J. W. et al., 2021, Nature, 598, 272

- Blouin S., Xu S., 2022, MNRAS, 510, 1059
- Bonsor A., Mustill A. J., Wyatt M. C., 2011, MNRAS, 414, 930

- Bonsor A., Augereau J. C., Thébault P., 2012, A&A, 548, A104
- Cummings J. D., Kalirai J. S., Tremblay P. E., Ramirez-Ruiz E., Choi J., 2018, ApJ, 866, 21
- Cutri R. M. et al., 2003, VizieR On-line Data Catalog: II/246
- Debes J. H., Kilic M., 2010, in Werner K., Rauch T., eds, AIP Conf. Proc. Vol. 1273, 17th European White Dwarf Workshop. Am. Inst. Phys., New York, p. 488
- Debes J. H., Sigurdsson S., 2002, ApJ, 572, 556
- Debes J. H., Walsh K. J., Stark C., 2012, ApJ, 747, 148
- Dufour P., Kilic M., Fontaine G., Bergeron P., Melis C., Bochanski J., 2012, ApJ, 749, 6
- Ehrenreich D. et al., 2015, Nature, 522, 459
- Erkaev N. V., Kulikov Y. N., Lammer H., Selsis F., Langmayr D., Jaritz G. F., Biernat H. K., 2007, A&A, 472, 329
- Erkaev N. V., Lammer H., Odert P., Kulikov Y. N., Kislyakova K. G., 2015, MNRAS, 448, 1916
- Faedi F., West R. G., Burleigh M. R., Goad M. R., Hebb L., 2011, MNRAS, 410, 899
- Farihi J., Parsons S. G., Gänsicke B. T., 2017, Nat. Astron., 1, 0032
- Fontaine G., Brassard P., Bergeron P., 2001, PASP, 113, 409
- Fossati L. et al., 2010, ApJ, 714, L222
- Freudling W., Romaniello M., Bramich D. M., Ballester P., Forchi V., García-Dabló C. E., Moehler S., Neeser M. J., 2013, A&A, 559, A96
- Gaia Collaboration, 2023a, A&A, 674, A1
- Gaia Collaboration, 2023b, A&A, 674, A34
- Gänsicke B. T., Schreiber M. R., Toloza O., Gentile Fusillo N. P., Koester D., Manser C. J., 2019, Nature, 576, 61
- Genest-Beaulieu C., Bergeron P., 2019, ApJ, 871, 169
- Gentile Fusillo N. P. et al., 2021, MNRAS, 508, 3877
- Grevesse N., Asplund M., Sauval A. J., 2007, Space Sci. Rev., 130, 105
- Heintz T. M., Hermes J. J., El-Badry K., Walsh C., van Saders J. L., Fields C. E., Koester D., 2022, ApJ, 934, 148
- Hintzen P., Jensen E., 1979, PASP, 91, 492
- Holl B. et al., 2023, A&A, 674, A10
- Kausch W. et al., 2015, A&A, 576, A78
- Kawka A., Vennes S., Ferrario L., Paunzen E., 2019, MNRAS, 482, 5201
- Kelson D. D., 2003, PASP, 115, 688
- Kelson D. D., Illingworth G. D., van Dokkum P. G., Franx M., 2000, ApJ, 531, 159
- Kilic M., von Hippel T., Mullally F., Reach W. T., Kuchner M. J., Winget D. E., Burrows A., 2006, ApJ, 642, 1051
- Kilic M., Kowalski P. M., Mullally F., Reach W. T., von Hippel T., 2008, ApJ, 678, 1298
- Kiman R., Xu S., Faherty J. K., Gagné J., Angus R., Brandt T. D., Casewell S. L., Cruz K. L., 2022, AJ, 164, 62
- Koester D., Gänsicke B. T., Farihi J., 2014, A&A, 566, A34
- Koester D., Kepler S. O., Irwin A. W., 2020, A&A, 635, A103
- Krivov A. V., Wyatt M. C., 2021, MNRAS, 500, 718
- Lagos F., Schreiber M. R., Zorotovic M., Gänsicke B. T., Ronco M. P., Hamers A. S., 2021, MNRAS, 501, 676
- Lauffer G. R., Romero A. D., Kepler S. O., 2018, MNRAS, 480, 1547
- Liebert J., Bergeron P., Holberg J. B., 2005, ApJS, 156, 47
- Lightkurve Collaboration, 2018, Astrophysics Source Code Library, record ascl:1812.013
- Limbach M. A., Vanderburg A., Stevenson K. B., Blouin S., Morley C., Lustig-Yaeger J., Soares-Furtado M., Janson M., 2022, MNRAS, 517, 2622
- McDonough W. F., 2003, Treatise Geochem., 2, 568
- Manser C. J., Gänsicke B. T., Gentile Fusillo N. P., Ashley R., Breedt E., Hollands M., Izquierdo P., Pelisoli I., 2020, MNRAS, 493, 2127
- Marcussen M. L., Albrecht S. H., 2023, AJ, 165, 266
- Marino S., Bonsor A., Wyatt M. C., Kral Q., 2018, MNRAS, 479, 1651
- Marley M. S. et al., 2021, ApJ, 920, 85
- Maxted P. F. L., Marsh T. R., Moran C. K. J., 2000, MNRAS, 319, 305
- Maxted P. F. L., Napiwotzki R., Dobbie P. D., Burleigh M. R., 2006, Nature, 442, 543

- Mayor M., Queloz D., 1995, Nature, 378, 355
- Meisner A. M., Caselden D., Schlafly E. F., Kiwy F., 2023, AJ, 165, 36
- Mullally F., Kilic M., Reach W. T., Kuchner M. J., von Hippel T., Burrows A., Winget D. E., 2007, ApJS, 171, 206
- Mustill A. J., Marshall J. P., Villaver E., Veras D., Davis P. J., Horner J., Wittenmyer R. A., 2013, MNRAS, 436, 2515
- Nelemans G., Tauris T. M., 1998, A&A, 335, L85
- Nordhaus J., Spiegel D. S., Ibgui L., Goodman J., Burrows A., 2010, MNRAS, 408, 631
- Parsons S. G. et al., 2017, MNRAS, 470, 4473
- Pasquini L., Pala A. F., Salaris M., Ludwig H. G., Leão I., Weiss A., de Medeiros J. R., 2023, MNRAS, 522, 3710
- Penoyre Z., Belokurov V., Evans N. W., 2022, MNRAS, 513, 2437
- Perryman M., Hartman J., Bakos G. Á., Lindegren L., 2014, ApJ, 797, 14
- Rafikov R. R., 2011a, MNRAS, 416, L55
- Rafikov R. R., 2011b, ApJ, 732, L3
- Rein H., Liu S. F., 2012, A&A, 537, A128
- Rein H., Spiegel D. S., 2015, MNRAS, 446, 1424
- Rein H., Tamayo D., 2015, MNRAS, 452, 376
- Rein H. et al., 2019, MNRAS, 485, 5490
- Ricker G. R. et al., 2015, J. Astron. Telesc. Instrum. Syst., 1, 014003
- Sahlmann J., 2019, Johannes-Sahlmann/pystrometry: Release for Zenodo. https://doi.org/10.5281/zenodo.3515526
- Salz M., Schneider P. C., Czesla S., Schmitt J. H. M. M., 2016a, A&A, 585, L2
- Salz M., Czesla S., Schneider P. C., Schmitt J. H. M. M., 2016b, A&A, 586, A75
- Sanderson H., Bonsor A., Mustill A., 2022, MNRAS, 517, 5835
- Saumon D., Holberg J. B., Kowalski P. M., 2014, ApJ, 790, 50
- Sigurdsson S., Richer H. B., Hansen B. M., Stairs I. H., Thorsett S. E., 2003, Science, 301, 193
- Sing D. K. et al., 2019, AJ, 158, 91
- Smette A. et al., 2015, A&A, 576, A77
- Spake J. J. et al., 2018, Nature, 557, 68
- Spiegel D. S., Madhusudhan N., 2012, ApJ, 756, 132
- Steele P. R., Burleigh M. R., Dobbie P. D., Jameson R. F., Barstow M. A., Satterthwaite R. P., 2011, MNRAS, 416, 2768
- Subasavage J. P. et al., 2017, AJ, 154, 32
- Tonry J. L. et al., 2018, PASP, 130, 064505
- Torres G., Konacki M., Sasselov D. D., Jha S., 2004, ApJ, 614, 979
- Tremblay P. E., Ludwig H. G., Steffen M., Freytag B., 2013, A&A, 559, A104
- Vanderburg A. et al., 2015, Nature, 526, 546
- Vanderburg A. et al., 2020, Nature, 585, 363
- Vernet J. et al., 2011, A&A, 536, A105
- Vidal-Madjar A., Lecavelier des Etangs A., Désert J. M., Ballester G. E., Ferlet R., Hébrard G., Mayor M., 2003, Nature, 422, 143
- Wilson T. G., Farihi J., Gänsicke B. T., Swan A., 2019, MNRAS, 487, 133 Wisdom J., 1980, AJ, 85, 1122

- Wisdom J., Holman M., 1991, AJ, 102, 1528
- Wolf C. et al., 2018, Publ. Astron. Soc. Aust., 35, e010
- Wyatt M. C., Farihi J., Pringle J. E., Bonsor A., 2014, MNRAS, 439, 3371 Zuckerman B., Koester D., Reid I. N., Hünsch M., 2003, ApJ, 596, 477
- Zuckerman B., Melis C., Klein B., Koester D., Jura M., 2010, ApJ, 722, 725

¹Institute of Astronomy, University of Cambridge, Madingley Road, Cambridge CB3 0HA, UK

- ²Space Telescope Science Institute, Baltimore, MD 21218, USA
- ³Centre for Exoplanet Research, School of Physics and Astronomy, University of Leicester, University Road, Leicester LE1 7RH, UK

⁴Département de Physique, Université de Montréal, C.P. 6128, Succ. Centre-Ville, Montréal, QC H3C 3J7, Canada

- ⁵Department of Physics, University of Warwick, Coventry CV4 7AL, UK
- ⁶European Space Agency, European Space Astronomy Centre (ESAC), Camino Bajo del Castillo s/n, E-28692 Villanueva de la Cañada, Madrid, Spain
- ⁷ Institut für Theoretische Physik und Astrophysik, Universität Kiel, D-24098 Kiel, Germany
- ⁸Karl-Schwarzschild-Straße 2, D-85748 Garching bei München, Germany ⁹Leiden Observatory, Leiden University, PO Box 9513, NL-2300 RA Leiden, the Netherlands
- ¹⁰European Space Agency (ESA), ESA Office, Space Telescope Science Institute, 3700 San Martin Drive, Baltimore, MD 21218, USA
- ¹¹RHEA Group for the European Space Agency (ESA), European Space Astronomy Centre (ESAC), Camino Bajo del Castillo s/n, E-28692 Villanueva de la Cañada, Madrid, Spain
- ¹²Department of Physics and Kavli Institute for Astrophysics and Space Research, Massachusetts Institute of Technology, Cambridge, MA 02139, USA
- ¹³Gemini Observatory/NSF's NOIRLab, 670 N A'ohoku Place, Hilo, HI 96720, USA
- ¹⁴Rubin Observatory Project Office, 950 N Cherry Ave, Tucson, AZ 85719, USA
- ¹⁵Department of Physics and Astronomy, University College London, London WC1E 6BT, UK
- ¹⁶Department of Astronomy & Institute for Astrophysical Research, Boston University, 725 Commonwealth Avenue, Boston, MA 02215, USA
- ¹⁷Homer L. Dodge Department of Physics and Astronomy, University of Oklahoma, 440 W Brooks St, Norman, OK 73019, USA
- ¹⁸Institute of Energy and Climate Research (IEK-13), Forschungszentrum Jülich, Wilhelm-Johnen-Straße, D-52425 Jülich, Germany
- ¹⁹Department of Earth Sciences, University of Oxford, South Parks Road, Oxford OX1 3AN, UK
- ²⁰Anton Pannekoek Institute for Astronomy, University of Amsterdam, Science Park 904, NL-1098 XH Amsterdam, the Netherlands

This paper has been typeset from a TEX/LATEX file prepared by the author.