Epidemiology and association with outcomes of polypharmacy in patients undergoing surgery: retrospective, population-based cohort study

Freyja Jónsdóttir^{1,2,*} (D), Anna B. Blöndal^{1,3}, Aðalsteinn Guðmundsson^{4,5}, Ian Bates⁶, Jennifer M. Stevenson^{7,8} and Martin I. Sigurðsson^{5,9}

¹Pharmaceutical Sciences, University of Iceland, Reykjavik, Iceland

²Pharmacy Services, Landspitali - The National University Hospital of Iceland, Reykjavik, Iceland

³Development Centre for Primary Healthcare in Iceland, Primary Health Care of the Capital Area, Reykjavik, Iceland

⁴Division of Geriatrics, Landspitali - The National University Hospital of Iceland, Reykjavik, Iceland

⁵Faculty of Medicine, University of Iceland, Reykjavik, Iceland

⁶School of Pharmacy, University College London, London, UK

⁷Institute of Pharmaceutical Science, King's College, London, UK

⁸Pharmacy Department, Guy's and St Thomas' NHS Foundation Trust, London, UK

⁹Division of Anaesthesia and Intensive Care Medicine, Landspitali - The National University Hospital of Iceland, Reykjavik, Iceland

*Correspondence to: Freyja Jónsdóttir, Pharmaceutical Sciences, University of Iceland, Hofsvallagata 53, 107 Reykjavík, Iceland (e-mail: freyjaj@hi.is)

Abstract

Background: The aim of this study was to determine the prevalence of preoperative polypharmacy and the incidence of postoperative polypharmacy/hyper-polypharmacy in surgical patients and their association with adverse outcomes.

Methods: This was a retrospective, population-based cohort study among patients older than or equal to 18 years undergoing surgery at a university hospital between 2005 and 2018. Patients were categorized based on the number of medications: non-polypharmacy (fewer than 5); polypharmacy (5–9); and hyper-polypharmacy (greater than or equal to 10). The 30-day mortality, prolonged hospitalization (greater than or equal to 10 days), and incidence of readmission were compared between medication-use categories.

Results: Among 55 997 patients, the prevalence of preoperative polypharmacy was 32.3 per cent (95 per cent c.i. 33.5 to 34.3) and the prevalence of hyper-polypharmacy was 25.5 per cent (95 per cent c.i. 25.2 to 25.9). Thirty-day mortality was higher for patients exposed to preoperative hyper-polypharmacy (2.3 per cent) and preoperative polypharmacy (0.8 per cent) compared with those exposed to non-polypharmacy (0.6 per cent) (P < 0.001). The hazards ratio (HR) of long-term mortality was higher for patients exposed to hyper-polypharmacy (HR 1.32 (95 per cent c.i. 1.25 to 1.40)) and polypharmacy (HR 1.07 (95 per cent c.i. 1.01 to 1.14)) after adjustment for patient and procedural variables. The incidence of longer hospitalization (greater than or equal to 10 days) was higher for hyper-polypharmacy (11.3 per cent) and polypharmacy (6.3 per cent) compared with non-polypharmacy (10.2 per cent) (P < 0.001). The 30-day incidence of readmission was higher for patients exposed to hyper-polypharmacy (6.1 per cent) and non-polypharmacy (4.8 per cent) (P < 0.001). Among patients not exposed to polypharmacy, the incidence of postoperative was 33.4 per cent (95 per cent c.i. 32.8 to 34.1), and, for patients exposed to 16.7).

Conclusion: Preoperative polypharmacy and new postoperative polypharmacy/hyper-polypharmacy are common and associated with adverse outcomes. This highlights the need for increased emphasis on optimizing medication usage throughout the perioperative interval.

Registration number: NCT04805151 (http://clinicaltrials.gov).

Introduction

Annually, over 300 million surgical procedures are performed worldwide¹, and this number is expected to grow in the coming decades^{2,3}. The surgical population is ageing at a higher rate than the general population, resulting in a significant growth in demand for surgical services. To optimize clinical outcomes for surgical patients, it is essential to identify subgroups at increased risk of poorer outcomes².

One such subgroup consists of surgical patients exposed to polypharmacy, the simultaneous use of multiple medications^{4,5}.

The most widely accepted definition for polypharmacy is the use of five or more medications^{6–8}, and, recently, hyperpolypharmacy, ten or more medications, has been introduced⁹. Polypharmacy and hyper-polypharmacy are associated with: increased risk of frailty⁷; reduced medication adherence¹⁰; increased likelihood of unplanned hospitalization^{7,10}; loss of functional ability¹⁰; increased risk of drug interactions¹⁰; increased usage of healthcare resources¹⁰; and greater mortality⁷. One of the goals of the WHO is an increased focus on patients exposed to polypharmacy, in order to optimize their

Received: November 30, 2022. Revised: March 10, 2023. Accepted: March 16, 2023

 $\ensuremath{\mathbb{C}}$ The Author(s) 2023. Published by Oxford University Press on behalf of BJS Society Ltd.

This is an Open Access article distributed under the terms of the Creative Commons Attribution License (https://creativecommons.org/licenses/by/4.0/), which permits unrestricted reuse, distribution, and reproduction in any medium, provided the original work is properly cited.

medications and reduce harm due to medication usage¹¹. Another potential focus group is patients using multidose drug dispensing services, where medications are dispensed into one unit for each administration. The use of multidose drug dispensing services has increased, and there is growing evidence regarding its relation to polypharmacy¹² and suboptimal medication appropriateness^{13–15}.

While polypharmacy may be rational in individual patients with multiple diseases, its prevalence has been used as a quality indicator of prescribing practices¹⁶. Polypharmacy has been identified as the leading risk for inappropriate prescribing practices^{16–18}. This stresses the importance of assessing medication appropriateness among patients exposed to polypharmacy to ensure that treatment is safe and effective.

Many studies on polypharmacy focus on the older population, specific medication classes¹⁹, or general practice²⁰. There is a lack of knowledge regarding the incidence of polypharmacy in the adult surgical population, although a recent study demonstrated that polypharmacy is associated with functional decline in older cardiac surgery patients⁴.

The aim of this study was to determine the prevalence of preoperative polypharmacy and the incidence of postoperative polypharmacy/hyper-polypharmacy and their association with patient and procedural variables. Furthermore, the authors studied the association between preoperative polypharmacy and postoperative outcomes.

It was hypothesized that preoperative and postoperative polypharmacy is common, especially among older patients, patients with a high co-morbidity and frailty burden, and patients undergoing more complicated surgery. It was further hypothesized that preoperative polypharmacy and hyper-polypharmacy is associated with increased short- and long-term mortality, a longer primary hospitalization, and a higher risk of readmission.

Methods Study population

This study was a retrospective, population-based cohort study that included all patients older than or equal to 18 years undergoing their first surgery at Landspitali - The National University Hospital of Iceland, during the study interval, between December 2005 and December 2018. The hospital performs all tertiary surgeries and serves as the primary hospital for all surgery for most of the nation.

Ethical approval was obtained from the National Bioethics Committee of Iceland (VSN-14-139-V1) and the Data Protection Authority of Iceland. All databases used for research were de-identified before statistical analysis, and all work was compliant with the General Data Protection Regulation of the European Union. The study protocol was published on clinicaltrials.gov before analysis (NCT04805151)²¹, and the study reporting adheres to the STROBE guidelines for reporting of observational studies in epidemiology²⁰.

Clinical data

This study used the Icelandic perioperative database, a retrospective database that includes clinical data on all surgical procedures performed at Landspitali. Database assembly has been described previously¹⁹. The database contains information on surgery type and anatomical location using the Nordic Medico-Statistical Committee (NOMESCO) Classification of Surgical Procedures (NCSP; version 1.14) for surgical classifications²². Patient co-morbidities were registered based on ICD9/10 coding from

primary care and hospital. The co-morbidity burden was described by calculating the Charlson co-morbidity index and the Elixhauser co-morbidity index, and the frailty risk was assessed by using the hospital frailty risk score²³. Adverse reactions were defined as any documentation of ICD9/10 codes for adverse drug effect (Y40-59, X40-59, T36-59). Information on filled medications was from the Prescription Medicines Registry of the Directorate of Health database. This national electronic database includes real-time information about all outpatient drug prescriptions in Iceland. Its accuracy is determined regularly by comparing prescribed medications against dispensed medications and is estimated to be 95 per cent. The database includes all prescribed regular and as-required medications, but does not include over-the-counter, topical, and herbal medications. This study obtained data on filled prescriptions 1 year before surgery and up to 1 year after surgery and whether a multidose drug dispensing service was used¹⁹.

Exposure variable definition

The primary exposure was the extent of medication use, defined as the number of different medications filled in the year preceding surgery (preoperative) and the year after surgery (postoperative). Patients were also grouped into categories of non-polypharmacy (fewer than 5), polypharmacy (5–9), and hyper-polypharmacy (greater than or equal to 10) based on their preoperative and postoperative polypharmacy. Furthermore, for each individual, the numbers of medications within different anatomical/pharmacological groups (Anatomical Therapeutic Chemical (ATC) first level) and pharmacological/therapeutical subgroups (ATC second level) were counted in the year preceding surgery and the year after surgery.

Outcome data

The following outcomes were considered: short- and long-term mortality; long primary hospital stay (greater than or equal to 10 days); and risk of readmission (fewer than 30 days).

Statistical analysis

Data analysis was conducted from May 2021 to October 2021. Statistical analyses were performed using R (The R Foundation for Statistical Computing, Vienna, Austria) version 4.0.3, via R studio (RStudio PBC, Boston, MA, USA), version 1.4.1106. Descriptive statistics were used to present the number of medications. The distribution of the group into preoperative and postoperative medication-use categories was described as a percentage with a 95 per cent c.i. calculated using Pearson– Klopper in the binom package in R. Logistic regression was used to compare univariate and multivariate patient and procedural variables between groups of varying preoperative and postoperative medication use.

Adverse outcomes were compared between categories of medication use using chi-squared tests. Similarly, adverse outcomes were compared between patients with and without an increase in polypharmacy from the year preceding surgery to the year after surgery (increase from no polypharmacy to polypharmacy/hyper-polypharmacy or polypharmacy to hyperpolypharmacy). The association between long-term survival and risk of readmission was plotted using Kaplan–Meier methods and modelled using a Cox proportional hazard risk model. The proportionality assumption was assessed using the cox.zph function in R, quantifying changes in Schoenfeld residuals against time. To visualize the relationship between 30-day mortality, 30-day readmission, and long primary hospital stay (greater than or equal to 10 days), and the number of medications filled in the year preceding surgery, a restricted cubic spline analysis was performed, with predefined knots of 0, 5, and 10 to mimic the polypharmacy and hyper-polypharmacy classes. No missing data were identified in the variables used for this study.

Results

Clinical characteristics of the patient cohort by preoperative filling

The cohort included 55 997 surgical patients 18 years and older. Of the cohort, 32 136 were female (57.0 per cent), and the median age was 55 (interquartile range (i.q.r.) 39-69) years. Of those, 23 606 (42.2 per cent (95 per cent c.i. 41.7 to 42.6)), 18 988 (32.3 per cent (95 per cent c.i. 33.5 to 34.3)), and 14303 (25.5 per cent (95 per cent c.i. 25.2 to 25.9)) experienced preoperative non-polypharmacy (fewer than 5), polypharmacy (5-9), and hyper-polypharmacy (greater than or equal to 10) respectively (Fig. 1). Table 1 compares the patient characteristics, including co-morbidities and medication usage, of the patient cohort based on varying degrees of polypharmacy. Most surgeries were elective (65.8 per cent), and elective surgeries were more common among patients exposed to polypharmacy and hyper-polypharmacy than non-polypharmacy. For the cohort, orthopaedic surgical procedures were most common, followed by abdominal, gynaecological, and neurological procedures. Hypertension was the most common co-morbidity among patients exposed to hyper-polypharmacy (55.8 per cent) and polypharmacy (35.0 per cent). However, a benign neoplasm was most common among patients exposed to non-polypharmacy (Table 1). With increasing preoperative polypharmacy, there was a higher median age and a higher proportion of female patients. There was also a higher underlying burden of co-morbidity and frailty risk measured by composite indices and individual diagnoses.

The authors assessed reclassification of polypharmacy classification if a shorter window of time to fill before surgery was considered (Fig. S1). This revealed that, for example, if only the last 6 months before surgery were considered to classify polypharmacy, roughly 60 per cent of the patients would remain

within their medication-use category compared with a 12-month filling window. Similarly, if antibiotics were removed from the list of medications, 80.2 per cent of patients exposed to polypharmacy and 79.9 per cent exposed to hyper-polypharmacy would have remained within their medication-use category.

Types of medications used and multidose dispensing

The most common classes of medications filled before surgery for the whole group were antibiotics (49.0 per cent), cardiac medications (42.4 per cent), and opioids (42.2 per cent) (*Table S1*). For the group with preoperative hyper-polypharmacy, the most commonly filled medication classes were cardiac medications (77.8 per cent), followed by antibiotics (75.0 per cent) and opioids (67.0 per cent). Similarly, patients exposed to polypharmacy most commonly filled antibiotics (56.4 per cent), followed by cardiac medications (50.9 per cent) and opioids (46.8 per cent), and patients exposed to non-polypharmacy most commonly filled antibiotics (27.7 per cent), followed by opioids (23.6 per cent) and paracetamol/orphenadrine combinations (20.7 per cent) in the year preceding surgery.

Of the 55 997 patients, 7680 (13.7 per cent) used a multidose drug dispensing service before surgery. Patients who used multidose drug dispensing services before surgery were older, more likely to undergo cardiac and orthopaedic surgery, and had a higher burden of major co-morbidities and frailty risk, including diagnoses affecting cognitive function (delirium, dementia, and psychiatric diagnoses). They were also more likely to have a previous diagnosis of an adverse drug reaction (*Table S2*). After surgery, 8.1, 22.7, and 69.1 per cent of patients exposed to non-polypharmacy, polypharmacy, and hyper-polypharmacy utilized multidose drug dispensing services respectively.

Incidence of new postoperative polypharmacy/ hyper-polypharmacy

Of 23606 patients who were not exposed to preoperative polypharmacy, the incidence of new postoperative polypharmacy/hyper-polypharmacy was 33.4 per cent (95 per cent c.i. 32.4 to 34.0), and the incidence of new postoperative hyper-polypharmacy was 16.3 per cent (95 per cent c.i. 16.0 to 16.7). For patients exposed to polypharmacy, the incidence of

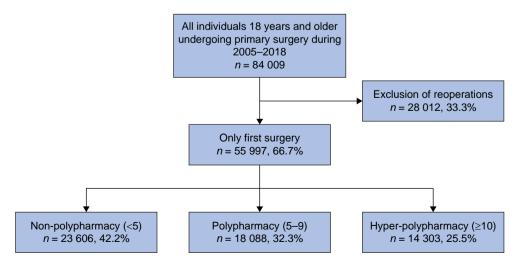
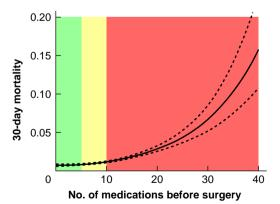


Fig. 1 CONSORT diagram of participant inclusion based on the number of medications filled in the year preceding surgery (fewer than 5 medications = non-polypharmacy, 5–9 medications = polypharmacy, and greater than or equal to 10 medications = hyper-polypharmacy)

Table 1 Patient characteristics of the patient cohort based on the number of different medications filled in the year preceding surgery
(fewer than 5 medications = non-polypharmacy, 5–9 medications = polypharmacy, and greater than or equal to 10 medications =
hyper-polypharmacy)

	Non-polypharmacy	Polypharmacy	Hyper-polypharmacy	All patients	Р
Total patients	23 606 (42.2)	18 088 (32.3)	14 303 (25.5)	55 997	
Female	12 310 (52.1)	10 806 (59.7)	9020 (63.1)	32 136 (57.4)	<0.001
Age (years), median (i.q.r.)	45.00 (32.00–59́.00)	58.00 (43.00 –69.00)	67.00 (55.00–76.00)	55.00 (39.00 –69.00)	<0.001
Multidose dispensing services before surgery	916 (3.9)	2148 (11.9)	4616 (32.3)	7680 (13.7)	<0.001
Number of preoperative medications, median	2.00 (1.00-3.00)	7.00 (6.00-8.00)	13.00 (11.00-16.00)	6.00 (2.00-10.00)	<0.001
(i.q.r.)					
Number of postoperative medications, median (i.q.r.)	3.00 (1.00-5.00)	7.00 (5.00–10.00)	13.00 (9.00–17.00)	6.00 (3.00–11.00)	<0.001
Elixhauser co-morbidity index*, median (i.q.r.)	0.00 (0.00-3.00)	0.00 (0.00-4.00)	3.00 (0.00-8.00)	0.00 (0.00-4.00)	<0.001
Hospital frailty risk score class	· · · · ·	· · · · ·		· · · · ·	
Low (<5)	18 096 (76.7)	10 586 (58.5)	5034 (35.2)	33 716 (60.2)	
Medium (5–15)	5201 (22.0)	6894 (38.1)	7402 (51.8)	19 497 (34.8)	
High (>15)	309 (1.3)	608 (3.4)	1867 (13.1)	2784 (5.0)	
Co-morbidities					<0.001
Ischaemic heart disease	952 (4.0)	2416 (13.4)	4248 (29.7)	7616 (13.6)	
Congestive heart failure	220 (0.9)	425 (2.3)	1358 (9.5)	2003 (3.6)	
Hypertension	2787 (11.8)	6330 (35.0)	7976 (55.8)	17 093 (30.5)	
Diabetes mellitus	334 (1.4)	1026 (5.7)	2360 (16.5)	4381 (7.8)	
Chronic obstructive pulmonary disease	1814 (7.7)	2839 (15.7)	4323 (30.2)	8976 (16.0)	
Liver disease	147 (0.6)	223 (1.2)	361 (2.5)	731 (1.3)	
Chronic kidney disease	128 (0.5)	316 (1.7)	961 (6.7)	1405 (2.5)	
Malignant neoplasm	2632 (11.1)	3093 (17.1)	3343 (23.4)	9068 (16.2)	
Benign neoplasm	4444 (18.8)	5007 (27.7)	5657 (39.6)	15 108 (27.0)	
Psychiatric	1759 (7.5)	2139 (11.8)	3003 (21.0)	6901 (12.3)	
Delirium	449 (1.9)	674 (3.7)	1020 (7.1)	2143 (3.8)	
Surgery location and classification					<0.001
Emergency operation	10 247 (43.4)	5072 (28.0)	3841 (26.9)	19 160 (34.2)	
Abdominal	4781 (20.3)	3415 (18.9)	2439 (17.1)	10 635 (18.9)	
Cardiac	499 (2.1)	726 (4.0)	596 (4.2)	1821 (3.3)	
Endocrine	464 (2.0)	340 (1.9)	238 (1.7)	1042 (1.9)	
Gynaecology	4450 (18.8)	2978 (16.5)	1469 (10.3)	8897 (15.9)	
Neurosurgery	2309 (9.8)	2335 (12.9)	1770 (12.4)	6414 (11.4)́	
Orthopaedic	6983 (29. <u>ć</u>)	4490 (24.9)́	4221 (29.5)	15 694 (28.1)	
Thoracic	417 (1.8)	306 (1.6)	386 (2.7)	1109 (2.0)	
Urology	1397 (5.9́)	1468 (8.1)	1307 (9.1)	4172 (7.4)	
Vascular	1335 (5.6)	1243 (6.9)	1142 (8.0)	3720 (6.7)	

Values are n (%) unless otherwise indicated. *The Elixhauser co-morbidity index is a severity index to quantify various patient co-morbidities from multiple chronic diseases into a single number that can be used to assess and correct for patient co-morbidity burden. i.q.r., interquartile range.



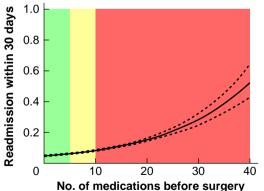


Fig. 2 Association between the number of medications before surgery and 30-day mortality

The figure shows the result of restricted cubic spline analysis of the proportion of patients with the three outcomes. Colours indicate the number of different médications filled in the year preceding surgery: green, fewer than 5 medications = non-polypharmacy; yellow, 5–9 medications = polypharmacy; and red, greater than or equal to 10 medications = hyper-polypharmacy.

new postoperative hyper-polypharmacy was 28.9 per cent (95 per cent c.i. 28.3 to 29.6). Patients who had an increase in their number of medications, moving from either non-polypharmacy to

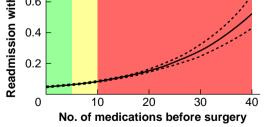


Fig. 3 Association between the number of medications before surgery and the risk of readmission within 30 days

The figure shows the result of restricted cubic spline analysis of the proportion of patients with the three outcomes. Colours indicate the number of different medications filled in the year preceding surgery: green, fewer than 5 medications = non-polypharmacy; yellow, 5–9 medications = polypharmacy; and red, greater than or equal to 10 medications = hyper-polypharmacy.

polypharmacy or polypharmacy to hyper-polypharmacy were older and had a longer hospital stay compared with those with no change. They had a lower Elixhauser co-morbidity index and a lower hospital frailty risk index classification and were more likely to have a malignant neoplasm (23.3 versus 14.0 per cent) (P < 0.001). Additionally, these patients were more likely to have undergone cardiac surgery (6.4 versus 2.3 per cent) (P < 0.001) or vascular surgery (10.9 versus 5.5 per cent) (P < 0.001) (Table S3).

Clinical outcomes of patients with varying preoperative medication use

An unadjusted restricted cubic spline analysis revealed a strong relationship between the absolute number of different medications filled in the year preceding surgery and the incidence of 30-day mortality, the risk of readmission within 30 days, and a long primary hospital stay (Fig. 2, Fig. 3, and Fig. 4).

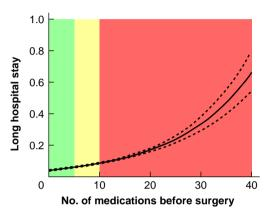


Fig. 4 Association between the number of medications before surgery and a long primary hospital stay (greater than or equal to 10 days)

The figure shows the result of restricted cubic spline analysis of the proportion of patients with the three outcomes. Colours indicate the number of different medications filled in the year preceding surgery: green, fewer than 5 medications = non-polypharmacy; yellow, 5–9 medications = polypharmacy; and red, greater than or equal to 10 medications = hyper-polypharmacy.

Thirty-day mortality for patients exposed to preoperative hyper-polypharmacy was 2.3 per cent, compared with 0.8 and 0.6 per cent for patients exposed to polypharmacy and non-polypharmacy respectively (P < 0.001). A long primary hospital stay (greater than or equal to 10 days) was more common for patients exposed to hyper-polypharmacy (11.3 per cent) and polypharmacy (6.3 per cent) compared with non-polypharmacy (4.1 per cent) (P < 0.001). Similarly, the incidence of 30-day readmission was higher for patients exposed to hyper-polypharmacy (10.2 per cent) compared with polypharmacy (6.1 per cent) and non-polypharmacy (4.8 per cent) (P < 0.001). Patients who were readmitted within 30 days had a higher incidence of a diagnosis of adverse drug reactions within 30 days compared with those who did not get readmitted (1 *versus* 0.1 per cent) (P < 0.001).

Long-term survival

Fig. 5 compares long-term survival between groups of variable polypharmacy classification with 1-year all-cause mortality. After adjustment for age, sex, length of stay, co-morbidities (hypertension, diabetes, chronic obstructive pulmonary disease, ischaemic heart disease, liver disease, chronic kidney disease, malignant neoplasm, and benign neoplasm), Elixhauser co-morbidity index, procedural classification and urgency, there was a higher hazards ratio (HR) of long-term mortality for patients exposed to hyper-polypharmacy (HR 1.32 (95 per cent c.i. 1.25 to 1.40)) and polypharmacy (HR 1.07 (95 per cent c.i. 1.01 to 1.14)) compared with non-polypharmacy (HR 1.00 (reference)).

Discussion

This study identified that preoperative polypharmacy/ hyper-polypharmacy and new postoperative polypharmacy/ hyper-polypharmacy were common among surgical patients,

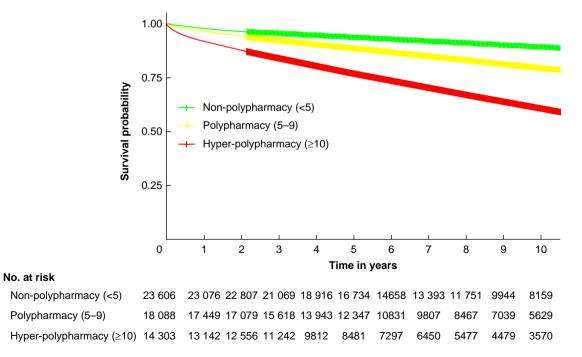


Fig. 5 Survival of cohort based on polypharmacy classification

A Kaplan–Meier survival curve of long-term survival of patients compared based on the number of medications before surgery (green, fewer than 5 medications = non-polypharmacy; yellow, 5–9 medications = polypharmacy; and red, greater than or equal to 10 medications = hyper-polypharmacy). Thicker lines represent 95% confidence intervals.

especially older patients, with a high co-morbidity and frailty risk burden. In addition, the findings confirm that preoperative polypharmacy is associated with a higher short- and long-term mortality, a longer primary hospital stay, and a higher risk of readmission.

Previous studies have investigated polypharmacy, and the prevalence and incidence vary among countries, although there appears to be an overall rise in the trend of polypharmacy^{7,24–29}. These studies are often difficult to compare due to the lack of a coherent definition of polypharmacy and variation in the study population.

Most literature regarding polypharmacy uses similar definitions, but has a focus on the epidemiology in a general population and mostly in older patients^{4,5,25–27,29}. In a Scottish study of patients from a general population (older than or equal to 20 years), the prevalence of polypharmacy was 16.3 per cent and that of hyper-polypharmacy was 5.8 per cent³⁰. Similarly, a study of general practice patients (older than or equal to 18 years) in Switzerland found that the prevalence of either polypharmacy or hyper-polypharmacy was 24 per cent²⁸. Likewise, a Danish study of general practice older adults (older than or equal to 65 years) found the prevalence of polypharmacy and hyper-polypharmacy to be 29.0 and 5 per cent respectively²⁶. Finally, a Swedish study of general practice older adults (older than or equal to 65 years) found the prevalence of polypharmacy to be 44.0 per cent and that of hyper-polypharmacy to be 11.7 per cent²⁷. All of these are substantially lower than our reported rates of polypharmacy (32.3 per cent) and hyper-polypharmacy (25.5 per cent). However, it should be kept in mind that the authors describe a surgical population that likely has a higher disease burden, in particular in the year preceding surgery. Indeed, the observed prevalence of preoperative polypharmacy and hyper-polypharmacy is close to the reported prevalence in two studies conducted in surgical populations, although the target populations were older. A Canadian study on elective non-cardiac surgery patients (older than 65 years) reported a 54.8 per cent prevalence of polypharmacy⁵ and a study from the Netherlands on older patients (older than 70 years) undergoing cardiac surgery reported the prevalence of polypharmacy and hyper-polypharmacy to be 67 and 26 per cent⁴.

The authors found that the incidence of new postoperative polypharmacy in the year after surgery was 33.4 per cent, and new hyper-polypharmacy was 6.7 per cent among patients not exposed to preoperative polypharmacy, and the incidence of new postoperative hyper-polypharmacy for patients exposed to preoperative polypharmacy was 28.9 per cent. A Danish study of older adults (older than or equal to 65 years) estimated the 5-year incidence of polypharmacy to be 46.9 per cent and that of hyper-polypharmacy to be 17.7 per cent, slightly lower than identified in the current study. It should be kept in mind that the population and follow-up time were different²⁶. These findings raise questions about whether surgery or admission to hospital may be a gateway into new or an accelerated rate of polypharmacy.

Patient factors associated with polypharmacy and hyper-polypharmacy were not unexpected, as older patients are more likely to have multiple co-morbidities potentially requiring medications^{7,30}. Previous studies have shown similar results³¹. Interestingly, a high hospital frailty risk score class is associated with polypharmacy, but not hyper-polypharmacy, potentially due to the patients being more sensitive to adverse drug effects and a shift towards deprescribing in this patient cohort.

It was found in the current study that the rate of multidose drug dispensing service utilization increased with levels of polypharmacy, co-morbidity burden, and age. Multidose drug dispensing services may be convenient for patients taking multiple medicines, especially those with worse cognitive function. Annual renewal of prescriptions for a multidose drug dispensing service may also give a unique platform periodically for medication optimization if used appropriately. Unfortunately, the use of multidose drug dispensing services also makes it more challenging to deprescribe, and increased automation in renewal could potentially discourage deprescribing. Studies of older adults (older than 75 years) have identified multidose drug dispensing services as a risk factor for uncritical renewals and insufficient medication optimization^{13,27}. This subgroup of patients therefore warrants special attention to ensure their medications are optimally managed, both before surgery and after surgery.

The most common classes of prescriptions filled in the year preceding surgery for the whole group were antibiotics (49.0 per cent), cardiac medications (42.4 per cent), and opioids (42.2 per cent). The high prescription rates for antibiotics and opioids are concerning. The high usage rate of antibiotics raises questions about overuse and should be researched further due to increasing concern regarding the development of antibiotic resistance. Even though a high prevalence of opioid users was expected in a surgical population that is predominantly awaiting elective surgery, it is likely that these patients might benefit from medication counselling during their wait for surgery to reduce the risk for persistent postoperative opioid use and the harmful effects from prolonged opioid usage^{19,32}.

The clinical outcomes associated with degree of polypharmacy were largely consistent with the previous literature documenting the association of polypharmacy with adverse clinical outcomes^{5,7,25,26,29}. Despite a clear dose–response relationship and a biological plausibility, it is unclear whether these adverse clinical outcomes are directly mediated by polypharmacy, such as by adverse drug effects, or if they serve as a marker of co-morbidity burden only. While causality cannot be established, a potential mechanism explaining the connection between polypharmacy and the risk of readmission and mortality could be mediated through a risk of inappropriate prescribing that sets a patient at risk of increased anticholinergic burden, at risk of falls via orthostatism, and at risk of respiratory complications. This is a topic of further research.

One of the study's strengths is that it makes use of a centralized nationwide Prescription Medicines Registry that allows detailed information to be obtained; it includes over 95 per cent of all prescriptions in the country, and the ability to link different registries to collect information via the personal identification number. A key strength is the large number of participants included in an extensive surgical database and complete follow-up for survival analysis. Another strength is that all surgeries were performed at the same national hospital.

A notable limitation is the dependence of classifying polypharmacy burden based on the number of different ACT classes filled. Using this method may overestimate the number of medications the participants take regularly. It might include medications solely used in the perioperative interval like antibiotics and opioids, which might inflate the number of medications and increase the incidence. However, it also does not include over-the-counter medications, which can contribute to polypharmacy. Also, combination therapies (such as combinations of angiotensin-converting-enzyme inhibitors and diuretics), count as a single medication in the data set. For particular subgroups of patients, such as patients with hypertension, the methodology underestimates the degree of polypharmacy³³. It is not possible to state that the readmission, mortality, or longer hospital stay was directly related to medication-related problems.

While the presence of polypharmacy/hyper-polypharmacy certainly associates with a higher burden of co-morbidity and frailty, this is highly associated with the potential for inappropriate prescribing and could be used to identify patients who would benefit from medication review. A special emphasis should be put on medications listed as potentially inappropriate for older patients based on criteria such as the Beers criteria or screening tool for older persons prescriptions/screening tool to alert to right treatment criteria and the appropriate use of antibiotics, pain medications, and sedatives in the perioperative interval. Additionally, patients at risk of new postoperative polypharmacy could be identified and guided towards targeted follow-up focused on medication review and deprescribing, ideally within a multidisciplinary team involving clinical pharmacists, primary care physicians, or geriatricians when appropriate.

Funding

This work was supported by the Foundation of St Josef's Hospital in cooperation with the Icelandic Gerontological Research Centre, the National University Hospital of Iceland (to F.J.), the Landspitali University Hospital Science Fund (to M.I.S.), and the University of Iceland Research Fund (to F.J.).

Author contributions

Freyja Jónsdóttir (Conceptualization, Data curation, Formal analysis, Funding acquisition, Investigation, Methodology, Project administration, Software, Validation, Visualization, Writingoriginal draft, Writing-review & editing), Anna B. Blöndal (Conceptualization, Methodology, Validation, Visualization, Writing-original draft, Writing-review & editing), Aðalsteinn Guðmundsson (Conceptualization, Methodology, Validation, Visualization, Writing-original draft, Writing-review & editing), Bates (Conceptualization, Methodology, Validation, Ian Visualization, Writing-original draft, Writing-review & editing), Jennifer M. Stevenson (Conceptualization, Methodology, Validation, Visualization, Writing-original draft, Writing-review & editing), and Martin I. Sigurðsson (Conceptualization, Data curation, Formal analysis, Funding acquisition, Investigation, Methodology, Project administration, Resources, Software, Supervision, Validation, Visualization, Writing-original draft, Writing-review & editing).

Disclosure

The authors declare no conflict of interest.

Supplementary material

Supplementary material is available at BJS Open online.

Data availability

The study permissions do not allow individual patient data sharing.

References

- Meara JG, Leather AJ, Hagander L, Alkire BC, Alonso N, Ameh EA et al. Global surgery 2030: evidence and solutions for achieving health, welfare, and economic development. Int J Obst Anesth 2016;25:75–78
- 2. Fowler AJ, Abbott TEF, Prowle J, Pearse RM. Age of patients undergoing surgery. Br J Surg 2019;**106**:1012–1018
- Roser M, Ortiz-Ospina E, Ritchie H. Life expectancy. Our World in Data, 23 May 2013
- Arends BC, Blussé van Oud-Alblas HJ, Vernooij LM, Verwijmeren L, Biesma DH, Knibbe CAJ et al. The association of polypharmacy with functional decline in elderly patients undergoing cardiac surgery. Br J Clin Pharmacol 2022;88: 2372–2379
- McIsaac DI, Wong CA, Bryson GL, van Walraven C. Association of polypharmacy with survival, complications, and healthcare resource use after elective noncardiac surgery: a populationbased cohort study. *Anesthesiology* 2018;**128**:1140–1150
- Masnoon N, Shakib S, Kalisch-Ellett L, Caughey GE. What is polypharmacy? A systematic review of definitions. BMC Geriatr 2017;17:230
- Khezrian M, McNeil CJ, Murray AD, Myint PK. An overview of prevalence, determinants and health outcomes of polypharmacy. Ther Adv Drug Saf 2020;11:2042098620933741
- Gnjidic D, Hilmer SN, Blyth FM, Naganathan V, Waite L, Seibel MJ et al. Polypharmacy cutoff and outcomes: five or more medicines were used to identify community-dwelling older men at risk of different adverse outcomes. J Clin Epidemiol 2012;65:989–995
- Gnjidic D, Hilmer SN, Blyth FM, Naganathan V, Cumming RG, Handelsman DJ et al. High-risk prescribing and incidence of frailty among older community-dwelling men. Clin Pharmacol Ther 2012;91:521–528
- Maher RL, Hanlon J, Hajjar ER. Clinical consequences of polypharmacy in elderly. Expert Opin Drug Saf 2014;13:57–65
- Donaldson LJ, Kelley ET, Dhingra-Kumar N, Kieny MP, Sheikh A. Medication without harm: WHO's third global patient safety challenge. Lancet 2017;389:1680–1681
- Wastesson JW, Morin L, Laroche ML, Johnell K. How chronic is polypharmacy in old age? A longitudinal nationwide cohort study. J Am Geriatr Soc 2019;67:455–462
- Johnell K, Fastbom J. Multi-dose drug dispensing and inappropriate drug use: a nationwide register-based study of over 700,000 elderly. Scand J Prim Health Care 2008;26:86–91
- Josendal AV, Bergmo TS, Granas AG. Potentially inappropriate prescribing to older patients receiving multidose drug dispensing. BMC Geriatr 2020;20:272
- Belfrage B, Koldestam A, Sjöberg C, Wallerstedt SM. Prevalence of suboptimal drug treatment in patients with and without multidose drug dispensing–a cross-sectional study. Eur J Clin Pharmacol 2014;**70**:867–872
- Burt J, Elmore N, Campbell SM, Rodgers S, Avery AJ, Payne RA. Developing a measure of polypharmacy appropriateness in primary care: systematic review and expert consensus study. BMC Med 2018;16:91
- Scottish Government Model of Care Polypharmacy Working Group. Polypharmacy Guidance (2nd edn). Scottish Government, 2015
- Moriarty F, Hardy C, Bennett K, Smith SM, Fahey T. Trends and interaction of polypharmacy and potentially inappropriate prescribing in primary care over 15 years in Ireland: a repeated cross-sectional study. BMJ Open 2015;5:e008656

- Sigurdsson MI, Helgadottir S, Long TE, Helgason D, Waldron NH, Palsson R et al. Association between preoperative opioid and benzodiazepine prescription patterns and mortality after noncardiac surgery. JAMA Surg 2019;154:e191652
- Von Elm E, Altman DG, Egger M, Pocock SJ, Gøtzsche PC, Vandenbroucke JP. The Strengthening the Reporting of Observational Studies in Epidemiology (STROBE) Statement: guidelines for reporting observational studies. Bull World Health Organ 2007;85:867–872
- 21. Polypharmacy and Associated Risk Factors and Clinical Outcomes for Surgical Patients Discharged From Hospital. https://ClinicalTrials. gov/show/NCT04805151
- 22. Nordic Medico-Statistical Committee (NOMESCO). NOMESCO Classification of Surgical Procedures (NCSP), Version 1.14. 2009
- 23. Gunnarsdottir GM, Helgadottir S, Einarsson SG, Hreinsson K, Whittle J, Karason S *et al.* Validation of the hospital frailty risk score in older surgical patients: a population-based retrospective cohort study. *Acta Anaesthesiol Scand* 2021;**65**:1033–1042
- Castioni J, Marques-Vidal P, Abolhassani N, Vollenweider P, Waeber G. Prevalence and determinants of polypharmacy in Switzerland: data from the CoLaus study. BMC Health Serv Res 2017;17:840
- Franchi C, Marcucci M, Mannucci PM, Tettamanti M, Pasina L, Fortino I et al. Changes in clinical outcomes for communitydwelling older people exposed to incident chronic polypharmacy: a comparison between 2001 and 2009. *Pharmacoepidemiol Drug Saf* 2016;**25**:204–211
- 26. Jørring Pallesen AV, Kristiansen M, Westendorp RGJ, Mortensen LH. Polypharmacy occurrence and the related risk of premature

death among older adults in Denmark: a nationwide register-based cohort study. PLoS One 2022;**17**:e0264332

- Morin L, Johnell K, Laroche ML, Fastbom J, Wastesson JW. The epidemiology of polypharmacy in older adults: register-based prospective cohort study. *Clin Epidemiol* 2018; 10:289–298
- Rachamin Y, Jäger L, Meier R, Grischott T, Senn O, Burgstaller JM et al. Prescription rates, polypharmacy and prescriber variability in Swiss general practice-A cross-sectional database study. Front Pharmacol 2022;13:832994
- Sganga F, Landi F, Ruggiero C, Corsonello A, Vetrano DL, Lattanzio F et al. Polypharmacy and health outcomes among older adults discharged from hospital: results from the CRIME study. Geriatr Gerontol Int 2015;15:141–146
- Guthrie B, Makubate B, Hernandez-Santiago V, Dreischulte T. The rising tide of polypharmacy and drug-drug interactions: population database analysis 1995-2010. BMC Med 2015;13:74
- Lu WH, Wen YW, Chen LK, Hsiao FY. Effect of polypharmacy, potentially inappropriate medications and anticholinergic burden on clinical outcomes: a retrospective cohort study. CMAJ 2015;187:E130–E137
- Kurczewska-Michalak M, Lewek P, Jankowska-Polańska B, Giardini A, Granata N, Maffoni M et al. Polypharmacy management in the older adults: a scoping review of available interventions. Front Pharmacol 2021;12:734045
- Prabhakaran D, Anand S, Watkins D, Gaziano T, Wu Y, Mbanya JC et al. Cardiovascular, respiratory, and related disorders: key messages from Disease Control Priorities, 3rd edition. Lancet 2018;391:1224–1236