Efficacy of Doxycycline for Mild-to-moderate Community-acquired Pneumonia in Adults: A Systematic Review and Meta-analysis of Randomized Controlled Trials

5

1

6 Sang-Ho Choi,^{1,2} Antoni Cesar,¹ Timothy Arthur Chandos Snow,¹ Naveed Saleem,¹
7 Nishkantha Arulkumaran,¹ and Mervyn Singer¹

8

¹Bloomsbury Institute of Intensive Care Medicine, Division of Medicine, University College London,
London, UK; ²Department of Infectious Diseases, Asan Medical Center, University of Ulsan College
of Medicine, Seoul, Republic of Korea.

12

13 Keywords: Doxycycline; pneumonia; macrolide, fluoroquinolone, meta-analysis.

14 **Running title:** Doxycycline in non-severe pneumonia.

15 Correspondence: Sang-Ho Choi, Bloomsbury Institute of Intensive Care Medicine, Division of
16 Medicine, University College London, Gower Street, London, WC1E 6BT, UK
17 (sangho@amc.seoul.kr)

Alternate correspondence: Mervyn Singer, Bloomsbury Institute of Intensive Care Medicine,
Division of Medicine, University College London, Gower Street, London, WC1E 6BT, UK
(m.singer@ucl.ac.ukr)

21

Key points: This study suggests that the efficacy of doxycycline is comparable to macrolides or
fluoroquinolones in adult patients with mild-to-moderate community-acquired pneumonia (CAP).
Larger trials are required to retain doxycycline as an option for CAP treatment.

ABSTRACT

Background. Doxycycline has been recommended as a treatment option for non-severe communityacquired pneumonia (CAP) in adults. We sought to review the evidence for the efficacy of
doxycycline in adult patients with mild-to-moderate CAP.

5 *Methods.* We performed a systematic review and meta-analysis of randomized controlled trials 6 (RCTs) of doxycycline versus comparator to assess the clinical efficacy. The primary outcome was the 7 clinical cure rate. Random effects model meta-analyses were used to generate pooled odds ratio (OR) 8 and evaluate heterogeneity (I^2). Risk of bias (RoB) and quality of evidence (QoE) were evaluated 9 using the Cochrane Risk of Bias 2.0 tool and GRADE methods, respectively.

Results. We included six RCTs with 834 clinically evaluable patients. The trials were performed 10 between 1984 and 2004. Comparators were three macrolides (roxithromycin, spiramycin, and 11 12 erythromycin) and three fluoroquinolones (ofloxacin, fleroxacin, and levofloxacin). Four trials had an overall high RoB. The clinical cure rate was similar between the doxycycline and comparator groups 13 $(87.2\% [381/437] \text{ vs. } 82.6\% [328/397]; \text{ OR } 1.29 [95\% \text{ CI: } 0.73-2.28]; I^2 = 30\%; \text{ low QoE}).$ Subgroup 14 15 analysis of two studies with a low RoB showed significantly higher clinical cure rates in the 16 doxycyline group (87.1% [196/225] vs. 77.8% [165/212]; OR 1.92 [95% CI: 1.15-3.21]; P = 0.01; $I^2 =$ 0%). Adverse event rates were comparable between the doxycycline and comparator groups. 17

18 Conclusion. The efficacy of doxycycline was comparable to macrolides or fluoroquinolones in mild-19 to-moderate CAP and thus represents a viable treatment option. Considering the lack of recent trials, it 20 warrants large-scale clinical trials.

1

2

INTRODUCTION

3 Community-acquired pneumonia (CAP) is a leading cause of morbidity and death among 4 communicable diseases, representing a significant burden on the global healthcare system [1, 2]. 5 Failure of initial empirical treatment is a well-known risk factor for worse outcomes in patients with 6 CAP [3, 4]. This is further compounded by growing concerns about the resistance and safety of 7 antimicrobial agents listed for CAP treatment.

8 Major guidelines recommend a β -lactam plus macrolide/doxycycline combination therapy or 9 respiratory quinolone monotherapy for hospitalized patients with non-severe CAP or outpatient 10 management in patients with comorbidities [5, 6]. Recommended options for outpatients without 11 comorbidities include amoxicillin, doxycycline, or a macrolide. Streptococcus pneumoniae resistance 12 to macrolides is now endemic in many parts of the world. Thus macrolide monotherapy is 13 recommended only in areas with < 25% of pneumococcal resistance [6]. Macrolides and fluoroquinolones are also associated with an increased risk of cardiovascular adverse effects, such as 14 15 QT interval prolongation, ventricular arrhythmias, and aortic aneurysms [7, 8].

16 Doxycycline is a long-acting tetracycline exhibiting wide-spectrum activity against most CAP 17 pathogens, including intracellular organisms. It has almost complete oral bioavailability, excellent penetration into the lung tissue, low cost, and a favorable safety profile [9, 10]. However, doxycycline 18 19 is not a preferred option in clinical practice or guideline recommendations. Current UK guidelines 20 recommend doxycycline as an alternative, especially for those intolerant of β -lactam or macrolide 21 (guideline statement grade: D) [5]. Although tetracyclines have long been used for respiratory tract 22 infections, the efficacy of doxycycline has been less well studied than macrolides or fluoroquinolones. 23 Therefore, we performed a systematic review and meta-analysis to assess the efficacy of doxycycline 24 monotherapy in adult patients with mild-to-moderate CAP.

1 2

METHODS

3 PROSPERO Registration

This review was conducted in accordance with a prespecified protocol and registered with the
International Prospective Register of Systematic Reviews (PROSPERO registration number:
CRD42022320354). No changes were made to the protocol. We followed the Preferred Reporting
Items for Systematic Reviews and Meta-analysis (PRISMA) guidelines [11] (Supplementary data).

8 Eligibility Criteria

9 Inclusion and exclusion criteria were determined a priori, and only full-text articles were considered. 10 All randomized controlled trials (RCTs) comparing clinical outcomes of patients with CAP treated with doxycycline and comparator antimicrobial agent were searched and considered for inclusion. 11 12 Inclusion criteria included: (1) study design: RCTs; (2) population: patients diagnosed with CAP; (3) 13 intervention: intravenous or peroral doxycycline; (4) comparison group: β-lactams or fluoroquinolones or macrolides; (5) outcome: at least one of clinical cure or success, mortality, 14 microbiological eradication, length of hospital stay, or adverse events. Exclusion criteria included 15 studies enrolling (1) pediatric patients (< 18 years of age), (2) critically ill patients admitted to an 16 17 intensive care unit, (3) patients mechanically ventilated or in a shock state at enrollment, (4) the usage 18 of two or more antimicrobial agents (combination therapy), and (5) comparison of doxycycline versus 19 comparator in heterogeneous populations, with CAP only comprising a small subgroup of patients (< 20 10 patients).

21 Information Sources and Search Strategy

We performed electronic database searches of PubMed, Embase, Cochrane Library, and MedRxiv.
Date and language were not restricted. The last search update was performed on 31 March 2022. The
Boolean search strategy was performed as follows: ((Pneumonia OR Lower respiratory tract infection
OR chest infection) AND (Doxycycline OR Tetracycline OR Minocycline OR Tigecycline) AND

(Clinical trial OR Randomized trial OR Randomised trial OR RCT)). Control group and outcomes
 were not defined in the search terms. We also hand-searched research articles and review articles for
 further relevant trials.

4 Study Selection

Two investigators (SC and AS) independently carried out the literature search and screened the titles
and abstracts for further assessment. We then assessed the full texts of selected abstracts. A third
investigator (TS) resolved discrepancies between the two investigators.

8 Data Extraction

9 Two investigators (SC and AC) independently extracted the following data: country of study, study 10 design, study period, setting (hospitalized vs. non-hospitalized), number of participants, mean or 11 median age, sex, dosage/route/duration of doxycycline and comparator antimicrobial agents, clinical 12 cure rate, all-cause mortality, length of hospital stay, cost of the antimicrobial agents, microbiological 13 eradication rate, and adverse events. Discrepancies were resolved through discussion with a third 14 investigator (TS). Where intention-to-treat and per-protocol analyses were both reported, we used 15 intention-to-treat data for analysis.

16 Primary and Secondary Outcomes

The primary outcome was the clinical cure rate, defined as the resolution of clinical signs and symptoms at the end of treatment or follow-up, without the new onset of symptoms, any complication, or need for further antimicrobial therapy. Secondary outcomes included all-cause mortality, length of hospital stay, cost of antimicrobial agents, microbiological eradication rate, and adverse events. Microbiological eradication was defined as presumed or documented eradication of pathogen(s) present at baseline.

23 Subgroup Analyses

24 Subgroup analyses were performed of the clinical cure rate by the comparator groups

(fluoroquinolone group vs. macrolide group) and setting (hospitalized patients versus outpatients).
 An additional subgroup analysis was performed to demonstrate whether the risk of bias (RoB) of the
 RCTs would affect the results.

4 Risk of Bias (RoB) Assessment

5 The methodological quality of the included RCTs was evaluated using the Revised Cochrane risk of 6 bias tool in randomized trials (RoB 2) [12]. This tool assesses the following five bias domains: 7 randomization process, deviations from intended interventions, missing outcome data, measurement 8 of the outcome, and selection of the reported results. The RoB for each of the five domains and 9 overall was categorized as low RoB, some concerns, or high RoB.

10 Grading Quality of Evidence (QoE)

The quality of each outcome measure was assessed using the Grading of Recommendations Assessment, Development, and Evaluation (GRADE) approach [13]. We rated down the quality based on the following certainty assessment: RoB, inconsistency, indirectness, imprecision, and other considerations. Publication bias was assessed using a funnel plot and Egger's test [14]. The overall QoE was rated as very low, low, moderate, or high. We used the GRADEpro GDT software (version 2021) to create a summary of findings tables [15].

17 Statistical Analysis

A meta-analysis was undertaken using Review Manager (version 5.4, Cochrane Collaboration, Oxford, UK). A random-effects model with the generic Mantel-Haenszel method was used to evaluate the effect of doxycycline versus a comparator on outcomes. Effects of meta-analyses were reported as a pooled odds ratio (OR) for dichotomous outcomes and as a mean difference for continuous outcomes.

We planned a sensitivity analysis excluding RCTs in which comparators were not currently recommended for CAP therapy was planned for the clinical cure rate. An additional sensitivity analysis was performed using the fixed-effect model for the clinical cure rate. We also performed a sensitivity analysis of the adverse events of all trials, including those that reported the adverse events
 of non-pneumonic- and pneumonic patients together.

Heterogeneity of effects among studies was assessed using the I^2 statistic. I^2 of 0%, 0% $< I^2 < 30\%$, $30\% \le I^2 < 50\%$, $50\% \le I^2 < 75\%$, and $I^2 \ge 75\%$ indicated no, least, moderate, substantial, and considerable heterogeneity, respectively. All *P*-values were two-tailed, and *P* < 0.05 was considered significant.

7 Trial sequential analysis (TSA) was performed to reduce type I and type II errors in meta-analyses with small sample sizes. TSA quantifies the statistical reliability of cumulative meta-analysis data by 8 9 combining both an information size calculation (cumulative sample sizes of all included trials) and 10 adjustment of significance levels [16]. We quantified trial sequential monitoring boundaries and the required information size (RIS) with diversity-adjusted information size (D^2) and adjusted 95% 11 confidence intervals. RIS was calculated using the relative risk reduction obtained from our actual 12 13 meta-analysis of -5.5%. Two-sided z-score thresholds were adjusted using the O'Brien-Fleming α spending function with a 2-sided 5% type I error and 80% power. All TSA analyses were performed 14 15 using TSA software version 0.9.5.0 Beta, Copenhagen trial unit (www.ctu.dk/tsa).

1

2

RESULTS

3 Study Selection

Figure 1 shows the PRISMA flow diagram of the study selection process. The search strategy identified 2,131 results. After removing duplicates, 1,979 articles remained. Of these, 1,936 were excluded based on title or abstract. Forty-three full-text articles were reviewed, and 37 were excluded. The most common reasons were non-pneumonia studies (n=8) and non-randomized or non-comparative studies (n=6). Six RCTs were included in the final analysis [17-22].

9 Characteristics of RCTs

10 Table 1 summarizes the characteristics of the six RCTs. All trials were investigator-initiated with five 11 conducted in Europe [17-21] and one in the United States [22]. Five trials were double-blinded [18-12 22], and five were multicenter [17-21]. The trials were conducted between 1984 and 2004. Three trials enrolled patients hospitalized in general wards [17, 19, 22], and two trials included only outpatients 13 14 [18, 20]. One trial enrolled both in- and outpatients [21]. Four trials enrolled both pneumonic and non-15 pneumonic patients (acute exacerbation of chronic obstructive pulmonary disease or acute bronchitis) [17-20], and two trials only patients with CAP [21, 22]. The total number of participants with CAP 16 was 921, with sample sizes ranging from 24 [20] to 414 [21]. Mean or median ages ranged from 32 17 [21] to 63 years [19]. The percentage of male patients ranged from 50.8% [22] to 68.6% [21]. Five 18 19 trials used oral doxycycline [17-21], while one initially used intravenous doxycycline before 20 converting to oral doxycycline [22]. Maintenance doxycycline regimens included 100 mg twice daily [17, 21, 22], 200 mg once daily [19], or 100 mg once daily [18, 20]. Comparators included three 21 22 macrolides (erythromycin, spiramycin, and roxithromycin) [18-20] and three fluoroquinolones 23 (ofloxacin, fleroxacin, and levofloxacin) [17, 21, 22]. The duration of an antimicrobial course ranged 24 from 5 to 14 days.

25 **Primary Outcome**

A total of 834 clinically evaluable participants were included. Clinical cure rates were similar between the doxycycline and comparator groups (87.1% [381/437] vs. 82.6% [328/397]; OR: 1.29 [95% CI: 0.73-2.28]; P = 0.39; $I^2 = 30\%$; low QoE). The cumulative Z curve crossed neither the conventional nor the TSA boundary for benefit or harm. The TSA-adjusted CI was 0.38-4.38. Table 2 and Figure 2 summarize the therapy outcomes and GRADE recommendations.

6 Secondary Outcomes

7 No mortality was reported in the six trials included. No studies reported a microbiological eradication 8 rate. One trial reported length of hospital stay (doxycycline group; 4.0 ± 1.8 days vs. levofloxacin 9 group; 5.7 ± 2.1 days, P < 0.001) and cost of the antimicrobial agent per patient (doxycycline group; USD 65.0 \pm 24.4 vs. levofloxacin group; USD 122.1 \pm 15.8, P < 0.001), which were significantly 10 11 lower in patients receiving doxycycline compared to levofloxacin [22]. The meta-analysis, excluding three trials in which adverse events of pneumonia patients were reported alongside those of non-12 13 pneumonic patients, showed comparable adverse event rates between the doxycycline and comparator groups (27.6% [82/297] vs. 33.2% [94/283]; OR 0.78 [95% CI: 0.54-1.13]; P = 0.19; $I^2 = 0\%$; very 14 15 low QoE) (Figure 3).

16 Subgroup Analyses

17 In subgroup analyses assessing the class of comparator, clinical cure rates remained similar (fluoroquinolones; OR 1.14 [95% CI: 0.32-4.06]; P = 0.62; $I^2 = 58\%$, macrolides; OR 1.19 [95% CI: 18 0.60-2.37]; P = 0.84; $I^2 = 0\%$) (Table 2 and Figure 2). Enrollment setting was also not associated 19 20 significant difference between the groups (hospitalized patients; OR 0.63 [95% CI: 0.27-1.48]; P = 21 0.36, I2 = 2%, outpatients; OR 1.76 [95% CI: 0.71-4.34]; P = 0.73, I2 = 0%) (Figure 4). Two studies 22 with a low RoB [20, 21] showed a significantly higher clinical cure rate in the doxycyline group compared to comparator group (87.1% [196/225] vs. 77.8% [165/212]; OR 1.92 [95% CI: 1.15-3.21]; 23 $P = 0.01; I^2 = 0\%$) (Figure 5). 24

25 Sensitivity Analyses

1 A sensitivity analysis excluding two trials [17, 21] in which comparators are not currently 2 recommended for CAP therapy (ofloxacin and fleroxacin) showed no significant difference between 3 groups (88.2% [157/178] vs. 85.6% [131/153]; OR 1.25 [95% CI: 0.64-2.44]; P = 0.51; $I^2 = 0\%$) 4 (Supplementary Figure 1). Using a fixed-effects model instead of a random-effects model, clinical 5 success rates tended to be higher in the doxycycline group without reaching statistical significance (OR 1.42 [95% CI: 0.96-2.09]; P = 0.08; $I^2 = 30\%$) (Supplementary Figure 2). Analyzing the adverse 6 7 events of all trials, including those that reported events in both non-pneumonic- and pneumonic 8 patients [17, 19, 20], the adverse events were 17.1% (122/713) and 17.7% (123/694) in the doxycycline and comparator groups, respectively (OR 1.03 [95% CI: 0.61-1.73]; P = 0.92; $I^2 = 48\%$] 9 10 (Supplementary Figure 3).

11 Risk of Bias (RoB) Assessment and GRADE recommendation

Supplementary Table 1 includes the detailed RoB assessment of each trial. Two RCTs had an overall low RoB [21, 22], and four had a high RoB [17-20]. Imprecision was judged to be serious because TSA showed a low percentage of RIS cases (Supplementary Table 2). The funnel plot was reasonably symmetric, and Egger's test did not suggest publication bias (P = 0.47) (Supplementary Figure 4). Overall QoE by GRADE assessment was 'low' for clinical cure rate and 'very low' for secondary outcomes, including adverse events (Table 2 and Supplementary Table 2).

DISCUSSION

In this comprehensive systematic review and meta-analysis, comprising six RCTs and 834 patients, there was no difference in clinical cure rate or adverse event rate between doxycycline and comparator groups used to treat mild-to-moderate CAP in adults. These results suggest that doxycycline is a viable option for treating non-severe CAP in adults.

6 As none of the included RCTs reported antimicrobial resistance data nor the microbiological 7 eradication rate, our results should be interpreted with caution. Although tetracycline and doxycycline 8 remain highly effective against Haemophilus influenzae, Moraxella catarrhalis, Mycoplasma 9 pneumoniae, Chlamydia pneumophila, and Staphylococcus aureus [23-25], there is concern about 10 pneumococcal resistance. Recent results from the SENTRY Antimicrobial Surveillance Program, collected in 2015-2017, found that 32.4% of pneumococcal isolates were resistant to azithromycin and 11 12 30.7% resistant to tetracycline [25]. Resistance rates were lower in Western Europe (azithromycin 23.8%, tetracycline 21.3%) and higher in the Asian-Pacific region (azithromycin 50.4%, tetracycline 13 14 40.2%). Since doxycycline is generally more active against Streptococcus pneumoniae than 15 tetracycline [26], doxycycline can be at least as active as azithromycin. In a large Canadian 16 surveillance study, resistance to clarithromycin and doxycycline was 23.3% and 9.6%, respectively 17 [27]. Notably, pneumococcal resistance rates are much higher among penicillin-resistant isolates. One 18 surveillance study from the United States and Europe showed that the doxycycline resistance rate was 19 6.2% in penicillin-susceptible isolates and 62.5% in penicillin-resistant isolates [28]. These findings 20 suggest that doxycycline could be safely used as an empirical therapy option in areas with a low 21 prevalence of penicillin resistance to S. pneumoniae. Therefore, monitoring local antimicrobial 22 resistance profiles is essential. In highly resistant areas, doxycycline can be a definitive therapy option 23 based on antimicrobial susceptibility results.

One excluded article in this review was from a hospital in Ohio, United States where an RCT was performed to evaluate the efficacy of doxycycline as empirical treatment in hospitalized adult patients

with mild to moderately severe CAP [29]. We excluded this study as the no comparator group antimicrobial agent was designated and the treating physician could choose the antimicrobial agents without restrictions. Doxycycline was as efficacious as the other regimens chosen for the CAP (clinical response rate 93.0% vs. 88.6%, P = 0.48). Median time to respond (2.0 vs. 3.0 days, P =0.001), median length of hospitalization (3.0 vs. 5.0 days, P = 0.04), median cost of hospitalization (USD 5126.0 vs. USD 6528.1, P < 0.001), and median cost of antimicrobial agents (USD 33.0 vs. USD 170.9, P < 0.001) all favored doxycycline, which is in line with the results of our review.

8 Concerns have been voiced that the lack of new clinical trials could lead to the removal of 9 doxycycline from CAP treatment guidelines. As doxycycline is generic, it is unlikely that an industry 10 sponsor will initiate a clinical trial. Two decades ago, Dr. J.R. Johnson suggested support from the 11 Infectious Diseases Society of America and the Centers for Disease Control and Prevention for unmet 12 needs [30]. While this proposal has not been adopted, it remains relevant. Doxycycline deserves more 13 consideration and should be retained as a CAP treatment option with confirmation by large-scale clinical trials, as it is inexpensive, convenient, and has activity against both typical and atypical 14 respiratory bacterial pathogens. Notably, the latest RCTs that compared doxycycline to quinolones 15 16 showed no significant difference [22] or favored doxycycline [21]. Doxycycline may also play a role 17 in limiting antimicrobial resistance by sparing other antimicrobial agents.

18 We acknowledge some limitations to our analyses. First, the current research is limited in trial 19 number, sample size, and varying quality of the trials included. The overall QoE was low for the 20 primary outcome and very low for all secondary outcomes. Trials were also confined to European 21 countries and the United States. Second, β -lactam agents and azithromycin were not used in any trials 22 as comparators. Third, the most recent trial was conducted between 2001 and 2004 [22]. Resistance 23 patterns have changed significantly since the source RCTs were completed. In addition, some 24 comparator antimicrobial agents are not in current use, albeit sensitivity analyses excluding those 25 trials showed similar results. Third, since none of the trials provided data regarding the microbiological eradication rate, the impacts of pathogens and antimicrobial resistance could not be 26

adequately evaluated. Finally, our analysis cannot be applied to the role of doxycycline in
 combination therapy.

3

In conclusion, our review showed that doxycycline is comparable to macrolides or fluoroquinolones
for adult patients with mild-to-moderate CAP and remains a viable treatment option. Monitoring of
local susceptibility patterns and larger RCTs are required.

- **Funding:** None declared.
- **Conflicts of Interest:** None declared.

1		
2		
3		REFERENCES
4	1.	GBD 2017 Causes of Death Collaborators. Global, regional, and national age-sex-specific
5		mortality for 282 causes of death in 195 countries and territories, 1980-2017: a systematic
6		analysis for the Global Burden of Disease Study 2017. Lancet 2018; 392: 1736-88.
7	2.	Ferreira-Coimbra J, Sarda C, Rello J. Burden of community-acquired pneumonia and unmet
8		clinical needs. Adv Ther 2020 ; 37: 1302-18.
9	3.	Menendez R, Torres A, Zalacain R, et al. Risk factors of treatment failure in community-
10		acquired pneumonia: implications for disease outcome. Thorax 2004; 59: 960-5.
11	4.	Micek ST, Lang A, Fuller BM, Hampton NB, Kollef MH. Clinical implications for patients
12		treated inappropriately for community-acquired pneumonia in the emergency department.
13		BMC Infect Dis 2014 ; 14: 61.
14	5.	Lim WS, Baudouin SV, George RC, et al. BTS guidelines for the management of community
15		acquired pneumonia in adults: update 2009. Thorax 2009; 64 Suppl 3: iii1-55.
16	6.	Metlay JP, Waterer GW, Long AC, et al. Diagnosis and treatment of adults with community-
17		acquired pneumonia. Am J Respir Crit Care Med 2019; 200: e45-e67.
18	7.	Albert RK, Schuller JL, Network CCR. Macrolide antibiotics and the risk of cardiac
19		arrhythmias. Am J Respir Crit Care Med 2014; 189: 1173-80.
20	8.	Pasternak B, Inghammar M, Svanstrom H. Fluoroquinolone use and risk of aortic aneurysm
21		and dissection: nationwide cohort study. BMJ 2018; 360: k678.
22	9.	Thadepalli H, Mandal AK, Bach VT, Oparah SS. Tissue levels of doxycycline in the human
23		lung and pleura. Chest 1980 ; 78: 304-5.
24	10.	Bidell MR, Pai MAP, Lodise TP. Use of oral tetracyclines in the treatment of adult patients
25		with community-acquired bacterial pneumonia: a literature review on the often-overlooked
26		antibiotic class. Antibiotics (Basel) 2020; 9: 905.

- Page MJ, McKenzie JE, Bossuyt PM, et al. The PRISMA 2020 statement: an updated
 guideline for reporting systematic reviews. BMJ 2021; 372: n71.
- 3 12. Sterne JAC, Savovic J, Page MJ, et al. RoB 2: a revised tool for assessing risk of bias in
 4 randomised trials. BMJ 2019; 366: 14898.
- Guyatt GH, Oxman AD, Vist GE, et al. GRADE: an emerging consensus on rating quality of
 evidence and strength of recommendations. BMJ 2008; 336: 924-6.
- Suurmond R, van Rhee H, Hak T. Introduction, comparison, and validation of MetaEssentials: A free and simple tool for meta-analysis. Res Synth Methods 2017; 8:537-53.
- 9 15. GRADEpro GDT: GRADEpro guideline development tool [software]. Hamilton, ON,
 10 Canada: McMaster University, 2020; developed by Evidence Prime. Available at:
 11 http://www.gradepro.org. Accessed 12 April.
- 12 16. Wetterslev J, Jakobsen JC, Gluud C. Trial Sequential Analysis in systematic reviews with
 meta-analysis. BMC Med Res Methodol 2017; 17: 39.
- Harazim H, Wimmer J, Mittermayer HP. An open randomised comparison of ofloxacin and
 doxycycline in lower respiratory tract infections. Drugs **1987**; 34 Suppl 1: 71-3.
- 16 18. Biermann C, Løken A, Riise R. Comparison of spiramycin and doxycycline in the treatment
- of lower respiratory infections in general practice. J Antimicrob Chemother 1988; 22 Suppl B:
 18 155- 8.
- Charpin J, Freour P, Marsac J. Multicentric study of efficiency and tolerance of roxithromycin
 compared to doxycycline in broncho-pulmonary infections. (*In French*). Path Biol 1988; 36:
 548- 51.
- Wiesner B, Wilen-Rosenqvist G, Lehtonen L. Twice daily dosing of erythromycin acistrate in
 the treatment of acute bronchitis and pneumonia. Arzneimittel-Forschung **1993**; 43: 1014-7.
- 24 21. Norrby R, Ahonen A, Koskinen R, et al. Atypical pneumonia in the Nordic countries:
 25 aetiology and clinical results of a trial comparing fleroxacin and doxycycline. J Antimicrob
 26 Chemother 1997; 39: 499-508.

- Mokabberi R, Haftbaradaran A, Ravakhah K. Doxycycline vs. levofloxacin in the treatment
 of community-acquired pneumonia. J Clin Pharm Ther **2010**; 35: 195- 200.
- Waites KB, Crabb DM, Duffy LB, Jensen JS, Liu Y, Paukner S. *In vitro* activities of
 Lefamulin and other antimicrobial agents against macrolide-susceptible and macrolideresistant *Mycoplasma pneumoniae* from the United States, Europe, and China. Antimicrob
 Agents Chemother **2017**; 61: e02008-16.
- 7 24. Karlowsky JA, Steenbergen J, Zhanel GG. Microbiology and preclinical review of
 8 omadacycline. Clin Infect Dis 2019; 69(Suppl 1): S6-15.
- 9 25. Sader HS, Flamm RK, Streit JM, Carvalhaes CG, Mendes RE. Antimicrobial activity of
 10 ceftaroline and comparator agents tested against organisms isolated from patients with
 11 community-acquired bacterial pneumonia in Europe, Asia, and Latin America. Int J Infect Dis
 12 2018; 77: 82-6.
- Jones RN, Stilwell MG, Wilson ML, Mendes RE. Contemporary tetracycline susceptibility
 testing: doxycycline MIC methods and interpretive criteria (CLSI and EUCAST) performance
 when testing Gram-positive pathogens. Diagn Microbiol Infect Dis 2013; 76: 69-72.
- 16 27. Karlowsky JA, Adam HJ, Golden AR, et al. Antimicrobial susceptibility testing of invasive
 17 isolates of *Streptococcus pneumoniae* from Canadian patients: the SAVE study, 2011-15. J
 18 Antimicrob Chemother **2018**; 73(suppl_7): vii5-11.
- Pfaller MA, Rhomberg PR, Huband MD, Flamm RK. Activity of omadacycline tested against
 Streptococcus pneumoniae from a global surveillance program (2014). Diagn Microbiol Infect
 Dis 2018; 90: 143-7.
- 22 29. Ailani RK, Agastya G, Ailani RK, Mukunda BN, Shekar R. Doxycycline is a cost-effective
 23 therapy for hospitalized patients with community-acquired pneumonia. Arch Intern Med
 24 1999; 159: 266-70.
- 30. Johnson JR. Doxycycline for treatment of community-acquired pneumonia. Clin Infect Dis
 26 2002; 35: 632.

FIGURE LEGENDS

Figure 1. Preferred Reporting Items for Systematic Reviews and Meta-analysis (PRISMA) flow diagram of the study selection process.

Figure 2. Effect of doxycycline on clinical cure rate. **A.** Forest plot of clinical cure rate. The size of the squares for the odds ratio reflects the weight of the trial in the pooled analyses. Horizontal bars represent 95% confidence intervals. **B.** Trial sequential analysis (TSA) of the clinical cure rate. The uppermost and lowermost curves represent trial sequential monitoring boundary lines for benefit and harm. Horizontal red lines represent the traditional boundaries for statistical significance. Triangular lines represent the futility boundary. The cumulative Z-curve represents the trial data (blue line with black squares). The cumulative Z-curve crossed neither the conventional nor the TSA boundary for benefit or harm.

Figure 3. Forest plot of adverse events. Three trials in which adverse events of pneumonia patients were reported mixed with non-pneumonic patients were excluded. The size of the squares for the odds ratio reflects the weight of the trial in the pooled analyses. Horizontal bars represent 95% confidence intervals.

Figure 4. Forest plot of clinical cure rate according to the patient enrollment setting.

Figure 5. Forest plot of clinical cure rate according to the risk of bias.

Refer ence	Author, publication year, country	Study design	Study period	Setting/severity	Number of patients	Mean age, yr	Dosage, route, and duration		Evaluated outcomes
					Doxycycline /comparator	Doxycycline /comparator	Doxycycline	Comparator	
[17]	Harazim et al. 1987. Austria	Open-label, randomized, double-center study	Not stated	General ward/mild- to-moderate	69/62	Not presented	100 mg BD for 10 days	Ofloxacin 200 mg or 400 mg BD for 10 days	Clinical response, adverse event
[18]	Biermann et al., 1988. Norway	Double-blind, randomized, multicenter study	Not stated	Outpatients/mild	100/91	52/52	200 mg PO OD on day $1 \rightarrow 100$ mg PO OD for 8 days, total for 9 days	Spiramycin 1 g PO TID one day 1 \rightarrow then 1 g PO BD for a further 4.5 days	Clinical response, adverse event
[19]	Charpin et al. 1988. France	Double-blind, randomized, multicenter study	1984- 1985	General ward/mild- to-moderate	75/63	62.2/63.0	200 mg PO OD for at least 5 days	Roxithromycin 150 mg PO BD for at least 5 days	Clinical response, adverse event
[20]	Wiesner et al., 1993, Germany	Double-blind, randomized, multicenter study	Not stated	Outpatients/mild	13/11	41.7/44.1	100 mg PO OD for 7 to 14 days	Erythromycin 400 mg PO BD for 7 to 14 days	Clinical response, adverse event
[21]	Norrby et al., 1997, Denmark, Finland, Iceland, Sweden, Norway	Double-blind, randomized, multicenter study	1990- 1993	Outpatients or general ward/mild- to-moderate	209/205	32/33 (median age)	100 mg PO BD for 10 days	Fleroxacin 400 mg PO OD for 10 days	Clinical response, adverse event
[22]	Mokabberi et al., 2010, USA	Double-blind, randomized, single-center study	2001- 2004	General ward/mild- to-moderate	35/30	51.9/50.6	100 mg IV BD \rightarrow 100 mg PO BD, total for 10 days	Levofloxacin 500 mg IV OD \rightarrow 500 mg PO OD, total for 10 days	Clinical response, adverse event, cost of antimicrobial agent, length of hospital stay, readmission within 2 months

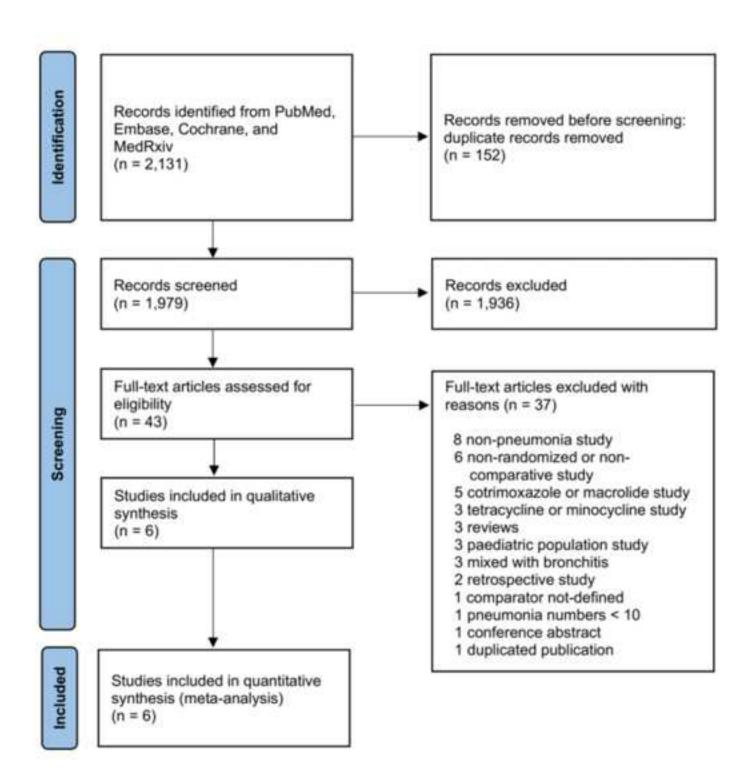
Table 1. Characteristics and outcomes of randomized controlled trials included

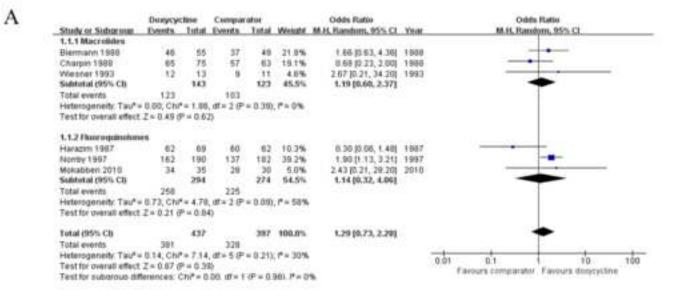
Abbreviation: CAP, community-acquired pneumonia; IV, intravenous; BD, twice daily; PO, per oral; OD, once daily; TID, thrice daily.

Outcome	References	Doxycycline group	Comparator group	Conventional effect estimate (95% CI)	Overall effect	I ² (%)	Quality of evidence
Clinical cure rate							
Total	[17-22]	381/437 (87.2%)	328/397 (82.6%)	1.29 (0.73-2.28)	Z=0.87, <i>P</i> =0.39	30	⊕⊕⊖⊖ Low
Comparator group							
vs. macrolides	[18-20]	123/143 (86.0%)	103/123 (83.7%)	1.19 (0.60-2.37)	Z=0.49, P=0.62	0	
vs. fluoroquinolones	[17, 21, 22]	258/294 (87.5%)	225/274 (82.2%)	1.14 (0.32-4.06)	Z=0.21, P=0.84	58	
Setting							
Hospitalized patients only	[17, 19, 22]	161/179 (89.9%)	145/155 (93.5%)	0.63 (0.27-1.48)	Z=1.05, P=0.36	2	
Outpatients only	[18, 20]	58/68 (85.3%)	46/60 (76.7%)	1.76 (0.71-4.34)	Z=1.23, P=0.73	0	
Hospitalized patients or outpatients	[21]	162/190 (85.3%)	137/182 (75.3%)	1.90 (1.13-3.21)	Z=2.40, P=0.02	-	
Risk of bias							
Low risk of bias	[21, 22]	196/225 (87.1%)	165/212 (77.8%)	1.92 (1.15-3.21)	Z=2.50, P=0.01	0	
High risk of bias	[17-20]	185/212 (87.3%)	163/185 (88.1%)	0.92 (0.41-2.06)	Z=0.20, P=0.84	30	
Adverse events ^a	[18, 21, 22]	82/297 (27.6%)	94/283 (33.2%)	0.78 (0.54-1.13)	Z=1.30, P=0.19	0	$\Theta O O O$
							Very low
Length of hospital stay, days (mean ± SD)	[22]	4.0 ± 1.8^{b}	5.7 ± 2.1^{b}	-	-	-	\oplus \bigcirc \bigcirc \bigcirc Very low
Cost of antimicrobial agents/patient, USD (mean ± SD)	[22]	65.0 ± 24.4^{c}	$122.1\pm15.8^{\rm c}$	-	-	-	\oplus \bigcirc \bigcirc \bigcirc \bigcirc Very low

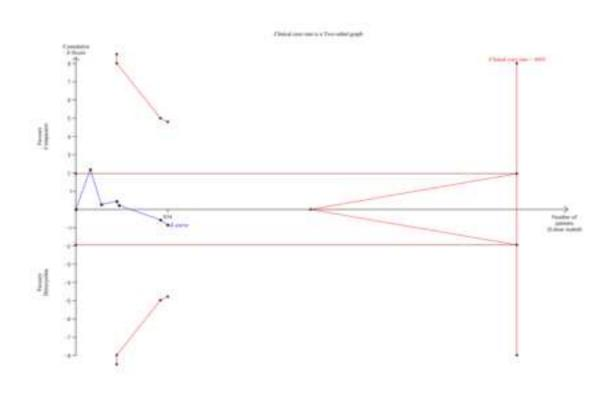
Table 2. Summary of the findings on the outcomes of doxycycline therapy and GRADE recommendation

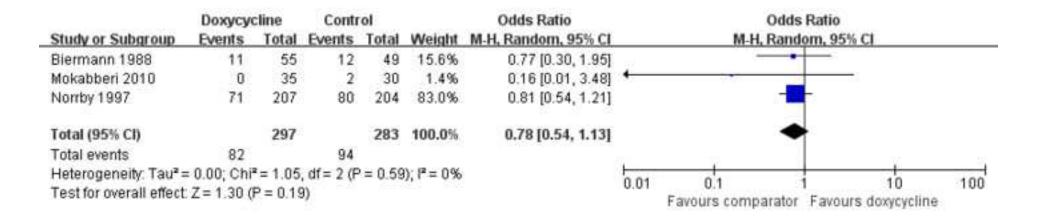
^aexcluding the trials in which adverse events in pneumonic patients were combined with those of non-pneumonic patients. ^bP < 0.001. ^cP < 0.001.











	Doxycy	line	Compar	ator		Odds Ratio	Odds Ratio
Study or Subgroup	Events	Total	Events	Total	Weight	M-H, Random, 95% Cl	M-H, Random, 95% Cl
1.2.1 Hospitalized pa	tients only	1					
Charpin 1988	65	75	57	63	19.1%	0.68 [0.23, 2.00]	
Harazim 1987	62	69	60	62	10.3%	0.30 [0.06, 1.48]	
Mokabberi 2010	34	35	28	30	5.0%	2.43 [0.21, 28.20]	
Subtotal (95% CI)		179		155	34.4%	0.63 [0.27, 1.48]	-
Total events	161		145				
Heterogeneity: Tau [#] =	= 0.01; Chi	= 2.04	, df = 2 (P	= 0.36)	F= 2%		
Test for overall effect	Z = 1.05 (P = 0.29	3)				
1.2.2 Outpatients on	ly .						
Biermann 1988	46	55	37	49	21.8%	1.66 [0.63, 4.36]	
Wiesner 1993	12	13	9	11	4.6%	2.67 [0.21, 34.20]	
Subtotal (95% CI)		68		60	26.4%	1.76 [0.71, 4.34]	-
Total events	58		46				
Heterogeneity: Tau ² =	= 0.00; Chi	*= 0.12	, df = 1 (P	= 0.73)	; /² = 0%		
Test for overall effect	Z=1.23 (P = 0.22	2)				
1.2.3 Hospitalized pa	tients or o	utpatie	nts				
Norrby 1997	162	190	137	182	39.2%	1.90 [1.13, 3.21]	
Subtotal (95% CI)		190		182	39.2%	1.90 [1.13, 3.21]	•
Total events	162		137				
Heterogeneity: Not ap	oplicable						
Test for overall effect	Z = 2.40 (P = 0.02	2)				
Total (95% CI)		437		397	100.0%	1.29 [0.73, 2.28]	-
Total events	381		328				
Heterogeneity: Tau* =	0.14; Chi	= 7.14	df= 5 (P	= 0.21)	f ² = 30%		
Test for overall effect	A STREET OF STREET OF STREET		* * * * * * * * * * * * * * * * * * *				0.01 0.1 1 10 1
Test for subaroup dif	ferences: ($Chi^2 = 4$.84. df = 2	(P = 0.	09), I ^z = 5	8.7%	Favours comparator Favours doxycycline

	Doxycyc	tine	Contr	ol		Odds Ratio		Odds Ratio
Study or Subgroup	Events	Total	Events	Total	Weight	M-H, Random, 95% CI	Year	r M-H, Random, 95% Cl
1.3.1 Low risk of bias								
Norrby 1997	162	190	137	182	39.2%	1.90 [1.13, 3.21]	1997	7
Mokabberi 2010	34	35	28	30	5.0%	2.43 [0.21, 28.20]	2010	0
Subtotal (95% CI)		225		212	44.2%	1.92 [1.15, 3.21]		•
Total events	196		165					
Heterogeneity: Tau ² = 1	0.00; Chi ^a	² = 0.04	, df = 1 (P	= 0.85); I ² = 0%			
Test for overall effect 2	Z = 2.50 (i	P = 0.01)					
1.3.2 High risk of bias								
Harazim 1987	62	69	60	62	10.3%	0.30 [0.06, 1.48]	1987	,
Charpin 1988	65	75	57	63	19.1%	0.68 [0.23, 2.00]	1988	8
Biermann 1988	46	55	37	49	21.8%	1.66 [0.63, 4.36]	1988	3
Wiesner 1993	12	13	9	11	4.6%	2.67 [0.21, 34.20]	1993	3
Subtotal (95% CI)		212		185	55.8%	0.92 [0.41, 2.06]		-
Total events	185		163					
Heterogeneity: Tau ² = 1	0.21; Chi ^a	= 4.30	df = 3 (P	= 0.23); F= 309	16		
Test for overall effect 2	Z = 0.20 (P = 0.84	1)					
Total (95% Ci)		437		397	100.0%	1.29 [0.73, 2.28]		+
Total events	381		328					
Heterogeneity: Tau ² =	0.14; Chi ^a	= 7.14	df = 5 (P	= 0.21); P= 309	6		
Test for overall effect 2	Z=0.87 (F	P = 0.39	3)		22.V - 23.V			0.01 0.1 1 10 100
Test for subaroup diffe	rences: C	$chi^2 = 2$	27. df = 1	(P = 0)	.13), F=	56.0%		Comparator Doxycycline

Supplementary Data

Efficacy of Doxycycline for Mild-to-moderate Community-acquired Pneumonia in Adults: A Systematic Review and Meta-analysis of Randomized Controlled Trials

Sang-Ho Choi et al.

		Page
	PRISMA checklist	3
Supplementary Table 1.	Risk of bias assessment	6
Supplementary Table 2.	GRADE recommendation	7
Supplementary Figure 1.	Forest plot of clinical cure rate in trials in which comparators are not	8
	currently recommended for community-acquired pneumonia	
Supplementary Figure 2.	Forest plot of clinical cure rate using a fixed-effect effect model	9
Supplementary Figure 3.	Forest plot of adverse events, including trials in which adverse events of	10
	pneumonic patients were mixed with those of non-pneumonic patients	
Supplementary Figure 4.	Funnel plot of clinical cure rate for publication bias	11

PRISMA 2020 Checklist

Section and Topic	Item #	Checklist item	Location where item is reported
TITLE	-		Page number
Title	1	Identify the report as a systematic review.	1
ABSTRACT	T		
Abstract	2	See the PRISMA 2020 for Abstracts checklist.	2
INTRODUCTIO	N		
Rationale	3	Describe the rationale for the review in the context of existing knowledge.	3
Objectives	4	Provide an explicit statement of the objective(s) or question(s) the review addresses.	3
METHODS			
Eligibility criteria	5	Specify the inclusion and exclusion criteria for the review and how studies were grouped for the syntheses.	4
Information sources	6	Specify all databases, registers, websites, organisations, reference lists and other sources searched or consulted to identify studies. Specify the date when each source was last searched or consulted.	4
Search strategy	7	Present the full search strategies for all databases, registers, and websites, including any filters and limits used.	4-5
Selection process	8	Specify the methods used to decide whether a study met the inclusion criteria of the review, including how many reviewers screened each record and each report retrieved, whether they worked independently, and if applicable, details of automation tools used in the process.	5
Data collection process	9	Specify the methods used to collect data from reports, including how many reviewers collected data from each report, whether they worked independently, any processes for obtaining or confirming data from study investigators, and if applicable, details of automation tools used in the process.	5
Data items	10a	List and define all outcomes for which data were sought. Specify whether all results that were compatible with each outcome domain in each study were sought (e.g., for all measures, time points, analyses), and if not, the methods used to decide which results to collect.	5
	10b	List and define all other variables for which data were sought (e.g., participant and intervention characteristics, funding sources). Describe any assumptions made about any missing or unclear information.	5
Study risk of bias assessment	11	Specify the methods used to assess risk of bias in the included studies, including details of the tool(s) used, how many reviewers assessed each study and whether they worked independently, and if applicable, details of automation tools used in the process.	6
Effect measures	12	Specify for each outcome the effect measure(s) (e.g., risk ratio, mean difference) used in the synthesis or presentation of results.	6
Synthesis methods	13a	Describe the processes used to decide which studies were eligible for each synthesis (e.g., tabulating the study intervention characteristics and comparing against the planned groups for each synthesis (item #5)).	6
	13b	Describe any methods required to prepare the data for presentation or synthesis, such as handling of missing summary statistics, or data conversions.	6

Section and Topic	Item #	Checklist item	Location where item is reported		
	13c	Describe any methods used to tabulate or visually display results of individual studies and syntheses.	6		
	13d	Describe any methods used to synthesize results and provide a rationale for the choice(s). If meta-analysis was performed, describe the model(s), method(s) to identify the presence and extent of statistical heterogeneity, and software package(s) used.	6		
	13e	Describe any methods used to explore possible causes of heterogeneity among study results (e.g., subgroup analysis, meta-regression).	7		
	13f	Describe any sensitivity analyses conducted to assess robustness of the synthesized results.	6-7		
Reporting bias assessment	14	Describe any methods used to assess risk of bias due to missing results in a synthesis (arising from reporting biases).	6		
Certainty assessment	15	Describe any methods used to assess certainty (or confidence) in the body of evidence for an outcome.	6-7		
RESULTS					
Study selection	16a	Describe the results of the search and selection process, from the number of records identified in the search to the number of studies included in the review, ideally using a flow diagram.	8, Figure 1		
	16b	Cite studies that might appear to meet the inclusion criteria, but which were excluded, and explain why they were excluded.	8, Figure 1		
Study characteristics	17	Cite each included study and present its characteristics.	8, Table 1		
Risk of bias in studies	18	Present assessments of risk of bias for each included study.	10, Supplementary Table 1		
Results of individual studies	19	For all outcomes, present, for each study: (a) summary statistics for each group (where appropriate) and (b) an effect estimates and its precision (e.g., confidence/credible interval), ideally using structured tables or plots.	8-9. Table 2		
Results of	20a	For each synthesis, briefly summarise the characteristics and risk of bias among contributing studies.	10		
syntheses	20b	Present results of all statistical syntheses conducted. If meta-analysis was done, present for each the summary estimate and its precision (e.g., confidence/credible interval) and measures of statistical heterogeneity. If comparing groups, describe the direction of the effect.			
	20c	Present results of all investigations of possible causes of heterogeneity among study results.	9-10, Table 2		
	20d	Present results of all sensitivity analyses conducted to assess the robustness of the synthesized results.	9-10		
Reporting biases	21	Present assessments of risk of bias due to missing results (arising from reporting biases) for each synthesis assessed.	10		
Certainty of evidence	22	Present assessments of certainty (or confidence) in the body of evidence for each outcome assessed.	10		
DISCUSSION					
Discussion	23a	Provide a general interpretation of the results in the context of other evidence.	11		

Section and Topic	Item #	Checklist item	Location where item is reported						
	23b	Discuss any limitations of the evidence included in the review.	11						
	23c Discuss any limitations of the review processes used.								
	23d	Discuss implications of the results for practice, policy, and future research.	12						
OTHER INFORM	MATIO	N							
Registration and	24a	Provide registration information for the review, including register name and registration number, or state that the review was not registered.							
protocol	24b	Indicate where the review protocol can be accessed, or state that a protocol was not prepared.							
	24c	Describe and explain any amendments to information provided at registration or in the protocol.							
Support	25	Describe sources of financial or non-financial support for the review, and the role of the funders or sponsors in the review.	14						
Competing interests	26	Declare any competing interests of review authors.	14						
Availability of data, code, and other materials	27	Report which of the following are publicly available and where they can be found template data collection forms; data extracted from included studies; data used for all analyses; analytic code; any other materials used in the review.	4, Supplementary data						

From: Page MJ, McKenzie JE, Bossuyt PM, Boutron I, Hoffmann TC, Mulrow CD, et al. The PRISMA 2020 statement: an updated guideline for reporting systematic reviews. BMJ 2021;372: n71. doi: 10.1136/bmj. n71

Supplementary Table 1. Risk of Bias Assessment.

Author, year	Industry- sponsored	Randomization process		ignment ervention	Mis	sing outcome data	Measurement outcome			ection of orted ults	Overall	l bias
Harazim et al., 1987	No	? No detailed information	?	No detailed information	?	No information	?	No information	+		•	
Biermann et al., 1988	No	? No detailed information but no baseline variable imbalance	+	Double-blinded placebo-controlled	+	Matched losses to follow-up	?	Detailed outcome definition not given	+		•	
Charpin et al. 1988	No	? No detailed information but no baseline variable imbalance	+	Double-blinded placebo-controlled	+	Matched losses to follow-up	?	Detailed outcome definition not given	+		•	
Wiesner et al., 1993	No	? Non-pneumonia patients randomized together	+	Double-blinded placebo-controlled	+	No losses	?	A detailed outcome definition was not given for the 'moderate' efficacy	+		•	
Norrby et al., 1997	No	+	+	Double-blinded placebo-controlled	+	Small, matched losses to follow-up	÷		+		+	
Mokabberi et al., 2010	No		+	Double-blinded placebo-controlled	+	One patient in the levofloxacin group refused to study on 2 nd day	+		+		+	

Supplementary Table 2. GRADE Recommendation.

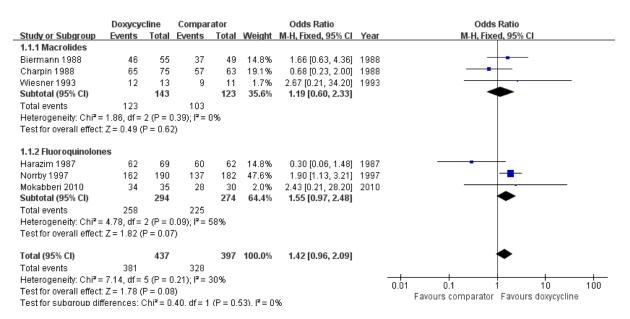
			Certainty a	ssessment			Nº of p	atients	Effec	t		
Nº of studies	Study design	Risk of bias	Inconsistency	Indirectness	Imprecision	Other considerations	Doxycycline	Comparator	Relative (95% Cl)	Absolute (95% Cl)	Certainty	Importance
Clinical cure	rate											
6	randomized trials	serious	not serious	not serious	serious	none	381/437 (87.2%)	328/397 (82.6%)	OR 1.29 (0.72 to 2.28)	34 more per 1,000 (from 52 fewer to 89 more)		IMPORTANT
Adverse eve	Adverse event											
3	randomized trials	serious	not serious	serious	serious	none	82/297 (27.6%)	94/283 (33.2%)	OR 0.78 (0.54 to 1.13)	53 fewer per 1,000 (from 120 fewer to 28 more)		IMPORTANT
Cost of antin	nicrobial agent											
1	randomized trials	serious	serious	not serious	serious	none	64.98	122.07	-	0 (0 to 0)		IMPORTANT
Length of ho	spital stay									· · · · · ·		
1	randomized trials	serious	serious	not serious	serious	none	5.7	4	-	0 (0 to 0)	⊕⊖⊖⊖ Very low	IMPORTANT

CI: confidence interval; OR: odds ratio

Supplementary Figure 1. Forest plot of clinical cure rate in trials in which comparators are not currently recommended for community-acquired pneumonia.

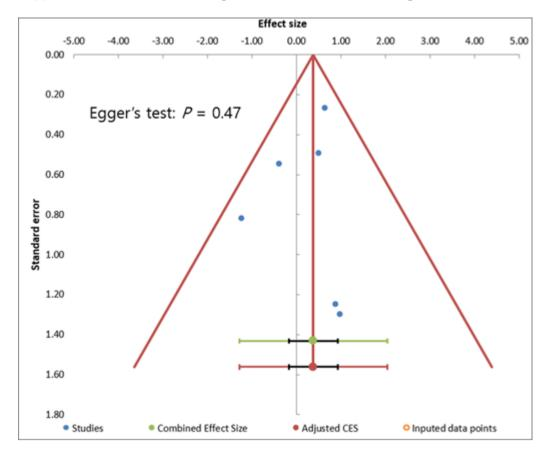
	Doxycyd	line	Contr	ol		Odds Ratio	Odds Ratio
Study or Subgroup	Events	Total	Events	Total	Weight	M-H, Random, 95% Cl	M-H, Random, 95% Cl
Biermann 1988	46	55	37	49	47.4%	1.66 [0.63, 4.36]	
Charpin 1988	65	75	57	63	38.5%	0.68 [0.23, 2.00]	
Mokabberi 2010	34	35	28	30	7.4%	2.43 [0.21, 28.20]	
Wiesner 1993	12	13	9	11	6.8%	2.67 [0.21, 34.20]	
Total (95% CI)		178		153	100.0%	1.25 [0.64, 2.44]	-
Total events	157		131				
Heterogeneity: Tau ² = 0.00; Chi ² = 2.16, df = 3 (P = 0.54); l ² = 0%							
Test for overall effect: Z = 0.66 (P = 0.51)							0.01 0.1 1 10 100 Favours comparator Favours doxycycline

Supplementary Figure 2. Forest plot of clinical cure rate using a fixed-effect model.



Supplementary Figure 3. Forest plot of adverse events, including trials in which adverse events of pneumonic patients were mixed with those of non-pneumonic patients.

	Doxycy	cline	Contr	ol		Odds Ratio	Odds Ratio
Study or Subgroup	Events	Total	Events	Total	Weight	M-H, Random, 95% Cl	M-H, Random, 95% Cl
Biermann 1988	11	55	12	49	17.6%	0.77 [0.30, 1.95]	
Charpin 1988	17	153	8	147	18.8%	2.17 [0.91, 5.20]	—
Harazim 1987	7	114	1	116	5.2%	7.52 [0.91, 62.16]	• • • • • • • • • • • • • • • • • • •
Mokabberi 2010	0	35	2	30	2.6%	0.16 [0.01, 3.48]	· · · · ·
Norrby 1997	71	207	80	204	32.5%	0.81 [0.54, 1.21]	
Wiesner 1993	16	149	20	148	23.2%	0.77 [0.38, 1.55]	
Total (95% CI)		713		694	100.0%	1.03 [0.61, 1.73]	+
Total events	122		123				
Heterogeneity: Tau ² =	0.17; Chi ²	= 9.58,	df = 5 (P =	= 0.09)	; l² = 48%		
Test for overall effect:	Z = 0.11 (F	P = 0.92)				0.01 0.1 1 10 100 Favours doxycycline Favours comparator



Supplementary Figure 4. Funnel plot of clinical cure rate for the publication bias.