

Cochrane Database of Systematic Reviews

Mindfulness for smoking cessation (Review)

Jackson S, Brown J, Norris E, Livingstone-Banks J, Hayes E, Lindson N

Jackson S, Brown J, Norris E, Livingstone-Banks J, Hayes E, Lindson N. Mindfulness for smoking cessation. *Cochrane Database of Systematic Reviews* 2022, Issue 4. Art. No.: CD013696. DOI: 10.1002/14651858.CD013696.pub2.

www.cochranelibrary.com

Mindfulness for smoking cessation (Review) Copyright © 2022 The Authors. Cochrane Database of Systematic Reviews published by John Wiley & Sons, Ltd. on behalf of The Cochrane Collaboration. WILEY



TABLE OF CONTENTS

RACT	••
I LANGUAGE SUMMARY	
ARY OF FINDINGS	•
GROUND	•
CTIVES	
IODS	•
LTS	
igure 1	
- igure 2	
JSSION	
IORS' CONCLUSIONS	
OWLEDGEMENTS	•
RENCES	
ACTERISTICS OF STUDIES	
AND ANALYSES	
nalysis 1.1. Comparison 1: Mindfulness training, Outcome 1: Mindfulness training vs matched-intensity smoking cessatio eatment	n
nalysis 1.2. Comparison 1: Mindfulness training, Outcome 2: Mindfulness training vs less intensive smoking cessatio reatment	n
nalysis 1.3. Comparison 1: Mindfulness training, Outcome 3: Mindfulness training vs no treatment	•
nalysis 1.4. Comparison 1: Mindfulness training, Outcome 4: Mindfulness-based relapse prevention vs no treatment	
nalysis 1.5. Comparison 1: Mindfulness training, Outcome 5: Mental health outcomes	
nalysis 2.1. Comparison 2: Acceptance and commitment therapy (ACT), Outcome 1: ACT vs matched-intensity smokin essation treatment	g
nalysis 2.2. Comparison 2: Acceptance and commitment therapy (ACT), Outcome 2: ACT vs NRT	
nalysis 2.3. Comparison 2: Acceptance and commitment therapy (ACT), Outcome 3: ACT vs brief advice	
nalysis 2.4. Comparison 2: Acceptance and commitment therapy (ACT), Outcome 4: ACT vs less intensive ACT	
nalysis 2.5. Comparison 2: Acceptance and commitment therapy (ACT), Outcome 5: Mental health outcomes	
nalysis 3.1. Comparison 3: Distress tolerance, Outcome 1: Distress tolerance vs matched-intensity smoking cessatio eatment	n
nalysis 3.2. Comparison 3: Distress tolerance, Outcome 2: Distress tolerance vs less intensive smoking cessation treatment	
nalysis 3.3. Comparison 3: Distress tolerance, Outcome 3: Mental health outcomes	
nalysis 5.5. comparison 5. Distress coertainee, outcome 5. mental neutrinoutcomes a management and a neutrinoutcomes and a neutrinoutcome an	
nalysis 4.2. Comparison 4: Yoga, Outcome 2: Mental health outcomes	
nalysis 4.2. Comparison 4. Toga, outcome 2. Mental nearth outcomes and the second s	
national straining values at high risk of blas, outcome 1. Mindulies training values at high risk of blas, outcome 1. Minduliess training v	
nalysis 5.2. Comparison 5: Sensitivity analysis - excluding studies at high risk of bias, Outcome 2: Mindfulness training vs lessitivity analysis - excluding studies at high risk of bias, Outcome 2: Mindfulness training vs lessitivity analysis - excluding studies at high risk of bias, Outcome 2: Mindfulness training vs lessitivity analysis - excluding studies at high risk of bias, Outcome 2: Mindfulness training vs lessitivity analysis - excluding studies at high risk of bias, Outcome 2: Mindfulness training vs lessitivity analysis - excluding studies at high risk of bias, Outcome 2: Mindfulness training vs lessitivity analysis - excluding studies at high risk of bias, Outcome 2: Mindfulness training vs	S
nalysis 6.1. Comparison 6: Sensitivity analysis - complete cases, Outcome 1: Mindfulness training vs matched-intensit moking cessation treatment	y
nalysis 6.2. Comparison 6: Sensitivity analysis - complete cases, Outcome 2: Mindfulness training vs less intensive smokin essation treatment	g
nalysis 6.3. Comparison 6: Sensitivity analysis - complete cases, Outcome 3: Mindfulness training vs no treatment	
nalysis 6.4. Comparison 6: Sensitivity analysis - complete cases, Outcome 5: Mindfulness training vs no treatment	
eatment	
nalysis 6.5. Comparison 6: Sensitivity analysis - complete cases, Outcome 5: ACT vs matched-intensity smoking cessatio reatment	n
nalysis 6.6. Comparison 6: Sensitivity analysis - complete cases, Outcome 6: ACT vs NRT	
nalysis 6.7. Comparison 6: Sensitivity analysis - complete cases, Outcome 7: ACT vs brief advice	
nalysis 6.8. Comparison 6: Sensitivity analysis - complete cases, Outcome 8: ACT vs biler advice	
nalysis 6.9. Comparison 6: Sensitivity analysis - complete cases, Outcome 8: ACT vs less intensive ACT nalysis 6.9. Comparison 6: Sensitivity analysis - complete cases, Outcome 9: Distress tolerance vs matched-intensity smokin	

Mindfulness for smoking cessation (Review)

Analysis 6.10. Comparison 6: Sensitivity analysis - complete cases, Outcome 10: Distress tolerance vs less intensive smoking cessation treatment	92
Analysis 7.1. Comparison 7: Sensitivity analysis - mindfulness training adjusting for clustering in Pbert 2020, Outcome 1: Mindfulness training vs matched-intensity smoking cessation treatment	93
Analysis 7.2. Comparison 7: Sensitivity analysis - mindfulness training adjusting for clustering in Pbert 2020, Outcome 2: Mindfulness training vs less intensive smoking cessation treatment	94
APPENDICES	94
HISTORY	95
CONTRIBUTIONS OF AUTHORS	95
DECLARATIONS OF INTEREST	96
SOURCES OF SUPPORT	96
DIFFERENCES BETWEEN PROTOCOL AND REVIEW	96



[Intervention Review]

Mindfulness for smoking cessation

Sarah Jackson¹, Jamie Brown¹, Emma Norris², Jonathan Livingstone-Banks³, Emily Hayes⁴, Nicola Lindson³

¹Department of Behavioural Science and Health, University College London, London, UK. ²Health Behaviour Change Research Group, Brunel University London, London, UK. ³Nuffield Department of Primary Care Health Sciences, University of Oxford, Oxford, UK. ⁴Centre for Behaviour Change, University College London, London, UK

Contact: Sarah Jackson, s.e.jackson@ucl.ac.uk.

Editorial group: Cochrane Tobacco Addiction Group. **Publication status and date:** New, published in Issue 4, 2022.

Citation: Jackson S, Brown J, Norris E, Livingstone-Banks J, Hayes E, Lindson N.Mindfulness for smoking cessation. *Cochrane Database of Systematic Reviews* 2022, Issue 4. Art. No.: CD013696. DOI: 10.1002/14651858.CD013696.pub2.

Copyright © 2022 The Authors. Cochrane Database of Systematic Reviews published by John Wiley & Sons, Ltd. on behalf of The Cochrane Collaboration. This is an open access article under the terms of the Creative Commons Attribution Licence, which permits use, distribution and reproduction in any medium, provided the original work is properly cited.

ABSTRACT

Background

Mindfulness-based smoking cessation interventions may aid smoking cessation by teaching individuals to pay attention to, and work mindfully with, negative affective states, cravings, and other symptoms of nicotine withdrawal. Types of mindfulness-based interventions include mindfulness training, which involves training in meditation; acceptance and commitment therapy (ACT); distress tolerance training; and yoga.

Objectives

To assess the efficacy of mindfulness-based interventions for smoking cessation among people who smoke, and whether these interventions have an effect on mental health outcomes.

Search methods

We searched the Cochrane Tobacco Addiction Group's specialised register, CENTRAL, MEDLINE, Embase, PsycINFO, and trial registries to 15 April 2021. We also employed an automated search strategy, developed as part of the Human Behaviour Change Project, using Microsoft Academic.

Selection criteria

We included randomised controlled trials (RCTs) and cluster-RCTs that compared a mindfulness-based intervention for smoking cessation with another smoking cessation programme or no treatment, and assessed smoking cessation at six months or longer. We excluded studies that solely recruited pregnant women.

Data collection and analysis

We followed standard Cochrane methods. We measured smoking cessation at the longest time point, using the most rigorous definition available, on an intention-to-treat basis. We calculated risk ratios (RRs) and 95% confidence intervals (CIs) for smoking cessation for each study, where possible. We grouped eligible studies according to the type of intervention and type of comparator. We carried out meta-analyses where appropriate, using Mantel-Haenszel random-effects models. We summarised mental health outcomes narratively.

Main results

We included 21 studies, with 8186 participants. Most recruited adults from the community, and the majority (15 studies) were conducted in the USA. We judged four of the studies to be at low risk of bias, nine at unclear risk, and eight at high risk. Mindfulness-based interventions varied considerably in design and content, as did comparators, therefore, we pooled small groups of relatively comparable studies.

Mindfulness for smoking cessation (Review)

We did not detect a clear benefit or harm of mindfulness training interventions on quit rates compared with intensity-matched smoking cessation treatment (RR 0.99, 95% CI 0.67 to 1.46; $I^2 = 0\%$; 3 studies, 542 participants; low-certainty evidence), less intensive smoking cessation treatment (RR 1.19, 95% CI 0.65 to 2.19; $I^2 = 60\%$; 5 studies, 813 participants; very low-certainty evidence), or no treatment (RR 0.81, 95% CI 0.43 to 1.53; 1 study, 325 participants; low-certainty evidence). In each comparison, the 95% CI encompassed benefit (i.e. higher quit rates), harm (i.e. lower quit rates) and no difference. In one study of mindfulness-based relapse prevention, we did not detect a clear benefit or harm of the intervention over no treatment (RR 1.43, 95% CI 0.56 to 3.67; 86 participants; very low-certainty evidence).

We did not detect a clear benefit or harm of ACT on quit rates compared with less intensive behavioural treatments, including nicotine replacement therapy alone (RR 1.27, 95% CI 0.53 to 3.02; 1 study, 102 participants; low-certainty evidence), brief advice (RR 1.27, 95% CI 0.59 to 2.75; 1 study, 144 participants; very low-certainty evidence), or less intensive ACT (RR 1.00, 95% CI 0.50 to 2.01; 1 study, 100 participants; low-certainty evidence). There was a high level of heterogeneity (I² = 82%) across studies comparing ACT with intensity-matched smoking cessation treatments, meaning it was not appropriate to report a pooled result.

We did not detect a clear benefit or harm of distress tolerance training on quit rates compared with intensity-matched smoking cessation treatment (RR 0.87, 95% CI 0.26 to 2.98; 1 study, 69 participants; low-certainty evidence) or less intensive smoking cessation treatment (RR 1.63, 95% CI 0.33 to 8.08; 1 study, 49 participants; low-certainty evidence).

We did not detect a clear benefit or harm of yoga on quit rates compared with intensity-matched smoking cessation treatment (RR 1.44, 95% CI 0.40 to 5.16; 1 study, 55 participants; very low-certainty evidence).

Excluding studies at high risk of bias did not substantially alter the results, nor did using complete case data as opposed to using data from all participants randomised.

Nine studies reported on changes in mental health and well-being, including depression, anxiety, perceived stress, and negative and positive affect. Variation in measures and methodological differences between studies meant we could not meta-analyse these data. One study found a greater reduction in perceived stress in participants who received a face-to-face mindfulness training programme versus an intensity-matched programme. However, the remaining eight studies found no clinically meaningful differences in mental health and wellbeing between participants who received mindfulness-based treatments and participants who received another treatment or no treatment (very low-certainty evidence).

Authors' conclusions

We did not detect a clear benefit of mindfulness-based smoking cessation interventions for increasing smoking quit rates or changing mental health and well-being. This was the case when compared with intensity-matched smoking cessation treatment, less intensive smoking cessation treatment, or no treatment. However, the evidence was of low and very low certainty due to risk of bias, inconsistency, and imprecision, meaning future evidence may very likely change our interpretation of the results. Further RCTs of mindfulness-based interventions for smoking cessation compared with active comparators are needed. There is also a need for more consistent reporting of mental health and well-being outcomes in studies of mindfulness-based interventions for smoking cessation.

PLAIN LANGUAGE SUMMARY

Can mindfulness help people to stop smoking?

Key messages

- There is currently no clear evidence that mindfulness-based treatments help people to stop smoking or improve their mental health and well-being.

- However, our confidence in the evidence is low or very low, and further evidence is likely to change our conclusions.

What is mindfulness?

Mindfulness involves focusing attention on your thoughts and feelings and observing them without judgment as they arise and pass away. Mindfulness is believed to help people better control their thoughts and feelings, rather than be controlled by them. Stopping smoking gives rise to distressing urges to smoke and low mood, so mindfulness-based treatments could improve people's ability to cope with these.

Types of mindfulness-based therapies include:

- mindfulness training (which involves training in mindfulness-based meditation);

- acceptance and commitment therapy (ACT); which doesn't teach meditation but encourages people to embrace their thoughts and feelings rather than fighting them, while making committed behaviour change);

- distress tolerance training (which provides parts of the ACT therapy, as well as presenting people who smoke with situations that make them want to smoke. This allows them to practise the skills that they have learnt through ACT);

Mindfulness for smoking cessation (Review)

Copyright © 2022 The Authors. Cochrane Database of Systematic Reviews published by John Wiley & Sons, Ltd. on behalf of The Cochrane Collaboration.



- yoga (which increases awareness of breathing and encourages a connection between mind and body).

What did we want to find out?

We wanted to find out whether mindfulness-based stop-smoking programmes work better than other stop-smoking programmes or no treatment to help people stop smoking.

We wanted to know:

- how many people stopped smoking for at least six months;
- whether there were changes in people's mental health and well-being.

What did we do?

We searched for studies that looked at the use of mindfulness to help people stop smoking.

We compared and summarised the results of the studies and rated our confidence in the evidence, based on factors such as study methods and sizes.

What did we find?

We found 21 studies in 8186 young people and adults who smoked.

The studies tested a range of mindfulness-based treatments, including mindfulness training (8 studies), ACT (8 studies), yoga (3 studies), and distress tolerance training (2 studies). Studies compared these treatments with:

- other stop-smoking treatments that were equally time-intensive (such as counselling);
- other stop-smoking treatments that were less intensive (such as brief advice);
- no treatment.

Most studies took place in the USA (15 studies). Others took place in Hong Kong (2 studies), Brazil (1 study), Ireland (1 study), and Cyprus (1 study). One study did not report the country it took place in.

Main results

We did not find clear evidence that mindfulness helped people to stop smoking. When we grouped studies by the type of mindfulnessbased intervention people received, we found no evidence that people who received mindfulness training, ACT, distress tolerance training, or yoga were more likely to stop than people who received any other stop-smoking treatments or no support.

Nine studies looked at whether mindfulness-based stop-smoking treatments resulted in positive changes in mental health and well-being, such as reductions in stress or anxiety or improvements in mood. One of these studies found that people who received a mindfulness training programme reported being less stressed than those who received an alternative stop-smoking treatment. However, the other 8 did not find evidence of a difference in mental health and well-being between groups.

What are the limitations of the evidence?

Our confidence in the evidence is low to very low as there were problems with the design of studies, findings of studies were very different from one another, and not enough people took part, making it difficult to tell whether mindfulness helps people to stop smoking or was linked to better mental health and well-being. We need more studies to draw firmer conclusions.

How up to date is this evidence?

We included evidence published to 15 April 2021.

Mindfulness for smoking cessation (Review) Copyright © 2022 The Authors. Cochrane Database of Systematic Reviews published by John Wiley & Sons, Ltd. on behalf of The Cochrane Collaboration. SUMMARY OF FINDINGS

Summary of findings 1. Mindfulness training compared with control for smoking cessation

Mindfulness training compared with control for smoking cessation

Patient or population: people who smoke

Setting: community; online; tobacco treatment services; high schools; workplaces (USA; Brazil; Hong Kong)

Intervention: mindfulness training; mindfulness-based relapse prevention

Comparisons: matched-intensity smoking cessation treatment; less intensive smoking cessation treatment; no treatment

Outcomes	Anticipated absolute cirects (5570 ci)		Relative effect (95% CI)	№ of partici- pants	Certainty of the evidence	Comments
	Risk with control	Risk with mindfulness training		(studies)	(GRADE)	
Mindfulness training vs matched- intensity smoking cessation treat-	Study population		RR 0.99 (0.67 to 1.46)	542 (3 RCTs)	⊕⊕⊝⊝ Lowa,b	
ment: smoking cessation (≥ 6-month follow-up)	16 per 100	16 per 100 (11 to 24)	(0.01 10 1.40)	(3 ((3))		
Mindfulness training vs less intensive smoking cessation treatment: smok-	Study population		RR 1.19 (0.65 to 2.19)	813 (5 RCTs)	⊕⊝⊝⊝ Very lowc,d,e	
ing cessation (≥ 6-month follow-up)	11 per 100	14 per 100 (7 to 25)	(0.05 to 2.15)	(3 ((3))	very low-,a,c	
Mindfulness training vs no treat- ment: smoking cessation (≥ 6-month	Study population			325 (1 RCT)	⊕⊕⊝⊝ Low ^f	
follow-up)	12 per 100	10 per 100 (5 to 18)				
Mindfulness-based relapse preven- tion vs no treatment: smoking cessa-	Study population		RR 1.43 (0.56 to 3.67)	86 (1 RCT)	⊕⊝⊝⊝ Very lowg,h	
tion (\geq 6-month follow-up)	14 per 100	20 per 100 (8 to 52)	- (0.50 10 5.07)		very tows,"	
Mental health and well-being	affect, positive affect, cantly greater reducti fulness training comp smoking cessation tree	a range of outcomes: anxiety, stress. Although 1 study four on in perceived stress in peop ared with those who received eatment at 6-month follow-up eaningful between-group diffo ll-being measures.	nd a statistically signifi- ble who received mind- d a matched-intensity b, the other 2 studies	633 (3 RCTs)	⊕⊝⊝⊝ Very low ^{i,j}	We were unable to meta-analyse these outcomes and therefore summarised them narrative- ly.

*The risk in the intervention group (and its 95% confidence interval) is based on the assumed risk in the comparison group and the relative effect of the intervention (and its 95% CI).

CI: confidence interval; RCT: randomised controlled trial; RR: risk ratio

GRADE Working Group grades of evidence

High certainty: we are very confident that the true effect lies close to that of the estimate of the effect.

Moderate certainty: we are moderately confident in the effect estimate: the true effect is likely to be close to the estimate of the effect, but there is a possibility that it is substantially different.

Low certainty: our confidence in the effect estimate is limited: the true effect may be substantially different from the estimate of the effect.

Very low certainty: we have very little confidence in the effect estimate: the true effect is likely to be substantially different from the estimate of effect.

^aNot downgraded for risk of bias: we judged one of the three studies to be at high risk of bias, but excluding this study did not change the conclusion.

^bDowngraded by two levels due to imprecision: the overall number of events was very low (n = 87) and the confidence interval of the effect estimate incorporates clinically relevant potential benefit and harm of the intervention.

^cDowngraded by one level due to risk of bias: we judged two of the five studies to be at high risk of bias and removing these studies changed the direction of the effect estimate. ^dDowngraded by one level due to inconsistency: substantial unexplained heterogeneity ($I^2 = 60\%$).

eDowngraded by two levels due to imprecision: the overall number of events was low (n = 101) and the confidence interval of the effect estimate incorporates clinically relevant potential benefit and harm of the intervention.

^fDowngraded by two levels due to imprecision: the overall number of events was very low (n = 36) and the confidence interval of the effect estimate incorporates clinically relevant potential benefit and harm of the intervention.

gDowngraded by two levels due to risk of bias: we judged the sole study to be at high risk of bias.

^hDowngraded by two levels due to imprecision: the overall number of events was very low (n = 15) and the confidence interval of the effect estimate incorporates clinically relevant potential benefit and harm of the intervention.

Downgraded by one level due to risk of bias: we judged two of the three studies to be at high risk of bias and one of these was the only study to report a meaningful difference in mental health between conditions.

JDowngraded by two levels due to inconsistency: mental health and well-being are measured using a range of different constructs, the interventions include both a standard cessation intervention and an intervention targeted at relapse prevention and the interpretation of results varies across studies.

Summary of findings 2. Acceptance and commitment therapy (ACT) compared with control for smoking cessation

Acceptance and commitment therapy (ACT) compared with control for smoking cessation

Patient or population: people who smoke

Setting: community; online; primary care; high schools and universities (USA; Cyprus; Hong Kong; Ireland)

Intervention: Acceptance and commitment therapy (ACT)

Comparisons: matched-intensity smoking cessation treatment; NRT; brief advice; less intensive ACT

Outcomes	Anticipated absolute effects [*] (95% CI)	Relative effect (95% CI)	№ of partici- pants	Certainty of the evidence	Comments
	Risk with control Risk with ACT	(,	(studies)	(GRADE)	

Copyright © 2022 The Authors. Cochrane Database of Systematic Reviews published by John Wiley & Sons, Ltd. on behalf of The Cochrane Collaboration. for smoking cessation (Review

Mindfulness

ACT vs matched-intensity smoking cessation treat- ment: smoking cessation (≥ 6-month follow-up)	It was not appropriate to pool data across these studies level of heterogeneity (I ² = 82%) and the result may be r	5723 (5 RCTs)	⊕⊝⊝⊝ Very low ^{a,b,c}		
ACT vs NRT: smoking cessa- tion (≥ 6-month follow-up)	Study population	RR 1.27 - (0.53 to 3.02)	102 (1 RCT)	⊕⊕⊝⊝ Lowd	
	15 per 100 (8 to 45)	- (0.55 (0 5.02)	(1 KCT)	LOW ^u	
ACT vs brief advice: smoking cessation (≥ 6-month fol-	Study population	RR 1.27 - (0.59 to 2.75)	144 (1 RCT)	⊕⊝⊝⊝ Very low ^d ,e	
low-up)	14 per 100 17 per 100 (8 to 37)	- (0.59 to 2.75)	(1 KCT)	very low ^a ,	
ACT vs less intensive ACT: smoking cessation (≥ 6-	Study population	RR 1.00 - (0.50 to 2.01)	100 (1 RCT)	⊕⊕⊝⊝ Low ^d	
month follow-up)	24 per 100 24 per 100 (12 to 48)	- (0.50 to 2.01)	(1 (01)	LOWA	
Mental health and well-be- ing	in negative affect across conditions at all follow-ups to 12 months. Very low ^{f,g} to r (2 RCTs) Very low ^{f,g} to r this and sur				We were unable to meta-analyse this outcome and therefore summarised narratively.
its 95% Cl). ACT: Acceptance and commit	group (and its 95% confidence interval) is based on the a ment therapy; CI: confidence interval; NRT: nicotine repla				e intervention (and
	es of evidence Confident that the true effect lies close to that of the estimation anderately confident in the effect estimate: the true effect		stimate of the effec	t, but there is a pos	sibility that it is

Low certainty: our confidence in the effect estimate is limited: the true effect may be substantially different from the estimate of the effect.

Very low certainty: we have very little confidence in the effect estimate: the true effect is likely to be substantially different from the estimate of effect.

^{*a*}Downgraded by two levels due to inconsistency: substantial heterogeneity was detected (I² = 82%). A subgroup analysis grouping by mode of delivery used explained a small amount of this, but substantial heterogeneity remained unexplained.

^bNot downgraded for indirectness. One study included only smokers without health insurance, but contributed just 17.3% of the weighted effect.

6

Cochrane Library

Trusted evidence. Informed decisions. Better health.

ochrane

Trusted evide Informed deci Better health.

^cDowngraded by one level due to imprecision: the confidence interval of the effect estimate incorporates clinically relevant potential benefit and harm of the intervention. ^dDowngraded by two levels due to imprecision: the overall number of events was very low (< 25) and the confidence interval of the effect estimate incorporates clinically relevant potential benefit and harm of the intervention.

^eDowngraded by two levels due to risk of bias: we judged the sole study to be at high risk of bias.

^fDowngraded by two levels due to inconsistency: the constructs and measures of mental health used differed across studies, as well as the study comparators. gDowngraded by two levels due to imprecision: two small studies likely lacked sufficient statistical power to detect clinically meaningful effects.

Summary of findings 3. Distress tolerance training compared with control for smoking cessation

Distress tolerance training compared with control for smoking cessation

Patient or population: people who smoke

Setting: community (USA)

Intervention: distress tolerance training

Comparisons: matched-intensity smoking cessation treatment; less intensive smoking cessation treatment

Outcomes	Anticipated absolute effects [*] (95% CI)		Relative effect (95% CI)	№ of partici- pants	Certainty of the evidence	Comments
	Risk with control	Risk with distress tol- erance training		(studies)	(GRADE)	
Distress tolerance training vs matched- intensity smoking cessation treatment:	Study population		RR 0.87 - (0.26 to 2.98)	69 (1 RCT)	⊕⊕⊝⊝ Low ^a	
smoking cessation (≥ 6-month fol- low-up)	14 per 100	12 per 100 (4 to 41)		(21(01))	LOW	
Distress tolerance training vs less in-	Study population		RR 1.63 (0.33 to 8.08)	49 (1 RCT)	⊕⊕⊝⊝ Low ^a	
tensive smoking cessation treatment: smoking cessation (≥ 6-month fol- low-up)	9 per 100	15 per 100 (3 to 73)	- (0.55 10 0.00)			
Mental health and well-being	sive smoking cessati	pared distress tolerance trai fon treatment found no clini affect at 4 weeks post-quit.	0	49 (1 RCT)	⊕⊕⊙⊙ Low ^b	We were unable to meta-analyse this outcome and therefore summarised narratively.

*The risk in the intervention group (and its 95% confidence interval) is based on the assumed risk in the comparison group and the relative effect of the intervention (and its 95% CI).

CI: confidence interval; RCT: randomised controlled trial; RR: risk ratio

GRADE Working Group grades of evidence

~

Copyright © 2022 The Authors. Cochrane Database of Systematic Reviews published by John Wiley & Sons, Ltd. on behalf of The Cochrane Collaboration.

Mindfulness

Moderate certainty: we are moderately confident in the effect estimate: the true effect is likely to be close to the estimate of the effect, but there is a possibility that it is substantially different.

Low certainty: our confidence in the effect estimate is limited: the true effect may be substantially different from the estimate of the effect.

Very low certainty: we have very little confidence in the effect estimate: the true effect is likely to be substantially different from the estimate of effect.

^{*a*}Downgraded by two levels due to imprecision: the overall number of events was very low (< 10) and the confidence interval of the effect estimate incorporates clinically relevant potential benefit and harm of the intervention.

^bDowngraded by two levels due to imprecision: the overall number of participants was very low (< 50).

Summary of findings 4. Yoga compared with control for smoking cessation

Yoga compared with control for smoking cessation

Patient or population: people who smoke

Setting: community (USA)

Intervention: yoga

Comparison: matched-intensity smoking cessation treatment; less intensive smoking cessation treatment

Outcomes	Anticipated absolute effects [*] (95% CI)		Relative effect (95% CI)	№ of partici- pants	Certainty of the evidence	Comments
	Risk with control	Risk with yoga	(,	(studies)	(GRADE)	
Yoga vs matched- intensity smoking	Study population		RR 1.44 - (0.40 to 5.16)	55 (1 RCT)	⊕⊝⊝⊝ Very low ^{a,b}	
cessation treat- ment: smoking ces- sation (≥ 6-month follow-up)	13 per 100	19 per 100 (5 to 67)	(0.10 (0.012))	(2.007)	very tow 2	
Mental health and well-being	One study compared yoga with matched-intensity smoking cessation treatment and found no clinically meaningful difference in depression, anxiety, or general well-being scores be- tween conditions at 8-week follow-up after controlling for baseline scores.		93 (2 RCTs)	⊕⊝⊝⊝ Very low ^{c,d}	We were unable to meta-analyse this outcome and therefore summarised	
_	Another study compared yoga with less intensive smoking cessation treatment and found no clinically meaningful differences in the change in depression or anxiety scores by group up to 6-month follow-up.					narratively.

*The risk in the intervention group (and its 95% confidence interval) is based on the assumed risk in the comparison group and the relative effect of the intervention (and its 95% CI).

Copyright © 2022 The Authors. Cochrane Database of Systematic Reviews published by John Wiley & Sons, Ltd. on behalf of The Cochrane Collaboration.

Cochrane

GRADE Working Group grades of evidence

High certainty: we are very confident that the true effect lies close to that of the estimate of the effect.

Moderate certainty: we are moderately confident in the effect estimate: the true effect is likely to be close to the estimate of the effect, but there is a possibility that it is substantially different.

Low certainty: our confidence in the effect estimate is limited: the true effect may be substantially different from the estimate of the effect.

Very low certainty: we have very little confidence in the effect estimate: the true effect is likely to be substantially different from the estimate of effect.

^{*a*}Downgraded by two levels due to risk of bias: we judged the sole study to be at high risk of bias.

^bDowngraded by two levels due to imprecision: the overall number of events was very low (< 10) and the confidence interval of the effect estimate incorporates clinically relevant potential benefit and harm of the intervention.

^cDowngraded by two levels due to risk of bias: we judged both studies to be at high risk of bias.

^dDowngraded by two levels due to imprecision: two small studies likely lacked sufficient statistical power to detect clinically meaningful effects

Mindfulness for smoking cessation (Review)
Copyright © 2022 The Authors. Cochrane Database of Systematic Reviews published by John Wiley & Sons, Ltd. on behalf of The Cochrane
Collaboration.



BACKGROUND

Description of the condition

Smoking remains a leading cause of preventable death and disease worldwide (WHO 2019). Stopping smoking can result in substantial health gains, even later in life. The sooner a smoker quits, the more they reduce their risk of developing smoking-related diseases (Doll 2004). The majority of smokers want to quit and many try to quit each year, but quit rates remain low (WHO 2019).

Description of the intervention

In recent decades, mindfulness has increasingly been recognised as an influence on mood and behaviour (Baer 2003; Keng 2011). It has been adopted as an approach for increasing awareness and responding skilfully to mental processes that contribute to emotional distress and maladaptive behaviour (Baer 2003). In current research contexts, mindfulness is typically defined as the psychological process of bringing non-judgmental attention to experiences occurring in the present moment (Kabat-Zinn 2013). There are various definitions of mindfulness used in psychological literature. While no consensus has been reached on how to define mindfulness, a two-component model proposed by Bishop 2004 is often used in research. This operationalises mindfulness as: (i) maintaining attention on the immediate experience, and (ii) maintaining an attitude of openness, curiosity, and acceptance toward this experience, regardless of its valence or desirability.

Mindfulness approaches are not relaxation or mood management techniques, but rather a form of cognitive training to reduce susceptibility to reactive states of mind that might otherwise induce stress or perpetuate psychopathology (Baer 2003). The practice of mindfulness involves focusing attention on the immediate experience of cognitions, emotions, perceptions, and physical sensations and observing them as they arise and pass away. Mindfulness is nondeliberative: it simply involves paying sustained attention to thoughts and feelings without thinking about or evaluating them. A key tenet of mindfulness is that, by noticing thoughts and feelings in a curious and accepting manner, people develop greater tolerance of these phenomena and are able to recognise that they are transient, so they are less likely to respond impulsively to them (Heppner 2015).

There are a range of different treatments based on the principles of mindfulness. Mindfulness-based stress reduction (MBSR; Kabat-Zinn 2013) and mindfulness-based cognitive therapy (MBCT; Segal 2002) use meditation as the primary method of teaching mindfulness. MBSR was developed to treat chronic stress and pain-related disorders. It uses three techniques: firstly, sitting meditation, which involves mindful attention on the breath and a state of noncritical awareness of cognitions, feelings, and sensations; secondly, Hatha yoga practice, which involves breathing exercises, simple stretches, and postures; and thirdly, body scan, which involves a gradual sweeping of attention through the entire body from feet to head, while employing nonjudgmental awareness of feelings and sensation in each targeted body region (Kabat-Zinn 2013). MBCT was developed to prevent relapse in depressive disorders. It integrates aspects of cognitive behavioral therapy (CBT) for depression into the MBSR programme (Segal 2002).

Other treatments that incorporate mindfulness include acceptance and commitment therapy (ACT; Hayes 2016), distress tolerance training, dialectical behaviour therapy (DBT; Linehan 2018), and certain types of yoga (Salmon 2009). ACT focuses on increasing people's willingness to experience physical cravings, emotions, and thoughts, and allowing these to come and go while making committed behaviour changes that are guided by their own values (Hayes 2016). Distress tolerance training combines elements drawn from ACT with exposure-based treatment, allowing ACT skills to be practised within treatment sessions in response to internal triggers (Brown 2008). DBT also has a strong emphasis on acceptance, incorporating strategies to help the patient accept themselves, their current capabilities, and behavioural functioning (Linehan 2018). Yoga is a key component of MBSR (Kabat-Zinn 2013), and provides an opportunity to practise mindfulness through movement. Forms of yoga that incorporate breathing exercises and directed meditative focus work to still the mind and focus attention (Bock 2012).

How the intervention might work

Mindfulness-based interventions may aid smoking cessation by teaching individuals to pay attention to, and work mindfully with, negative affective states, cravings, and other symptoms of nicotine withdrawal as they arise, rather than habitually reacting to these unpleasant states by smoking. Proposed mechanisms of action include attention regulation, body awareness, emotion regulation, and change in self-perspective (Hölzel 2011).

Withdrawal following smoking cessation is acutely associated with heightened levels of stress and negative affect (Shiffman 2004; West 2017). Once withdrawal symptoms have abated, cessation is generally associated with improved mental health (Taylor 2014; Taylor 2021), but early stage acute stress, negative affect, and depression are predictive of relapse (Correa-Fernández 2012; Glassman 1990; Shiffman 2004; Shiffman 2005). Therefore, interventions that work to reduce these adverse emotional consequences of stopping smoking may enhance quit rates and ultimately prevent relapse. Mindfulness-based interventions have shown some efficacy in the treatment of psychiatric disorders relating to or involving these negative affective states (Goyal 2014; Marchand 2013).

Further, by teaching smokers to focus their attention on what is happening in the moment, mindfulness-based interventions bring habitual behaviours into consciousness. This enables people to understand the associative learning process, and focus on affect and craving as central components of positive and negative reinforcement loops (Brewer 2010). By emphasising the transience of affective states and teaching smokers to 'sit with' negative affect and craving, mindfulness interventions target and modify learned responses to smoking cues. This may help smokers to quit and may reduce cigarette consumption among those who do not stop smoking completely.

Thus, it has been suggested that mindfulness-based treatments "may have the relative advantage of teaching a single technique that may lead to the dampening and eventual dismantling of the complex interrelated associative processes of smoking rather than just removing stimuli that might propagate them" (Brewer 2011).

Copyright © 2022 The Authors. Cochrane Database of Systematic Reviews published by John Wiley & Sons, Ltd. on behalf of The Cochrane Collaboration.

Why it is important to do this review

If found to be effective, mindfulness-based interventions could add an innovative intervention option to the range of treatments for smoking cessation. A systematic review, including literature to 2016, did not find evidence of a significant impact of mindfulness meditation interventions on abstinence relative to comparator groups (Maglione 2017). However, the evidence identified was of low certainty due to the high levels of heterogeneity and imprecision detected through meta-analysis. Therefore, there is a need to update this review to include new evidence, in an effort to increase the certainty of the resulting conclusions. In addition, expanding the search to include other interventions that incorporate mindfulness approaches but do not specifically include an element of meditation (e.g. ACT) can add to our understanding of the potential effectiveness of mindfulness for smoking cessation.

The purpose of the present review is to assess the effect of interventions that incorporate mindfulness approaches for smoking cessation, using the robust methodology of Cochrane and the Cochrane Tobacco Addiction Group. This review also represents part of a separate project to evaluate similarities and differences between the standard methodological processes of the Cochrane Tobacco Addiction Group and a novel, machine-learning approach developed by the Human Behaviour Change Project (Michie 2013).

OBJECTIVES

To assess the efficacy of mindfulness-based interventions for smoking cessation among people who smoke, and whether these interventions have an effect on mental health outcomes.

METHODS

Criteria for considering studies for this review

Types of studies

Randomised controlled trials (RCTs) and cluster-RCTs that measured smoking cessation at least six months from baseline were eligible for this review. We included studies reported as full text, those published as abstract only, and unpublished data, where available. There were no language or date restrictions.

Types of participants

We included current tobacco smokers of any age who were willing to enrol in a smoking cessation study. We excluded studies that only recruited pregnant women, as their particular needs and circumstances warrant their treatment as a separate population, and these are covered in a separate Cochrane Review (Chamberlain 2017).

Types of interventions

We included interventions targeted at tobacco smoking cessation that were either labelled as mindfulness, or involved a mindfulnessbased approach that could be isolated to investigate effectiveness. There were no restrictions on the minimum duration of the intervention. Where a potentially relevant study intervention was not specifically described as being mindfulness-based, we discussed as a team (of EN, JLB, NL, SJ) whether it was eligible for inclusion. We intentionally adopted an inclusive approach, including interventions that incorporated mindfulness (e.g. ACT

Mindfulness for smoking cessation (Review)

or yoga) in addition to those specifically focused on mindfulness meditation (e.g. MBSR or MBCT) to capture the broadest evidence.

Eligible studies had to include at least one of the following comparison (control) interventions:

- no smoking cessation treatment;
- another smoking cessation intervention, of any length or intensity (including usual care);
- another type of mindfulness intervention (e.g. mindfulness of a lower intensity).

Types of outcome measures

Primary outcomes

Smoking abstinence at longest follow-up

To be eligible for inclusion, studies must have measured abstinence at least six months from the start of the intervention. Following the Cochrane Tobacco Addiction Group's standard methods, we excluded studies that only measured abstinence at less than sixmonths' follow-up.

In studies with more than one measure of abstinence, we preferred the measure with the strictest criteria, in line with the Russell Standard (West 2005). We used prolonged or continuous abstinence in preference to point prevalence abstinence, and preferred biochemically validated abstinence (e.g. using exhaled carbon monoxide or cotinine measures) over self-report. We favoured biochemically validated point prevalence abstinence over selfreported continuous or prolonged abstinence.

Mental health and well-being

This could provide us with information on potential benefits or harms of the mindfulness-based interventions. Even if comparisons of mindfulness-based interventions with other smoking cessation interventions do not find a benefit of mindfulness for smoking cessation, improved mental well-being could be a reason for choosing this treatment over another. We assessed validated measures of the following relevant constructs:

- depression;
- anxiety;
- quality of life;
- positive affect;
- negative affect;
- stress.

We extracted data on these mental health and well-being outcomes, measured at the longest follow-up at which abstinence was reported, or as close to this as possible.

Search methods for identification of studies

Electronic searches

We searched the following databases for studies that referred to mindfulness techniques in the title or abstract, or as keywords:

- Cochrane Tobacco Addiction Group Specialised Register via the Cochrane Register of Studies (CRS-Web)
- Cochrane Central Register of Controlled Trials (CENTRAL; 2021, issue 3) via CRS-Web



- MEDLINE Ovid (1946 to 15 April 2021)
- Embase Ovid (1974 to 15 April 2021)
- PsycINFO Ovid (1806 to 15 April 2021)

We searched all databases from inception through to 15 April 2021. At the time of the search, the Register included the results of searches of MEDLINE (via OVID) to update 20210407; Embase (via OVID) to week 202114; PsycINFO (via OVID) to update 20210329. See the Tobacco Addiction Group website for details of the search strategies for these databases. Search strategies are shown in Appendix 1.

By searching CENTRAL and the Cochrane Tobacco Addiction Group's register, we were able to identify any ongoing studies registered in the World Health Organization's portal (www.who.int/ trialsearch) or ClinicalTrials.gov in the USA, and studies reported in Annual Meeting abstracts for the Society for Research on Nicotine and Tobacco (SRNT). We listed in the Characteristics of ongoing studies table any studies that may be candidates for inclusion (i.e. RCTs of smoking cessation interventions using mindfulness-based approaches with a minimum follow-up of six months), but for which results are not yet available.

Searching other resources

We checked reference lists of eligible published papers to identify any other relevant papers that may not have been identified by our search, and consulted experts in the field to identify any relevant forthcoming or unpublished research. We contacted the authors of ongoing studies where necessary.

Alongside these manual search strategies, we employed an automated search strategy developed as part of the Human Behaviour Change Project (Michie 2017), using Microsoft Academic. The Human Behaviour Change Project aims to improve upon the human ability to synthesise, interpret and deliver evidence on behaviour change interventions, using Natural Language Processing and Machine Learning technologies to automate the extraction, synthesis, and interpretation of findings from behaviour change intervention evaluation reports. We added any additional studies identified through this method to those found via the manual search, so that we included all relevant evidence. An evaluation comparing these manual and automated methods of study identification will be reported in a separate paper.

Data collection and analysis

Selection of studies

Two review authors (of EN, JLB, NL, SJ), independently checked the titles and abstracts of retrieved studies for relevance, and acquired full study reports of those that may be candidates for inclusion. The review authors resolved any disagreements by mutual consent, or by recourse to a third review author. Two review authors (of EN, JLB, NL, SJ) then independently assessed the full texts for eligibility, resolving any disagreements through discussion and with involvement of a third review author when necessary. We classified as 'exclude' any studies for which we obtained full reports, but that did not meet the inclusion criteria.

Data extraction and management

Two review authors (of EH, EN, JLB, NL, SJ) independently extracted study data and compared their findings. We resolved any

disagreements through discussion, involving a third review author where necessary. Where available, we recorded the following information in the Characteristics of included studies table.

- Methods: study design, study name (if applicable), study dates, country, number of study centres, study setting, study recruitment procedure
- Participants: number (intervention/control), definition of smoker used, specific demographic characteristics (e.g. mean age, age range, gender, ethnicity, socioeconomic status (SES)), mean cigarettes per day, mean Fagerstrom Test for Nicotine Dependence (FTND), relevant inclusion and exclusion criteria
- Interventions: description of intervention(s) (details of behavioural support and any pharmacological treatment provided), description of control (details of behavioural support and any pharmacological treatment provided), what comparisons will be constructed between which groups
- Outcomes: relevant primary and secondary outcomes measured, time points reported, biochemical validation, definitions of abstinence, mental health measures used, proportion of participants with follow-up data
- Details of any within-study analyses of moderators of interest: population type; baseline motivation to quit; baseline mental health
- Notes: funding for study, and conflicts of interest statements of study authors (extracted verbatim)

Alongside this data extraction of entities that are typically captured in smoking cessation Cochrane Reviews, we also performed data extraction using entities of the Behaviour Change Intervention Ontology, which is being developed as part of the Human Behaviour Change Project (Michie 2017). The ontology consists of granular entities to specify all aspects of behaviour change interventions, such as:

- an intervention's context (including 'setting' (Norris 2020) and 'population');
- content (including 'behaviour change techniques'; (Michie 2013)); and
- delivery (including 'mode of delivery': how an intervention is provided to participants (Marques 2021); 'source': who delivers interventions (Norris 2021); and 'schedule': how often an intervention is delivered (Michie 2017)).

An evaluation to compare these methods of data extraction will be reported in a separate paper.

Assessment of risk of bias in included studies

Two review authors (of JLB, NL, SJ) independently assessed the risk of bias for each included study. We used RoB 1, following the guidance as set out in the *Cochrane Handbook for Systematic Reviews of Interventions* (Higgins 2011).

We assessed the following domains (Higgins 2011):

- sequence generation;
- allocation concealment,
- blinding of outcome assessment;
- incomplete outcome data;
- selective reporting; and

Mindfulness for smoking cessation (Review)

Copyright © 2022 The Authors. Cochrane Database of Systematic Reviews published by John Wiley & Sons, Ltd. on behalf of The Cochrane Collaboration.



• other sources of bias.

As we were investigating a primarily behavioural intervention, we did not assess the blinding of participants and providers, as it is impossible to blind people to behavioural interventions. This is in accordance with specific guidance from the Cochrane Tobacco Addiction Group.

Each review author recorded information in study reports relevant to each domain and then assessed each domain as either at low, high, or unclear risk of bias. We resolved disagreements by discussion with a third review author. We considered studies to be at high overall risk of bias where we judged at least one domain to be at high risk; at low overall risk of bias where all domains were judged to be at low risk; and at unclear overall risk of bias in all other cases.

Measures of treatment effect

We compared quit rates between intervention and comparator groups for each study. We calculated quit rates on an intentionto-treat basis, including all participants originally randomised to a study arm, treating participants lost to follow-up as relapsed. We calculated a risk ratio (RR) and 95% confidence interval (CI) for each study. We calculated the RR for each study as: (number of participants who reported smoking abstinence in the intervention group/number of participants randomised to the intervention group/(number of participants who reported smoking abstinence in the control (comparator) group/number of participants randomised to the control (comparator) group).

Due to high levels of variance between studies in interventions and comparators, and in the measurement of mental health and well-being outcomes, we narratively reported relevant measures of mental health and well-being.

Unit of analysis issues

The one included cluster-RCT did not present an analysis adjusting for the clustering effect or report an intracluster correlation coefficient (ICC). Therefore, we used unadjusted data for the primary analysis and performed a sensitivity analysis where we estimated the ICC (0.03), based on the ICC reported in other smoking cessation studies (Fanshawe 2017), and adjusted the analysis on this basis.

In the case of studies with multiple intervention arms, we analysed individual arms separately.

Dealing with missing data

For smoking abstinence, we assumed participants lost to follow-up to be smoking, as is standard in the field (West 2005). However, we conducted a sensitivity analysis, excluding numbers lost to follow-up from the denominator.

Assessment of heterogeneity

In order to assess whether it was appropriate to pool studies and conduct meta-analyses, we assessed the characteristics of included studies to identify any clinical or methodological variance between studies. If we deemed the studies to be homogeneous enough to be combined meaningfully and we could conduct meta-analyses, we assessed statistical heterogeneity using the I² statistic (Higgins 2003). We considered an I² statistic over 50% to indicate moderate

to substantial heterogeneity (Deeks 2021). Where the I² statistic was 80% or more, the direction of individual study effects differed, and heterogeneity was not fully explained by subgroup and sensitivity analyses, we do not report a pooled estimate because it could be misleading. We conducted the subgroup and sensitivity analyses described below to investigate any potential causes of observed heterogeneity.

Assessment of reporting biases

It was not appropriate to assess reporting bias using funnel plots as none of our analyses pooled 10 or more studies.

Data synthesis

We provided a narrative summary of the included studies and, where appropriate, conducted meta-analyses.

The primary outcome of abstinence provides dichotomous data, therefore, as per the Cochrane Tobacco Addiction Group's standard methods, we combined RRs from individual studies using randomeffects, Mantel-Haenszel methods, to calculate pooled overall RRs with 95% Cls.

Meaures of our mental health and well-being outcome typically provided continuous data. Data were too heterogeneous to carry out meta-analyses, so we tabulated the existing information and summarised narratively.

We also narratively reported the results of any within-study analyses that have investigated the following moderators of effectiveness at at least six months' follow-up:

- population type;
- baseline motivation to quit;
- baseline mental health.

Subgroup analysis and investigation of heterogeneity

We carried out subgroup analyses, categorising studies by the type/ intensity of control treatment received and mode of intervention delivery. We compared pooled summary statistics across groups and ran statistical tests for subgroup differences.

Sensitivity analysis

For smoking abstinence, we tested the impact of excluding studies deemed to be at overall high risk of bias and compared abstinence rates calculated assuming 'missing equals smoking' with abstinence rates calculated through complete-case analysis. We also carried out the sensitivity analysis reported above, using an assumed ICC to adjust for potential clustering effects in a cluster-RCT.

Summary of findings and assessment of the certainty of the evidence

Following standard Cochrane methodology (Schünemann 2021), we created summary of findings tables for smoking abstinence, and mental health and well-being outcomes, detailing different intervention types in separate tables (mindfulness training; ACT; distress tolerance training; yoga). Also following standard Cochrane methodology (Schünemann 2021), we used the five GRADE considerations (risk of bias, inconsistency, imprecision, indirectness, and publication bias) to assess the certainty of the body of evidence for each outcome, within each comparison, and

Mindfulness for smoking cessation (Review)



to draw conclusions about the certainty of evidence within the text of the review.

RESULTS

Description of studies

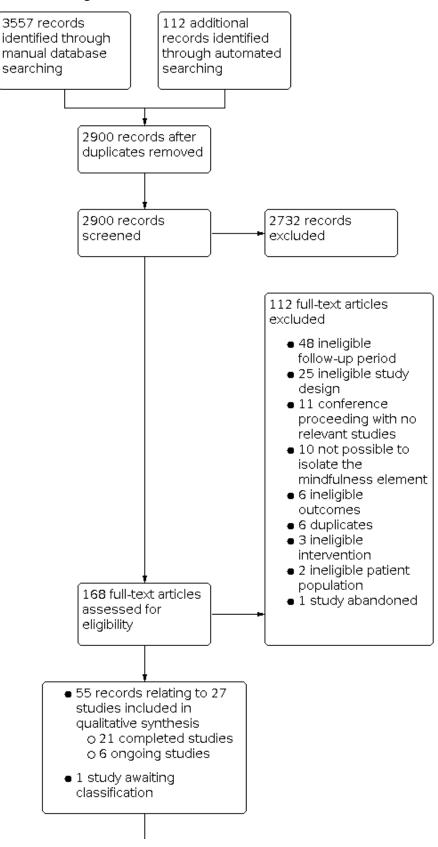
Results of the search

Our bibliographic database searches and automated search process identified 2900 non-duplicate records (Figure 1). We

screened all records and retrieved the full-text papers of 166 potentially relevant articles. After screening and checking the full texts, we identified 57 reports relating to 27 studies. Of these, 21 were completed studies (see Characteristics of included studies table) and six were ongoing studies (see Characteristics of ongoing studies table). We were unable to classify one study because the follow-up period was unclear (see Characteristics of studies awaiting classification table).



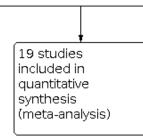
Figure 1. Figure 1: PRISMA flow diagram



Mindfulness for smoking cessation (Review)



Figure 1. (Continued)



Included studies

In total, we included 21 completed studies (Bloom 2020; Bock 2012; Bock 2019; Bricker 2014a; Bricker 2018; Bricker 2020; Brown 2013; Davis 2014a; Davis 2014b; de Souza 2020; Garrison 2020; Gaskins 2015; Gifford 2003; Mak 2020; McClure 2020; O'Connor 2020; Pbert 2020; Savvides 2014; Singh 2014; Vidrine 2016; Weng 2021). Key features of the included studies are summarised below.

Context and participants

Studies were conducted in the USA (15 studies), Hong Kong (2 studies), Brazil (1 study), Ireland (1 study), and Cyprus (1 study). One study (Singh 2014) did not report its location. Participants were recruited from the community (12 studies), online (3 studies), from healthcare centres (2 studies), high schools and universities (2 studies), tobacco treatment services (1 study), and workplaces (1 study). One study was a cluster-RCT (Pbert 2020), which randomised high schools to different conditions. All other studies were randomised at the individual level.

The total number of participants across studies was 8186. The median sample size was 146 but ranged from 38 to 2637 participants. Two studies deliberately targeted young adults (Pbert 2020; Savvides 2014), two studies low SES smokers (Davis 2014a; Davis 2014b), one study uninsured smokers (Bricker 2014a), one study smokers with a history of early lapse (never able to remain abstinent for more than 72 hours; Brown 2013), and one study adults with mild intellectual disability (Singh 2014). Most studies had similar proportions of men and women or slightly more women than men. The exceptions were Bloom 2020, Bock 2012 and Weng 2021, which targeted only women; Gaskins 2015, which targeted only men; Singh 2014, which recruited 82% men with mild intellectual disability; and Mak 2020, which was conducted in Hong Kong where smoking prevalence among women is low and recruited 71% men.

Studies typically recruited people who smoked at least five cigarettes a day. Although some studies included lighter smokers as well, the average number smoked was over 15 a day in most studies, ranging from five a day in Pbert 2020's sample of high school students to 22 a day in Brown 2013's community sample.

Intervention programmes

Mindfulness training

Eight studies used mindfulness training (which, for the purpose of this review, we define as specific training in mindfulness and mindfulness-based meditation techniques).

Five studies tested the effectiveness of mindfulness training delivered face-to-face. Davis 2014b compared seven weeks of

group mindfulness training and meditation practice with an alternative, intensity-matched, behavioural support programme. Similarly, Vidrine 2016 compared mindfulness-based addiction treatment (8 x 2-hour sessions) with an intensity-matched CBT programme. In the latter study, there was also a second, less intensive comparator arm, in which participants received briefer support intended to represent the intervention a smoker might typically receive if they asked a healthcare provider for help (4 x 5- to 10-minute sessions). All participants received selfhelp materials. The other three studies compared mindfulness training with less intensive comparators. Davis 2014a compared an eight-week mindfulness and meditation training programme with quitline support. Singh 2014 compared mindfulness and meditation training for adults with mild intellectual disability with treatment as usual, which varied between participants and encompassed a range of treatments such as behaviour therapies, nicotine replacement therapy (NRT), and other medications. Weng 2021 provided women in workplaces with self-help materials and compared the effectiveness of additional mindfulness and meditation training (2 x 2-hour sessions), with brief advice to follow the advice of the self-help materials. Provision of pharmacotherapy varied between studies: three studies (Davis 2014a; Davis 2014b; Vidrine 2016), provided participants in both arms with a course of nicotine patches, one study provided no pharmacotherapy (Weng 2021), and one study (Singh 2014), did not specifically provide pharmacotherapy to participants in either arm, although for some comparator arm participants it was part of their usual treatment.

Two studies tested the effectiveness of mindfulness training delivered via smartphone apps. Garrison 2020 was conducted online. It compared a mobile mindfulness training app plus experience sampling (which asked participants to check in 6 times a day for 22 days) with experience sampling only. Pbert 2020 was a cluster-RCT conducted in high schools. It tested the effectiveness of a mindfulness smartphone app designed for teens against two comparators: firstly, an alternative (non-mindfulness) smoking cessation app designed for teens and secondly, self-help materials. Participants in each of the three arms met with the school nurse weekly for four weeks. No pharmacotherapy was provided in either study.

de Souza 2020 was the only study to focus on mindfulness for relapse prevention. All participants received CBT over two phases: a smoking cessation phase (weekly sessions over 4 weeks) and a maintenance phase (6 sessions between weeks 6 and 48). The intervention arm also received eight mindfulness-based relapse prevention sessions during the maintenance phase. Participants were offered the choice of NRT or bupropion.

Mindfulness for smoking cessation (Review)

Copyright © 2022 The Authors. Cochrane Database of Systematic Reviews published by John Wiley & Sons, Ltd. on behalf of The Cochrane Collaboration.



Behaviour-change techniques (BCTs) varied across studies. The most commonly used techniques included body changes (7 studies), problem solving (4 studies), self-monitoring of behaviour (4 studies), pharmacological support (4 studies), and goal setting (3 studies), with no clear patterning in the number or type of BCTs used across mode of delivery.

Acceptance and commitment therapy (ACT)

Eight studies used ACT.

Three studies tested the effectiveness of ACT delivered exclusively face-to-face. McClure 2020 compared a five-week, group ACT programme with a five-week, group CBT programme. The two arms were matched for the number and duration of sessions. Participants in both arms were provided with eight weeks of nicotine patches. Gifford 2003 compared a seven-week programme of individual and group ACT sessions (with no pharmacotherapy) with a lower-intensity comparator group that received a sevenweek course of nicotine patches. O'Connor 2020 compared six weeks of face-to-face, group ACT sessions with six weeks of faceto-face, group behavioural support, matched in intensity to the six-week, face-to-face ACT programme. No pharmacotherapy was provided.

One study tested the effectiveness of ACT delivered through a combination of face-to-face sessions and a smartphone app. In addition to the face-to-face-only intervention arm, O'Connor 2020 included a second intervention arm in which ACT was delivered via two modalities: the six-week, face-to-face ACT programme and an ACT-based smartphone app. This combined ACT intervention was compared with a less intensive ACT arm (i.e. 6 weeks of face-to-face ACT without the app).

One study tested the effectiveness of ACT delivered exclusively via smartphone app. Bricker 2020 compared an ACT smartphone app with a smoking cessation app based on national clinical practice guidelines. No pharmacotherapy was provided.

One study tested the effectiveness of ACT delivered through a combination of face-to-face sessions and telephone calls. Mak 2020 compared ACT delivered in one face-to-face session and two follow-up telephone calls with brief advice (5 minutes). Participants in both arms were also provided with self-help materials. No pharmacotherapy was provided.

One study tested the effectiveness of ACT delivered exclusively via telephone. Bricker 2014a compared an ACT programme delivered over five telephone calls with standard quitline CBT. The arms were matched for the number and duration of telephone calls. Participants were provided with two weeks of nicotine patches or gum.

Two studies tested the effectiveness of ACT delivered via websites. Bricker 2018 compared an online ACT programme with a national standard online quit programme, with both arms receiving daily messages prompting them to log in. Savvides 2014 compared an avatar-led, internet-based ACT programme with a waitlist control. Neither study provided participants with pharmacotherapy.

BCTs varied across studies. The most commonly used techniques included problem solving (6 studies), body changes (5 studies), goal setting (4 studies), and action planning (4 studies), with no clear

patterning in the number or type of BCTs used across mode of delivery.

Distress tolerance training

Two studies used distress tolerance training. Distress tolerance training interventions combined elements drawn from ACT with exposure-based treatment. Exposure included periods of scheduled abstinence prior to sessions and exposure to cues within sessions, allowing ACT skills to be practised within the sessions in response to internal triggers.

Bloom 2020 targeted women who were concerned about postcessation weight gain. The intervention was nine weeks of CBT plus distress tolerance training - a face-to-face and telephone programme that targeted the fear of anticipated post-cessation weight gain and facilitated initiation of abstinence, and appetite awareness and mindful eating skills to reduce post-cessation emotional eating. The comparator was nine weeks of CBT plus smoking health education, which mentioned diet and exercise as strategies for health promotion but did not specifically recommend changing diet or increasing physical activity to prevent postcessation weight gain.

Brown 2013 targeted smokers who had previously tried to quit but had never been able to remain abstinent for more than 72 hours. The intervention was eight weeks of face-to-face distress tolerance treatment and the comparator was six weeks of standard treatment.

Both studies also provided NRT (8 weeks of nicotine patches) to all participants in the intervention and comparator arms.

BCTs varied across studies: while both used pharmacological support, Brown 2013 used reduce prompts/cues and Bloom 2020 used problem solving, self-monitoring of behaviour, social support, information about health consequences, and anticipated regret.

Yoga

Three studies used yoga involving a mindfulness-based approach.

Two studies used Vinyasa yoga (Bock 2012; Gaskins 2015), and one used lyengar yoga (Bock 2019). In each study, participants in the intervention arm were provided with eight CBT classes and 16 yoga classes over eight weeks. Participants in the comparator arm received CBT and wellness classes over eight weeks. In Bock 2012 and Bock 2019, the comparator was matched to the intervention in terms of the number and duration of wellness classes (16 x 1-hour classes). However, in Gaskins 2015 the comparator was less intensive than the intervention: the intervention arm received 16 yoga classes over the eight weeks, each lasting 60 to 90 minutes, while the comparator arm received eight brief wellness discussions following the CBT sessions.

None of the studies provided participants with pharmacotherapy, but two studies (Bock 2012; Bock 2019), noted that participants were permitted to use NRT or other medications alongside the programme if they wanted to.

BCTs were similar across studies: all three studies used goal setting, problem solving, and social support. Bock 2012 and Gaskins 2015 also used self-monitoring of behaviour and body changes, and Gaskins 2015 also used reduce negative emotions.

Mindfulness for smoking cessation (Review)

Copyright © 2022 The Authors. Cochrane Database of Systematic Reviews published by John Wiley & Sons, Ltd. on behalf of The Cochrane Collaboration.



Outcomes

Smoking abstinence

The included studies provided a range of smoking abstinence outcome measures. Two studies reported the strictest outcome as biochemically verified continuous abstinence (Bock 2019; Davis 2014a), 12 studies defined abstinence as biochemically verified, seven-day point prevalence (Bloom 2020; Bock 2012; Brown 2013; Davis 2014b; Garrison 2020; Gaskins 2015; Gifford 2003; Mak 2020; O'Connor 2020; Pbert 2020; Vidrine 2016; Weng 2021), one study as biochemically verified, 30-day point prevalence (McClure 2020), and one study as carbon monoxide less than 10 parts per million (de Souza 2020).

Four additional studies reported self-reported continuous abstinence (Bricker 2020), self-reported seven-day point prevalence (Singh 2014), or self-reported 30-day point prevalence (Bricker 2014a; Bricker 2018), without biochemical verification.

Most studies had a maximum follow-up duration of six months, but six studies collected their final follow-up data at 12 months (Bricker 2018; Bricker 2020; Gifford 2003; Mak 2020; McClure 2020; Singh 2014). Savvides 2014 reported collecting data on seven-day and 30day point prevalence abstinence at six and 12 months but at the time this report was published data collection was ongoing and the only smoking abstinence outcomes reported are from immediately post-treatment; we have not been able to find long-term outcome data reported elsewhere.

Mental health

Ten of the included studies reported collecting data on mental health and well-being (Bloom 2020; Bock 2012; Brown 2013; Davis

2014a; Davis 2014b; de Souza 2020; Gaskins 2015; Gifford 2003; O'Connor 2020; Vidrine 2016), of which nine analysed and reported on changes in these outcomes. Mental health outcomes included depression, anxiety, perceived stress, and negative and positive affect. The constructs assessed, measures used, and follow-up durations varied across studies.

Excluded studies

Figure 1 shows the most common reasons for exclusion of studies during full-text screening, which included: a follow-up period of less than six months; ineligible study design (not an RCT); conference proceedings with no relevant studies; and an intervention where it was not possible to isolate the effects of the mindfulness element.

In the Characteristics of excluded studies table, we list exclusion reasons for 47 studies. This list is not comprehensive, only containing studies that a reader might plausibly expect to be included.

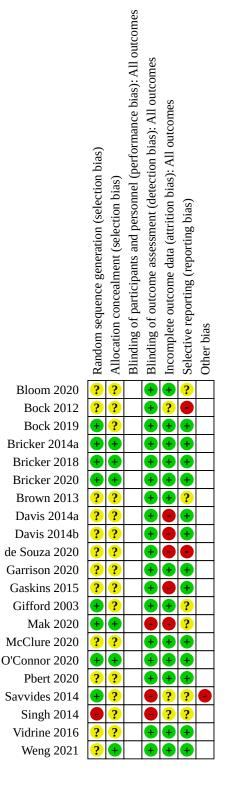
Risk of bias in included studies

Overall, we judged four of the 21 completed studies to be at low risk of bias, nine studies to be at unclear risk, and the remaining eight studies at high risk of bias.

Details of risk of bias judgments for each domain of each included study can be found in the Characteristics of included studies table. Figure 2 illustrates judgments for each included study.



Figure 2. Figure 2: risk of bias summary



Mindfulness for smoking cessation (Review)



Allocation

Random sequence generation

We judged one study (Singh 2014), to be at high risk of selection bias for sequence generation, because randomisation was via alternate placement in the experimental and control groups. We judged eight studies at low risk of bias (Bock 2019; Bricker 2014a; Bricker 2018; Bricker 2020; Gifford 2003; Mak 2020; O'Connor 2020; Savvides 2014). The risk of bias for the remaining studies was unclear.

Allocation concealment

We judged six studies (Bricker 2014a; Bricker 2018; Bricker 2020; Mak 2020; O'Connor 2020; Weng 2021), to be at low risk of selection bias for allocation concealment, and the remainder to be at unclear risk as there was insufficient information with which to judge.

Blinding

Blinding of participants and personnel (performance bias)

As we were investigating a primarily behavioural intervention, we did not assess the blinding of participants and providers, as it is impossible to blind people to behavioural interventions. This is in accordance with specific guidance from the Cochrane Tobacco Addiction Group.

Blinding of outcome assessment (detection bias)

We rated three studies (Mak 2020; Savvides 2014; Singh 2014), at high risk for detection bias. These studies did not use blinding, they provided different levels of support, and outcomes were selfreported. This meant we thought there was a high risk of bias being introduced. We judged the remaining studies to be at low risk for detection bias.

Incomplete outcome data

We judged most studies (13 out of 21) to be at low risk of attrition bias. We rated four studies with substantial (> 50%) loss to followup and one study with more than a 20% difference in follow-up rates between arms at high risk of attrition bias (Davis 2014a; Davis 2014b; de Souza 2020; Gaskins 2015; Mak 2020). The remaining three studies (Bock 2012; Savvides 2014; Singh 2014), did not provide sufficient data on which to judge, and hence we judged them to be at unclear risk.

Selective reporting

Of the 21 studies, we considered 13 to be at low risk of reporting bias, as they reported all prespecified or expected outcomes. We rated two studies (Bock 2012; de Souza 2020), at high risk, as they did not present data as specified in the original protocols. We judged the rest (Bloom 2020; Brown 2013; Gifford 2003; Mak 2020; Sawides 2014; Singh 2014), to be at unclear risk, as we were unable to identify a protocol.

Other potential sources of bias

We judged one study (Savvides 2014), to be at high risk of other bias because it used a waitlist control. This design risks participants in the control arm delaying quitting, knowing that they would be receiving an intervention at a later date. This has the potential to inflate the reported effect of the intervention. We did not find any other studies to be at risk of other bias.

Effects of interventions

See: Summary of findings 1 Mindfulness training compared with control for smoking cessation; Summary of findings 2 Acceptance and commitment therapy (ACT) compared with control for smoking cessation; Summary of findings 3 Distress tolerance training compared with control for smoking cessation; Summary of findings 4 Yoga compared with control for smoking cessation

Mindfulness training

Smoking abstinence

Three studies compared an intervention involving mindfulness training with an alternative smoking cessation treatment that was matched for intensity (Davis 2014b; Pbert 2020; Vidrine 2016). Pooled data showed no evidence of a benefit of mindfulness training, with a point estimate very close to the null (RR 0.99, 95% CI 0.67 to 1.46; I² = 0%; 542 participants; low-certainty evidence; Analysis 1.1). We judged Davis 2014b at high risk of bias, while the other two studies were at unclear risk. Removing the study at high risk of bias did not substantially change the interpretation of the results (RR 0.82, 95% CI 0.51 to 1.33; $I^2 = 0\%$; 2 studies, 407 participants; Analysis 5.1), nor did using completecase analysis (RR 1.05, 95% CI 0.69 to 1.59; I² = 25%; 3 studies, 356 participants; Analysis 6.1). In each of these sensitivity analyses, there was only a minimal impact on the point estimate, with CIs still spanning both benefit (i.e. higher quit rates) and harm (i.e. lower quit rates). A subgroup analysis separating studies by mode of delivery showed no evidence of moderating the effect of mindfulness training interventions in comparison with alternative, matched-intensity smoking cessation treatment ($I^2 = 0\%$). Pbert 2020 was a cluster-RCT, so we conducted another sensitivity analysis adjusting for any potential clustering effect (assuming an ICC of 0.03); this did not substantially change the overall pooled result (RR 1.01, 95% CI 0.68 to 1.50; I² = 0%; Analysis 7.1).

Five studies compared an intervention involving mindfulness training with a less intensive smoking cessation treatment (Davis 2014a; Pbert 2020; Singh 2014; Vidrine 2016; Weng 2021). Pooled data showed no evidence of a benefit of mindfulness training, with the CI spanning both benefit and harm of mindfulness training interventions in comparison with less intensive smoking cessation treatments (RR 1.19, 95% CI 0.65 to 2.19; I² = 60%; 813 participants; very low-certainty evidence; Analysis 1.2). We judged Davis 2014a and Singh 2014 at high risk of bias, while the other three studies were at unclear risk. Removing the studies at high risk of bias changed the direction of the effect estimate (from favouring mindfulness training to favouring the comparator) but the CI still spanned both benefit and harm so this did not substantially change the interpretation of the results (RR 0.81, 95% CI 0.50 to 1.33; $I^2 =$ 5%; 3 studies, 566 participants; Analysis 5.2). Using complete-case analysis produced similar results to the main analysis (RR 1.08, 95%) CI 0.53 to 2.16; I² = 62%; 4 studies, 479 participants; Analysis 6.2). Subgroup analyses showed some evidence of moderation by type of comparator ($I^2 = 68\%$). While there was no evidence of a benefit of mindfulness training versus less intensive behavioural support (RR 1.31, 95% CI 0.75 to 2.30; I² = 60%; 2 studies, 453 participants), brief advice (RR 0.47, 95% CI 0.18 to 1.23; 1 study, 213 participants), or self-help materials (RR 0.75, 95% CI 0.28 to 2.00; 1 study, 96 participants), there was evidence of a benefit of mindfulness training versus mixed treatment (treatment as usual, which varied between participants and encompassed a range of treatments such

Mindfulness for smoking cessation (Review)

Copyright © 2022 The Authors. Cochrane Database of Systematic Reviews published by John Wiley & Sons, Ltd. on behalf of The Cochrane Collaboration.



One study compared an intervention involving mindfulness training with no treatment. Garrison 2020 showed no evidence of a benefit of mindfulness training, with the point estimate favouring no treatment over mindfulness training and the CI spanning both benefit and harm of mindfulness training compared with no treatment (RR 0.81, 95% CI 0.43 to 1.53; 325 participants; low-certainty evidence; Analysis 1.3). We judged this study at unclear risk of bias. Using complete-case analysis did not substantially change the interpretation of the results (RR 0.77, 95% CI 0.41 to 1.43; 247 participants; Analysis 6.3).

One study compared an intervention involving mindfulness-based relapse prevention with no treatment. de Souza 2020's point estimate favoured mindfulness-based relapse prevention over no treatment but there was substantial imprecision, meaning the result could indicate potential harm as well as considerable benefit (RR 1.43, 95% CI 0.56 to 3.67; 86 participants; very low-certainty evidence; Analysis 1.4). We judged this study at high risk of bias. Using complete-case analysis did not substantially change the interpretation of the results (RR 1.23, 95% CI 0.72 to 2.10; 20 participants; Analysis 6.4).

Mental health

Three studies that tested an intervention involving mindfulness training reported on mental health outcomes (Analysis 1.5; very low-certainty evidence). One study showed evidence of a benefit of mindfulness training on mental health. Davis 2014b (135 participants) analysed perceived stress at six months post-quit. They observed a statistically significantly greater reduction in perceived stress between baseline and six months in the intervention arm than the intensity-matched control arm, but this difference was not statistically significant when analysed as intention-to-treat.

Two studies showed no clear evidence of a benefit of mindfulness training on mental health. de Souza 2020 (86 participants) analysed depression, anxiety, negative affect, and positive affect at 4 and 12 weeks. No statistically significant or clinically meaningful difference between conditions was observed for any outcome at either time point. Vidrine 2016 (412 participants) assessed depression, perceived stress, negative affect, and positive affect at six time points between quit date and six months post-quit. They analysed changes between quit date and six months and observed no statistically significant or clinically meaningful difference between conditions for any outcome.

In addition, Davis 2014a (196 participants) assessed negative affect at one month post-baseline, but only reported data for the intervention arm.

Acceptance and commitment therapy (ACT)

Smoking abstinence

Five studies compared an intervention involving ACT with an alternative smoking cessation treatment that was matched for intensity (Bricker 2014a; Bricker 2018; Bricker 2020; McClure 2020; O'Connor 2020). We judged McClure 2020 to be at unclear risk of bias, while the other four studies were at low risk. It was not appropriate to pool data across these five studies because there was a high level of heterogeneity ($I^2 = 82\%$; Analysis 2.1), with variation in the direction of effect between studies, and the result may be misleading. Subgroup analyses showed some evidence of moderation by mode of delivery ($I^2 = 82\%$), although this didn't account for all variation within subgroups. While there was no evidence of a benefit of ACT delivered face-to-face (RR 0.76, 95% CI 0.32 to 1.78; I² = 68%; 2 studies, 550 participants), by telephone (RR 1.35, 95% CI 0.74 to 2.46; 1 study, 121 participants), or via a website (RR 0.91, 95% CI 0.79 to 1.05; 1 study, 2637 participants), there was evidence of a benefit of ACT delivered via smartphone app (RR 1.77, 95% CI 1.32 to 2.37; 1 study, 2415 participants). Using completecase analysis did not substantially change the interpretation of results.

One study compared an intervention involving ACT with NRT. Gifford 2003's point estimate favoured ACT over NRT but there was substantial imprecision, meaning the result could indicate potential harm as well as considerable benefit (RR 1.27, 95% CI 0.53 to 3.02; 102 participants; low-certainty evidence; Analysis 2.2). We judged this study to be at unclear risk of bias. Using complete-case analysis increased the point estimate but did not substantially change the interpretation of the results (RR 1.63, 95% CI 0.71 to 3.72; 71 participants; Analysis 6.6).

One study compared an intervention involving ACT with brief advice. Mak 2020's point estimate favoured ACT over brief advice but there was substantial imprecision, meaning the result could indicate potential harm as well as considerable benefit (RR 1.27, 95% CI 0.59 to 2.75; 144 participants; very low-certainty evidence; Analysis 2.3). We judged this study to be at high risk of bias. Using complete-case analysis reduced the point estimate but did not substantially change the interpretation of the result (RR 1.06, 95% CI 0.54 to 2.11; 66 participants; Analysis 6.7).

One study compared an intervention involving ACT with less intensive ACT. O'Connor 2020 showed no evidence of a benefit of more intensive ACT, with the point estimate indicating no difference between more and less intensive ACT (RR 1.00, 95% CI 0.50 to 2.01; 100 participants; low-certainty evidence; Analysis 2.4). We judged this study to be at low risk of bias. Using complete-case analysis did not substantially change the interpretation of the result (RR 0.94, 95% CI 0.47 to 1.86; 91 participants; Analysis 6.8).

Within-study analyses of moderators of interest

Bricker 2018 tested for moderation of the effectiveness of ACT by baseline mental health (depression or anxiety) and commitment to quitting. Quit rates were not found to differ significantly according to these variables.

Gifford 2003 tested the effectiveness of ACT in a subsample of smokers who were highly dependent. While there was no significant difference between the ACT arm and comparator arm in

Copyright © 2022 The Authors. Cochrane Database of Systematic Reviews published by John Wiley & Sons, Ltd. on behalf of The Cochrane Collaboration.

the full sample, ACT was reported to be associated with better longterm quitting outcomes among nicotine-dependent participants.

Mental health

Two studies that tested an intervention involving ACT reported on mental health outcomes (Analysis 2.5; very low-certainty evidence). Both studies showed no evidence of a benefit of ACT on mental health. Gifford 2003 (102 participants) analysed negative affect between conditions at post-treatment, six months and 12 months and O'Connor 2020 (150 participants) analysed positive mental health at post-treatment and six months. Neither study observed a statistically significant or clinically meaningful difference between conditions at any time point.

Distress tolerance training interventions

Smoking abstinence

One study compared an intervention involving distress tolerance training with an alternative smoking cessation treatment that was matched for intensity. Bloom 2020 showed no evidence of a benefit of distress tolerance training, with the 95% CI spanning both benefit and harm (RR 0.87, 95% CI 0.26 to 2.98; 69 participants; low-certainty evidence; Analysis 3.1). We judged this study to be at unclear risk of bias. Using complete-case analysis did not substantially change interpretation of the result (RR 0.86, 95% CI 0.26 to 2.86; 54 participants; Analysis 6.9).

One study compared a distress tolerance training intervention with a less intensive smoking cessation treatment (Brown 2013). There was substantial imprecision, meaning the result could indicate potential harm as well as considerable benefit (RR 1.63, 95% CI 0.33 to 8.08; 49 participants; low-certainty evidence; Analysis 3.2). We judged this study to be at unclear risk of bias. Using complete-case analysis did not substantially change the interpretation of the result (RR 1.68, 95% CI 0.34 to 8.28; 46 participants; Analysis 6.10).

Mental health

One study that tested an intervention involving distress tolerance training reported on a mental health outcome (Analysis 3.3; low-certainty evidence). Brown 2013 (49 participants) analysed negative affect at four weeks post-quit and observed no statistically significant or clinically meaningful difference between conditions.

In addition, Bloom 2020 (69 participants) planned to assess depression and negative affect at each follow-up (1 month, 3 months, and 6 months post-treatment), but to our knowledge have not reported these data.

Yoga

Smoking abstinence

One study compared an intervention involving yoga with an alternative smoking cessation treatment that was matched for intensity. Bock 2012's point estimate favoured yoga over alternative smoking cessation treatment but there was substantial imprecision, meaning the result could indicate potential harm as well as considerable benefit (RR 1.44, 95% CI 0.40 to 5.16; 55 participants; very low-certainty evidence; Analysis 4.1). We judged this study to be at high risk of bias. The number of participants followed up in each arm was unclear so we could not conduct a complete-case analysis.

Raw data on the number of quits at six months were not available for two other studies that tested an intervention involving yoga so we could not calculate unadjusted RRs. Bock 2019 reported no significant difference in the odds of smoking abstinence between the intervention arm and matched comparator arm at six-month follow-up (P > 0.05). Gaskins 2015 also reported no significant difference in the odds of smoking abstinence between the intervention arm and less intensive comparator arm at sixmonth follow-up (OR 2.38, 95% CI 0.52 to 10.8, P = 0.265). There was substantial imprecision, meaning the result could indicate potential harm as well as considerable benefit.

Mental health

Two studies that tested a yoga intervention reported on mental health outcomes (Analysis 4.2). Both studies showed no evidence of a benefit of yoga on mental health. Bock 2012 (55 participants) analysed depression, anxiety, and general wellbeing at eight weeks (post-treatment) and six months, but only reported data collected at 8 weeks. No statistically significant or clinically meaningful differences between conditions were observed. Gaskins 2015 (38 participants) analysed depression, anxiety, and a composite measure of physical self-worth, attractiveness, physical strength, and condition, at eight weeks (post-treatment), three months and six months. No statistically significant or clinically meaningful differences between conditions, nor any significant group by time interactions, were observed.

DISCUSSION

Summary of main results

The 21 studies in this review did not detect a clear, long-term benefit of mindfulness-based smoking cessation interventions (based on mindfulness training, ACT, distress tolerance training, or yoga) when compared with other interventions, or with no intervention, for smoking cessation. This was true when mindfulness-based interventions were compared with intensitymatched smoking cessation interventions, less intensive smoking cessation interventions (including less intensive mindfulness), or no treatment. However, one subgroup analysis found a positive effect of an ACT intervention when this was delivered via smartphone application, as opposed to face-to-face, through a website, or over the telephone.

Ten studies collected data on mental health and well-being, of which nine analysed and reported on changes in these outcomes. There was no clear evidence of a positive or negative effect of mindfulness-based treatments on mental health and well-being.

Overall completeness and applicability of evidence

The searches conducted for this review were broad, in our attempt to find any study that made any mention of mindfulness-based approaches. As well as medical databases, we also searched studies registers to identify any ongoing or completed but unpublished registered studies, and supplemented our traditional search strategy with an automated search strategy developed as part of the Human Behaviour Change Project (Michie 2017), using Microsoft Academic. We therefore feel confident in our search approach.

A particular challenge of this review compared with other reviews of smoking cessation treatments was bringing together a diverse

Mindfulness for smoking cessation (Review)

Copyright © 2022 The Authors. Cochrane Database of Systematic Reviews published by John Wiley & Sons, Ltd. on behalf of The Cochrane Collaboration.



evidence base. The studies identified by this review varied widely in their design (e.g. digital versus in person), intervention type (e.g. ACT versus yoga), nature of the comparator, and mental health outcomes assessed, meaning we could not meaningfully pool results in a single meta-analysis. While we intentionally adopted an inclusive approach to cover a broad range of mindfulnessbased interventions, some of the studies included may have had a looser mindfulness focus (e.g. yoga interventions) than others (e.g. mindfulness training interventions), but our approach to pooling meant that we did not 'dilute' the effects of pure mindfulness interventions. The studies identified in this review were mainly conducted in the USA and all took place in highincome or higher middle-income countries. Most studies were carried out in the general population and so may not be applicable to populations with specific requirements or particularly high cigarette dependence.

To be included studies had to assess long-term abstinence, so most studies were able to contribute cessation data to the relevant comparisons. However, the number of studies and participants contributing to each analysis were low, and further research could strengthen or change findings. In addition, data on mental health outcomes were sparse and varied, meaning we were unable to conduct meta-analyses for this outcome. We did not assess safety outcomes beyond any adverse effect on mental health and wellbeing because the intervention was behavioural and was not considered high risk for adverse events.

Quality of the evidence

Of the 21 studies included in this review, we judged four to be at low risk of bias for all domains, and eight to be at high risk in one or more domains. In many cases, we rated studies at unclear risk of bias because they did not report key information. In these cases, it is impossible to know whether these studies were at any risk of bias or whether the information was simply not reported. To investigate the potential impact on results of studies that we judged to be at high risk of bias, we removed these studies in sensitivity analyses. This did not affect our interpretation of results.

We considered the certainty of the evidence for effectiveness of mindfulness training, ACT, distress tolerance training, and yoga interventions for smoking cessation relative to matched-intensity smoking cessation treatment, less intensive smoking cessation treatment, or no treatment. We created summary of findings tables and carried out GRADE ratings for each comparison (Summary of findings 1; Summary of findings 2; Summary of findings 3; Summary of findings 4).

We judged all comparisons and outcomes to be of low or very low certainty, meaning that the interpretation of effects is likely to change as more studies and information become available. Reasons for downgrading the certainty of evidence included: risk of bias, when all studies pooled were judged at high risk of bias; inconsistency, when there was variance in the characteristics of studies or statistical heterogeneity was high and unexplained; and imprecision, when the absolute number of events was low or confidence intervals were wide and included no difference, or both.

Potential biases in the review process

We took several steps to ensure the review process was robust. We followed standard methods used by the Cochrane Tobacco Addiction Group. Our search strategy included a broad range of databases, including the Cochrane Tobacco Addiction Group's Specialised Register. We followed standard Cochrane practice of requiring two review authors to independently screen studies, extract data, and assess risk of bias. None of the authors of this review were also authors of included studies.

Despite this rigorous approach, it is possible that relevant literature, particularly unpublished or grey literature, may have been missed. We did not evaluate publication bias as there were fewer than 10 studies available for each primary outcome. It is also possible that non-reporting of information in the published articles may have influenced the risk of bias assessments.

Agreements and disagreements with other studies or reviews

Carim-Todd 2013 conducted a systematic review of yoga and other mind-body interventions for smoking cessation. It included 14 studies, of which eight studies were RCTs, one study was a non-RCT, two studies applied within-participant controlled designs, and three studies used pre-post designs. We included just one of these RCTs in our review (Bock 2012); the others did not meet our inclusion criterion of six months' follow-up. Carim-Todd 2013 did not meta-analyse data due to differences in study designs, participants, and outcome measures. The authors reported that all 14 included studies, "observed changes in smoking behavior or in predictors of smoking behavior that could be beneficial for smoking cessation" but more clinical studies with larger sample sizes and carefully monitored interventions were required to draw firm conclusions.

Maglione 2017 conducted a meta-analysis of mindfulness meditation interventions for smoking cessation. It included 10 RCTs: four mindfulness training studies that we included in the current review (Davis 2014a; Davis 2014b; Singh 2014; Vidrine 2016), and six studies that did not meet our inclusion criterion of six months' follow-up. Pooled data from six of the 10 studies included by Maglione 2017 showed no significant effect of mindfulness meditation versus comparator interventions (odds ratio 2.52, 95% CI 0.76 to 8.29; $I^2 = 58\%$; 936 participants). This is consistent with our results.

Oikonomou 2017 conducted a meta-analysis of mindfulness training interventions for smoking cessation compared with current behavioural treatments (the Freedom From Smoking programme and smoking quit line). It included four RCTs: two mindfulness training studies we included in the current review (Davis 2014a; Davis 2014b) and two studies that did not meet our inclusion criterion of six months' follow-up. Pooled data from three of their four included studies showed significantly greater smoking abstinence rates in smokers who received mindfulness treatment compared to control at 17- to 24-week follow-up (RR 1.88, 95% CI 1.04 to 3.40; I^2 = 44%; 419 participants). This differs from our results. The two studies in this analysis that we included in our review showed no benefit of mindfulness training (Davis 2014a; Davis 2014b). We excluded the third from our review because its longest follow-up was just 17 weeks (Brewer 2011). Brewer 2011 accounts for the difference between the conclusions of Oikonomou 2017's review and our review. Brewer 2011's results indicated a strong benefit of mindfulness training, albeit with high levels of imprecision (RR 4.97, 95% CI 1.52 to 16.22; 88 participants).

Mindfulness for smoking cessation (Review)

Copyright © 2022 The Authors. Cochrane Database of Systematic Reviews published by John Wiley & Sons, Ltd. on behalf of The Cochrane Collaboration.



Goldberg 2018 conducted a meta-analysis of mindfulness-based interventions for psychiatric disorders, including smoking as a form of substance use. It included seven RCTs that focused on smoking cessation, of which four compared a mindfulness-based intervention with evidence-based treatment. Three of these studies were included in the current review (Davis 2014a; Davis 2014b; Vidrine 2016), but one did not meet our inclusion criterion of six months' follow-up. Pooled data from four of the seven included studies showed significantly greater smoking abstinence rates in smokers who received mindfulness treatment compared to control (d 0.42, 95% CI 0.20 to 0.64; $I^2 = 11\%$; 587 participants). Similar to Oikonomou 2017, this differs from our results because it included Brewer 2011, which showed a strong benefit of mindfulness on abstinence rates.

AUTHORS' CONCLUSIONS

Implications for practice

- We did not detect a clear benefit of mindfulness-based interventions for increasing long-term smoking quit rates compared with no treatment or alternative smoking cessation treatments that are equally or less intensive. However this evidence is of low or very low certainty, and further evidence is likely to change our conclusions.
- We also did not detect a clear benefit of mindfulness-based interventions for improving mental health and well-being compared with no treatment or alternative smoking cessation treatments that are equally or less intensive. Again, this evidence is of low or very low certainty, and our conclusions are likely to change with further evidence.

Implications for research

• Further RCTs of mindfulness-based interventions for smoking cessation are needed, following up participants at six months or longer. Studies with active comparators (i.e. comparing

mindfulness-based interventions to currently used smoking cessation interventions) are likely to be of particular use to decision makers.

- Further studies need to be adequately powered to detect potentially small but clinically important differences between mindfulness-based interventions and active comparators. In order to ensure low risk of bias, they should involve biochemical verification of abstinence along with improved methods of retaining participants to follow-up points.
- There is also a need for more consistent reporting of mental health and well-being outcomes in studies of mindfulnessbased interventions for smoking cessation. Even if mindfulness is only as successful as other behavioural support in enhancing long-term quit rates, it may be preferable to some smokers if it improves mental health. Most studies we identified did not report on mental health or well-being. Those that did assessed a number of different constructs, at different time points, using a variety of measures, meaning we could not meaningfully pool the results. Therefore, it would be useful to develop a consensus on the best ways to measure these outcomes in relevant studies.

ACKNOWLEDGEMENTS

This protocol was co-authored by employees and editors of the Cochrane Tobacco Addiction Group, which receives infrastructure funding from the National Institute for Health Research (NIHR). The views and opinions expressed therein are those of the review authors and do not necessarily reflect those of the Systematic Reviews Programme, NIHR, National Health Service (NHS) or the Department of Health.

We gratefully acknowledge peer review by Margaret A. Maglione (Adjunct Researcher), RAND Corporation and Dr Ana Howarth (Honorary Research Fellow), St George's, University of London; consumer review by Lee Bromhead; and editorial review by Dr Jamie Hartmann-Boyce, University of Oxford.

Copyright © 2022 The Authors. Cochrane Database of Systematic Reviews published by John Wiley & Sons, Ltd. on behalf of The Cochrane Collaboration.

REFERENCES

References to studies included in this review

Bloom 2020 {published data only}

Bloom EL, Ramsey SE, Abrantes AM, Hunt L, Wing RR, Kahler CW, et al.A pilot randomized controlled trial of distress tolerance treatment for weight concern in smoking cessation among women. *Nicotine & Tobacco Research* 2020;**22**(9):1578-86. [DOI: 10.1093/ntr/ntaa026] [PMID: 31993658]

Bock 2012 {published data only}

* Bock BC, Fava JL, Gaskins R, Morrow KM, Williams DM, Jennings E, et al.Yoga as a complementary treatment for smoking cessation in women. *Journal of Women's Health* 2012;**21**(2):240-8. [DOI: 10.1089/jwh.2011.2963] [PMID: 21992583]

Bock BC, Morrow KM, Becker BM, Williams DM, Tremont G, Gaskins RB, et al.Yoga as a complementary treatment for smoking cessation: rationale, study design and participant characteristics of the Quitting-in-Balance study. *BMC Complementary and Alternative Medicine* 2010;**10**:14. [DOI: 10.1186/1472-6882-10-14] [PMID: 20429895]

NCT00492310.Yoga for women attempting smoking cessation. https://clinicaltrials.gov/ct2/show/NCT00492310 first received 27 June 2007. [URL: https://clinicaltrials.gov/ct2/show/ NCT00492310]

Bock 2019 {published data only}

* Bock BC, Dunsiger SI, Rosen RK, Thind H, Jennings E, Fava JL, et al.Yoga as a complementary therapy for smoking cessation: results from BreathEasy, a randomized clinical trial. *Nicotine* & *Tobacco Research* 2019;**21**(11):1517-23. [DOI: 10.1093/ntr/ nty212] [PMID: 30295912]

Bock BC, Rosen RK, Fava JL, Gaskins RB, Jennings E, Thind H, et al.Testing the efficacy of yoga as a complementary therapy for smoking cessation: design and methods of the BreathEasy trial. *Contemporary Clinical Trials* 2014;**38**(2):321-32. [DOI: 10.1016/j.cct.2014.06.003] [PMID: 24937018]

Bock BC, Thind H, Dunsiger S, Fava JL, Jennings E, Becker BM, et al.Who enrolls in a quit smoking program with yoga therapy? *American Journal of Health Behavior* 2017;**41**(6):740-9. [DOI: 10.5993/AJHB.41.6.8] [PMID: 29025502]

Bricker 2014a {published data only}

* Bricker JB, Bush T, Zbikowski SM, Mercer LD, Heffner JL.Randomized trial of telephone-delivered acceptance and commitment therapy versus cognitive behavioral therapy for smoking cessation: a pilot study. *Nicotine & Tobacco Research* 2014;**16**(11):1446-54. [DOI: 10.1093/ntr/ntu102] [PMID: 24935757]

Heffner JL, Mull K, Mercer L, Vilardaga R, Bricker J.Effects of two telephone-delivered smoking cessation interventions on hazardous drinking rates: ACT vs. CBT. *Alcoholism: Clinical and Experimental Research* 2014;**38**:137A. Vilardaga R, Heffner JL, Mercer LD, Bricker JB.Do counselor techniques predict quitting during smoking cessation treatment? A component analysis of telephone-delivered Acceptance and Commitment Therapy. *Behaviour Research and Therapy* 2014;**61**:89-95. [PMID: 10.1016/j.brat.2014.07.008]

Bricker 2018 {published data only}

* Bricker JB, Mull KE, McClure JB, Watson NL, Heffner JL.Improving quit rates of web-delivered interventions for smoking cessation: full scale randomized trial of WebQuit.org versus Smokefree.gov. *Addiction (Abingdon, England)* 2018;**113**(5):914-23. [DOI: 10.1111/add.14127] [PMID: 29235186]

Bricker JB, Sridharan V, Zhu Y, Mull KE, Heffner JL, Watson NL, et al.Trajectories of 12-month usage patterns for two smoking cessation websites: exploring how users engage over time. *Journal of Medical Internet Research* 2018;**20**(4):e10143. [DOI: 10.2196/10143] [PMID: 29678799]

Heffner JL, Mull KE, Watson NL, McClure JB, Bricker JB.Smokers with bipolar disorder, other affective disorders, and no mental health conditions: Comparison of baseline characteristics and success at quitting in a large 12-month behavioral intervention randomized trial. *Drug and Alcohol Dependence* 2018;**193**:35-41. [DOI: 10.1016/j.drugalcdep.2018.08.034] [PMID: 30340143]

Perski O, Watson NL, Mull KE, Bricker JB.Identifying contentbased engagement patterns in a smoking cessation website and associations with user characteristics and cessation outcomes: a sequence and cluster analysis. *Nicotine & Tobacco Research* 2021;**23**(7):1103-12. [DOI: 10.1093/ntr/ntab008] [PMID: 33433609]

Bricker 2020 {published data only}

Bricker JB, Watson NL, Mull KE, Sullivan BM, Heffner JL.Efficacy of smartphone applications for smoking cessation: a randomized clinical trial. *JAMA Internal Medicine* 2020;**180**(11):1472-80. [DOI: 10.1001/jamainternmed.2020.4055] [PMID: 32955554]

Brown 2013 {published data only}

Brown RA, Palm Reed KM, Bloom EL, Minami H, Strong DR, Lejuez CW, et al.Development and preliminary randomized controlled trial of a distress tolerance treatment for smokers with a history of early lapse. *Nicotine & Tobacco Research* 2013;**15**(12):2005-15. [DOI: 10.1093/ntr/ntt093] [PMID: 23884317]

Davis 2014a {published data only}

Davis J, Goldberg S, Anderson M, Baker T.Randomized trial comparing mindfulness training for smokers to standard of care smoking cessation therapy. In: SRNT Annual Meeting Abstracts. 2012:6. [URL: https://cdn.ymaws.com/ srnt.site-ym.com/resource/resmgr/Conferences/ Past_Annual_Meetings/2012_Annual_Meeting_Abstract.pdf]

* Davis JM, Goldberg S, Anderson MC, Manley A, Smith S, Baker T.Randomized trial on mindfulness training for smokers targeted to a disadvantaged population. *Substance Use & Misuse*

Mindfulness for smoking cessation (Review)



2014;**49**(5):571-85. [DOI: 10.3109/10826084.2013.770025] [PMID: 24611852]

Goldberg SB, Davis JM, Hoyt WT.The role of therapeutic alliance in mindfulness interventions. *Journal of Clinical Psychology* 2013;**69**(9):936-50. [DOI: 10.1002/jclp.21973] [PMID: 23775222]

Goldberg SB, Del Re AC, Hoyt WT, Davis JM.The secret ingredient in mindfulness interventions? A case for practice quality over quantity. *Journal of Counseling Psychology* 2014;**61**(3):491-7. [DOI: 10.1037/cou0000032] [PMID: 25019551]

Goldberg SB, Manley AR, Smith SS, Greeson JM, Russell E, Van Uum S, et al.Hair cortisol as a biomarker of stress in mindfulness training for smokers. *Journal of Alternative and Complementary Medicine* 2014;**20**(8):630-4. [DOI: https:// dx.doi.org/10.1089/acm.2014.0080]

NCT01093599.Trial on the effectiveness of Mindfulness Training for Smokers (MTS). https://clinicaltrials.gov/ct2/show/ NCT01093599 first received 16 February 2015. [URL: https:// clinicaltrials.gov/ct2/show/NCT01093599]

Davis 2014b {published data only}

* Davis JM, Manley AR, Goldberg SB, Smith SS, Jorenby DE.Randomized trial comparing mindfulness training for smokers to a matched control. *Journal of Substance Abuse Treatment* 2014;**47**(3):213-21. [DOI: 10.1016/j.jsat.2014.04.005] [PMID: 24957302]

Goldberg SB, Manley AR, Smith SS, Greeson JM, Russell E, Van Uum S, et al.Hair cortisol as a biomarker of stress in mindfulness training for smokers. *Journal of Alternative and Complementary Medicine* 2014;**20**(8):630-4. [DOI: 10.1089/ acm.2014.0080] [PMID: 24963659]

de Souza 2020 {published data only}

de Souza IC, Kozasa EH, Bowen S, Richter KP, Sartes LM, Colugnati FA, et al.Effectiveness of mindfulness-based relapse prevention program as an adjunct to the standard treatment for smoking: a pragmatic design pilot study. *Nicotine & Tobacco Research* 2020;**22**(9):1605-13. [DOI: 10.1093/ntr/ntaa057] [PMID: 32222767]

Garrison 2020 {published data only}

* Garrison KA, Pal P, O'Malley SS, Pittman BP, Gueorguieva R, Rojiani R, et al.Craving to quit: a randomized controlled trial of smartphone app-based mindfulness training for smoking cessation. *Nicotine & Tobacco Research* 2020;**22**(3):324-31. [DOI: 10.1093/ntr/nty126] [PMID: 29917096]

Garrison KA, Pal P, Rojiani R, Dallery J, O'Malley SS, Brewer JA.A randomized controlled trial of smartphone-based mindfulness training for smoking cessation: a study protocol. *BMC Psychiatry* 2015;**15**:83. [DOI: 10.1186/s12888-015-0468-z] [PMID: 25884648]

Roos CR, Brewer JA, O'Malley SS, Garrison KA.Baseline craving strength as a prognostic marker of benefit from smartphone app-based mindfulness training for smoking cessation. *Mindfulness* 2019;**10**:2165-71. [DOI: https://doi.org/10.1007/ s12671-019-01188-6]

Gaskins 2015 {published data only}

Gaskins RB, Jennings EG, Thind H, Fava JL, Horowitz S, Lantini R, et al.Recruitment and initial interest of men in yoga for smoking cessation: QuitStrong, a randomized control pilot study. *Translational Behavioral Medicine* 2015;**5**(2):177-88. [DOI: 10.1007/s13142-014-0295-7] [PMID: 26029280]

Gifford 2003 {published data only}

* Gifford ER.Acceptance -based treatment of regulatory internal stimuli in nicotine-dependent smokers: a controlled comparison with transdermal nicotine replacement [Dissertation]. ProQuest Dissertations Publishing, 2003. [ISBN: 978-0-496-38626-0] [URL: https://www.proquest.com/ dissertations-theses/acceptance-based-treatment-regulatoryinternal/docview/305311847/se-2?accountid=14511]

Gifford EV, Kohlenberg BS, Hayes SC, Antonuccio DO, Piasecki MM, Rasmussen-Hall ML, et al.Acceptancebased treatment for smoking cessation. *Behavior Therapy* 2004;**35**(4):689-705. [DOI: 10.1016/S0005-7894(04)80015-7]

Mak 2020 {published data only}

* Mak YW, Leung DY, Loke AY.Effectiveness of an individual acceptance and commitment therapy for smoking cessation, delivered face-to-face and by telephone to adults recruited in primary health care settings: a randomized controlled trial. *BMC Public Health* 2020;**20**:1719. [DOI: 10.1186/s12889-020-09820-0] [PMID: 33198700]

Mak YW, Loke AY.The acceptance and commitment therapy for smoking cessation in the primary health care setting: a study protocol. *BMC Public Health* 2015;**15**:105. [DOI: 10.1186/ s12889-015-1485-z] [PMID: 25879419]

NCT01652508.Acceptance and commitment therapy for smoking cessation in the primary care setting. https:// clinicaltrials.gov/ct2/show/NCT01652508 first received 30 July 2012. [URL: https://clinicaltrials.gov/ct2/show/NCT01652508]

McClure 2020 {published data only}

* McClure JB, Bricker J, Mull K, Heffner JL.Comparative effectiveness of group-delivered acceptance and commitment therapy versus cognitive behavioral therapy for smoking cessation: a randomized controlled trial. *Nicotine & Tobacco Research* 2020;**22**(3):354-62. [DOI: 10.1093/ntr/nty268] [PMID: 30590810]

NCT01533974.PATH partnering to achieve tobacco-free health (PATH). https://clinicaltrials.gov/ct2/show/NCT01533974 first received 16 February 2012. [URL: https://clinicaltrials.gov/ct2/ show/NCT01533974]

O'Connor 2020 {published data only}

NCT02901171.The contribution of a smartphone application to acceptance and commitment therapy group treatment for smoking cessation. clinicaltrials.gov/ct2/show/ NCT02901171 first received 15 September 2016. [URL: https:// clinicaltrials.gov/ct2/show/NCT02901171]

* O'Connor M, Whelan R, Bricker J, McHugh L.Randomized controlled trial of a smartphone application as an adjunct to acceptance and commitment therapy for smoking

Mindfulness for smoking cessation (Review)



cessation. *Behavior Therapy* 2020;**51**(1):162-77. [DOI: 10.1016/ j.beth.2019.06.003] [PMID: 32005334]

Pbert 2020 {published data only}

NCT02218281.Developing a smartphone app With mindfulness training for teen smoking cessation. https://clinicaltrials.gov/ ct2/show/NCT02218281 first received 18 August 2014. [URL: https://clinicaltrials.gov/ct2/show/NCT02218281]

* Pbert L, Druker S, Crawford S, Frisard C, Trivedi M, Osganian SK, et al.Feasibility of a smartphone app with mindfulness training for adolescent smoking cessation: Craving to Quit (C2Q)-Teen. *Mindfulness* 2020;**11**(3):720-33. [DOI: 10.1007/s12671-019-01273-w] [PMID: 33343761]

Savvides 2014 {published data only}

Savvides SN.Evaluating an acceptance and commitment therapy internet-based intervention for smoking cessation in young adults [Dissertation]. University of Cyprus, Faculty of Social Sciences and Education, 2014. [URL: https:// gnosis.library.ucy.ac.cy/handle/7/39519]

Singh 2014 {published data only}

Singh NN, Lancioni GE, Myers RE, Karazsia BT, Winton AS, Singh J.A randomized controlled trial of a mindfulnessbased smoking cessation program for individuals with mild intellectual disability. *International Journal of Mental Health and Addiction* 2014;**12**:153-68. [DOI: 10.1007/s11469-013-9471-0]

Vidrine 2016 {published data only}

NCT00297479.Group therapy for nicotine dependence: mindfulness and smoking. https://clinicaltrials.gov/ct2/show/ NCT00297479 first received 28 February 2006. [URL: https:// clinicaltrials.gov/ct2/show/NCT00297479]

Ruscio AC, Uniformed Services University Of The Health Sciences Bethesda United States.Mindfulness and tobacco dependence in cigarette smokers: mediating mechanisms. Defense Technical Information Center, available from apps.dtic.mil/sti/citations/AD1013176 2012:92.0. [URL: https:// apps.dtic.mil/sti/citations/AD1013176]

Spears CA, Hedeker D, Li L, Wu C, Anderson NK, Houchins SC, et al.Mechanisms underlying mindfulness-based addiction treatment versus cognitive behavioral therapy and usual care for smoking cessation. *Journal of Consulting and Clinical Psychology* 2018;**85**(11):1029-40. [DOI: 10.1037/ccp0000229] [PMID: 28650195]

Vidrine JI, Businelle MS, Reitzel LR, Cao Y, Cinciripini PM, Marcus MT, et al.Coping mediates the association of mindfulness with psychological stress, affect, and depression among smokers preparing to quit. *Mindfulness* 2014;**6**(3):433-43. [DOI: 10.1007/s12671-014-0276-4]

* Vidrine JI, Spears CA, Heppner WL, Reitzel LR, Marcus MT, Cinciripini PM, et al.Efficacy of mindfulness based addiction treatment (MBAT) for smoking cessation and lapse. *Journal of Consulting and Clinical Psychology* 2016;**84**(9):824-38. [DOI: 10.1037/ccp0000117] [PMID: 27213492]

Weng 2021 {published data only}

NCT02497339.Mindfulness training for smoking cessation in women in workplaces. clinicaltrials.gov/ct2/show/NCT02497339 first received 14 July 2015. [URL: https://clinicaltrials.gov/ct2/ show/NCT02497339]

* Weng X, Luk TT, Lau OS, Suen YN, Lee JJ, Li WH, et al.Brief mindfulness training for smoking cessation in Chinese women in workplaces: a pilot randomized controlled trial. *Addictive Behaviors* 2021;**113**:106677. [DOI: 10.1016/ j.addbeh.2020.106677] [PMID: 33069106]

References to studies excluded from this review

Aggarwal 2017 {published data only}

Aggarwal A, Kumar K.Yoga as a powerful tool for smoking cessation-convincing results of a community based randomised controlled trial. *Journal of Thoracic Oncology* 2017;**12**(S1):S1486-S1487.

Arcari 1997 {published data only}

Arcari PM.Efficacy of a workplace smoking cessation program: Mindfulness meditation vs cognitive-behavioral interventions [Dissertation]. Dissertation Abstracts International: Section B: The Sciences and Engineering, 1997.

Arora 2013 {published data only}

Arora M, Reddy KS, Sarkar BK, Shahab L, West R, Ahluwalia JS.Cluster randomised trial of a brief tobacco cessation intervention for low income communities, India. *Respiratory Medicine* 2013;**107**:S5.

Baruffi 2014 {published data only}

Baruffi M, Spatola CA, Manzoni GM, Castelnuovo G, Molinari E, Malfatto G, et al.The ACTonHEART study: rationale and design of a randomized controlled clinical trial comparing a brief intervention based on acceptance and commitment therapy to usual secondary prevention care of coronary heart disease. *Health and Quality of Life Outcomes* 2014;**12**(1):22.

Bloom 2017 {published data only}

Bloom EL, Wing RR, Kahler CW, Thompson JK, Meltzer S, Hecht J, et al.Distress tolerance treatment for weight concern in smoking cessation among women: the WE QUIT pilot study. *Behavior Modification* 2017;**41**(4):468-98.

Bowen 2009 {published data only}

Bowen S, Marlatt A.Surfing the urge: brief mindfulness-based intervention for college student smokers. *Psychology of Addictive Behaviors* 2009;**23**(4):666-71. [DOI: 10.1037/a0017127] [PMID: 20025372]

Brewer 2011 {published data only}

Brewer JA, Mallik S, Babuscio TA, Nich C, Johnson HE, Deleone CM, et al.Mindfulness training for smoking cessation: results from a randomized controlled trial. *Drug and Alcohol Dependence* 2011;**119**(1):72-80. [DOI: 10.1016/ j.drugalcdep.2011.05.027] [PMID: 21723049]

Copyright © 2022 The Authors. Cochrane Database of Systematic Reviews published by John Wiley & Sons, Ltd. on behalf of The Cochrane Collaboration.



Bricker 2014b {published data only}

Bricker JB, Mull KE, Kientz JA, Vilardaga R, Mercer LD, Akioka KJ, et al.Randomized, controlled pilot trial of a smartphone app for smoking cessation using acceptance and commitment therapy. *Drug and Alcohol Dependence* 2014;**143**:87-4.

Chirikos 2004 {published data only}

Chirikos TN, Herzog TA, Meade CD, Webb MS, Brandon TH.Costeffectiveness analysis of a complementary health intervention: the case of smoking relapse prevention. *International Journal of Technology Assessment in Health Care* 2004;**20**(4):475-80.

Cropley 2007 {published data only}

Cropley M, Ussher M, Charitou E.Acute effects of a guided relaxation routine (body scan) on tobacco withdrawal symptoms and cravings in abstinent smokers. *Addiction* 2007;**102**(6):989-93. [DOI: 10.1111/j.1360-0443.2007.01832.x] [PMID: 17523994]

Davis 2013 {published data only}

Davis JM, Mills DM, Stankevitz KA, Manley AR, Majeskie MR, Smith SS.Pilot randomized trial on mindfulness training for smokers in young adult binge drinkers. *BMC Complementary and Alternative Medicine* 2013;**13**:215.

Davoudi 2017 {published data only}

Davoudi M, Omidi A, Sehat M, Sepehrmanesh Z.The effects of acceptance and commitment therapy on man smokers' comorbid depression and anxiety symptoms and smoking cessation: a randomized controlled trial. *Addiction and Health* 2017;**9**(3):129-38.

Elibero 2011 {published data only}

Elibero A, Van Rensburg KJ, Drobes DJ.Acute effects of aerobic exercise and Hatha yoga on craving to smoke. *Nicotine & Tobacco Research* 2011;**13**(11):1140-8. [DOI: 10.1093/ntr/ntr163] [PMID: 21849414]

Elwafi 2013 {published data only}

Elwafi HM, Witkiewitz K, Mallik S, Thornhill TA, Brewer JA.Mindfulness training for smoking cessation: moderation of the relationship between craving and cigarette use. *Drug and Alcohol Dependence* 2013;**130**:222-9.

Gifford 2011 {published data only}

Gifford EV, Kohlenberg BS, Hayes SC, Pierson HM, Piasecki MP, Antonuccio DO, et al.Does acceptance and relationship focused behavior therapy contribute to bupropion outcomes? A randomized controlled trial of functional analytic psychotherapy and acceptance and commitment therapy for smoking cessation. *Behavior Therapy* 2011;**42**(4):700-15.

Heffner 2013 {published data only}

Heffner JL, Wyszynski CM, Comstock B, Mercer LD, Bricker J.Overcoming recruitment challenges of webbased interventions for tobacco use: the case of web-based acceptance and commitment therapy for smoking cessation. *Addictive Behaviors* 2013;**38**(10):2473-6.

Hemenway 2021 {published data only}

Hemenway M, Witkiewitz K, Unrod M, Brandon KO, Brandom TH, Wetter DW, et al.Development of a mindfulnessbased treatment for smoking cessation and the modification of alcohol use: a protocol for a randomized controlled trial and pilot study findings. *Contemporary Clinical Trials* 2021;**100**:106218.

Hernandez-Lopez 2009 {published data only}

Hernandez-Lopez M, Luciano MC, Bricker JB, Roales-Nieto JG, Montesinos F.Acceptance and commitment therapy for smoking cessation: a preliminary study of its effectiveness in comparison with cognitive behavioral therapy. *Psychology of Addictive Behaviors* 2009;**23**(4):723-30.

Janes 2019 {published data only}

Janes AC, Datko M, Roy A, Barton B, Druker S, Neal C, et al.Quitting starts in the brain: a randomized controlled trial of app-based mindfulness shows decreases in neural responses to smoking cues that predict reductions in smoking. *Neuropsychopharmacology* 2019;**44**(9):1631-8.

Jang 2019 {published data only}

Jan S, Lee JA, Jang BH, Shin YC, Ko SG, Park S.Clinical effectiveness of traditional and complementary medicine interventions in combination with nicotine replacement therapy on smoking cessation: a randomized controlled pilot trial. *Journal of Alternative and Complementary Medicine* 2019;**25**(5):526-34.

Jones 2015 {published data only}

Jones HA, Heffner JL, Mercer L, Wyszynski CM, Vilardaga R, Bricker JB.Web-based acceptance and commitment therapy smoking cessation treatment for smokers with depressive symptoms. *Journal of Dual Diagnosis* 2015;**11**(1):56-62.

Jones 2017 {published data only}

Jones C, Bennett B.Smoking cessation using group auricular acupuncture and mindfulness. *Journal of Spinal Cord Medicine* 2017;**40**(5):623-4.

Karelka 2020 {published data only}

Karelka M, Savvides SN, Gloster A.An avatar-led intervention promotes smoking cessation in young adults: a pilot randomized clinical trial. *Annals of Behavioral Medicine* 2020;**54**(10):747-60.

Kochupillai 2005 {published data only}

Kochupillai V, Kumar P, Singh D, Aggarwal D, Bhardwaj N, Bhutani M, et al.Effect of rhythmic breathing (Sudarshan Kriya and Pranayam) on immune functions and tobacco addiction. *Annals of the New York Academy of Sciences* 2005;**1056**:242-52.

Luberto 2016 {published data only}

Luberto C, McLeish A.The effects of a brief mindfulness exercise on state mindfulness, smoking, and affective outcomes among adult smokers. *Journal of Alternative and Complementary Medicine (New York, N.Y.)* 2016;**22**(6):A82-A83.

Mindfulness for smoking cessation (Review)



Luk 2019 {published data only}

Luk TT, Li WHC, Cheung DY, Wong SW, Kwont AC, Lai VW, et al.Chat-based instant messaging support combined with brief smoking cessation interventions for Chinese community smokers in Hong Kong: rationale and study protocol for a pragmatic, cluster-randomized controlled trial. *Contemporary Clinical Trials* 2019;**77**:70-5.

Luo 2018 {published data only}

Luo M, Gardiner P, D'Amico S, Charlot M, Lasser KE, Kathuria H.Feasibility, acceptability, and effectiveness of a mindfulness-based smoking cessation program for cancer patients. *Global Advances in Health and Medicine* 2018;**7**:170.

Minami 2018 {published data only}

Minami H, Brinkman HR, Nahvi S, Arnsten JH, Rivera-Mindt M, Wetter DW, et al.Rationale, design and pilot feasibility results of a smartphone-assisted, mindfulness-based intervention for smokers with mood disorders: Project mSMART MIND. *Contemporary Clinical Trials* 2018;**66**:36-44.

Mineyama 2019 {published data only}

Mineyama Y, Hyder Ferry L, Arechiga A, Dos Santos H, Berk L.The effect of a tobacco dependence treatment program with stress management through mindfulness technique training in US veterans. *Advances in Mind-body Medicine* 2019;**33**(2):12-17.

Mujcic 2018 {published data only}

Mujcic A, Blankers M, Boon B, Engels R, Van Laar M.Internetbased self-help smoking cessation and alcohol moderation interventions for cancer survivors: a study protocol of two RCTs. *BMC Cancer* 2018;**18**(1):364.

NCT01314378 {published data only}

NCT01314378.Effects of intensive behavioral training program on impulsivity and inhibitory control in smokers (IBTP). clinicaltrials.gov/ct2/show/NCT0131437 first received 14 March 2011. [URL: https://clinicaltrials.gov/ct2/show/NCT01314378]

NCT04038255 {published data only}

NCT04038255.Mindfulness based smoking cessation among cancer survivors. clinicaltrials.gov/ct2/show/nct04038 first received 30 July 2019. [URL: https://clinicaltrials.gov/ct2/show/ nct04038255]

Otto 2020 {published data only}

Otto MW, Zvolensky MJ, Rosenfield D, Hoyt DL, Witkiewitz K, McKee SA, et al.A randomized controlled trial protocol for engaging distress tolerance and working memory to aid smoking cessation in low socioeconomic status (SES) adults. *Health Psychology* 2020;**39**(9):815-25.

Pakhale 2014 {published data only}

Pakhale S, Armstrong MA, Garde A, Reid B, Aitken D, Mullen KA, et al.A pilot implementation of Buddhist mindfulness training, combined with the Ottawa model for smoking cessation in an out-patient respirology clinic setting. *American Journal of Respiratory and Critical Care Medicine* 2014;**189**:A2796.

Rogojanski 2011a {published data only}

Rogojanski J, Vettese LC, Antony MM.Coping with cigarette cravings: comparison of suppression versus mindfulness-based strategies. *Mindfulness* 2011;**2**(1):14-26. [DOI: https://doi.org/10.1007/s12671-010-0038-x]

Rogojanski 2011b {published data only}

Rogojanski J, Vettese LC, Antony MM.Role of sensitivity to anxiety symptoms in responsiveness to mindfulness versus suppression strategies for coping with smoking cravings. *Journal of Clinical Psychology* 2011;**67**(4):439-45. [DOI: 10.1002/ jclp.20774] [PMID: 21305544]

Ruscio 2016 {published data only}

Ruscio AC, Muench C, Brede E, Waters AJ.Effect of brief mindfulness practice on self-reported affect, craving, and smoking: a pilot randomized controlled trial using ecological momentary assessment. *Nicotine & Tobacco Research* 2016;**18**(1):64-73.

Sarkar 2017 {published data only}

Sarkar BK, West R, Arora M, Ahluwalia JS, Reddy KS, Shahab L.Effectiveness of a brief community outreach tobacco cessation intervention in India: a cluster-randomised controlled trial (the BABEX Trial). *Thorax* 2017;**72**(2):167-73.

Schuman-Olivier 2014 {published data only}

Schuman-Olivier Z, Hoeppner BB, Evins AE, Brewer JA.Finding the right match: mindfulness training may potentiate the therapeutic effect of nonjudgment of inner experience on smoking cessation. *Substance Use and Misuse* 2014;**49**(5):586-94.

Shahab 2013 {published data only}

Shahab L, Sarkar BY, West R.The acute effects of yogic breathing exercises on craving and withdrawal symptoms in abstaining smokers. *Psychopharmacology* 2013;**225**(4):875-82. [DOI: 10.1007/s00213-012-2876-9] [PMID: 22993051]

Sharma 2013 {published data only}

Sharma MP, Sharma MK.Mindfulness, an integrated approach for cessation of smoking in workplace. *International Journal of Yoga* 2013;**6**(1):80.

Sidhu 2016 {published data only}

Sidhu AK, Sussman S, Tewari A, Bassi S, Arora M.Project EX-India: a classroom-based tobacco use prevention and cessation intervention program. *Addictive Behaviors* 2016;**53**:53-7.

Spears 2019 {published data only}

Spears CA, Abroms LC, Glass CR, Hedeker D, Eriksen MP, Cottrell-Daniels C, et al.Mindfulness- based smoking cessation enhanced with mobile technology (iquit mindfully): pilot randomized controlled trial. *JMIR mHealth and uHealth* 2019;**7**(6):e13059.

Sussman 2004 {published data only}

Sussman S, McCuller WJ, Zheng H, Pfingston YM, Miyano J, Dent CW.Project EX: a program of empirical research on adolescent tobacco use cessation. *Tobacco Induced Diseases* 2004;**2**(3):119-32.

Mindfulness for smoking cessation (Review)



Tang 2013 {published data only}

Tang YY, Tang R, Posner MI.Brief meditation training induces smoking reduction. *Proceedings of the National Academy of Sciences of the United States of America* 2013;**110**(34):13971-5. [DOI: https://doi.org/10.1073/pnas.1311887110]

Ussher 2009 {published data only}

Ussher M, Cropley M, Playle S, Mohidin R, West R.Effect of isometric exercise and body scanning on cigarette cravings and withdrawal symptoms. *Addiction* 2009;**104**(7):1251-7. [DOI: 10.1111/j.1360-0443.2009.02605.x] [PMID: 19563567]

Zeng 2016 {published data only}

Zeng EY, Heffner JL, Copeland WK, Mull KE, Bricker JB.Get with the program: adherence to a smartphone app for smoking cessation. *Addictive Behaviors* 2016;**63**:120-4.

References to studies awaiting assessment

Pumariega 2020 {published data only}

Pumariega YN, Calheiros PR, Cardenas RN, Farias ED, Torres CD.Relapse prevention based on mindfulness in the treatment of tobacco dependence - Brazil [Prevenção de recaídas baseada em mindfulness no tratamento do tabagismo – Brasil]. *CES Psicología* 2020;**13**(2):129-43. [DOI: https:// doi.org/10.21615/cesp.13.2.9]

References to ongoing studies

CTRI/2020/01/022692 {published data only}CTRI/2020/01/022692

CTRI/2020/01/022692.Yoga as a complementary intervention for tobacco cessation: a PROBE trial. www.ctri.nic.in/Clinicaltrials/ pdf_generate.php?trialid=33207&EncHid=&modid=&compid= %27,%2733207det%27 first received 10 January 2020. [URL: http://www.ctri.nic.in/Clinicaltrials/pdf_generate.php? trialid=33207&EncHid=&modid=&compid=%27,%2733207det %27]

NCT01098955 {published data only}

NCT01098955.Smoking cessation treatment for head & neck cancer patients. clinicaltrials.gov/ct2/show/NCT01098955 first received 5 April 2010. [https://clinicaltrials.gov/ct2/show/ NCT01098955]

NCT01982110 {published data only}

NCT01982110.A mindfulness based application for smoking cessation (MBSC). clinicaltrials.gov/ct2/show/NCT01982110 first received 13 November 2013. [URL: https://clinicaltrials.gov/ct2/show/NCT01982110]

NCT02037360 {published data only}

NCT02037360.Mobile mindfulness training for smoking cessation. clinicaltrials.gov/ct2/show/NCT02037360 first received 15 January 2014. [URL: https://clinicaltrials.gov/ct2/show/NCT02037360]

NCT02421991 {published data only}

NCT02421991.Telephone-delivered interventions for smoking cessation (TALK). clinicaltrials.gov/ct2/show/NCT02421991 first received 21 April 2015.

NCT03253445 {published data only}

NCT03253445.Individual Acceptance and Commitment Therapy (ACT) for smoking cessation for schizophrenic patients. clinicaltrials.gov/ct2/show/NCT03253445 first received 17 August 2017.

Additional references

Baer 2003

Baer RA.Mindfulness training as a clinical intervention: a conceptual and empirical review. *Clinical Psychology: Science and Practice* 2003;**10**(2):125-43. [DOI: 10.1093/clipsy.bpg015]

Bishop 2004

Bishop SR, Lau M, Shapiro S, Carlson L, Anderson ND, Carmody J, et al.Mindfulness: a proposed operational definition. *Clinical Psychology: Science and Practice* 2004;**11**(3):230-41. [DOI: 10.1093/clipsy.bph077]

Brewer 2010

Brewer JA, Bowen S, Smith JT, Marlatt GA, Potenza MN.Mindfulness-based treatments for co-occurring depression and substance use disorders: what can we learn from the brain? *Addiction* 2010;**105**(10):1698-706. [DOI: 10.1111/ j.1360-0443.2009.02890.x]

Brown 2008

Brown RA, Palm KM, Strong DR, Lejuez CW, Kahler CW, Zvolensky MJ, et al.Distress tolerance treatment for early-lapse smokers: rationale, program description, and preliminary findings. *Behavior Modification* 2008;**32**(3):302-32. [DOI: 10.1177%2F0145445507309024] [PMID: 18391050]

Carim-Todd 2013

Carim-Todd L, Mitchell SH, Oken BS.Mind-body practices: an alternative, drug-free treatment for smoking cessation? A systematic review of the literature. *Drug and Alcohol Dependence* 2013;**132**(3):399-410. [DOI: https://doi.org/10.1016/ j.drugalcdep.2013.04.014] [PMID: 23664122]

Chamberlain 2017

Chamberlain C, O'Mara-Eves A, Porter J, Coleman T, Perlen SM, Thomas J, et al.Psychosocial interventions for supporting women to stop smoking in pregnancy. *Cochrane Database of Systematic Reviews* 2017, Issue 2. Art. No: CD001055. [DOI: 10.1002/14651858.CD001055.pub5]

Correa-Fernández 2012

Correa-Fernández V, Ji L, Castro Y, Heppner WL, Vidrine JI, Costello TJ, et al.Mediators of the association of major depressive syndrome and anxiety syndrome with postpartum smoking relapse. *Journal of Consulting and Clinical Psychology* 2012;**80**(4):636-48. [DOI: 10.1037/a0027532]

Copyright © 2022 The Authors. Cochrane Database of Systematic Reviews published by John Wiley & Sons, Ltd. on behalf of The Cochrane Collaboration.



Deeks 2021

Deeks JJ, Higgins JP, Altman DG editor(s).Chapter 10: Analysing data and undertaking meta-analyses. In: Higgins JP, Thomas J, Chandler J, Cumpston M, Li T, Page MJ, Welch VA editor(s). Cochrane Handbook for Systematic Reviews of Interventions Version 6.2 (updated February 2021). Cochrane, 2021. Available from training.cochrane.org/handbook/archive/v6.2/chapter-10.

Doll 2004

Doll R, Peto R, Boreham J, Sutherland I.Mortality in relation to smoking: 50 years' observations on male British doctors. *BMJ* 2004;**328**(7455):1519-27. [DOI: 10.1136/bmj.38142.554479.AE]

Fanshawe 2017

Fanshawe TR, Halliwell W, Lindson N, Aveyard P, Livingstone-Banks J, Hartmann-Boyce J.Tobacco cessation interventions for young people.. *Cochrane Database of Systematic Reviews* 2017, Issue 11. Art. No: CD003289. [DOI: 10.1002/14651858.CD003289.pub6]

Glassman 1990

Glassman AH, Helzer JE, Covey LS, Cottler LB, Stetner F, Tipp JE, et al.Smoking, smoking cessation, and major depression. *Journal of the American Medical Association* 1990;**264**(12):1546-9. [DOI: 10.1001/ jama.1990.03450120058029]

Goldberg 2018

Goldberg SB, Tucker RP, Greene PA, Davidson RJ, Wampold BE, Kearney DJ, et al.Mindfulness-based interventions for psychiatric disorders: a systematic review and meta-analysis. *Clinical Psychology Review* 2018;**59**:52-60. [DOI: https:// doi.org/10.1016/j.cpr.2017.10.011]

Goyal 2014

Goyal M, Singh S, Sibinga EM, Gould NF, Rowland-Seymour A, Sharma R, et al.Meditation programs for psychological stress and well-being: a systematic review and meta-analysis. *JAMA Internal Medicine* 2014;**174**(3):357-68. [DOI: 10.1001/jamainternmed.2013.13018]

Hayes 2016

Hayes SC, Strosahl KD, Wilson KG.Acceptance and Commitment Therapy. 2nd edition. New York: Guilford Press, 2016.

Heatherton 1989

Heatherton TF, Kozlowski LT, Frecker RC, Rickert W, Robinson J.Measuring the heaviness of smoking: using selfreported time to the first cigarette of the day and number of cigarettes smoked per day. *British Journal of Addiction* 1989;**84**(7):791-9. [DOI: 10.1111/j.1360-0443.1989.tb03059.x]

Heatherton 1991

Heatherton TF, Kozlowski LT, Frecker RC, Fagerstrom KO.The Fagerström Test for Nicotine Dependence: a revision of the Fagerstrom Tolerance Questionnaire. *British Journal of Addiction* 1991;**86**(9):1119-27. [DOI: https://doi.org/10.1111/ j.1360-0443.1991.tb01879.x]

Heppner 2015

Heppner WL, Spears CA, Vidrine JI, Wetter DW.Mindfulness and emotion regulation. In: OstafinBD, RobinsonMD, MeierBP, editors(s). Handbook of Mindfulness and Self-Regulation. New York: Springer, 2015:107-20. [DOI: 10.1007/978-1-4939-2263-5_9]

Higgins 2003

Higgins JP, Thompson SG, Deeks JJ, Altman DG.Measuring inconsistency in meta-analyses. *BMJ* 2003;**327**:557-60.

Higgins 2011

Higgins JP, Altman DG, Sterne JA editor(s).Chapter 8: Assessing risk of bias in included studies. In: Higgins JP, Green S editor(s). Cochrane Handbook for Systematic Reviews of Interventions Version 5.1.0 (updated March 2011). The Cochrane Collaboration, 2011. training.cochrane.org/handbook/archive/ v5.1/.

Hölzel 2011

Hölzel BK, Lazar SW, Gard T, Schuman-Olivier Z, Vago DR, Ott U.How does mindfulness meditation work? Proposing mechanisms of action from a conceptual and neural perspective. *Perspectives on Psychological Science* 2011;**6**(6):537-59. [DOI: 10.1177/1745691611419671]

Kabat-Zinn 2013

Kabat-Zinn J.Full Catastrophe Living, revised edition: How to Cope With Stress, Pain and Illness Using Mindfulness Meditation. London: Hachette UK, 2013.

Keng 2011

Keng S-L, Smoski MJ, Robins CJ.Effects of mindfulness on psychological health: a review of empirical studies. *Clinical Psychology Review* 2011;**31**(6):1041-56. [DOI: 10.1016/ j.cpr.2011.04.006]

Linehan 2018

Linehan MM.Cognitive-behavioral Treatment of Borderline Personality Disorder. New York: Guilford Publications, 2018.

Maglione 2017

Maglione MA, Ruelaz Maher A, Ewing B, Colaiaco B, Newberry S, Kandrack R, et al.Efficacy of mindfulness meditation for smoking cessation: a systematic review and metaanalysis. *Addictive Behaviors* 2017;**69**:27-34. [DOI: 10.1016/ j.addbeh.2017.01.022]

Marchand 2013

Marchand WR.Mindfulness meditation practices as adjunctive treatments for psychiatric disorders. *Psychiatric Clinics of North America* 2013;**36**(1):141-52. [DOI: 10.1016/j.psc.2013.01.002]

Marques 2021

Marques MM, Carey RN, Norris E, Evans F, Finnerty AN, Hastings J, et al.Delivering behaviour change interventions: development of a mode of delivery ontology. *Wellcome Open Research* 2021;**5**:125. [DOI: 10.12688/wellcomeopenres.15906.2] [PMID: 33824909]

Copyright © 2022 The Authors. Cochrane Database of Systematic Reviews published by John Wiley & Sons, Ltd. on behalf of The Cochrane Collaboration.



Michie 2013

Michie S, Richardson M, Johnston M, Abraham C, Francis J, Hardeman W, et al.The behavior change technique taxonomy (v1) of 93 hierarchically clustered techniques: building an international consensus for the reporting of behavior change interventions. *Annals of Behavioral Medicine* 2013;**46**(1):81-95. [DOI: 10.1007/s12160-013-9486-6]

Michie 2017

Michie S, Thomas J, Johnston M, Aonghusa PM, Shawe-Taylor J, Kelly MP, et al.The Human Behaviour-Change Project: harnessing the power of artificial intelligence and machine learning for evidence synthesis and interpretation. *Implementation Science* 2017;**12**(1):121. [DOI: org/10.1186/ s13012-017-0641-5]

Norris 2020

Norris E, Marques MM, Finnerty AN, Wright AJ, West R, Hastings J, et al.Development of an Intervention Setting Ontology for behaviour change: specifying where interventions take place. *Wellcome Open Research* 2020;**5**:124. [DOI: 10.12688/ wellcomeopenres.15904.1] [PMID: 32964137]

Norris 2021

Norris E, Wright AJ, Hastings J, West R, Boyt N, Michie S.Specifying who delivers behaviour change interventions: development of an Intervention Source Ontology. *Wellcome Open Research* 2021;**6**:77. [DOI: 10.12688/ wellcomeopenres.16682.1] [PMID: 34497878]

Oikonomou 2017

Oikonomou MT, Arvanitis M, Sokolove RL.Mindfulness training for smoking cessation: a meta-analysis of randomized-controlled trials. *Journal of Health Psychology* 2017;**22**(14):1841-50. [DOI: 10.1177/1359105316637667] [PMID: 27044630]

Salmon 2009

Salmon P, Lush E, Jablonski M, Sephton SE.Yoga and mindfulness: clinical aspects of an ancient mind/body practice. *Cognitive and Behavioral Practice* 2009;**16**(1):59-72. [DOI: https://doi.org/10.1016/j.cbpra.2008.07.002]

Schünemann 2021

Schünemann HJ, Higgins JP, Vist GE, Glasziou P, Akl EA, Skoetz N, et al.Chapter 14: Completing 'Summary of findings' tables and grading the certainty of the evidence. In: Higgins JP, Thomas J, Chandler J, Cumpston M, Li T, Page MJ, Welch VA editor(s). Cochrane Handbook for Systematic Reviews of Interventions Version 6.2 (updated February 202a). Cochrane,

CHARACTERISTICS OF STUDIES

Characteristics of included studies [ordered by study ID]

Bloom 2020

Study characteristics

Methods

Study design: RCT

Mindfulness for smoking cessation (Review)

Copyright © 2022 The Authors. Cochrane Database of Systematic Reviews published by John Wiley & Sons, Ltd. on behalf of The Cochrane Collaboration.

2021. Available from training.cochrane.org/handbook/archive/ v6.2/chapter-14.

Segal 2002

Segal ZV, Williams JM, Teasdale JD.Mindfulness-based Cognitive Therapy for Depression: A New Approach to Preventing Relapse. New York: Guilford Press, 2002.

Shiffman 2004

Shiffman S, West R, Gilbert D, SRNT Work Group on the Assessment of Craving and Withdrawal in Clinical Trials.Recommendation for the assessment of tobacco craving and withdrawal in smoking cessation trials. *Nicotine & Tobacco Research* 2004;**6**(4):559-614. [DOI: 10.1080/14622200410001734067]

Shiffman 2005

Shiffman S.Dynamic influences on smoking relapse process. *Journal of Personality* 2005;**73**(6):1715-48. [DOI: 10.1111/j.0022-3506.2005.00364.x]

Taylor 2014

Taylor G, McNeill A, Girling A, Farley A, Lindson-Hawley N, Aveyard P.Change in mental health after smoking cessation: systematic review and meta-analysis. *BMJ* 2014;**348**:g1151. [DOI: https://doi.org/10.1136/bmj.g1151]

Taylor 2021

Taylor GM, Lindson N, Farley A, Leinberger-Jabari A, Sawyer K, te Water Naude R, et al.Smoking cessation for improving mental health. *Cochrane Database of Systematic Reviews* 2021, Issue 3. Art. No: CD013522. [DOI: 10.1002/14651858.CD013522.pub2]

West 2005

West R, Hajek P, Stead L, Stapleton J.Outcome criteria in smoking cessation trials: proposal for a common standard. *Addiction* 2005;**100**(3):299-303. [DOI: 10.1111/ j.1360-0443.2004.00995.x]

West 2017

West R.Tobacco smoking: health impact, prevalence, correlates and interventions. *Psychology & Health* 2017;**32**(8):1018-36. [DOI: 10.1080/08870446.2017.1325890]

WHO 2019

World Health Organization.Tobacco. www.who.int/news-room/ fact-sheets/detail/tobacco (accessed 20 May 2020).

* Indicates the major publication for the study

Bloom 2020 (Continued)	Location: USA						
	Setting: community						
	Recruitment: paper and electronic advertisements						
	Study dates: not reported						
Participants	N = 69						
	Specialist population?: women motivated to quit smoking and concerned about post-cessation weight gain						
	Definition of smoker used: ≥ 5 combustible cpd for at least the past year						
	Participant characteristics: 100% female; average age: 50 years; 74% white; 42% SES; average cpd: 16; nicotine dependence: average FTND 4.8						
Interventions	All participants received CBT, including preparation for quit date, reinforcement, and support for quit- ting, discussion of past and ongoing quit experiences, initiation of self-monitoring, identification of triggers and high-risk situations, development of coping strategies for triggers, obtaining social sup- port, instruction in how to use nicotine patches, and relapse prevention. Recommendations for how to minimise weight gain were brief, de-emphasised, and consistent with standard CBT (e.g. take a walk to cope with craving instead of smoking, eat low-calorie snacks)						
	Comparator						
	CBT + smoking health education. Diet and exercise were mentioned as strategies for health promotion and prevention of disease but no specific recommendations for how to change diet or increase physica activity						
	Mode of delivery: face-to-face (individual and group), telephone						
	Intensity: 9 sessions (1 x 60 min, 8 x 90 min) and 1 phone call (20 min) over 9 weeks						
	Pharmacotherapy: 8 weeks of nicotine patches from quit date, adjusted to individual cpd						
	Type of therapist/provider: each session was co-led by 2 trained group leaders, including a physician, doctoral-level psychologists, and clinical psychology doctoral students						
	BCTs: 1.2 Problem solving; 2.3 Self-monitoring of behaviour; 3.1 Social support; 5.1 Information about health consequences; 11.1 Pharmacological support						
	Intervention						
	CBT + distress tolerance for weight concern. Based on ACT and included: psychoeducation about the relationship between smoking and weight; distress tolerance skills; discussion of weight concern as a barrier to successful initiation of abstinence; and values-oriented living skills targeting reduction of emotional eating after quitting						
	Mode of delivery: face-to-face (individual and group), telephone						
	Intensity: 9 sessions (1 x 60 min, 8 x 90 min) and 1 phone call (20 min) over 9 weeks						
	Pharmacotherapy: 8 weeks of nicotine patches from quit date, adjusted to individual cpd						
	Type of therapist/provider: each session was co-led by 2 trained group leaders, including a physicial doctoral-level psychologists, and clinical psychology doctoral students						
	BCTs: 1.2 Problem solving; 2.3 Self-monitoring of behaviour; 3.1 Social support; 5.1 Information about health consequences; 5.5 Anticipated regret; 11.1 Pharmacological support						
Outcomes	Definition of abstinence: 7-day point prevalence						
	Longest follow-up: 6 months						

Mindfulness for smoking cessation (Review)



Bloom 2020 (Continued)	
	Biochemical verification: CO ≤ 6 ppm
	Other relevant outcomes reported: negative affect
Notes	Relevant comparisons: distress tolerance for weight concern + CBT + NRT vs health education + CBT + NRT
	Funding source: National Institute on Drug Abuse (grant number K23DA035288)
	Author conflicts of interest: "RAB has equity ownership in Health behaviour Solutions, Inc., which is developing products for tobacco cessation that are not related to this study. The terms of this arrangement have been reviewed and approved by the University of Texas at Austin in accordance with its policy on objectivity in research. The other authors have no interests to declare."

Risk of bias

Bias	Support for judgement	
Random sequence genera- tion (selection bias)	Unclear risk	Stated randomised but method not specified
Allocation concealment (selection bias)	Unclear risk	Concealment not reported
Blinding of outcome as- sessment (detection bias) All outcomes	Low risk	Abstinence biochemically verified
Incomplete outcome data (attrition bias) All outcomes	Low risk	At 6-month follow-up 21.2% (7/33) were lost to follow-up in the intervention group and 22.2% (8/36) in the control group
Selective reporting (re- porting bias)	Unclear risk	No protocol available

Bock 2012

Study characteristic	S
Methods	Study design: RCT
	Location: USA
	Setting: community
	Recruitment: advertisements in local newspapers, websites and television, flyers posted at physicians' offices and stores
	Study dates: 2007-10
Participants	N = 55
	Specialist population?: women
	Definition of smoker used: ≥ 5 cpd
	Participant characteristics: 100% female; average age: 4 years; 82% white; 35% college graduate; average cpd: 16; nicotine dependence: average FTND 5.0

Mindfulness for smoking cessation (Review)



Bock 2012 (Continued)

Interventions

All participants were provided with an 8-week group CBT programme for smoking cessation, including quit day in week 2, self-monitoring, stimulus control, coping with high-risk situations, and stress management for smoking cessation. The programme also focused on topics of concern to women when quitting, including healthy eating, weight management, and balancing multiple roles and multiple demands.

Comparator

Group CBT + wellness classes

Mode of delivery: face-to-face (group)

Intensity: 8 CBT sessions (x 1 h) and 16 wellness classes (x 1 h) over 8 weeks

Pharmacotherapy: none provided, but participants were permitted to use NRT or other smoking cessation medications in conjunction with the programme

Type of therapist/provider: wellness: PhD psychologist; CBT: psychologist with > 10 years' experience in conducting smoking cessation groups

BCTs: 1.1 Goal setting (behaviour); 1.2 Problem solving; 2.3 Self-monitoring of behaviour; 3.1 Social support (unspecified)

Intervention:

Group CBT + Vinyasa yoga

Mode of delivery: face-to-face (group)

Intensity: 8 CBT sessions (x 1 h) and 16 yoga classes (x 1 h) over 8 weeks

Pharmacotherapy: none provided, but participants were permitted to use NRT or other smoking cessation medications in conjunction with the programme

Type of therapist/provider

- yoga: certified yoga instructors with > 15 years' experience and who were trained in the Vinyasa style
- CBT: psychologist with > 10 years' experience in conducting smoking cessation groups

BCTs: 1.1 Goal setting (behaviour); 1.2 Problem solving; 2.3 Self-monitoring of behaviour; 3.1 Social support (unspecified); 12.6 Body changes

 Outcomes
 Definition of abstinence: 7-day point prevalence

 Longest follow-up: 6 months
 Longest follow-up: 6 months

 Biochemical verification: salivary cotinine < 15 ng/mL</td>
 Other relevant outcomes reported: depression, anxiety, general well-being

 Notes
 Relevant comparisons: Vinyasa yoga + CBT vs wellness classes + CBT

 Funding source: National Center for Complementary and Alternative Medicine (AT003669)

 Author conflicts of interest: "No competing financial interests exist for any of the authors."

Bias	Authors' judgement	Support for judgement
Random sequence genera- tion (selection bias)	Unclear risk	Stated randomised but method not specified

Mindfulness for smoking cessation (Review)

Bock 2012 (Continued)

Allocation concealment (selection bias)	Unclear risk	Concealment not reported
Blinding of outcome as- sessment (detection bias) All outcomes	Low risk	Abstinence biochemically validated
Incomplete outcome data (attrition bias) All outcomes	Unclear risk	Attrition not reported
Selective reporting (re- porting bias)	High risk	Mental health outcomes not reported in paper as specified in protocol

Bock 2019

Study characteristics					
Methods	Study design: RCT				
	Location: USA				
	Setting: community				
	Recruitment: advertisements on local radio stations and websites, flyers and brochures at physician's offices and stores				
	Study dates: not reported				
Participants	N = 227				
	Specialist population?: no				
	Definition of smoker used: ≥ 5 cpd				
	Participant characteristics: 56% female; average age: 46 years; 86% white; 28% high school educatio or less; average cpd: 17; nicotine dependence: average FTND 4.9				
Interventions	All participants were provided with an 8-week group CBT programme for smoking cessation, including planning for a targeted quit day (week 4), handling smoking triggers, coping with cravings, and manag ing withdrawal.				
	Comparator				
	Group CBT + wellness classes				
	Mode of delivery: face-to-face (group)				
	Intensity: 8 CBT sessions (x 1 h) and 16 wellness classes (x 1 h) over 8 weeks				
	Pharmacotherapy: none provided, but participants were permitted to use NRT or other smoking ces- sation medications in conjunction with the programme				
	Type of therapist/provider				
	 smoking cessation counselling: PhD-level psychologists wellness: wellness counsellor or other healthcare professional (e.g. sleep expert) 				
	BCTs: 1.1 Goal setting (behaviour), 1.2 Problem solving, 3.1 Social support, 12.6 Body changes				

Mindfulness for smoking cessation (Review)

Bock 2019 (Continued)	Intervention
	Group CBT + Iyengar yoga
	Mode of delivery: face-to-face (group)
	Intensity: 8 CBT sessions (x 1 h) and 16 yoga classes (x 1 h) over 8 weeks
	Pharmacotherapy: none provided, but participants were permitted to use NRT or other smoking ces- sation medications in conjunction with the programme
	Type of therapist/provider
	 smoking cessation counselling: PhD-level psychologists yoga: certified Iyengar instructors with > 15 years' experience
	BCTs: 1.1 Goal setting (behaviour), 1.2 Problem solving; 3.1 Social support (unspecified)
Outcomes	Definition of abstinence: continuous (based on 7-day point prevalence at end of treatment and fol- low-up)
	Longest follow-up: 6 months
	Biochemical verification: CO < 10 ppm or salivary cotinine < 15 mg/mL
	Other relevant outcomes reported: none
Notes	Relevant comparisons: Iyengar yoga + CBT vs wellness classes + CBT
	Funding source: National Institutes of Health, National Center for Complementary and Integrative Health (R01 AT006948)

Author conflicts of interest: "The authors have no competing financial interests to declare."

Risk of bias

Bias Authors' judgement Support for judgement					
Random sequence genera- tion (selection bias)	Low risk	Quote [protocol]: "The randomization scheme generated by the study statis- tician uses a permuted block randomization procedure, with small, random sized blocks. Randomization is stratified based on gender and level of nicotine dependence."			
Allocation concealment (selection bias)	Unclear risk	Concealment not reported			
Blinding of outcome as- sessment (detection bias) All outcomes	Low risk	Abstinence biochemically verified			
Incomplete outcome data (attrition bias) All outcomes	Low risk	At 6-month follow-up 6.2% (7/113) were lost to follow-up in the intervention group and 4.4% (5/114) in the control group			
Selective reporting (re- porting bias)	Low risk	Prespecified outcomes reported			

Mindfulness for smoking cessation (Review)

Copyright © 2022 The Authors. Cochrane Database of Systematic Reviews published by John Wiley & Sons, Ltd. on behalf of The Cochrane Collaboration.



Bricker 2014a

Study characteristics					
Methods	Study design: RCT				
	Location: USA				
	Setting: community				
	Recruitment: uninsured callers to the South Carolina State Quitline				
	Study dates: 2012-13				
Participants	N = 121				
	Specialist population?: uninsured				
	Definition of smoker used: ≥ 10 cpd for at least the past 12 months				
	Participant characteristics: 69% female; average age: 39 years; 73% white; 55% high school education or less; nicotine dependence: 71% HSI score ≥ 4; 39% positive depression screen				
Interventions	Comparator: standard CBT-based counselling intervention offered through the South Carolina State Quitline				
	Mode of delivery: telephone				
	Intensity: 5 calls (1 x 30 min, 4 x 15 min)				
	Pharmacotherapy: 2 weeks of nicotine patch or gum (participant's choice)				
	Type of therapist/provider: bachelor's- or master's-level providers with ≥ 3 years of general coun- selling experience and > 100 h of training				
	BCTs: 1.2 Problem solving, 1.4 Action planning, 3.1 Social support (unspecified), 11.1: Pharmacological support, 12.4 Distraction				
	Intervention: ACT programme				
	 The acceptance components taught skills in increasing willingness to experience urges that cue smoking changing the function of smoking urges responding differently to smoking urges (e.g. noticing and not acting on urges). The commitment components focused on helping individuals articulate the values guiding quitting and taking actions to quit guided by those values 				
	Mode of delivery: telephone				
	Intensity: 5 calls (1 x 30 min, 4 x 15 min)				
	Pharmacotherapy: 2 weeks of nicotine patch or gum (participant's choice)				
	Type of therapist/provider: bachelor's- or master's-level providers with ≥ 3 years of general coun- selling experience and > 100 h of training				
	BCTs: 1.4 Action planning, 3.1 Social support (unspecified), 11.1: Pharmacological support				
Outcomes	Definition of abstinence: 30-day point prevalence				
	Longest follow-up: 6 months				
	Biochemical verification: none				
	Other relevant outcomes reported: none				

Mindfulness for smoking cessation (Review)



Bricker 2014a (Continued)

Notes

Relevant comparisons: ACT (telephone) + NRT vs CBT (quitline) + NRT

Funding source: National Institute on Drug Abuse (R21DA030646)

Author conflicts of interest: "In 2011 Dr. Heffner served as a consultant for Pfizer."

Risk of bias

Bias Authors' judgement Support for judgement			
Random sequence genera- Low risk Randomised by automated algorit tion (selection bias)		Randomised by automated algorithm	
Allocation concealment (selection bias)	Low risk	Quote: "Randomized study arm assignments were computer generated and concealed from participants after eligibility was determined and consent for participation was obtained. Neither research staff nor participants had access to upcoming randomized study arm assignments"	
Blinding of outcome as- sessment (detection bias) All outcomes	Low risk	Abstinence self-reported but no face-to-face contact so no difference in inten- sity; differential report unlikely	
Incomplete outcome data (attrition bias) All outcomes	Low risk	At 6-month follow-up 27.1% (16/59) were lost to follow-up in the intervention group and 38.7% (24/62) in the control group	
Selective reporting (re- porting bias)	Low risk	Prespecified outcomes reported	

Bri	icł	ker	20)1	8

Study characteristics	5
Methods	Study design: RCT
	Location: USA
	Setting: online
	Recruitment: targeted Facebook adverts, an online survey panel, search engine results, friends/family referral, Google ads, and earned media
	Study dates: 2014-19
Participants	N = 2637
	Specialist population?: no
	Definition of smoker used: ≥ 5 cpd for the last year
	Participant characteristics: 79% female; average age: 46 years; 73% white; 28% high school education or less; nicotine dependence: average FTND 5.6; 56% current depressive symptoms; 34% current anxiety symptoms; 48% current panic disorder symptoms; 53% current PTSD symptoms; 30% current social anxiety symptoms
Interventions	Comparator: Smokefree online quit programme available for 12 months
	Intensity: up to 4 daily messages (via text or email) designed to encourage logging in for 28 days after randomisation, unless they opted out

Mindfulness for smoking cessation (Review)

Bricker 2018 (Continued)	Mode of delivery: website
	Pharmacotherapy: none
	Type of therapist/provider: N/A
	BCTs: 1.2 Problem solving, 1.4 Action planning, 5.1 Information about health consequences
	Intervention: WebQuit online ACT programme with attached online forum available for 12 months
	Intensity: up to 4 daily messages (via text or email) designed to encourage logging in for 28 days after randomisation, unless they opted out
	Mode of delivery: website
	Pharmacotherapy: none
	Type of therapist/provider: N/A
	BCTs: 1.4 Action planning, 2.3 Self-monitoring of behaviour
Outcomes	Definition of abstinence: 30-day point prevalence
	Longest follow-up: 12 months
	Biochemical verification: none
	Other relevant outcomes reported: none
Notes	Relevant comparisons: ACT online programme (WebQuit) vs Smokefree online programme
	Funding source: National Cancer Institute (R01 CA166646; R01CA192849); National Institute on Drug Abuse (R01 DA038411)
	Author conflicts of interest: "In July 2016, Dr. Jonathan Bricker was a consultant to Glaxo Smith Kline, the makers of a nicotine replacement therapy. He now serves on the Scientific Advisory Board of Chrono Therapeutics, the makers of a nicotine replacement therapy device. Other authors have no dec- larations."

Risk of bias

Bias	Authors' judgement	Support for judgement
Random sequence genera- tion (selection bias)	Low risk	Quote: "Using randomly permuted block randomization, stratified by daily smoking frequency (≤ 20 vs. ≥ 21), education (\leq high school vs. \geq some college), and gender (male vs. female)."
Allocation concealment (selection bias)	Low risk	Quote: "Random assignments were concealed from participants until after study eligibility, consent, and baseline data was obtained. Neither research staff nor study participants had access to upcoming randomized study arm as- signments."
Blinding of outcome as- sessment (detection bias) All outcomes	Low risk	Abstinence self-reported but no face-to-face contact so no difference in inten- sity; differential report unlikely
Incomplete outcome data (attrition bias) All outcomes	Low risk	At 12-month follow-up 13.5% (178/1319) were lost to follow-up in the interven- tion group and 11.4% (150/1318) in the control group
Selective reporting (re- porting bias)	Low risk	Prespecified outcomes reported

Mindfulness for smoking cessation (Review)



Bricker 2020

Study design: RCT Location: USA Setting: online Recruitment: nationally via Facebook ads, a survey sampling company, search engine results, and referral from friends and family Study dates: 2017-19 N = 2415 Specialist population?: no Definition of smoker used: ≥ 5 cpd for at least the past year Participant characteristics: 70% female; average age: 38 years; 69% white; 41% high school education or less; nicotine dependence: average FTND 5.9; 48.5% positive depression screen Comparator: QuitGuide smartphone app including content on motivations to quit, preparing to quit (including quit plan, triggers, social support, and advice on pharmacotherapy), avoiding cravings, and remaining abstinent
Setting: online Recruitment: nationally via Facebook ads, a survey sampling company, search engine results, and referral from friends and family Study dates: 2017-19 N = 2415 Specialist population?: no Definition of smoker used: ≥ 5 cpd for at least the past year Participant characteristics: 70% female; average age: 38 years; 69% white; 41% high school education or less; nicotine dependence: average FTND 5.9; 48.5% positive depression screen Comparator: QuitGuide smartphone app including content on motivations to quit, preparing to quit (including quit plan, triggers, social support, and advice on pharmacotherapy), avoiding cravings, and
Recruitment: nationally via Facebook ads, a survey sampling company, search engine results, and referral from friends and family Study dates: 2017-19 N = 2415 Specialist population?: no Definition of smoker used: ≥ 5 cpd for at least the past year Participant characteristics: 70% female; average age: 38 years; 69% white; 41% high school education or less; nicotine dependence: average FTND 5.9; 48.5% positive depression screen Comparator: QuitGuide smartphone app including content on motivations to quit, preparing to quit (including quit plan, triggers, social support, and advice on pharmacotherapy), avoiding cravings, and
<pre>ferral from friends and family Study dates: 2017-19 N = 2415 Specialist population?: no Definition of smoker used: ≥ 5 cpd for at least the past year Participant characteristics: 70% female; average age: 38 years; 69% white; 41% high school education or less; nicotine dependence: average FTND 5.9; 48.5% positive depression screen Comparator: QuitGuide smartphone app including content on motivations to quit, preparing to quit (including quit plan, triggers, social support, and advice on pharmacotherapy), avoiding cravings, and</pre>
N = 2415 Specialist population?: no Definition of smoker used: ≥ 5 cpd for at least the past year Participant characteristics: 70% female; average age: 38 years; 69% white; 41% high school education or less; nicotine dependence: average FTND 5.9; 48.5% positive depression screen Comparator: QuitGuide smartphone app including content on motivations to quit, preparing to quit (including quit plan, triggers, social support, and advice on pharmacotherapy), avoiding cravings, and
Specialist population?: no Definition of smoker used: ≥ 5 cpd for at least the past year Participant characteristics: 70% female; average age: 38 years; 69% white; 41% high school education or less; nicotine dependence: average FTND 5.9; 48.5% positive depression screen Comparator: QuitGuide smartphone app including content on motivations to quit, preparing to quit (including quit plan, triggers, social support, and advice on pharmacotherapy), avoiding cravings, and
 Definition of smoker used: ≥ 5 cpd for at least the past year Participant characteristics: 70% female; average age: 38 years; 69% white; 41% high school education or less; nicotine dependence: average FTND 5.9; 48.5% positive depression screen Comparator: QuitGuide smartphone app including content on motivations to quit, preparing to quit (including quit plan, triggers, social support, and advice on pharmacotherapy), avoiding cravings, and
 Participant characteristics: 70% female; average age: 38 years; 69% white; 41% high school education or less; nicotine dependence: average FTND 5.9; 48.5% positive depression screen Comparator: QuitGuide smartphone app including content on motivations to quit, preparing to quit (including quit plan, triggers, social support, and advice on pharmacotherapy), avoiding cravings, and
or less; nicotine dependence: average FTND 5.9; 48.5% positive depression screen Comparator: QuitGuide smartphone app including content on motivations to quit, preparing to quit (including quit plan, triggers, social support, and advice on pharmacotherapy), avoiding cravings, and
(including quit plan, triggers, social support, and advice on pharmacotherapy), avoiding cravings, and
Mode of delivery: smartphone app
Pharmacotherapy: none
BCTs: 1.1 Goal setting (behaviour), 1.2 Problem solving, 3.1 Social support (unspecified), 5.1 Informa- tion about health consequences, 8.2 Behaviour substitution
Intervention: iCanQuit smartphone app; ACT programme teaching skills for coping with urges, staying motivated and preventing relapse, and including advice on pharmacotherapy
Mode of delivery: smartphone app
Pharmacotherapy: none
BCTs: 1.1 Goal setting (behaviour), 1.2 Problem solving, 2.3 Self-monitoring of behaviour, 4.1 Instruc- tion on how to perform behaviour (where to and what NRTs)
Definition of abstinence: prolonged
Longest follow-up: 12 months
Biochemical verification: none
Other relevant outcomes reported: none
Relevant comparisons: ACT app (iCanQuit) vs QuitGuide app
Funding source: National Cancer Institute (R01CA192849)
Author conflicts of interest: "Dr Bricker reported receiving grants from the National Cancer Institute during the conduct of the study; serving on the scientific advisory board for and receiving personal fees from Chrono Therapeutics outside the submitted work; and reported that the Fred Hutchinson Cancer Research Center has applied for a US patent that pertains to the content of the iCanQuit application. 2Morrow, Inc, a Kirkland, Washington–based software company, has licensed this technology from the Fred Hutchinson Cancer Research Center. Dr Bricker had no personal financial relationships with this

Mindfulness for smoking cessation (Review)

Bricker 2020 (Continued)

patent application, the licensing agreement, or 2Morrow, Inc. Ms Mull reported receiving grants from the National Institutes of Health/National Cancer Institute during the conduct of the study. Dr Heffner reported receiving nonfinancial support from Pfizer outside the submitted work. None of the authors has a financial relationship with the iCanQuit application and thus will not receive any compensation when it becomes publicly available. No other disclosures were reported."

Risk of bias

Bias	Authors' judgement	Support for judgement
Random sequence genera- tion (selection bias)	Low risk	Quote: "The random allocation sequence was generated by a database man- ager and implemented automatically by the study website."
Allocation concealment (selection bias)	Low risk	Quote: "Random assignments were concealed from participants throughout the trial. The random allocation sequence was generated by a database man- ager and implemented automatically by the study website. Neither research staff nor study participants had access to upcoming randomized study group assignments."
Blinding of outcome as- sessment (detection bias) All outcomes	Low risk	Abstinence self-reported but no face-to-face contact so no difference in inten- sity; differential report unlikely
Incomplete outcome data (attrition bias) All outcomes	Low risk	At 12-month follow-up 30.9% (375/1214) were lost to follow-up in the interven- tion group and 27.5% (330/1201) in the control group
Selective reporting (re- porting bias)	Low risk	Prespecified outcomes reported

Brown 2013	
Study characteristics	
Methods	Study design: RCT
	Location: USA
	Setting: unclear, recruitment from community
	Recruitment: newspaper and radio advertisements targeting smokers who had "previous difficulty quitting for even short periods of time"
	Study dates: not reported
Participants	N = 49
	Specialist population?: smokers with a history of early lapse (< 72 h post-quit)
	Definition of smoker used: ≥ 15 cpd for at least the past 3 years
	Participant characteristics: 49% female; average age: 48 years; 90% white; 33% high school education or less; average cpd: 22; nicotine dependence: average FTND 6.3; 29% one or more depressive episodes
Interventions	Comparator: standard treatment covering self-monitoring, identifying triggers, developing self-man- agement strategies for coping with triggers, and relapse prevention skills
	Mode of delivery: face-to-face (group), telephone

Mindfulness for smoking cessation (Review)



Grown 2013 (Continued)	Intensity: 6 face-to-fac	e group sessions (x 90 min) and 1 phone call (20 min) over 6 weeks
	Pharmacotherapy: 8 \	weeks of nicotine patches from quit date (4 weeks x 21 mg, 2 x 14 mg, 2 x 7 mg)
	Type of therapist/pro	vider: doctoral-level psychologists or trainees (trained by senior investigators)
	BCTs: 1.2 Problem solv cological support	ring, 2.3 Self-monitoring of behaviour, 8.2 Behaviour substitution; 11.1 Pharma-
		tolerance treatment. This included exercises aimed at increasing participants' hile maintaining a focus on the valued life goals associated with quitting smok-
	Mode of delivery: face	e-to-face (individual and group)
	Intensity: 6 individual	sessions (x 50 min) and 9 group sessions (x 2 h) over 8 weeks
	Pharmacotherapy: 8 \	weeks of nicotine patches from quit date (4 weeks x 21 mg, 2 x 14 mg, 2 x 7 mg)
	Type of therapist/pro	vider: doctoral-level psychologists or trainees (trained by senior investigators)
	BCTs: 7.3 Reduce prom	npts/cues: 'nicotine fading', 11.1 pharmacological support
Outcomes	Definition of abstinen	ice: 7-day point prevalence
	Longest follow-up: 6 r	nonths
	Biochemical verificat	ion: CO ≤ 5 ppm and cotinine ≤ 10 ng/mL
	Other relevant outco	mes reported: negative affect
Notes	Relevant comparison	s: distress tolerance training + NRT vs standard treatment + NRT
	Funding source: Natio	nal Institute on Drug Abuse (DA017332)
	Author conflicts of int	t erest: "None declared"
Risk of bias		
Bias	Authors' judgement	Support for judgement
Random sequence genera- tion (selection bias)	Unclear risk	Method not reported
Allocation concealment (selection bias)	Unclear risk	Concealment not reported
Blinding of outcome as- sessment (detection bias) All outcomes	Low risk	Abstinence biochemically verified
Incomplete outcome data (attrition bias) All outcomes	Low risk	At 6-month follow-up 7.4% (2/27) were lost to follow-up in the intervention group and 4.8% (1/21) in the control group
Selective reporting (re- porting bias)	Unclear risk	No protocol available

Mindfulness for smoking cessation (Review)

Copyright © 2022 The Authors. Cochrane Database of Systematic Reviews published by John Wiley & Sons, Ltd. on behalf of The Cochrane Collaboration.



Davis 2014a

Study characteristics	
Methods	Study design: RCT
	Location: USA
	Setting: community
	Recruitment: advertisements on television, newspaper, and flyers, with ad placement in low-SES neighbourhoods
	Study dates: 2010-13
Participants	N = 196
	Specialist population?: moderately low SES
	Definition of smoker used: ≥ 5 cpd
	Participant characteristics: 50% female; average age: 42 years; 77% white; 49% high school educatior or less; average cpd: 16; average number of years smoked: 22
Interventions	Comparator: smoking cessation counselling through the Wisconsin Tobacco Quit Line
	Mode of delivery: telephone
	Intensity: encouraged to make repeated calls to the Quit Line, one visit to study centre to collect nico- tine patches
	Pharmacotherapy: 4 weeks of nicotine patches (21 mg) from quit date
	Type of therapist/provider: not reported
	BCTs: 1.1 Goal setting (behaviour), 11.1 Pharmacological support
	Intervention: Mindfulness Training for Smokers (MTS)
	Mode of delivery: face-to-face (group), video
	Intensity: 10 sessions (total of 32 h) over 8 weeks
	Pharmacotherapy: 4 weeks of nicotine patches (21 mg) from quit date
	Type of therapist/provider: instructors with no formal addiction training, but with successful comple- tion of the 2-day MTS Instructor Training Course
	BCTs: 1.2 Problem solving, 3.1 Social support, 4.1 Instruction on how to perform behaviour, 11.1 Pharmacological support, 11.2 Reducing negative emotions, 12.6 Body changes
Outcomes	Definition of abstinence: continuous
	Longest follow-up: 6 months
	Biochemical verification: CO < 7 ppm
	Other relevant outcomes reported: none
Notes	Relevant comparisons: mindfulness training + NRT vs quit line counselling + NRT
	Funding source: National Institute on Drug Abuse (K23DA022471)
	Author conflicts of interest: Not reported

Risk of bias

Mindfulness for smoking cessation (Review)



Davis 2014a (Continued)

Bias	Authors' judgement	Support for judgement
Random sequence genera-	Unclear risk	Insufficient detail to make a judgment
tion (selection bias)		Quote: "Consented individuals were asked to complete baseline assessment visit (carbon monoxide (CO) breath testing and self-report measures) and then undergo randomization via random draws to either the Control Group (Quit Line + 4 weeks Nicotine Replacement Therapy (NRT)) or MTS (MTS + 4 weeks NRT)"
Allocation concealment (selection bias)	Unclear risk	Concealment not reported
Blinding of outcome as- sessment (detection bias) All outcomes	Low risk	Abstinence biochemically verified
Incomplete outcome data (attrition bias) All outcomes	High risk	Attrition was high in both groups: 78.1% (82/105) in the intervention group and 64.8% (59/91) in the control group
Selective reporting (re- porting bias)	Low risk	Prespecified abstinence outcomes were reported. However, the depression, anxiety and stress outcome (DASS) was not reported for both arms

Davis 2014b

Study characteristics	
Methods	Study design: RCT
	Location: USA
	Setting: community
	Recruitment: advertisements placed on television, newspaper, and flyers (targeted in low-SES areas)
	Study dates: 2011-12
Participants	N = 135
	Specialist population?: people living in low-SES areas
	Definition of smoker used: ≥ 5 cpd, uses no other tobacco products
	Participant characteristics: 47% female; average age: 45 years; 88% white; 35% high school education or less; average cpd: 18; nicotine dependence: average FTND 4.8
Interventions	Comparator: American Lung Association's Freedom from Smoking (FFS) programme, enhanced to match the Mindfulness Training for Smokers (MTS) intervention more closely (FFS-E)
	Mode of delivery: face-to-face (group), video, audio recording
	Intensity: 24 h over 7 weeks
	Pharmacotherapy: 2 weeks of nicotine patches from quit date
	Type of therapist/provider: master's degree in psychology, no specialised training or certification in addiction therapy (FFS instructors are typically laypeople), provided with a 2-day FFS-E teacher-training course

Mindfulness for smoking cessation (Review)

Davis 2014b (Continued)		
	BCTs: 1.1 Goal setting (behaviour): set a quit plan, 11.1 Pharmacological support, 12.6 Body changes
	Intervention: Mindfulr	ness Training for Smokers (MTS)
	Mode of delivery: face	-to-face (group), video, audio recording
	Intensity: 7 classes (x 2	2.5 h) and a quit day retreat (6.5 h) over 7 weeks (total 24 h)
	Pharmacotherapy: 2 v	veeks of nicotine patches from quit date
		vider: master's degree in psychology (except for one who had a PhD in Sociol- ining or certification in addiction therapy, provided with a 2-day MTS teacher-
		ing, 3.1 Social support (unspecified), 4.1 Instruction on how to perform behav- gical support, 11.2 Reducing negative emotions, 12.6 Body changes
Outcomes	Definition of abstinen	ce: 7-day point prevalence
	Longest follow-up: 6 r	nonths
	Biochemical verificati	i on: CO < 7 ppm
	Other relevant outcor	nes reported: stress
Notes	Relevant comparison	s: mindfulness training + NRT vs Freedom From Smoking programme + NRT
	Funding source: Natio	nal Institute on Drug Abuse (K23 DA022471)
	Author conflicts of int	erest: not reported
Risk of bias		
Bias	Authors' judgement	Support for judgement
Random sequence genera- tion (selection bias)	Unclear risk	Method not reported

Allocation concealment (selection bias)	Unclear risk	Concealment not reported
Blinding of outcome as- sessment (detection bias) All outcomes	Low risk	Abstinence biochemically verified
Incomplete outcome data (attrition bias) All outcomes	High risk	Attrition was high in both groups: 57.4% (39/68) in the intervention group and 55.2% (37/67) in the control group
Selective reporting (re- porting bias)	Low risk	Prespecified outcomes reported

de Souza 2020

Study design: RCT
Location: Brazil

Mindfulness for smoking cessation (Review)

de Souza 2020 (Continued)	Setting: outpatient public health tobacco treatment service
	Recruitment: by phone from a waiting list of an outpatient public health tobacco treatment service
	Study dates: 2012-16
Participants	N = 86
	Specialist population?: no
	Definition of smoker used: ≥ 10 cpd
	Participant characteristics: 80% female; average age: 50 years; 85% high school education or less; 33.7% average cpd ≥ 20
Interventions	Comparator: standard treatment (CBT + maintenance sessions)
	Mode of delivery: unclear
	Intensity:
	 smoking cessation phase: 4 weekly CBT sessions (x 90 min; smoking cessation phase) maintenance phase: 6 CBT sessions between weeks 6 and 48
	Pharmacotherapy: choice of NRT or bupropion
	Type of therapist/provider: physician with experience treating smoking and with training in the stan- dard treatment approach
	BCTs: 5.1 Information about health consequences, 11.1 Pharmacological support
	Intervention: standard treatment (CBT + maintenance sessions) + mindfulness-based relapse preven- tion (MBRP)
	Mode of delivery: group sessions, audio CD
	Intensity:
	 smoking cessation phase: 4 weekly CBT sessions (x 90 min; smoking cessation phase) maintenance phase: 6 CBT sessions between weeks 6 and 48 + 8 weekly group MBRP sessions (x 2 h)
	Pharmacotherapy: choice of NRT or bupropion
	Type of therapist/provider: certified MBRP instructor who had received MBRP training; physician with experience treating smoking and with training in the standard treatment approach
	BCTs: 1.2 Problem solving, 2.3 Self-monitoring (behaviour), 5.1 Information about health consequences, 11.1 Pharmacological support, 12.6 Body changes
Outcomes	Definition of abstinence: CO < 10 ppm
	Longest follow-up: 6 months
	Biochemical verification: CO < 10 ppm
	Other relevant outcomes reported: depression, anxiety, positive and negative affect
Notes	Relevant comparisons: mindfulness-based relapse prevention + CBT + NRT/bupropion vs CBT + NRT/ bupropion
	Funding source: Fundação de Amparo à Pesquisa do Estado de São Paulo (2013/02316-5), Consel- ho Nacional de Desenvolvimento Científico e Tecnológico (870470/1997-3), Fundação de Amparo à Pesquisa do Estado de Minas Gerais (APQ-04279-10) and Coordenação de Aperfeiçoamento de Pessoal de Nível Superior (552452/2011)

Mindfulness for smoking cessation (Review)



de Souza 2020 (Continued)

Author conflicts of interest: "None declared."

Risk	of	bias
------	----	------

Bias	Authors' judgement	Support for judgement
Random sequence genera- tion (selection bias)	Unclear risk	Method not reported
Allocation concealment (selection bias)	Unclear risk	Concealment not reported
Blinding of outcome as- sessment (detection bias) All outcomes	Low risk	Abstinence biochemically verified
Incomplete outcome data (attrition bias) All outcomes	High risk	Attrition was high in both groups: at 24-week follow-up 75.0% (33/44) were lost to follow-up in the intervention group and 78.6% (33/42) in the control group
Selective reporting (re- porting bias)	High risk	Some prespecified outcomes not reported (dependence, maintenance of ab- stinence at 12 months, change in smoking urges)

Garrison 2020

Study characteristics			
Methods	Study design: RCT		
	Location: USA		
	Setting: online		
	Recruitment: online ads on Google, Reddit and smokefree.gov website, social media posts, word of mouth, and blog posts		
	Study dates: 2014-16		
Participants	N = 325		
	Specialist population?: no		
	Definition of smoker used: ≥ 5 cpd, ≤ 3 months past-year abstinence		
	Participant characteristics: 72% female; average age: 41 years; 81% white; 16% high school education or less; average cpd: 16		
Interventions	Comparator: experience sampling (ES) only		
	Mode of delivery: smartphone app		
	Intensity: 22 days of check-ins 6 x a day		
	Pharmacotherapy: none		
	BCTs: 2.3 Self-monitoring of behaviour		
	Intervention: mobile mindfulness training with experience sampling (MMT-ES)		
	Mode of delivery: smartphone app		

Mindfulness for smoking cessation (Review)

Intensity: 22 days of training modules (5–15 min/d)		
Pharmacotherapy: none		
BCTs: 2.3 Self-monitoring of behaviour, 2.4 Self-monitoring of outcome(s) of behaviour, 12.6 Body changes: body scan		
Definition of abstinence: 7-day point prevalence		
Longest follow-up: 6 months		
Biochemical verification: CO < 10 ppm verified by video by a blinded researcher		
Other relevant outcomes reported: none		
Relevant comparisons: mobile mindfulness training app + experience sampling vs experience sampling vs experience sampling		
Funding source: American Heart Association [14CRP18200010] and National Institute on Drug Abuse grant [K12DA00167]		
Author conflicts of interest: "Judson A. Brewer and Prasanta Pal own stock in Claritas Mindsciences, the company that developed the apps used in this study. All other authors declare that they have no competing interests."		
_		

Bias	Authors' judgement	Support for judgement
Random sequence genera- tion (selection bias)	Unclear risk	Method not reported
Allocation concealment (selection bias)	Unclear risk	Concealment not reported
Blinding of outcome as- sessment (detection bias) All outcomes	Low risk	Abstinence biochemically verified
Incomplete outcome data (attrition bias) All outcomes	Low risk	At 6-month follow-up 21.7% (31/143) were lost to follow-up in the intervention group and 25.4% (47/185) in the control group
Selective reporting (re- porting bias)	Low risk	Prespecified abstinence outcomes were reported. However, 4-item Perceived Stress Scale (PSS) was not reported

Gaskins 2015

Study characteristics	
Methods	Study design: RCT
	Location: USA
	Setting: community
	Recruitment: advertisements on radio and local newspapers, flyers in local papers and posted at local venues (e.g. pharmacies, supermarkets), and brief descriptions of the study listed in guides published by local yoga studios

Mindfulness for smoking cessation (Review)



askins 2015 (Continued)	Study dates: 2009-11		
Participants	N = 38		
	Specialist population?: men		
	Definition of smoker used: ≥ 5 cpd for the past year		
	Participant characteristics: 0% female; average age: 40 years; 95% white; 11% less than high school education; 13% household income < USD 10,000; average cpd: 19; nicotine dependence: average FTND 4.8		
Interventions	Comparator: CBT + wellness classes		
	Mode of delivery: face-to-face (individual), written materials, video		
	Intensity: 8 CBT sessions (x 30 min) each followed by a brief wellness discussion over 8 weeks		
	Pharmacotherapy: none		
	Type of therapist/provider: CBT: doctoral-level counsellor; wellness: smoking counsellor		
	BCTs: 1.1 Goal setting (behaviour), 1.2 Problem solving, 2.3 Self monitoring of behaviour, 3.1 Social support, 11.2 Reduce negative emotions		
	Intervention: CBT + Vinyasa yoga		
	Mode of delivery: face-to-face (individual CBT, group yoga)		
	Intensity: 16 Vinyasa yoga classes (x 60–90 min) and 8 CBT sessions (x 30 min) over 8 weeks		
	Pharmacotherapy: none		
	Type of therapist/provider: CBT: doctoral-level counsellor; yoga: certified yoga instructors		
	BCTs: 1.1 Goal setting (behaviour), 1.2 Problem solving, 2.3 Self-monitoring of behaviour, 3.1 Social support (unspecified), 11.2 Reduce negative emotions, 12.6 Body changes (yoga and relaxation)		
Outcomes	Definition of abstinence: 7-day point prevalence		
	Longest follow-up: 6 months		
	Biochemical verification: CO < 8 ppm		
	Other relevant outcomes reported: depression, anxiety		
Notes	Relevant comparisons: Vinyasa yoga + CBT vs wellness classes + CBT		
	Funding source: National Institutes of Health, National Center for Complementary, and Alternative Medicine (R21AT003669)		
	Author conflicts of interest: "Ronnesia B. Gaskins, Ernestine Jennings, Herpreet Thind, Joseph Fava, Santina Horowitz, Ryan Lantini, Bruce M. Becker, and Beth C. Bock declare that they have no conflict of interest."		
Risk of bias			
Bias	Authors' judgement Support for judgement		
Random sequence genera- tion (selection bias)	Unclear risk Method not reported		

Mindfulness for smoking cessation (Review)

Gaskins 2015 (Continued)

Allocation concealment (selection bias)	Unclear risk	Concealment not reported
Blinding of outcome as- sessment (detection bias) All outcomes	Low risk	Abstinence biochemically verified
Incomplete outcome data (attrition bias) All outcomes	High risk	Attrition was different across groups, with high attrition in the yoga group: 56.5% (13/23) in the intervention group vs. 26.7% (4/15) in the control group
Selective reporting (re- porting bias)	Low risk	Prespecified outcomes reported

Gifford 2003

Study characteristics		
Methods	Study design: RCT	
	Location: USA	
	Setting: community	
	Recruitment: through newspaper and radio advertisements and flyers	
	Study dates: not reported	
Participants	N = 102	
	Specialist population?: no	
	Definition of smoker used: self-identified nicotine dependence, ≥ 10 cpd for the last 12 months	
	Participant characteristics: 59% female; average age: 43 years; 77% white; 4% some high school or less; average cpd: 21; nicotine dependence: average FTND 5.4	
Interventions	Comparator: nicotine replacement therapy	
	Mode of delivery: face-to-face	
	Intensity: 1-h session plus weekly return visits to receive new patches for following week	
	Pharmacotherapy: 7 weeks of nicotine patches (22 mg/d for 4 weeks, followed by patches of 11 mg/d for 3 weeks)	
	Type of therapist/provider: psychiatrist with extensive training in the medical management of smok ing cessation, including NRT, or psychiatry resident under supervision of psychiatrist	
	BCTs: 4.1 Instruction on how to perform behaviour, 11.1 Pharmacological support	
	Intervention: ACT	
	Mode of delivery: face-to-face (individual and group), telephone call if missed face-to-face individual session	
	Intensity: 7 individual sessions and 7 group sessions over 7 weeks (duration of sessions not reported)	
	Pharmacotherapy: none	
	Type of therapist/provider: ACT therapist	

Mindfulness for smoking cessation (Review)

Gifford 2003 (Continued)

	BCTs: 1.1 Goal setting (behaviour), 1.2 Problem solving, 1.9: Commitment, 7.3 Reduce prompts and cues, 8.7 Graded tasks, 12.6 Body changes		
Outcomes	Definition of abstinence: 7-day point prevalence		
	Longest follow-up: 12 months		
	Biochemical verification: CO < 11 ppm		
	Other relevant outcomes reported: negative affect		
Notes	Relevant comparisons: ACT vs NRT		
	Funding source: National Institutes of Health, National Cancer Institute (CA84813)		
	Author conflicts of interest: not reported		

Risk of bias

Bias	Authors' judgement	Support for judgement
Random sequence genera- tion (selection bias)	Low risk	Quote: "If participants were accepted into the study, they were randomly as- signed to treatment condition using a random numbers generator"
Allocation concealment (selection bias)	Unclear risk	Concealment not reported
Blinding of outcome as- sessment (detection bias) All outcomes	Low risk	Abstinence biochemically verified
Incomplete outcome data (attrition bias) All outcomes	Low risk	At 12-month follow-up 38.3% (18/47) were lost to follow-up in the intervention group and 23.6% (13/55) in the control group
Selective reporting (re- porting bias)	Unclear risk	No protocol available

Mak 2020

Study characteristics	5
Methods	Study design: RCT
	Location: Hong Kong
	Setting: primary care
	Recruitment: from 6 primary healthcare centres
	Study dates: 2012-15
Participants	N = 144
	Specialist population?: no
	Definition of smoker used: \geq 1 cpd in the past 30 days

Mindfulness for smoking cessation (Review)



Trusted evidence. Informed decisions. Better health.

Mak 2020 (Continued)	Participant characteristics: 29% female; average age: 46 years; 22% primary education or less; 18% unemployed; 16% household income ≤ HKD 9999; 17% average cpd > 20; 38% high nicotine dependence		
Interventions	Comparator: brief advice + self-help materials		
	Mode of delivery: face-to-face, written materials		
	Intensity: brief 5 minute talk		
	Pharmacotherapy: none		
	Type of therapist/provider: not reported		
	BCTs: 1.2 Problem solving, 4.1 Instruction on how to perform the behaviour, 5.1 Information about health consequences		
	Intervention: ACT + self-help materials		
	Mode of delivery: face-to-face, telephone, written materials		
	Intensity: 1 face-to-face ACT session and 2 telephone follow-up sessions (each 15-20 min)		
	Pharmacotherapy: none		
	Type of therapist/provider: experienced health counsellor trained in the principles of ACT applied in smoking cessation		
	BCTs: 1.2 Problem solving, 4.1 instruction on how to perform the behaviour, 5.3 Information about so- cial and environmental consequences, 12.6 Body changes		
Outcomes	Definition of abstinence: 7-day point prevalence		
	Longest follow-up: 12 months		
	Biochemical verification: CO < 6 ppm was measured but validated quit rates are not reported		
	Other relevant outcomes reported: none		
Notes	Relevant comparisons: ACT + self-help vs brief advice + self-help		
	Funding source: Health and Medical Research Fund of the Food and Health Bureau of the Hong Kong SAR Government (10111861)		
	Author conflicts of interest: "The authors declare that they have no competing interests."		

Risk of bias			
Bias	Authors' judgement	Support for judgement	
Random sequence genera- tion (selection bias)	Low risk	Quote: "The process of randomization was based on computer-generated, block randomization with random block sizes, which were placed in sealed opaque envelopes."	
Allocation concealment (selection bias)	Low risk	Quote: "The process of randomization was based on computer-generated, block randomization with random block sizes, which were placed in sealed opaque envelopes."	
Blinding of outcome as- sessment (detection bias) All outcomes	High risk	Although abstinence was biochemically verified, only unverified quit rates are reported and we were unable to obtain verified rates from the study authors.	

Mindfulness for smoking cessation (Review)

Copyright © 2022 The Authors. Cochrane Database of Systematic Reviews published by John Wiley & Sons, Ltd. on behalf of The Cochrane Collaboration.



Mak 2020 (Continued)

Incomplete outcome data (attrition bias) All outcomes	High risk	Attrition was high: at 12-month follow-up 50.0% (35/70) were lost to follow-up in the intervention group and 58.1% (43/74) in the control group
Selective reporting (re- porting bias)	Unclear risk	Abstinence was defined as prespecified, although 12 month follow-up was not prespecified. 6 month rates are not reported so unclear whether the reporting of 12-month rates is an example of selective reporting

McClure 2020

Study characteristics				
Methods	Study design: RCT			
	Location: USA			
	Setting: healthcare clinics			
	Recruitment: potential participants were identified via automated medical records			
	Study dates: 2011-15			
Participants	N = 450			
	Specialist population?: no			
	Definition of smoker used: ≥ 10 cpd			
	Participant characteristics: 53% female; average age: 51 years; 83% white; 22% high school educatio or less; nicotine dependence: average FTND 4.9; 30% current depression; 12% current anxiety			
Interventions	Comparator: CBT, including motivational content (the risks of smoking and benefits of quitting, under standing one's personal reasons for quitting), behavioural exercises (tracking one's smoking), and psy-choeducational content (how to use the nicotine patch, how to set a quit date)			
	Mode of delivery: face-to-face (group)			
	Intensity: 5 sessions (x 90 min) over 5 weeks			
	Pharmacotherapy: 8 weeks of nicotine patches, adjusted to individual cpd			
	Type of therapist/provider: master's-level counsellor with training in CBT, supervised by licensed clir ical psychologists with expertise in CBT			
	BCTs: 1.1 Goal setting (behaviour), 1.2 Problem solving, 1.4 Action planning (action plan review), 1.9 Commitment, 3.1 Social support (unspecified), 11.1 Pharmacological support, 12.6 Body changes			
	Intervention: ACT			
	Mode of delivery: face-to-face (group)			
	Intensity: 5 sessions (x 90 min) over 5 weeks			
	Pharmacotherapy: 8 weeks of nicotine patches, adjusted to individual cpd			
	Type of therapist/provider: master's-level counsellor with training in ACT, supervised by licensed clir ical psychologists with expertise in ACT			
	BCTs: 1.1 Goal setting (behaviour), 1.2 Problem solving, 1.4 Action planning (action plan review), 1.9 Commitment, 3.1 Social support (unspecified), 11.1 Pharmacological support, 12.6 Body changes			

Mindfulness for smoking cessation (Review)

McClure 2020 (Continued)			
Outcomes	Definition of abstinence: 30-day point prevalence		
	Longest follow-up: 12 months		
	Biochemical verification: salivary cotinine < 15 ng/mL		
	Other relevant outcomes reported: none		
Notes	Relevant comparisons: ACT + NRT vs CBT + NRT		
Notes			
	Funding source: National Cancer Institute (R01CA151251)		

Risk of bias

Bias	Authors' judgement	Support for judgement
Random sequence genera- tion (selection bias)	Unclear risk	Method not reported
Allocation concealment (selection bias)	Unclear risk	Concealment not reported
Blinding of outcome as- sessment (detection bias) All outcomes	Low risk	Abstinence biochemically verified
Incomplete outcome data (attrition bias) All outcomes	Low risk	At 12-month follow-up 22.8% (51/224) were lost to follow-up in the interven- tion group and 22.1% (50/226) in the control group
Selective reporting (re- porting bias)	Low risk	Prespecified outcomes reported

O'Connor 2020

Study characteristic	S
Methods	Study design: RCT
	Location: Ireland
	Setting: community
	Recruitment: from the community by self-selection
	Study dates: 2016-18
Participants	N = 150
	Specialist population?: no
	Definition of smoker used: ≥ 10 cpd for the past 12 months

Mindfulness for smoking cessation (Review)



O'Connor 2020 (Continued)	Participant characteristics: 53% female; average age: 36 years; average years in education: 16.7; 75% employed; average cpd: 17; nicotine dependence: average FTND 4.7		
Interventions	Comparator: behavioural support programme based on motivational interviewing		
	Mode of delivery: face-to-face (group)		
	Intensity: 6 sessions (x 90 min) over 6 weeks		
	Pharmacotherapy: none		
	Type of therapist/provider: a doctoral-level and a bachelor's-level staff member who had undergone training in smoking cessation from the National Centre for Smoking Cessation and Training (NCSCT)		
	BCTs: 1.2 Problem solving, 1.4 Action planning, 5.1 Information about health consequences		
	Intervention 1: ACT		
	Mode of delivery: face-to-face (group)		
	Intensity: 6 sessions (x 90 min) over 6 weeks		
	Pharmacotherapy: none		
	Type of therapist/provider: psychology doctoral student with training in ACT and a doctoral-level peer-reviewed ACT trainer		
	BCTs: 1.4 Action planning, 12.6 Body changes		
	Intervention 2: ACT + SmartQuit smartphone app		
	Mode of delivery: face-to-face (group), smartphone app		
	Intensity: 6 sessions (x 90 min) over 6 weeks		
	Pharmacotherapy: none		
	Type of therapist/provider: psychology doctoral student with training in ACT and a doctoral-level peer-reviewed ACT trainer		
	BCTs: 1.2 Problem solving, 1.4 Action planning, 12.6 Body changes		
Outcomes	Definition of abstinence: 7-day point prevalence		
	Longest follow-up: 6 months		
	Biochemical verification: CO < 10 ppm		
	Other relevant outcomes reported: positive mental health		
Notes	Relevant comparisons:		
	 ACT (face-to-face + app) vs ACT (face-to-face) ACT (face-to-face) vs behavioural support 		
	Funding source: Irish Research Council Government of Ireland Postgraduate Scholarship		
	Author conflicts of interest: "The authors declare that there are no conflicts of interest."		
Risk of bias			
Bias	Authors' judgement Support for judgement		

Mindfulness for smoking cessation (Review)

O'Connor 2020 (Continued)

Random sequence genera- tion (selection bias)	Low risk	Quote: "the allocation sequence was generated with random block sizes of 3, 6 and 9 by a researcher with no clinical involvement in the trial using an online randomization tool"
Allocation concealment (selection bias)	Low risk	Quote: "allocation sequence was concealed from the researcher (MOC) en- rolling participants in sequentially numbered, opaque, sealed envelopes"
Blinding of outcome as- sessment (detection bias) All outcomes	Low risk	Abstinence biochemically verified
Incomplete outcome data (attrition bias) All outcomes	Low risk	At 6-month follow-up 12.0% (6/50) were lost to follow-up in the combined ACT + app group, 6.0% (3/50) in the ACT group, and 18.0% (9/50) in the control group
Selective reporting (re- porting bias)	Low risk	Prespecified outcomes reported

Pbert 2020

Study characteristics			
Methods	Study design: cluster-RCT		
	Location: USA		
	Setting: high schools		
	Recruitment: parents of all 9-12 grade students were sent letters allowing them to opt out of their ado- lescent participating in the study		
	Study dates: 2014-16		
Participants	N = 146 (across 9 schools)		
	Specialist population?: high school students		
	Definition of smoker used: average of ≥ 5 cpd for the past 7 days		
	Participant characteristics: 56% female; average age: 17 years; 90% white; 69% in reduced or free lunch programme; average cpd: 5; 23% high level of nicotine dependence; 43% elevated depressive symptoms		
Interventions	All participants had weekly visits with the school nurse for 4 weeks, plus written self-help materials or 1 of 2 smartphone apps		
	Comparator 1: written self-help materials (pamphlets)		
	Mode of delivery: written materials, face-to-face		
	Intensity: weekly visits with the school nurse over 4 weeks		
	Pharmacotherapy: none		
	Type of therapist/provider: school nurse		
	BCTs: 1.2 Problem solving, 4.1 Instruction on how to perform behaviour		
	Comparator 2: National Cancer Institute QuitSTART App, a free smartphone app developed as a smok- ing cessation resource for teens		

Mindfulness for smoking cessation (Review)



Pbert 2020 (Continued)				
	Mode of delivery: sma	artphone app, face-to-face		
	Intensity: app intensit	y unclear, weekly visits with the school nurse over 4 weeks		
	Pharmacotherapy: no	one		
	Type of therapist/pro	vider: school nurse, smartphone app		
	BCTs: 1.1 Goal setting	(behaviour), 1.2 Problem solving, 2.3 Self-monitoring of behaviour, 15.4 Self-talk		
	Intervention: craving training for smoking	to quit (C2Q) app adapted for teens, based on core elements of mindfulness		
	Mode of delivery: sma	artphone app, face-to-face		
	Intensity: 22 training r nurse over 4 weeks	modules plus 4 bonus modules (5-15 min/module), weekly visits with the school		
	Pharmacotherapy: no	one		
	Type of therapist/pro	vider: school nurse, smartphone app		
	BCTs: 1.1 Goal setting	(behaviour), 1.2 Problem solving, 2.3 Self-monitoring of behaviour		
Outcomes	Definition of abstiner	ice: 7-day point prevalence		
	Longest follow-up: 6 months			
	Biochemical verification: salivary cotinine < 11.4 ng/mL			
	Other relevant outcomes reported: none			
Notes	Relevant comparisons:			
	 mindfulness training app (C2Q) + school nurse vs QuitSTART app + school nurse mindfulness training app (C2Q) + school nurse vs self-help materials + school nurse 			
	Funding source: Natio	onal Institute on Drug Abuse (R34 DA037886)		
	Author conflicts of interest: "JB owns stock in Claritas MindSciences, the company that developed the Craving to Quit app. The other authors declare that they have no competing interest."			
Risk of bias				
Bias	Authors' judgement	Support for judgement		
Random sequence genera- tion (selection bias)	Unclear risk	Method not reported		
Allocation concealment (selection bias)	Unclear risk	Concealment not reported		
Blinding of outcome as- sessment (detection bias) All outcomes	Low risk	Abstinence biochemically verified		
Incomplete outcome data (attrition bias) All outcomes	Low risk	At 6-month follow-up 8.3% (4/48) were lost to follow-up in the intervention (C2Q) group, 2.0% (1/50) in the QuitSTART group, and 4.2% (2/48) in the mate- rials group		

Selective reporting (re-Prespecified outcomes reported Low risk porting bias)

Mindfulness for smoking cessation (Review)



Savvides 2014

Study characteristics			
Methods	Study design: RCT		
	Location: Cyprus		
	Setting: high schools a	nd universities	
		cafeterias and psychology classes of the universities and through the Ministry teachers of the schools	
	Study dates: not repor	ted	
Participants	N = 165		
	Specialist population?: young adults		
	Definition of smoker u	used: ≥ 1 cpd	
	Participant characteristics: 65% female; average age: 22 years; 32% weekly allowance/income < EUR 50; average cpd: 9; average FTND score: 3.1		
Interventions	Comparator: waitlist		
	Intensity: none		
	Pharmacotherapy: none		
	Intervention: avatar-led, internet-based, ACT		
	Mode of delivery: online		
	Intensity: 6 sessions (x 25 min) spaced out over a minimum of 3 days between each session		
	Pharmacotherapy: none		
	BCTs: 1.1 Goal setting (behaviour), 1.2 Problem solving, 1.5 Review behavioural goals, 1.9 Commitment, 10.3 Non-specific reward, 11.2 Reducing negative emotions, 12.3 Avoidance/Reducing exposure to cues for the behaviour, 12.6 Body changes, 13.4 Valued self-identity		
Outcomes	Definition of abstinence: 30-day point prevalence		
	Longest follow-up: 12 months		
	Biochemical verification: none		
	Other relevant outcor	nes reported: none	
Notes	Notes: quitting outcomes were collected but not reported		
	Funding source: not reported		
	Author conflicts of interest: not reported		
Risk of bias			
Bias	Authors' judgement	Support for judgement	
Random sequence genera- tion (selection bias)	Low risk	Quote: "Group assignment was done using an online random number genera- tor"	

Mindfulness for smoking cessation (Review)

Savvides 2014 (Continued)

Allocation concealment (selection bias)	Unclear risk	Quote: "Group assignment was done using an online random number genera- tor"
		However, it is unclear if this was sufficient to conceal allocation.
Blinding of outcome as- sessment (detection bias) All outcomes	High risk	Biochemical validation not used and unequal levels of contact between study arms
Incomplete outcome data (attrition bias) All outcomes	Unclear risk	Attrition at 12-month follow-up not reported
Selective reporting (re- porting bias)	Unclear risk	No protocol available
Other bias	High risk	Waitlist control - participants in the control arm may have delayed quitting, knowing that they would be receiving an intervention at a later date. This has the potential to inflate the reported effect of the intervention.

Singh 2014

Study characteristics			
Methods	Study design: RCT		
	Location: not reported		
	Setting: community		
	Recruitment: by referrals from families, supported living and group home supervisors, and primary care physicians		
	Study dates: not reported		
Participants	N = 51		
	Specialist population?: adults with mild intellectual disability		
	Definition of smoker used: unclear		
	Participant characteristics: 18% female; average age: 34 years; average cpd: 12; average years smok- ing: 16		
Interventions	Comparator: treatment as usual, including motivational therapies, behaviour therapies, NRTs, non- nicotine medicines, or a combination of the above		
	Mode of delivery: not reported		
	Intensity: unclear, varied across participants		
	Pharmacotherapy: none specifically provided, although for some usual care included NRT		
	Type of therapist/provider: community therapists		
	BCTs: 2.3 Self-monitoring (behaviour), 11.1 Pharmacological support		
	Intervention: training in the use of mindfulness and meditation techniques		
	Mode of delivery: face-to-face (individual or small groups) or via Skype		

Mindfulness for smoking cessation (Review)



Singh 2014 (Continued)			
	Intensity: 2 training sessions (1 x 1 h, 1 x 45 min), 10 supervised practice sessions (x 30 min over 5 days), weekly contact with trainer		
	Pharmacotherapy: none		
	Type of therapist/provider: trainer with a 35-year history of service provision to people with intellec- tual and developmental disabilities and long-standing personal meditation practice, clinical expertise, and experience in mindful service delivery to individuals at all levels of intellectual functioning		
	BCTs: 1.9 Commitment, 2.3 Self-monitoring of behaviour, 12.4 Distraction, 12.6 Body changes		
Outcomes	Definition of abstinence: 7-day point prevalence		
	Longest follow-up: 12 months		
	Biochemical verification: none		
	Other relevant outcomes reported: none		
Notes	Relevant comparisons: mindfulness and meditation training vs treatment as usual		
	Funding source: not reported		
	Author conflicts of interest: not reported		
Risk of bias			

Bias	Authors' judgement	Support for judgement
Random sequence genera- tion (selection bias)	High risk	Randomisation was via alternate placement in the experimental and control groups
Allocation concealment (selection bias)	Unclear risk	Concealment not reported
Blinding of outcome as- sessment (detection bias) All outcomes	High risk	Abstinence self-reported, differing levels of face-to-face contact between arms
Incomplete outcome data (attrition bias) All outcomes	Unclear risk	Only reported attrition during treatment
Selective reporting (re- porting bias)	Unclear risk	No protocol available

Vidrine 2016

Study characteristics	
Methods	Study design: RCT
	Location: USA
	Setting: community
	Recruitment: local print media
	Study dates: 2007-10

Mindfulness for smoking cessation (Review)



Participants	N = 412
	Specialist population?: no
	Definition of smoker used: average of \geq 5 cpd for the past year, expired air CO \geq 8 ppm
	Participant characteristics: 55% female; average age: 49 years; 42% white; 9% less than high school education; 58% household income < USD 30,000/year; average cpd: 20; nicotine dependence: 39% first cigarette within 5 min of waking; 17% history of depression
Interventions	Comparator 1: usual care (intended to be equivalent to the intervention a smoker might receive when asking a healthcare provider for help) + self-help materials
	Mode of delivery: face-to-face (individual), written materials
	Intensity: 4 sessions (x 5-10 min)
	Pharmacotherapy: 6 weeks of nicotine patches, adjusted to individual cpd
	Type of therapist/provider: master's-level therapists
	BCTs: 1.1 Goal setting (behaviour), 1.2 Problem solving, 3.1 Social support (unspecified), 4.1 Instructio on how to perform behaviour: self-help, 11.1 Pharmacological support
	Comparator 2: CBT using a problem-solving/coping skills training approach based on relapse preven- tion theory and national guidelines + self-help materials
	Mode of delivery: face-to-face (group), written materials
	Intensity: 8 sessions (x 2 h)
	Pharmacotherapy: 6 weeks of nicotine patches, adjusted to individual cpd
	Type of therapist/provider: master's-level therapists
	BCTs: 1.1 Goal setting (behaviour), 1.2 Problem solving, 4.1 Instruction on how to perform behaviour: self-help, 5.1 Information about health consequences, 9.2 Pros and cons, 11.1 Pharmacological suppo
	Intervention: mindfulness-based addiction treatment (MBAT), which integrates mindfulness-based stress reduction (MBSR) with a cognitive behavioural/relapse prevention theory-based approach + self help materials
	Mode of delivery: face-to-face (group), written materials
	Intensity: 8 sessions (x 2 h)
	Pharmacotherapy: 6 weeks of nicotine patches, adjusted to individual cpd
	Type of therapist/provider: master's-level therapists skilled in delivering MBSR
	BCTs: 1.1 Goal setting (behaviour), 1.2 Problem solving, 3.1 Social support (unspecified), 4.1 Instructio on how to perform behaviour: self-help, 11.1 Pharmacological support, 11.2 Reduce negative emotion: 12.6 Body changes
Outcomes	Definition of abstinence: 7-day point prevalence
	Longest follow-up: 6 months post-quit day
	Biochemical verification: CO < 6 ppm. or salivary cotinine < 20 ng/mL if did not attend follow-up in person
	Other relevant outcomes reported: depression, stress, positive and negative affect
Notes	Relevant comparisons:

Mindfulness for smoking cessation (Review)

Vidrine 2016 (Continued)

ochrane

brarv

- 1. mindfulness-based addiction treatment + self-help materials + NRT vs CBT + self-help materials + NRT
- 2. mindfulness-based addiction treatment + self-help materials + NRT vs usual care + self-help materials + NRT

Funding source: National Institute on Drug Abuse, Centers for Disease Control and Prevention, National Cancer Institute, National Center for Complementary and Integrative Health, and Oklahoma Tobacco Settlement Endowment Trust

Author conflicts of interest: not reported

Risk of bias

Bias	Authors' judgement	Support for judgement
Random sequence genera- tion (selection bias)	Unclear risk	Method not reported
Allocation concealment (selection bias)	Unclear risk	Concealment not reported
Blinding of outcome as- sessment (detection bias) All outcomes	Low risk	Abstinence biochemically verified
Incomplete outcome data (attrition bias) All outcomes	Low risk	At 6-month follow-up 33.1% (51/154) were lost to follow-up in the mindful- ness-based addiction treatment group, 34.8% (54/155) in the CBT group and 35.9% (37/103) in the usual care group
Selective reporting (re- porting bias)	Low risk	Prespecified outcomes reported

Weng 2021

Study characteristics	5
Methods	Study design: RCT
	Location: Hong Kong
	Setting: workplace
	Recruitment: from companies in "women-related industries such as beauty and retail sectors" or individually through outreaching recruitment sessions
	Study dates: 2015-16
Participants	N = 213
	Specialist population?: women
	Definition of smoker used: \geq 1 cpd in the past 3 months
	Participant characteristics: 100% female; average age: 34 years; 90% secondary education or below; 72% monthly income ≤ HKD 20,000; average cpd: 11; nicotine dependence: 19% FTND ≥ 6
Interventions	All participants were given a 50-page self-help smoking cessation booklet (about 9000 words) tailored to women smokers in workplaces and offered an optional 1-h health talk (on the hazards of smoking and benefits and methods of quitting)

Mindfulness for smoking cessation (Review)



Weng 2021 (Continued)	Commence and her her follow the her alded a disc		
	Comparator: brief advice to follow the booklet's advice		
	Mode of delivery: face-to-face (individual), written materials		
	Intensity: 1 session (presumably brief) + optional 1-h health talk		
	Pharmacotherapy: none		
	Type of therapist/provider: trained counsellors		
	BCTs: 4.1 Instruction on how to perform the behaviour, 5.1 Information about health consequences		
	Intervention: brief mindfulness training		
	Mode of delivery: face-to-face (group), written materials		
	Intensity: 2 sessions (x 2 h) over 2 weeks + optional 1-h health talk		
	Pharmacotherapy: none		
	Type of therapist/provider: certified clinical therapist		
	BCTs: 4.1 Instruction on how to perform behaviour (self-help guide), 5.1 Information about health consequences, 11.2 Reducing negative emotions, 12.6 Body changes		
Outcomes	Definition of abstinence: 7-day point prevalence		
	Longest follow-up: 6 months		
	Biochemical verification: CO < 4 ppm and salivary cotinine < 10 ng/mL		
	Other relevant outcomes reported: none		
Notes	Relevant comparisons: brief mindfulness training + self-help materials vs brief advice + self-help ma- terials		
	Funding source: Lok Sin Tong Benevolent Society Kowloon		
	Author conflicts of interest: "The authors declared that there is no conflict of interest."		
Risk of bias			
Bias	Authors' judgement Support for judgement		
Random sequence genera- tion (selection bias)	Unclear risk Method not reported		

Allocation concealment (selection bias)	Low risk	Quote: "The allocation sequence was generated by a researcher who was not involved in participant recruitment."
Blinding of outcome as- sessment (detection bias) All outcomes	Low risk	Abstinence biochemically verified
Incomplete outcome data (attrition bias) All outcomes	Low risk	At 6-month follow-up 24.6% (28/114) were lost to follow-up in the intervention group and 20.2% (20/99) in the control group
Selective reporting (re- porting bias)	Low risk	Prespecified outcomes reported

Mindfulness for smoking cessation (Review)



ACT: acceptance and commitment therapy; BCT: behaviour change techniques; CBT: cognitive behavioural therapy; cpd: cigarettes per day; FTND: Fagerström Test for Nicotine Dependence (Heatherton 1991); HSI: Heaviness of Smoking Index (Heatherton 1989); NRT: nicotine replacement therapy; ppm: parts per million; PTSD: post-traumatic stress disorder; RCT: randomised controlled trial; SES: socioeconomic status

Characteristics of excluded studies [ordered by study ID]

Study	Reason for exclusion
Aggarwal 2017	Ineligible follow-up period
Arcari 1997	Ineligible follow-up period
Arora 2013	Not possible to isolate the mindfulness element
Baruffi 2014	Ineligible patient population
Bloom 2017	Ineligible study design
Bowen 2009	Ineligible follow-up period
Brewer 2011	Ineligible follow-up period
Bricker 2014b	Ineligible follow-up period
Chirikos 2004	Ineligible patient population
Cropley 2007	Ineligible follow-up period
Davis 2013	Ineligible follow-up period
Davoudi 2017	Ineligible follow-up period
Elibero 2011	Ineligible follow-up period
Elwafi 2013	Ineligible follow-up period
Gifford 2011	Not possible to isolate the mindfulness element
Heffner 2013	Ineligible follow-up period
Hemenway 2021	Ineligible follow-up period
Hernandez-Lopez 2009	Ineligible study design
Janes 2019	Ineligible follow-up period
Jang 2019	Ineligible intervention
Jones 2015	Ineligible follow-up period
Jones 2017	Not possible to isolate the mindfulness element
Karelka 2020	Ineligible follow-up period
Kochupillai 2005	Ineligible study design

Mindfulness for smoking cessation (Review)



Study	Reason for exclusion
Luberto 2016	Ineligible follow-up period
Luk 2019	Not possible to isolate the mindfulness element
Luo 2018	Ineligible follow-up period
Minami 2018	Ineligible follow-up period
Mineyama 2019	Ineligible study design
Mujcic 2018	Not possible to isolate the mindfulness element
NCT01314378	Ineligible follow-up period
NCT04038255	Ineligible follow-up period
Otto 2020	Ineligible follow-up period
Pakhale 2014	Ineligible study design
Rogojanski 2011a	Ineligible follow-up period
Rogojanski 2011b	Ineligible follow-up period
Ruscio 2016	Ineligible follow-up period
Sarkar 2017	Not possible to isolate the mindfulness element
Schuman-Olivier 2014	Ineligible follow-up period
Shahab 2013	Ineligible follow-up period
Sharma 2013	Ineligible study design
Sidhu 2016	Ineligible study design
Spears 2019	Ineligible follow-up period
Sussman 2004	Not possible to isolate the mindfulness element
Tang 2013	Ineligible outcomes
Ussher 2009	Ineligible follow-up period
Zeng 2016	Ineligible study design

Characteristics of studies awaiting classification [ordered by study ID]

Pumariega 2020

Methods

Study design: RCT

Location: Brazil

Mindfulness for smoking cessation (Review)

Pumariega 2020 (Continued)	
	Setting: Psychosocial Care Center for Alcohol and Drugs
	Recruitment: from smokers seeking treatment at a substance centre
	Study dates: 2017
Participants	N = 52
	Specialist population?: smokers seeking treatment
	Definition of smoker used: unclear
	Participant characteristics: 83% female; average age: 49 years; 74% white; 69% lower middle so- cioeconomic class; 43% high nicotine dependence
Interventions	Comparator: usual care based on CBT
	Intervention: mindfulness-based relapse prevention
Outcomes	Definition of abstinence: unclear
	Longest follow-up: unclear
	Biochemical verification: CO
	Other relevant outcomes reported: depression, anxiety
Notes	Follow-up period unclear

CBT: cognitive behavioural therapy; RCT: randomised controlled trial

Characteristics of ongoing studies [ordered by study ID]

CTRI/2020/01/022692

Study name	Yoga as a complementary intervention for tobacco cessation: a PROBE trial
Methods	Study design: RCT
	Location: India
	Setting: Centre of Integrative Medicine and Research, All India Institute of Medical Sciences
	Recruitment: not reported
	Study dates: 2020-23 (estimated)
Participants	Target N = 200
	Specialist population?: no
	Definition of smoker used: ≥ 5 cpd for at least the past year
Interventions	Comparator: exercise + wellness programme
	Mode of delivery: face-to-face, video, audio recordings and written materials
	Intensity: 4 supervised sessions in the first week followed by 1 weekly session for 7 weeks
	Pharmacotherapy:
	Type of therapist/provider: institutionally certified yoga therapist + study wellness counsellor or other healthcare professional (e.g. psychologist)

Mindfulness for smoking cessation (Review)



CTRI/2020/01/022692 (Continued)	
	Intervention: yoga + wellness programme
	Mode of delivery: face-to-face, video and telephone
	Intensity: 4 supervised sessions in the first week followed by weekly sessions for 7 weeks
	Pharmacotherapy: none
	Type of therapist/provider: institutionally certified yoga therapist + study wellness counsellor or other healthcare professional (e.g. psychologist)
	BCTs: 4.1 Instruction on how to perform behaviour, 5.1 Information about health consequences, 8.6 Generalisation of a target behaviour, 12.6 Body changes
Outcomes	Definition of abstinence: unclear
	Longest follow-up: 6 months
	Biochemical verification: salivary cotinine and CO (threshold not reported)
	Other relevant outcomes: depression, anxiety, quality of life
Starting date	2020
Contact information	Gautam Sharma, All India Institute of Medical Sciences (AIIMS)
Notes	Contacted PI for update: no update to report
	Funding source: Centre for Integrative Medicine and Research (CIMR) Institute Name: All India In- stitute of Medical Sciences (AIIMS), New Delhi
	Author conflicts of interest: not reported

NCT01098955	
Study name	Smoking cessation treatment for head & neck cancer patients
Methods	Study design: RCT
	Location: USA
	Setting: cancer centre
	Recruitment: from patients planning to or currently undergoing treatment, or in follow-up care
	Study dates: 2010-2021 (estimated)
Participants	Specialist population?: current or history of head and neck, lung, breast, gastrointestinal, or geni- tourinary cancer
	Definition of smoker used: ≥ 1 cpd
Interventions	Comparator: motivational and behavioural counselling
	Mode of delivery: not reported
	Intensity: 6 counselling sessions (x 1 h) delivered over a 5-week period
	Pharmacotherapy: varenicline (2 mg daily for 12 weeks)
	Type of therapist/provider: not reported

Mindfulness for smoking cessation (Review)

NCT01098955 (Continued)	
	BCTs: 3.1 Social support (unspecified), 11.1 Pharmacological support
	Intervention: ACT
	Mode of delivery: not reported
	Intensity: 6 counselling sessions (x 1 h) delivered over a 5-week period
	Pharmacotherapy: varenicline (2 mg daily for 12 weeks)
	Type of therapist/provider: not reported
	BCTs: 1.9 Commitment, 3.1 Social support (unspecified): counselling, 11.1 Pharmacological support
Outcomes	Definition of abstinence: unclear
	Longest follow-up: 26 weeks after target quit date
	Biochemical verification: unclear
	Other relevant outcomes: none
Starting date	2010
Contact information	Jan Blalock, PhD M.D. Anderson Cancer Center
Notes	Contacted PI for update: no update to report
	Funding source: not reported
	Author conflicts of interest: not reported

NCT01982110	
Study name	A mindfulness based application for smoking cessation (MBSC)
Methods	Study design: RCT
	Location: USA
	Setting: community
	Recruitment: not reported
	Study dates: 2013-18
Participants	N = 5
	Specialist population?: no
	Definition of smoker used: ≥ 5 cpd
Interventions	Comparator: behavioural smoking cessation (NCI Quit Pal app)
	Mode of delivery: smartphone app
	Intensity: not reported
	Pharmacotherapy: none
	Type of therapist/provider: n/a

Mindfulness for smoking cessation (Review)



NCT01982110 (Continued)								
	BCTs: unclear							
	Intervention: mindfulness-based therapy (Craving to Quit app)							
	Mode of delivery: smartphone app							
	Intensity: not reported							
	Pharmacotherapy: none							
	Type of therapist/provider: n/a							
	BCTs: 12.6 Body changes							
Outcomes	Definition of abstinence: unclear							
	Longest follow-up: 6 months							
	Biochemical verification: CO (threshold not reported)							
	Other relevant outcomes: none							
Starting date	2013							
Contact information	Jennifer K Penberthy, PhD University of Virginia							
Notes	Contacted PI for update: no response							
	Funding source: not reported							
	Author conflicts of interest: not reported							

NCT02037360							
Study name	Mobile mindfulness training for smoking cessation						
Methods	Study design: RCT						
	Location: USA						
	Setting: not reported						
	Recruitment: not reported						
	Study dates: 2015-17						
Participants	N = 1251						
	Specialist population?: no						
	Definition of smoker used: ≥ 5 cpd with < 3 months' abstinence in the past year						
Interventions	Comparator: standard smartphone app to support smokers to quit						
	Mode of delivery: smartphone app						
	Intensity: not reported						
	Pharmacotherapy: none						
	Type of therapist/provider: n/a						

Mindfulness for smoking cessation (Review)



NCT02037360 (Continued)								
	BCTs: 1.1 Goal setting (behaviour), 1.3 Goal setting (outcome), 2.3 Self-monitoring (behaviour), 3.1 Social support (unspecified)							
	Intervention: smartphone app that provides training in mindfulness for smoking cessation							
	Mode of delivery: smartphone app							
	Intensity: 22 modules (x 10-15 minutes each) + 5 bonus modules available upon completion of ear- lier modules							
	Pharmacotherapy: none							
	Type of therapist/provider: n/a							
	BCTs: 1.1 Goal setting (behaviour), 1.2 Problem solving, 1.3 Goal setting (outcome), 2.3 Self-monitoring (behaviour), 12.6 Body changes							
Outcomes	Definition of abstinence: 7-day point prevalence							
	Longest follow-up: 6 months							
	Biochemical verification: not reported							
	Other relevant outcomes: none							
Starting date	2015							
Contact information	Judson Brewer, MD PhD University of Massachusetts, Worcester							
Notes	Contacted PI for update: data were never analysed							
	Funding source: not reported							
	Author conflicts of interest: not reported							

NCT02421991						
Study name	Telephone-delivered interventions for smoking cessation (TALK)					
Methods	Study design: RCT					
	Location: USA					
	Setting: not reported					
	Recruitment: not reported					
	Study dates: 2015-19					
Participants	N = 1275					
	Specialist population?: no					
	Definition of smoker used: ≥ 10 cpd for at least the past 12 months					
Interventions	Comparator: CBT					
	Mode of delivery: telephone					
	Intensity: 5 weekly sessions					
	Pharmacotherapy: NRT					

Mindfulness for smoking cessation (Review)



NCT02421991 (Continued)								
	Type of therapist/provider: not reported							
	BCTs: 3.1 Social support							
	Intervention: Acceptance and Commitment Therapy (ACT)							
	Mode of delivery: telephone							
	Intensity: 5 weekly sessions							
	Pharmacotherapy: NRT							
	Type of therapist/provider: not reported							
	BCTs: 3.1 Social support (note: full details of therapy not provided)							
Outcomes	Definition of abstinence: 30-day point prevalence							
	Longest follow-up: 12 months							
	Biochemical verification: not reported							
	Other relevant outcomes: none							
Starting date	2015							
Contact information	Jonathan B Bricker, Ph.D. Fred Hutchinson Cancer Research Center							
Notes	Contacted PI for update: no update to report							
	Funding source: not reported							
	Author conflicts of interest: not reported							

NCT03253445

Study name	Individual acceptance and commitment therapy (ACT) for smoking cessation for schizophrenic pa tients					
Methods	Study design: RCT					
	Location: Hong Kong					
	Setting: not reported					
	Recruitment: not reported					
	Study dates: 2014-18 (estimated)					
Participants	N = 160 (target)					
	Specialist population?: diagnosed schizophrenia					
	Definition of smoker used: ≥ 1 cpd					
Interventions	All participants are given a brief educational talk on encouraging quitting smoking (about 5 min) and a self-help leaflet on smoking cessation					
	Comparator: ACT + brief advice + self-help materials					
	Mode of delivery: face-to-face, written materials					

Mindfulness for smoking cessation (Review)



NCT03253445 (Continued)								
	Intensity: 10 sessions (x 20-30 min)							
	Pharmacotherapy: none							
	Type of therapist/provider: n/a							
	BCTs: 1.9 Commitment, 4.1 Instruction on how to perform the behaviour							
	Intervention: social support + brief advice + self-help materials							
	Mode of delivery: face-to-face, written materials							
	Intensity: 10 sessions (x 5 min)							
	Pharmacotherapy: none							
	Type of therapist/provider: n/a							
	BCTs: 3.1 Social support (unspecified), 4.1 Instruction on how to perform the behaviour							
Outcomes	Definition of abstinence: 7-day point prevalence							
	Longest follow-up: 6 months							
	Biochemical verification: CO (threshold not reported), urinary cotinine (threshold not reported)							
	Other relevant outcomes: none							
Starting date	2014							
Contact information	Dr. Yim Wah Mak, Assistant Professor, The Hong Kong Polytechnic University							
Notes	Contacted PI for update: no response							
	Funding source: not reported							
	Author conflicts of interest: not reported							

ACT: acceptance and commitment therapy; BCT: behaviour change techniques; CBT: cognitive behavioural therapy; cpd: cigarettes per day; n/a: not applicable; NRT: nicotine replacement therapy; PI: principal investigator; RCT: randomised controlled trial

DATA AND ANALYSES

Comparison 1. Mindfulness training

Outcome or subgroup title	No. of studies	No. of partici- pants	Statistical method	Effect size
1.1 Mindfulness training vs matched-intensity smoking cessa- tion treatment	3	542	Risk Ratio (M-H, Random, 95% Cl)	0.99 [0.67, 1.46]
1.1.1 Face-to-face	2	444	Risk Ratio (M-H, Random, 95% CI)	1.05 [0.64, 1.72]
1.1.2 Smartphone app	1	98	Risk Ratio (M-H, Random, 95% CI)	0.78 [0.29, 2.08]

Mindfulness for smoking cessation (Review)



Cochrane Database of Systematic Reviews

Outcome or subgroup title	No. of studies	No. of partici- pants	Statistical method	Effect size
1.2 Mindfulness training vs less in- tensive smoking cessation treat- ment	5	813	Risk Ratio (M-H, Random, 95% CI)	1.19 [0.65, 2.19]
1.2.1 vs. less intensive behavioural support	2	453	Risk Ratio (M-H, Random, 95% CI)	1.31 [0.75, 2.30]
1.2.2 vs. brief advice	1	213	Risk Ratio (M-H, Random, 95% CI)	0.47 [0.18, 1.23]
1.2.3 vs. self-help materials	1	96	Risk Ratio (M-H, Random, 95% CI)	0.75 [0.28, 2.00]
1.2.4 vs. mixed treatment	1	51	Risk Ratio (M-H, Random, 95% CI)	2.77 [1.30, 5.94]
1.3 Mindfulness training vs no treat- ment	1	325	Risk Ratio (M-H, Random, 95% CI)	0.81 [0.43, 1.53]
1.4 Mindfulness-based relapse pre- vention vs no treatment	1	86	Risk Ratio (M-H, Random, 95% CI)	1.43 [0.56, 3.67]
1.5 Mental health outcomes	4		Other data	No numeric data



Analysis 1.1. Comparison 1: Mindfulness training, Outcome 1: Mindfulness training vs matched-intensity smoking cessation treatment

	Mindfulness	training	Matched	control		Risk Ratio	Risk Ratio	Risk of Bias
Study or Subgroup	Events	Total	Events	Total	Weight	M-H, Random, 95% CI	M-H, Random, 95% CI	ABCDEFG
1.1.1 Face-to-face								
Davis 2014b	17	68	12	67	34.7%	1.40 [0.72 , 2.69]	_ _	?? + 🖶 🕈
Vidrine 2016	20	154	24	155	49.7%	0.84 [0.48 , 1.45]	-	?? 🕂 🖶 🗣
Subtotal (95% CI)		222		222	84.4%	1.05 [0.64 , 1.72]	•	
Total events:	37		36				Ť	
Heterogeneity: Tau ² = 0.	03; Chi ² = 1.36,	df = 1 (P =).24); I ² = 26	5%				
Test for overall effect: Z	= 0.18 (P = 0.86	5)						
1.1.2 Smartphone app								
Pbert 2020	6	48	8	50	15.6%	0.78 [0.29 , 2.08]		?? 🕂 🖶 🕂
Subtotal (95% CI)		48		50	15.6%	0.78 [0.29 , 2.08]	-	
Total events:	6		8					
Heterogeneity: Not appli	icable							
Test for overall effect: Z	= 0.49 (P = 0.62	2)						
Total (95% CI)		270		272	100.0%	0.99 [0.67 , 1.46]	•	
Total events:	43		44				I .	
Heterogeneity: $Tau^2 = 0$.	00; Chi ² = 1.62,	df = 2 (P =	$(0.44); I^2 = 0^6$	%		0.	.01 0.1 1 10	100
Test for overall effect: Z	= 0.05 (P = 0.96	5)					Favours control Favours mine	dfulness training
Test for subgroup differe	ences: Chi ² = 0.2	7, df = 1 (P	= 0.60), I ² =	0%				

Risk of bias legend

(A) Random sequence generation (selection bias)

(B) Allocation concealment (selection bias)

(C) Blinding of participants and personnel (performance bias)

(D) Blinding of outcome assessment (detection bias)

(E) Incomplete outcome data (attrition bias)

(F) Selective reporting (reporting bias)



Analysis 1.2. Comparison 1: Mindfulness training, Outcome 2: Mindfulness training vs less intensive smoking cessation treatment

	Mindfulness training		Self-help materials			Risk Ratio	Risk Ratio	Risk of Bias	
Study or Subgroup	Events	Total	Events	Total	Weight	M-H, Random, 95% CI	M-H, Random, 95% CI	ABCDEFG	
1.2.1 vs. less intensive b	ehavioural sup	port							
Davis 2014a	11	105	5	91	17.4%	1.91 [0.69 , 5.28]		?? 🕂 🖶 🕂	
Vidrine 2016	20	154	12	103	24.0%	1.11 [0.57 , 2.18]		?? 🕂 🖶 🖶	
Subtotal (95% CI)		259		194	41.4%	1.31 [0.75 , 2.30]	•		
Total events:	31		17				•		
Heterogeneity: Tau ² = 0.	00; Chi ² = 0.75,	df = 1 (P = 0)).39); I ² = 0%						
Test for overall effect: Z	= 0.95 (P = 0.34	4)							
1.2.2 vs. brief advice									
Weng 2021	6	114	11	99	18.4%	0.47 [0.18 , 1.23]		? 🖶 🖶 🖶	
Subtotal (95% CI)		114		99	18.4%	0.47 [0.18 , 1.23]			
Total events:	6		11				-		
Heterogeneity: Not appl	icable								
Test for overall effect: Z	= 1.53 (P = 0.13	3)							
1.2.3 vs. self-help mate	rials								
Pbert 2020	6	48	8	48	18.0%	0.75 [0.28 , 2.00]		?? 🕀 🖶 🕀	
Subtotal (95% CI)		48		48	18.0%	0.75 [0.28 , 2.00]			
Total events:	6		8						
Heterogeneity: Not appl	icable								
Test for overall effect: Z	= 0.58 (P = 0.57	7)							
1.2.4 vs. mixed treatme	nt								
Singh 2014	16	25	6	26	22.1%	2.77 [1.30 , 5.94]		• ? • ? ?	
Subtotal (95% CI)		25		26	22.1%	2.77 [1.30 , 5.94]			
Total events:	16		6				-		
Heterogeneity: Not appl	cable								
Test for overall effect: Z)9)							
Total (95% CI)		446		367	100.0%	1.19 [0.65 , 2.19]			
Total events:	59		42				\mathbf{T}		
Heterogeneity: Tau ² = 0.		, df = 4 (P =)%		ſ			
Test for overall effect: Z			,, = = = =			(lfulness training	
	•	, df = 3 (P =							

Risk of bias legend

(A) Random sequence generation (selection bias)

(B) Allocation concealment (selection bias)

(C) Blinding of participants and personnel (performance bias)

(D) Blinding of outcome assessment (detection bias)

(E) Incomplete outcome data (attrition bias)

(F) Selective reporting (reporting bias)

(G) Other bias

Mindfulness for smoking cessation (Review) Copyright © 2022 The Authors. Cochrane Database of Systematic Reviews published by John Wiley & Sons, Ltd. on behalf of The Cochrane Collaboration.

Analysis 1.3. Comparison 1: Mindfulness training, Outcome 3: Mindfulness training vs no treatment

Study or Subgroup	Mindfulness Events	training Total	Noth Events	ing Total	Weight	Risk Ratio M-H, Random, 95% CI	Risk Ratio M-H, Random, 95% CI	Risk of Bias A B C D E F G
Garrison 2020	14	143	22	182	100.0%	0.81 [0.43 , 1.53]	-	?? 🗣 🗣 🗣
Total (95% CI) Total events: Heterogeneity: Not applie Test for overall effect: Z =		143)	22	182	100.0%	0.81 [0.43 , 1.53]		⊣ .00 fulness training
Test for subgroup different Risk of bias legend	nces: Not applic	able						
(A) Random sequence ge(B) Allocation concealme(C) Blinding of participant	ent (selection bi	as)	nce bias)					
(D) Blinding of outcome(E) Incomplete outcome(F) Selective reporting (reg) Other bias	data (attrition bi	· · · ·						

Analysis 1.4. Comparison 1: Mindfulness training, Outcome 4: Mindfulness-based relapse prevention vs no treatment

	Mindfulness-based rel	apse prevention	No tre	atment		Risk Ratio	Risk Ratio	Risk of Bias
Study or Subgroup	Events	Total	Events	Total	Weight	M-H, Random, 95% CI	M-H, Random, 95% CI	ABCDEFG
de Souza 2020	9		44 (5 42	100.0%	1.43 [0.56 , 3.67]		5 5 ⊕ ⊕
Total (95% CI)			44	42	100.0%	1.43 [0.56 , 3.67]		
Total events:	9			5			-	
Heterogeneity: Not applica	ble						0.01 0.1 1 10	100
Test for overall effect: Z =	0.75 (P = 0.46)						Favours control Favours min	dfulness-based relapse prevention
Test for subgroup difference	es: Not applicable							
Risk of bias legend								
(A) Random sequence gene	eration (selection bias)							
(B) Allocation concealment	t (selection bias)							
(C) Blinding of participants	and personnel (performa	ance bias)						
(D) Blinding of outcome as	sessment (detection bias))						
(E) Incomplete outcome da	ta (attrition bias)							
(F) Selective reporting (rep	orting bias)							
(G) Other bias								

Analysis 1.5. Comparison 1: Mindfulness training, Outcome 5: Mental health outcomes

Mental health outcomes

Study	Depression	Anxiety	Quality of life	Stress	Negative affect	Other
Davis 2014a	Not assessed	Not assessed	Not assessed	Not assessed	Depression, Anxiety and Stress Scales (DASS): assessed at 1 month post-base- line, data only re- ported for interven- tion arm	Not assessed
Davis 2014b	Not assessed	Not assessed	Not assessed	Perceived Stress Scale (PSS): as- sessed at 6 months post-quit. Signifi- cantly greater reduc- tion in intervention than control arm (P = 0.03) Intervention arm scored 16.2 at baseline and 13.0 at 6 months post-quit (-3.2); comparator arm scored 17.5 at baseline and 16.9 at 6 months post-quit	Not assessed	Not assessed

Mindfulness for smoking cessation (Review)



				(–0.6). This differ- ence was not signifi- cant when analysed as intention to treat		
de Souza 2020	Hospital Anxiety and Depression Scale (HAD): assessed at 4 and 12 weeks. No difference across conditions in the change between 4 weeks and 12 weeks (F (3.421) = 17.549; P = 0.074). Intervention arm scored 6.4 at 4 weeks and 6.9 at 12 weeks (+0.5); comparator arm scored 7.6 at 4 weeks and 6.0 at 12 weeks (-1.6)	HAD: assessed at 4 and 12 weeks. No difference across conditions in the change between 4 weeks and 12 weeks (F (0.352) = 1.668; P = 0.558). Interven- tion arm scored 10.4 at 4 weeks and 8.9 at 12 weeks (-1.4); comparator arm scored 9.5 at 4 weeks and 8.7 at 12 weeks (-0.8)	Not assessed	Not assessed	Positive and Neg- ative Affect Scale (PANAS): assessed at 4 and 12 weeks. No difference across conditions in the change between 4 weeks and 12 weeks (F (0.015) = 0.278; P = 0.903). Intervention arm scored 20.3 at 4 weeks and 19.1 at 12 weeks (-1.2); com- parator arm scored 19.2 at 4 weeks and 17.7 at 12 weeks (-1.4)	Positive affect - PANAS: assessed at 4 and 12 weeks. No difference across conditions in the change between 4 weeks and 12 weeks (F (0.904) = 14.395; P = 0.350). Intervention arm scored 25.9 at 4 weeks and 27.2 at 12 weeks (+1.2); com- parator arm scored 25.3 at 4 weeks and 24.6 at 12 weeks (-0.7)
Vidrine 2016	Center for Epidemi- ologic Studies - De- pression Scale (CES- D): assessed 6 times between quit date and 6 months post- quit. No significant difference in the change between quit date and 6 months post-quit between intervention arm and either control arm (CBT: β 0.03, 95% CI -0.16 to 0.22, P = 0.762; usual care: β -0.18, 95% CI -0.40 to 0.03, P = 0.099)	Not assessed	Not assessed	4-item Perceived Stress Scale - Short Form (PSS-SF): as- sessed 6 times be- tween quit date and 6 months post-quit. No significant differ- ence in the change between quit date and 6 months post- quit between inter- vention arm and either control arm (CBT: β 0.09, 95% CI -0.10 to 0.28, P = 0.362; usual care: β -0.16, 95% CI -0.38 to 0.05, P = 0.141)	PANAS: assessed 6 times between quit date and 6 months post-quit. No sig- nificant difference in the change be- tween quit date and 6 months post-quit between interven- tion arm and either control arm (CBT: β 0.08, 95% CI -0.11 to 0.27, p = 0.403; usu- al care: β -0.19, 95% CI -0.40 to 0.03, p = 0.086)	Positive affect - PANAS: assessed 6 times between quit date and 6 months post-quit. No sig- nificant difference in the change be- tween quit date and 6 months post-quit between interven- tion arm and either control arm (CBT: β -0.09, 95% CI -0.29 to 0.10, p = 0.337; usu- al care: β 0.09, 95% CI -0.13 to 0.30, p = 0.444)

Comparison 2. Acceptance and commitment therapy (ACT)

Outcome or subgroup title	No. of studies	No. of partici- pants	Statistical method	Effect size
2.1 ACT vs matched-intensity smoking cessation treatment	5		Risk Ratio (M-H, Random, 95% CI)	Subtotals only
2.1.1 Face-to-face	2	550	Risk Ratio (M-H, Random, 95% CI)	0.76 [0.32, 1.78]
2.1.2 Telephone	1	121	Risk Ratio (M-H, Random, 95% CI)	1.35 [0.74, 2.46]
2.1.3 Website	1	2637	Risk Ratio (M-H, Random, 95% CI)	0.91 [0.79, 1.05]
2.1.4 Smartphone app	1	2415	Risk Ratio (M-H, Random, 95% CI)	1.77 [1.32, 2.37]
2.2 ACT vs NRT	1	102	Risk Ratio (M-H, Random, 95% CI)	1.27 [0.53, 3.02]
2.3 ACT vs brief advice	1	144	Risk Ratio (M-H, Random, 95% CI)	1.27 [0.59, 2.75]
2.4 ACT vs less intensive ACT	1	100	Risk Ratio (M-H, Random, 95% CI)	1.00 [0.50, 2.01]
2.5 Mental health outcomes	2		Other data	No numeric data

Mindfulness for smoking cessation (Review)

Analysis 2.1. Comparison 2: Acceptance and commitment therapy (ACT), Outcome 1: ACT vs matched-intensity smoking cessation treatment

	AC	Т	Matched	control		Risk Ratio	Risk Ratio	Risk of Bias
Study or Subgroup	Events	Total	Events	Total	Weight	M-H, Random, 95% CI	M-H, Random, 95% CI	ABCDEFG
2.1.1 Face-to-face								
McClure 2020	14	224	28	226	53.0%	0.50 [0.27 , 0.93]	_	?? 🕂 🖶 🖶
O'Connor 2020	12	50	10	50	47.0%	1.20 [0.57 , 2.52]		$\bullet \bullet \bullet \bullet \bullet \bullet$
Subtotal (95% CI)		274		276	100.0%	0.76 [0.32 , 1.78]		
Total events:	26		38					
Heterogeneity: Tau ² = 0.	.26; Chi ² = 3	8.14, df = 1	(P = 0.08);	$I^2 = 68\%$				
Test for overall effect: Z	= 0.64 (P =	0.52)						
2.1.2 Telephone								
Bricker 2014a	18	59	14	62	100.0%	1.35 [0.74 , 2.46]		$\bullet \bullet \bullet \bullet \bullet \bullet$
Subtotal (95% CI)		59		62	100.0%	1.35 [0.74 , 2.46]		
Total events:	18		14				-	
Heterogeneity: Not appl	icable							
Test for overall effect: Z	= 0.98 (P =	0.33)						
2.1.3 Website								
Bricker 2018	278	1319	305	1318	100.0%	0.91 [0.79 , 1.05]		$\bullet \bullet \bullet \bullet \bullet \bullet$
Subtotal (95% CI)		1319		1318	100.0%	0.91 [0.79 , 1.05]		
Total events:	278		305				•	
Heterogeneity: Not appl	icable							
Test for overall effect: Z	= 1.28 (P =	0.20)						
2.1.4 Smartphone app								
Bricker 2020	116	1214	65	1201	100.0%	1.77 [1.32 , 2.37]		$\bullet \bullet \bullet \bullet \bullet \bullet$
Subtotal (95% CI)		1214		1201	100.0%	1.77 [1.32 , 2.37]		
Total events:	116		65				-	
Heterogeneity: Not appl	icable							
Test for overall effect: Z	= 3.80 (P =	0.0001)						
Test for subgroup different	ences: Chi ² =	= 17.07, df	= 3 (P = 0.0	007), I ² = 1	82.4%		0.2 0.5 1 2 5 Fayours control Fayours ACT	5
Risk of bias legend								

(A) Random sequence generation (selection bias)

(B) Allocation concealment (selection bias)

(C) Blinding of participants and personnel (performance bias)

(D) Blinding of outcome assessment (detection bias)

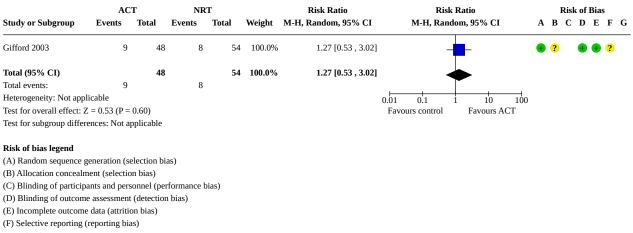
(E) Incomplete outcome data (attrition bias)

(F) Selective reporting (reporting bias)

(G) Other bias

Mindfulness for smoking cessation (Review) Copyright © 2022 The Authors. Cochrane Database of Systematic Reviews published by John Wiley & Sons, Ltd. on behalf of The Cochrane Collaboration.

Analysis 2.2. Comparison 2: Acceptance and commitment therapy (ACT), Outcome 2: ACT vs NRT



(G) Other bias

Analysis 2.3. Comparison 2: Acceptance and commitment therapy (ACT), Outcome 3: ACT vs brief advice

	AC	т	Brief a	dvice		Risk Ratio	Risk Ratio	Risk	of Bias
Study or Subgroup	Events	Total	Events	Total	Weight	M-H, Random, 95% CI	M-H, Random, 95% CI	ABC	DEFG
Mak 2020	12	70	10	74	100.0%	1.27 [0.59 , 2.75]	-	••	••?
Total (95% CI)		70		74	100.0%	1.27 [0.59 , 2.75]	•		
Total events:	12		10				Ť		
Heterogeneity: Not app	licable						0.01 0.1 1 10 100)	
Test for overall effect: 2	Z = 0.60 (P =	0.55)					Favours control Favours ACT		
Test for subgroup differ	ences: Not a	oplicable							

Risk of bias legend

(A) Random sequence generation (selection bias)

(B) Allocation concealment (selection bias)

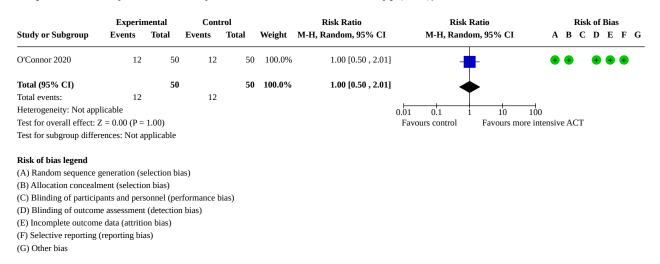
(C) Blinding of participants and personnel (performance bias)

(D) Blinding of outcome assessment (detection bias)

(E) Incomplete outcome data (attrition bias)

(F) Selective reporting (reporting bias)

Analysis 2.4. Comparison 2: Acceptance and commitment therapy (ACT), Outcome 4: ACT vs less intensive ACT



Analysis 2.5. Comparison 2: Acceptance and commitment therapy (ACT), Outcome 5: Mental health outcomes

Study	Depression	Anxiety	Quality of life	Stress	Negative affect	Other
Gifford 2003	Not assessed	Not assessed	Not assessed	Not assessed	Profile of Mood States (POMS): as- sessed at each fol- low-up. No differ- ence across condi- tions at post-treat- ment (F (1.83) = 0.688, P = 0.409), 6 months (F (1.82) = 0.438, P = 0.510), or 12 months (F (1.65) = 0.080, P = 0.779)	Not assessed
O'Connor 2020	Not assessed	Not assessed	Not assessed	Not assessed	Not assessed	Positive mental health - Mental Health Continuum - Short Form (MHC- SF): assessed at post-treatment and 6 months. No sig- nificant difference across conditions at post-treatment (ACT face-to-face vs behavioural sup- port: P = 0.491; ACT face-to-face + app v ACT face-to-face vs behavioural sup- port: P = 0.455) or 6 month (ACT face-to-face vs behavioural sup- port: P = 0.457; ACT face-to-face + app v ACT face-to-face P 0.990)

Mindfulness for smoking cessation (Review) Copyright © 2022 The Authors. Cochrane Database of Systematic Reviews published by John Wiley & Sons, Ltd. on behalf of The Cochrane Collaboration.

Comparison 3. Distress tolerance

Outcome or subgroup title	No. of studies	No. of partici- pants	Statistical method	Effect size
3.1 Distress tolerance vs matched-intensity smoking cessation treatment	1	69	Risk Ratio (M-H, Ran- dom, 95% CI)	0.87 [0.26, 2.98]
3.2 Distress tolerance vs less intensive smoking cessation treatment	1	49	Risk Ratio (M-H, Ran- dom, 95% CI)	1.63 [0.33, 8.08]
3.3 Mental health outcomes	2		Other data	No numeric data

Analysis 3.1. Comparison 3: Distress tolerance, Outcome 1: Distress tolerance vs matched-intensity smoking cessation treatment

Study or Subgroup	Distress to Events	lerance Total	Matched Events	control Total	Weight	Risk Ratio M-H, Random, 95% CI	Risk Ratio M-H, Random, 95% (Risk of Bias CI A B C D E F G
Bloom 2020	4	33	5	36	100.0%	0.87 [0.26 , 2.98]		2 2 🖷 🖶 ?
Total (95% CI)		33		36	100.0%	0.87 [0.26 , 2.98]		
Total events:	4		5					
Heterogeneity: Not app	licable						0.01 0.1 1 10	100
Test for overall effect: 2	Z = 0.22 (P = 0.2)	.83)						s distress tolerance
Test for subgroup differ	ences: Not app	licable						
Risk of bias legend								
(A) Random sequence	generation (sele	ection bias)						
(B) Allocation conceal	nent (selection	bias)						
(C) Blinding of particip	ants and perso	nnel (perfor	mance bias)					
(D) Blinding of outcom	e assessment (detection bi	as)					
(E) Incomplete outcom	e data (attrition	bias)						

(E) Incomplete outcome data (attrition bias)

(F) Selective reporting (reporting bias)

(G) Other bias

Analysis 3.2. Comparison 3: Distress tolerance, Outcome 2: Distress tolerance vs less intensive smoking cessation treatment

Study or Subgroup	Distress to Events	lerance Total	Less intensive o Events	omparator Total	Weight	Risk Ratio M-H, Random, 95% CI	Risk Ratio M-H, Random, 95% CI	Risk of Bias A B C D E F G
Brown 2013	4	27	2	22	100.0%	1.63 [0.33 , 8.08]		?? 🖶 🖶 ?
Total (95% CI)		27		22	100.0%	1.63 [0.33 , 8.08]		
Total events:	4		2					
Heterogeneity: Not applic	able						0.01 0.1 1 10	100
Test for overall effect: Z =	0.60 (P = 0.	55)						tress tolerance
Test for subgroup differen	ces: Not app	licable						
Risk of bias legend								
(A) Random sequence ger	eration (sele	ction bias)						
(B) Allocation concealment	nt (selection	bias)						
(C) Blinding of participan	ts and persor	nnel (perforr	nance bias)					
(D) Blinding of outcome a	issessment (d	letection bia	s)					
(E) Incomplete outcome d	ata (attrition	bias)						
(F) Selective reporting (re	porting bias)	1						
(G) Other bias								

Mindfulness for smoking cessation (Review)

Analysis 3.3. Comparison 3: Distress tolerance, Outcome 3: Mental health outcomes

Study	Depression	Anxiety	Quality of life	Stress	Negative affect	Other
Bloom 2020	Patient Health Ques- tionnaire-9 (PHQ-9): assessed at each fol- low-up, data not re- ported	Not assessed	Not assessed	Not assessed	Positive and Neg- ative Affect Scale (PANAS): assessed at each follow-up, data not reported	Not assessed
Brown 2013	Not assessed	Not assessed	Not assessed	Not assessed	Profile of Mood States (POMS): as- sessed at 4 weeks post-quit. No differ- ence across condi- tions. Intervention arm scored 46.2 at baseline and 45.7 at 4 weeks post-base- line (-0.5); compara- tor arm scored 46.6 at baseline and 45.5 at 4 weeks post- baseline (-1.1)	Not assessed

Comparison 4. Yoga

Outcome or subgroup title	No. of studies	No. of partici- pants	Statistical method	Effect size
4.1 Yoga vs matched-intensity smoking cessation treatment	1	55	Risk Ratio (M-H, Ran- dom, 95% CI)	1.44 [0.40, 5.16]
4.2 Mental health outcomes	2		Other data	No numeric data

Analysis 4.1. Comparison 4: Yoga, Outcome 1: Yoga vs matched-intensity smoking cessation treatment

	Yo	ga	Matched	control		Risk Ratio	Risk Ratio			Ris	k of	Bia	5	
Study or Subgroup	Events	Total	Events	Total	Weight	M-H, Random, 95% CI	M-H, Random, 95% CI	A	в	С	D	Е	F	G
Bock 2012	6	32	3	23	100.0%	1.44 [0.40 , 5.16]		?	?	1	Ŧ	?	•	
Total (95% CI)		32		23	100.0%	1.44 [0.40 , 5.16]								
Total events:	6		3											
Heterogeneity: Not app	licable						0.01 0.1 1 10 100							
Test for overall effect:	Z = 0.56 (P =	0.58)					Favours control Favours yoga							
Test for subgroup diffe	rences: Not a	pplicable												
Risk of bias legend														
(A) Random sequence	generation (s	election bi	as)											
(B) Allocation conceal	nent (selectio	on bias)												
(C) Blinding of particip	ants and per	sonnel (pei	formance bi	as)										
(D) Blinding of outcom	e assessmen	t (detectior	ı bias)											
(E) Incomplete outcom	e data (attriti	on bias)												
(F) Selective reporting	(reporting bi	as)												
(G) Other bias														

Analysis 4.2. Comparison 4: Yoga, Outcome 2: Mental health outcomes

Mental health outcomes										
Study	Depression	Anxiety	Quality of life	Stress	Negative affect	Other				

Mindfulness for smoking cessation (Review)



Bock 2012	Center for Epidemi- ologic Studies - De- pression Scale (CES- D): assessed at 6 months, data only reported for 8-week follow-up. No dif- ference across con- ditions at 8 weeks, controlling for base- line scores (P = 0.86). Intervention arm scored 10.4 at base- line and 9.3 at 8 weeks post-baseline (-1.1); comparator arm scored 8.8 at baseline and 8.8 at 8 weeks post-baseline (0)	State-Trait Anx- iety Inventory (STAIT): assessed at 6 months, data only reported for 8-week follow-up. No dif- ference across con- ditions at 8 weeks, controlling for base- line scores (P = 0.09). Intervention arm scored 43.6 at base- line and 39.4 at 8 weeks post-base- line and 41.6 at baseline and 41.3 at 8 weeks post-base- line (-0.3)	Not assessed	Not assessed	Not assessed	General wellbeing - 36-item Short Form Survey (SF-36): as- sessed at 6 months, data only report- ed for 8-week fol- low-up. No differ- ence across condi- tions at 8 weeks, controlling for base- line scores (P = 0.60). Intervention arm scored 48.8 at base- line and 52.8 at 8 weeks post-baseline (+4.0); comparator arm scored 52.1 at baseline and 53.0 at 8 weeks post-base- line (+0.9)
Gaskins 2015	CES-D: assessed at 8 weeks, 3 months, and 6 months. No significant differ- ences by group or group by time inter- actions	STAIT: assessed at 8 weeks, 3 months, and 6 months. No significant differ- ences by group or group by time inter- actions	Not assessed	Not assessed	Not assessed	Physical self-worth, attractiveness, phys- ical strength, and condition - Physical Self Perception Pro- file Scale (PSPP): as- sessed at 8 weeks, 3 months, and 6 months. No signifi- cant differences by group or group by time interactions

Comparison 5. Sensitivity analysis - excluding studies at high risk of bias

Outcome or subgroup title	No. of studies	No. of partici- pants	Statistical method	Effect size
5.1 Mindfulness training vs matched-in- tensity smoking cessation treatment	2	407	Risk Ratio (M-H, Random, 95% CI)	0.82 [0.51, 1.33]
5.2 Mindfulness training vs less intensive smoking cessation treatment	3	566	Risk Ratio (M-H, Random, 95% CI)	0.81 [0.50, 1.33]
5.2.1 vs. less intensive behavioural support	1	257	Risk Ratio (M-H, Random, 95% CI)	1.11 [0.57, 2.18]
5.2.2 vs. brief advice	1	213	Risk Ratio (M-H, Random, 95% CI)	0.47 [0.18, 1.23]
5.2.3 vs. self-help materials	1	96	Risk Ratio (M-H, Random, 95% CI)	0.75 [0.28, 2.00]

Mindfulness for smoking cessation (Review)

Cochrane Library

Trusted evidence. Informed decisions. Better health.

Analysis 5.1. Comparison 5: Sensitivity analysis - excluding studies at high risk of bias, Outcome 1: Mindfulness training vs matched-intensity smoking cessation treatment

	Mindfulness	training	Matched	control		Risk Ratio	Risk Ratio	Risk	of Bias
Study or Subgroup	Events	Total	Events	Total	Weight	M-H, Random, 95% CI	M-H, Random, 95% CI	АВС	DEFG
Pbert 2020	6	48	8	50	23.9%	0.78 [0.29 , 2.08]		??	•••
Vidrine 2016	20	154	24	155	76.1%	0.84 [0.48 , 1.45]	-	??	• • •
Total (95% CI)		202		205	100.0%	0.82 [0.51 , 1.33]	•		
Total events:	26		32				•		
Heterogeneity: Tau ² = 0	0.00; Chi ² = 0.02,	df = 1 (P =	0.90); I ² = 0 ⁴	%			0.01 0.1 1 10 1		
Test for overall effect: 2	Z = 0.79 (P = 0.43)	3)						fulness training	
Test for subgroup differ	ences: Not applie	cable							
0 1									
Risk of bias legend									
(A) Random sequence	generation (select	tion bias)							

(A) Random sequence generation (selection

(B) Allocation concealment (selection bias)

(C) Blinding of participants and personnel (performance bias)

(D) Blinding of outcome assessment (detection bias)

(E) Incomplete outcome data (attrition bias)

(F) Selective reporting (reporting bias)

(G) Other bias

Analysis 5.2. Comparison 5: Sensitivity analysis - excluding studies at high risk of bias, Outcome 2: Mindfulness training vs less intensive smoking cessation treatment

	Mindfulness	s training	Self-help n	naterials		Risk Ratio	Risk Ratio	Risk of Bias
Study or Subgroup	Events	Total	Events	Total	Weight	M-H, Random, 95% CI	M-H, Random, 95% CI	ABCDEFO
5.2.1 vs. less intensive	behavioural suj	oport						
Vidrine 2016	20	154	12	103	50.0%	1.11 [0.57 , 2.18]		?? 🕂 🖶 🕂
Subtotal (95% CI)		154		103	50.0%	1.11 [0.57 , 2.18]		
Total events:	20		12				Ť	
Heterogeneity: Not app	licable							
Test for overall effect: 2	Z = 0.32 (P = 0.7)	5)						
5.2.2 vs. brief advice								
Weng 2021	6	114	11	99	25.5%	0.47 [0.18 , 1.23]		? 🕂 🕂 🕂 🕂
Subtotal (95% CI)		114		99	25.5%	0.47 [0.18 , 1.23]		
Total events:	6		11				-	
Heterogeneity: Not app	licable							
Test for overall effect: 2	Z = 1.53 (P = 0.1	3)						
5.2.3 vs. self-help mate	erials							
Pbert 2020	6	48	8	48	24.4%	0.75 [0.28 , 2.00]		?? 🕀 🖶 🗣
Subtotal (95% CI)		48		48	24.4%	0.75 [0.28 , 2.00]		
Total events:	6		8					
Heterogeneity: Not app	licable							
Test for overall effect: 2	Z = 0.58 (P = 0.5	7)						
Total (95% CI)		316		250	100.0%	0.81 [0.50 , 1.33]		
Total events:	32		31				•	
Heterogeneity: Tau ² = 0	.01; Chi ² = 2.10,	df = 2 (P = 0)).35); I ² = 5%	ò			0.01 0.1 1 10	100
Test for overall effect: 2	Z = 0.82 (P = 0.4)	1)						dfulness training
Test for subgroup differ	ences: Chi ² = 2.	10, df = 2 (P	= 0.35), I ² = 4	4.7%				
Risk of bias legend								
(A) Random sequence §	anaration (salac	tion bias)						
(B) Allocation concealn	· ·	,						
ы) Anocation conceain	nent (selection b	145)						

(C) Blinding of participants and personnel (performance bias)

(D) Blinding of outcome assessment (detection bias)

(E) Incomplete outcome data (attrition bias)

(F) Selective reporting (reporting bias)

(G) Other bias

Mindfulness for smoking cessation (Review)



Comparison 6. Sensitivity analysis - complete cases

Outcome or subgroup title	No. of studies	No. of partici- pants	Statistical method	Effect size
6.1 Mindfulness training vs matched- intensity smoking cessation treat- ment	3	356	Risk Ratio (M-H, Random, 95% CI)	1.05 [0.69, 1.59]
6.2 Mindfulness training vs less inten- sive smoking cessation treatment	4	479	Risk Ratio (M-H, Random, 95% CI)	1.08 [0.53, 2.16]
6.2.1 vs. less intensive behavioural support	2	224	Risk Ratio (M-H, Random, 95% CI)	1.72 [0.62, 4.80]
6.2.2 vs. brief advice	1	165	Risk Ratio (M-H, Random, 95% CI)	0.50 [0.19, 1.29]
6.2.3 vs. self-help materials	1	90	Risk Ratio (M-H, Random, 95% CI)	0.78 [0.30, 2.08]
6.3 Mindfulness training vs no treat- ment	1	247	Risk Ratio (M-H, Random, 95% CI)	0.77 [0.41, 1.43]
6.4 Mindfulness-based relapse pre- vention vs no treatment	1	20	Risk Ratio (M-H, Random, 95% CI)	1.23 [0.72, 2.10]
6.5 ACT vs matched-intensity smok- ing cessation treatment	5	4537	Risk Ratio (M-H, Random, 95% CI)	1.05 [0.70, 1.57]
6.5.1 Face-to-face	2	437	Risk Ratio (M-H, Random, 95% CI)	0.71 [0.35, 1.44]
6.5.2 Telephone	1	81	Risk Ratio (M-H, Random, 95% CI)	1.14 [0.66, 1.96]
6.5.3 Website	1	2309	Risk Ratio (M-H, Random, 95% CI)	0.93 [0.81, 1.07]
6.5.4 Smartphone app	1	1710	Risk Ratio (M-H, Random, 95% CI)	1.85 [1.39, 2.47]
6.6 ACT vs NRT	1	71	Risk Ratio (M-H, Random, 95% CI)	1.63 [0.71, 3.72]
6.7 ACT vs brief advice	1	66	Risk Ratio (M-H, Random, 95% CI)	1.06 [0.54, 2.11]
6.8 ACT vs less intensive ACT	1	91	Risk Ratio (M-H, Random, 95% CI)	0.94 [0.47, 1.86]
6.9 Distress tolerance vs matched-in- tensity smoking cessation treatment	1	54	Risk Ratio (M-H, Random, 95% CI)	0.86 [0.26, 2.86]
6.10 Distress tolerance vs less inten- sive smoking cessation treatment	1	46	Risk Ratio (M-H, Random, 95% CI)	1.68 [0.34, 8.28]

Mindfulness for smoking cessation (Review)

Analysis 6.1. Comparison 6: Sensitivity analysis - complete cases, Outcome 1: Mindfulness training vs matched-intensity smoking cessation treatment

	Mindfulness	training	Matched	control		Risk Ratio	Risk Ratio	Ris	k of Bias
Study or Subgroup	Events	Total	Events	Total	Weight	M-H, Random, 95% CI	M-H, Random, 95% CI	АВС	DEFO
Davis 2014b	17	29	12	30	41.5%	1.47 [0.86 , 2.50]		??	•••
Pbert 2020	6	44	8	49	16.1%	0.84 [0.31 , 2.22]		??	$\bullet \bullet \bullet$
Vidrine 2016	20	103	24	101	42.4%	0.82 [0.48 , 1.38]	-	??	• • •
Total (95% CI)		176		180	100.0%	1.05 [0.69 , 1.59]	•		
Total events:	43		44				Ť		
Heterogeneity: Tau ² = 0	0.04; Chi ² = 2.68,	df = 2 (P =	0.26); I ² = 25	5%			0.01 0.1 1 10 1		
Test for overall effect: 2	Z = 0.21 (P = 0.84)	4)					Favours control Favours mindf		
Test for subgroup differ	rences: Not applic	able							
Risk of bias legend									
(A) Random sequence	generation (select	ion bias)							
1									

(B) Allocation concealment (selection bias)

(C) Blinding of participants and personnel (performance bias)

(D) Blinding of outcome assessment (detection bias)

(E) Incomplete outcome data (attrition bias)

(F) Selective reporting (reporting bias)

Cochrane

Librarv

Trusted evidence. Informed decisions.

Better health.

(G) Other bias

Analysis 6.2. Comparison 6: Sensitivity analysis - complete cases, Outcome 2: Mindfulness training vs less intensive smoking cessation treatment

	Mindfulness	training	Self-help n	naterials		Risk Ratio	Risk Ratio	Risk of Bias
Study or Subgroup	Events	Total	Events	Total	Weight	M-H, Random, 95% CI	M-H, Random, 95% CI	ABCDEF
6.2.1 vs. less intensive	behavioural sup	port						
Davis 2014a	11	23	5	32	24.0%	3.06 [1.23 , 7.61]		?? 🕂 🖶 🕂
Vidrine 2016	20	103	12	66	30.1%	1.07 [0.56 , 2.04]		?? 🕂 🖶 🕂
Subtotal (95% CI)		126		98	54.1%	1.72 [0.62 , 4.80]		
Total events:	31		17				-	
Heterogeneity: Tau ² = 0 Test for overall effect: 2			0.06); I ² = 719	%				
6.2.2 vs. brief advice								
Weng 2021	6	86	11	79	23.2%	0.50 [0.19 , 1.29]		? 🖶 🖶 🖶
Subtotal (95% CI)		86		79	23.2%	0.50 [0.19 , 1.29]		
Total events:	6		11				•	
Heterogeneity: Not app	licable							
Test for overall effect: 2	Z = 1.43 (P = 0.15	5)						
6.2.3 vs. self-help mate	erials							
Pbert 2020	6	44	8	46	22.7%	0.78 [0.30 , 2.08]	_ _	?? 🕂 🖶 🕂
Subtotal (95% CI)		44		46	22.7%	0.78 [0.30 , 2.08]		
Total events:	6		8				-	
Heterogeneity: Not app	licable							
Test for overall effect: 2	Z = 0.49 (P = 0.62	2)						
Total (95% CI)		256		223	100.0%	1.08 [0.53 , 2.16]	•	
Total events:	43		36					
Heterogeneity: Tau ² = 0).31; Chi ² = 7.98,	df = 3 (P = 0)	0.05); I ² = 629	%			0.01 0.1 1 10	100
Test for overall effect: 2	Z = 0.20 (P = 0.84)	4)					Favours control Favours mind	lfulness training
Test for subgroup differ	rences: Chi ² = 3.0	03, df = 2 (P	= 0.22), I ² = 3	3.9%				
Risk of bias legend								
(A) Random sequence	generation (select	tion bias)						
B) Allocation conceal	nent (selection bi	ias)						
C) Blinding of particip	ants and personn	el (performa	nce bias)					
D) Blinding of outcom								
E) Incomplete outcom	e data (attrition b	ias)						
F) Selective reporting	(reporting bias)							

(G) Other bias

Mindfulness for smoking cessation (Review)

Analysis 6.3. Comparison 6: Sensitivity analysis - complete cases, Outcome 3: Mindfulness training vs no treatment

Study or Subgroup	Mindfulness Events	training Total	Noth Events	ing Total	Weight	Risk Ratio M-H, Random, 95% CI	Risk Ratio M-H, Random, 95% CI	Risk of Bias ABCDEFG
Garrison 2020	14	112	22	135	100.0%	0.77 [0.41 , 1.43]		?? 🕈 🖶 🗣
Total (95% CI)		112		135	100.0%	0.77 [0.41 , 1.43]		
Total events:	14		22					
Heterogeneity: Not applie	cable						0.01 0.1 1 10	100
Test for overall effect: Z	= 0.84 (P = 0.40))					Favours control Favours min	indfulness training
Test for subgroup different	nces: Not applie	cable						
Risk of bias legend								
(A) Random sequence ge	neration (select	tion bias)						
(B) Allocation concealme	ent (selection bi	as)						
(C) Blinding of participat	nts and personn	el (performa	nce bias)					
(D) Blinding of outcome	assessment (de	tection bias)						
(E) Incomplete outcome	data (attrition b	ias)						
(F) Selective reporting (re	eporting bias)							

(G) Other bias

Analysis 6.4. Comparison 6: Sensitivity analysis - complete cases, Outcome 4: Mindfulness-based relapse prevention vs no treatment

Mindfulness-based relapse prevention No treatment **Risk Ratio Risk Ratio Risk of Bias** Study or Subgroup Events Total Events Total Weight M-H, Random, 95% CI M-H, Random, 95% CI ABCDEFG de Souza 2020 9 11 6 9 100.0% 1.23 [0.72, 2.10] ? ? . 1.23 [0.72 . 2.10] Total (95% CI) 11 9 100.0% 9 6 Total events: Heterogeneity: Not applicable 0.01 0.1 10 100 Test for overall effect: Z = 0.74 (P = 0.46) Favours mindfulness training Favours control Test for subgroup differences: Not applicable

Risk of bias legend

(A) Random sequence generation (selection bias)

(B) Allocation concealment (selection bias)

(C) Blinding of participants and personnel (performance bias)

(D) Blinding of outcome assessment (detection bias)

(E) Incomplete outcome data (attrition bias)(F) Selective reporting (reporting bias)

Analysis 6.5. Comparison 6: Sensitivity analysis - complete cases, Outcome 5: ACT vs matched-intensity smoking cessation treatment

	AC	Т	Matched	control		Risk Ratio	Risk Ratio	Risk of Bias
Study or Subgroup	Events	Total	Events	Total	Weight	M-H, Random, 95% CI	M-H, Random, 95% CI	ABCDEF
6.5.1 Face-to-face								
McClure 2020	14	173	28	176	16.9%	0.51 [0.28, 0.93]		?? 🕂 🖶 🕂
O'Connor 2020	12	47	10	41	14.5%	1.05 [0.51 , 2.17]	_ _	$\bullet \bullet \bullet \bullet \bullet \bullet$
Subtotal (95% CI)		220		217	31.4%	0.71 [0.35 , 1.44]	•	
Total events:	26		38					
Heterogeneity: Tau ² = 0	0.15; Chi ² = 2	2.26, df = 1	(P = 0.13);	$I^2 = 56\%$				
Test for overall effect:	Z = 0.95 (P =	0.34)						
6.5.2 Telephone								
Bricker 2014a	18	43	14	38	18.2%	1.14 [0.66 , 1.96]		
Subtotal (95% CI)		43		38	18.2%	1.14 [0.66 , 1.96]		
Total events:	18		14				T	
Heterogeneity: Not app	olicable							
Test for overall effect:	Z = 0.46 (P =	0.65)						
6.5.3 Website								
Bricker 2018	278	1141	305	1168	26.4%	0.93 [0.81 , 1.07]		$\bullet \bullet \bullet \bullet \bullet \bullet$
Subtotal (95% CI)		1141		1168	26.4%	0.93 [0.81 , 1.07]	4	
Total events:	278		305				1	
Heterogeneity: Not app	olicable							
Test for overall effect:	Z = 0.97 (P =	0.33)						
6.5.4 Smartphone app)							
Bricker 2020	116	839	65	871	23.9%	1.85 [1.39 , 2.47]	-	$\bullet \bullet \bullet \bullet \bullet \bullet$
Subtotal (95% CI)		839		871	23.9%	1.85 [1.39 , 2.47]		
Total events:	116		65				•	
Heterogeneity: Not app	olicable							
Test for overall effect:	Z = 4.19 (P <	0.0001)						
Total (95% CI)		2243		2294	100.0%	1.05 [0.70 , 1.57]		
Total events:	438		422				Ť	
Heterogeneity: Tau ² = (0.16; Chi ² = 2	3.20, df =	4 (P = 0.000	01); I ² = 83	%	0.	01 0.1 1 10 1	- .00
Test for overall effect:	Z = 0.22 (P =	0.83)					Favours control Favours ACT	
Test for subgroup diffe	rences: Chi ² =	= 18.85, df	= 3 (P = 0.0	0003), I ² =	84.1%			
Risk of bias legend								

(A) Random sequence generation (selection bias)

(B) Allocation concealment (selection bias)

(C) Blinding of participants and personnel (performance bias)

(D) Blinding of outcome assessment (detection bias)

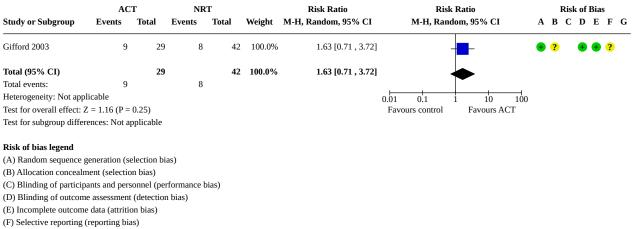
(E) Incomplete outcome data (attrition bias)

(F) Selective reporting (reporting bias)

(G) Other bias

Mindfulness for smoking cessation (Review) Copyright © 2022 The Authors. Cochrane Database of Systematic Reviews published by John Wiley & Sons, Ltd. on behalf of The Cochrane Collaboration.

Analysis 6.6. Comparison 6: Sensitivity analysis - complete cases, Outcome 6: ACT vs NRT



(G) Other bias

G) Other blas

Analysis 6.7. Comparison 6: Sensitivity analysis - complete cases, Outcome 7: ACT vs brief advice

	AC	Г	Brief a	dvice		Risk Ratio	Risk Ratio	Risk of Bias
Study or Subgroup	Events	Total	Events	Total	Weight	M-H, Random, 95% CI	M-H, Random, 95% CI	ABCDEFG
Mak 2020	12	35	10	31	100.0%	1.06 [0.54 , 2.11]	-	••• ••?
Total (95% CI)		35		31	100.0%	1.06 [0.54 , 2.11]	•	
Total events:	12		10				Ť	
Heterogeneity: Not app	licable						0.01 0.1 1 10 1	H .00
Test for overall effect:	Z = 0.17 (P =	0.86)					Favours control Favours ACT	
Test for subgroup different	rences: Not ap	plicable						

Risk of bias legend

(A) Random sequence generation (selection bias)

(B) Allocation concealment (selection bias)

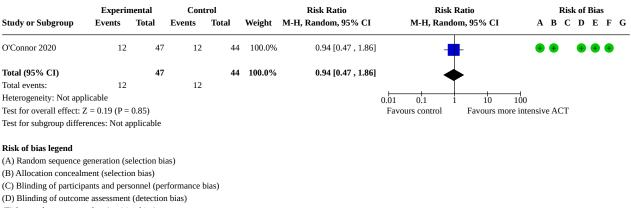
(C) Blinding of participants and personnel (performance bias)

(D) Blinding of outcome assessment (detection bias)

(E) Incomplete outcome data (attrition bias)

(F) Selective reporting (reporting bias)

Analysis 6.8. Comparison 6: Sensitivity analysis - complete cases, Outcome 8: ACT vs less intensive ACT



- (E) Incomplete outcome data (attrition bias)
- (F) Selective reporting (reporting bias)

(G) Other bias

Analysis 6.9. Comparison 6: Sensitivity analysis - complete cases, Outcome 9: Distress tolerance vs matched-intensity smoking cessation treatment

Study or Subgroup	Distress to Events	lerance Total	Matched Events	control Total	Weight	Risk Ratio M-H, Random, 95% CI	Risk Ratio M-H, Random, S		of Bias DEFG
Bloom 2020	4	26	5	28	100.0%	0.86 [0.26 , 2.86]]	??	• • ?
Total (95% CI)		26		28	100.0%	0.86 [0.26 , 2.86]	•		
Total events:	4		5				1		
Heterogeneity: Not app	licable						0.01 0.1 1	10 100	
Test for overall effect: 2	Z = 0.24 (P = 0.24)	.81)					Favours control F	avours distress tolerance	
Test for subgroup differ	ences: Not app	licable							

Risk of bias legend

(A) Random sequence generation (selection bias)

(B) Allocation concealment (selection bias)

(C) Blinding of participants and personnel (performance bias)

(D) Blinding of outcome assessment (detection bias)

(E) Incomplete outcome data (attrition bias)

(F) Selective reporting (reporting bias)

Analysis 6.10. Comparison 6: Sensitivity analysis - complete cases, Outcome 10: Distress tolerance vs less intensive smoking cessation treatment

Study or Subgroup	Distress to Events	lerance Total	Less intensive co Events	omparator Total	Weight	Risk Ratio M-H, Random, 95% CI	Risk Ratio M-H, Random, 95% CI		sk of Bias CDEFG
Brown 2013	4	25	2	21	100.0%	1.68 [0.34 , 8.28]		??	+ + ?
Total (95% CI)		25		21	100.0%	1.68 [0.34 , 8.28]			
Total events:	4		2						
Heterogeneity: Not applic	able						0.01 0.1 1 10 10	+ 00	
Test for overall effect: Z =	= 0.64 (P = 0.	52)					Favours control Favours distres	ss tolerance	
Test for subgroup differen	ices: Not app	licable							
Risk of bias legend									
(A) Random sequence get	neration (sele	ection bias)							
(B) Allocation concealme	nt (selection	bias)							
(C) Blinding of participan	its and persor	nnel (perform	nance bias)						
(D) Blinding of outcome	assessment (o	letection bia	s)						
(E) Incomplete outcome d	lata (attrition	bias)							
(F) Selective reporting (re	porting bias)	1							
(G) Other bias									

Comparison 7. Sensitivity analysis - mindfulness training adjusting for clustering in Pbert 2020

Outcome or subgroup title	No. of studies	No. of partici- pants	Statistical method	Effect size
7.1 Mindfulness training vs matched-intensity smoking cessa- tion treatment	3	501	Risk Ratio (M-H, Random, 95% CI)	1.01 [0.68, 1.50]
7.1.1 Face-to-face	2	444	Risk Ratio (M-H, Random, 95% CI)	1.05 [0.64, 1.72]
7.1.2 Smartphone app	1	57	Risk Ratio (M-H, Random, 95% CI)	0.83 [0.25, 2.77]
7.2 Mindfulness training vs less in- tensive smoking cessation treat- ment	5	773	Risk Ratio (M-H, Random, 95% CI)	1.22 [0.66, 2.26]
7.2.1 vs. less intensive behavioural support	2	453	Risk Ratio (M-H, Random, 95% CI)	1.31 [0.75, 2.30]
7.2.2 vs. brief advice	1	213	Risk Ratio (M-H, Random, 95% CI)	0.47 [0.18, 1.23]
7.2.3 vs. self-help materials	1	56	Risk Ratio (M-H, Random, 95% CI)	0.80 [0.24, 2.67]
7.2.4 vs. mixed treatment	1	51	Risk Ratio (M-H, Random, 95% CI)	2.77 [1.30, 5.94]

Mindfulness for smoking cessation (Review)

Copyright © 2022 The Authors. Cochrane Database of Systematic Reviews published by John Wiley & Sons, Ltd. on behalf of The Cochrane Collaboration.

Analysis 7.1. Comparison 7: Sensitivity analysis - mindfulness training adjusting for clustering in Pbert 2020, Outcome 1: Mindfulness training vs matched-intensity smoking cessation treatment

	Mindfulness	training	Matched	control		Risk Ratio	Risk Ratio	Risk of Bias
Study or Subgroup	Events	Total	Events	Total	Weight	M-H, Random, 95% CI	M-H, Random, 95% CI	ABCDEFG
7.1.1 Face-to-face								
Davis 2014b	17	68	12	67	36.7%	1.40 [0.72 , 2.69]	_ _	?? + 🖶 🕂
Vidrine 2016	20	154	24	155	52.4%	0.84 [0.48 , 1.45]	-	?? 🗣 🖶 🗣
Subtotal (95% CI)		222		222	89.1%	1.05 [0.64 , 1.72]	•	
Total events:	37		36				Ť	
Heterogeneity: Tau ² = 0.0	03; Chi ² = 1.36,	df = 1 (P = 0)).24); I ² = 26	5%				
Test for overall effect: Z	= 0.18 (P = 0.86	5)						
7.1.2 Smartphone app								
Pbert 2020	4	28	5	29	10.9%	0.83 [0.25 , 2.77]	_	?? 🗭 🖶 🖶
Subtotal (95% CI)		28		29	10.9%	0.83 [0.25 , 2.77]		
Total events:	4		5					
Heterogeneity: Not appli	cable							
Test for overall effect: Z	= 0.31 (P = 0.76	5)						
Total (95% CI)		250		251	100.0%	1.01 [0.68 , 1.50]		
Total events:	41		41				Ť	
Heterogeneity: Tau ² = 0.0	00; Chi ² = 1.47,	df = 2 (P = 0)	$(.48); I^2 = 0^6$	%		0.0	01 0.1 1 10	100
Test for overall effect: Z		-						dfulness training
Test for subgroup differe		·	= 0.73), I ² =	0%				0

Risk of bias legend

(A) Random sequence generation (selection bias)

(B) Allocation concealment (selection bias)

(C) Blinding of participants and personnel (performance bias)

(D) Blinding of outcome assessment (detection bias)

(E) Incomplete outcome data (attrition bias)

(F) Selective reporting (reporting bias)

Analysis 7.2. Comparison 7: Sensitivity analysis - mindfulness training adjusting for clustering in Pbert 2020, Outcome 2: Mindfulness training vs less intensive smoking cessation treatment

	Mindfulness training		Self-help materials		Risk Ratio		Risk Ratio	Risk of Bias	
Study or Subgroup	Events	Total	Events	Total	Weight	M-H, Random, 95% CI	M-H, Random, 95% CI	ABCDEFG	
7.2.1 vs. less intensive	behavioural sup	port							
Davis 2014a	11	105	5	91	18.0%	1.91 [0.69 , 5.28]	+	?? + 🖶 🕂	
Vidrine 2016	20	154	12	103	24.9%	1.11 [0.57 , 2.18]		?? 🕂 🖶 🕂	
Subtotal (95% CI)		259		194	42.9%	1.31 [0.75 , 2.30]	•		
Total events:	31		17				•		
Heterogeneity: Tau ² = 0	0.00; Chi ² = 0.75,	df = 1 (P = 0	.39); I ² = 0%						
Test for overall effect: 2	Z = 0.95 (P = 0.34)	4)							
7.2.2 vs. brief advice									
Weng 2021	6	114	11	99	19.1%	0.47 [0.18 , 1.23]	_ _	? 🖶 🖶 🖶	
Subtotal (95% CI)		114		99	19.1%	0.47 [0.18 , 1.23]			
Total events:	6		11				•		
Heterogeneity: Not app	licable								
Test for overall effect: 2	Z = 1.53 (P = 0.13	3)							
7.2.3 vs. self-help mate	erials								
Pbert 2020	4	28	5	28	15.0%	0.80 [0.24 , 2.67]		?? 😫 🖶 🖶	
Subtotal (95% CI)		28		28	15.0%	0.80 [0.24 , 2.67]			
Total events:	4		5						
Heterogeneity: Not app	licable								
Test for overall effect: 2	Z = 0.36 (P = 0.72	2)							
7.2.4 vs. mixed treatm	ent								
Singh 2014	16	25	6	26	23.0%	2.77 [1.30 , 5.94]		• ? • ? ?	
Subtotal (95% CI)		25		26	23.0%	2.77 [1.30 , 5.94]			
Total events:	16		6						
Heterogeneity: Not app	licable								
Test for overall effect: 2	Z = 2.63 (P = 0.0	09)							
Total (95% CI)		426		347	100.0%	1.22 [0.66 , 2.26]			
Total events:	57		39				T		
Heterogeneity: Tau ² = 0).28; Chi ² = 9.48,	df = 4 (P = 0)	0.05); I ² = 589	%		Ω	.01 0.1 1 10	100	
Test for overall effect: 2	Z = 0.64 (P = 0.52)	2)						lfulness training	
	rences: Chi ² = 8.7	,	0.000 70 0					0	

Risk of bias legend

(A) Random sequence generation (selection bias)

(B) Allocation concealment (selection bias)

(C) Blinding of participants and personnel (performance bias)

(D) Blinding of outcome assessment (detection bias)

(E) Incomplete outcome data (attrition bias)

(F) Selective reporting (reporting bias)

(G) Other bias

APPENDICES

Appendix 1. Search strategies

Cochrane Tobacco Addiction Group Specialised Register

- 1. MESH DESCRIPTOR Mindfulness EXPLODE ALL
- 2. MESH DESCRIPTOR Meditation EXPLODE ALL
- 3. MESH DESCRIPTOR Mind-Body Therapies EXPLODE ALL
- 4. MESH DESCRIPTOR Mind-Body Relations, Metaphysical EXPLODE ALL
- 5. MESH DESCRIPTOR Breathing Exercises EXPLODE ALL
- 6. ((meditat* OR mindful* OR relaxation* mind-body OR body-mind)):TI,AB,MH,EMT,KY,XKY
- 7. ((Samadhi OR Samapatti)):TI,AB,MH,EMT,KY,XKY
- 8. ((acceptance adj2 commitment)):TI,AB,MH,EMT,KY,XKY
- 9. #8 OR #7 OR #6 OR #5 OR #4 OR #3 OR #2 OR #1

Mindfulness for smoking cessation (Review)



CENTRAL

- 1. MESH DESCRIPTOR Mindfulness EXPLODE ALL
- 2. MESH DESCRIPTOR Meditation EXPLODE ALL
- 3. MESH DESCRIPTOR Mind-Body Therapies EXPLODE ALL
- 4. MESH DESCRIPTOR Mind-Body Relations, Metaphysical EXPLODE ALL
- 5. MESH DESCRIPTOR Breathing Exercises EXPLODE ALL
- 6. ((meditat* OR mindful* OR relaxation* mind-body OR body-mind)):TI,AB,MH,EMT,KY,XKY
- 7. ((Samadhi OR Samapatti)):TI,AB,MH,EMT,KY,XKY
- 8. ((acceptance adj2 commitment)):TI,AB,MH,EMT,KY,XKY
- 9. #8 OR #7 OR #6 OR #5 OR #4 OR #3 OR #2 OR #1
- 10.MESH DESCRIPTOR Tobacco Use Disorder EXPLODE ALL NOT SRTAG
- 11.MESH DESCRIPTOR Tobacco Use Cessation EXPLODE ALL NOT SRTAG
- 12.MESH DESCRIPTOR Tobacco Smoke Pollution EXPLODE ALL NOT SRTAG
- 13. MESH DESCRIPTOR Tobacco Use Cessation Products EXPLODE ALL NOT SRTAG
- 14.MESH DESCRIPTOR Tobacco, Smokeless EXPLODE ALL NOT SRTAG
- 15. (SMOKING* or TOBACCO or TOBACCO-USE-DISORDER* or TOBACCO-SMOKELESS* or TOBACCO-SMOKE-POLLUTION* or TOBACCO-USE-CESSATION* or NICOTINE*):MH NOT SRTAG
- 16. (smoking cessation):MH NOT SRTAG
- 17. (SMOKING CESSATION or ANTISMOK*):TI,AB NOT SRTAG
- 18. (quit* or smok* or nonsmok* or cigar* or tobacco* or nicotine*):TI NOT SRTAG
- 19.MESH DESCRIPTOR Smoking Cessation EXPLODE ALL NOT SRTAG
- 20.#10 OR #11 OR #12 OR #13 OR #14 OR #15 OR #16 OR #17 OR #18 OR #19
- 21.#20 AND #9

MEDLINE/Embase/PsycINFO (in Ovid)

- 1. exp Smoking Cessation/
- 2. exp "Tobacco Use Disorder"/
- 3. (SMOKING* or TOBACCO or "TOBACCO USE DISORDER*" or "TOBACCO USE CESSATION*" or NICOTINE*).mp.
- 4. (SMOKING CESSATION or ANTISMOK*).ti,ab.
- 5. (quit* or smok* or nonsmok* or cigar* or tobacco* or nicotine*).ti.
- 6. smoking cessation.mp.
- 7. exp "Tobacco Use Cessation"/
- 8. 1 or 2 or 3 or 4 or 5 or 6 or 7
- 9. exp mindfulness/
- 10.exp meditation/
- 11.exp "Mind Body Therapies"/
- 12.exp "Mind Body Relations, Metaphysical"/
- 13.exp Breathing Exercises/
- 14. (meditat* or mindful* or "relaxation* mind body" or "body mind").mp.
- 15. (Samadhi or Samapatti).mp.
- 16. (acceptance adj2 commitment).ti,ab.
- 17.9 or 10 or 11 or 12 or 13 or 14 or 15 or 16

18.8 and 17

HISTORY

Protocol first published: Issue 7, 2020

CONTRIBUTIONS OF AUTHORS

SJ wrote the protocol with input from all review authors. JLB carried out the manual searches and JT the automated searches. SJ, JLB, NL and EN screened studies and extracted data. SJ conducted the analyses and wrote the review with input from all review authors.

Mindfulness for smoking cessation (Review)

Copyright © 2022 The Authors. Cochrane Database of Systematic Reviews published by John Wiley & Sons, Ltd. on behalf of The Cochrane Collaboration.



DECLARATIONS OF INTEREST

All review authors declare no financial links with tobacco companies or e-cigarette manufacturers or their representatives.

SJ: none reported

JB has undertaken research and consultancy for manufacturers of smoking cessation medications (Pfizer and Johnson & Johnson).

EN: none reported

JLB: none reported

EH: none reported

NL: none reported

SOURCES OF SUPPORT

Internal sources

• Nuffield Department of Primary Care Health Sciences, University of Oxford, UK

Editorial base for the Cochrane Tobacco Addiction Group

External sources

• Cancer Research UK, UK

SJ's salary was paid by a grant funded by Cancer Research UK (C1417/A22962)

• University College London, UK

JB's salary was paid by University College London

National Institute for Health Research, UK

Infrastructure funding for the Cochrane Tobacco Addiction Group

DIFFERENCES BETWEEN PROTOCOL AND REVIEW

- We specified in our protocol that we would include measures of depression, anxiety, quality of life, and stress as indicators of mental health and well-being. We also included data on positive and negative affect as several of our included studies had reported on these outcomes.
- We originally proposed that in the case of cluster-RCTs, we would extract a direct estimate of the required effect from an analysis that properly accounted for the cluster design, and where such data were unavailable, we would perform an approximately correct analysis if we could extract the intracluster correlation coefficient (ICC). However, the one cluster-RCT we identified as suitable for inclusion did not present an analysis adjusting for the clustering effect or report an ICC. Therefore, we used unadjusted data for the primary analysis and performed a sensitivity analysis where we estimated the ICC (0.03), based on the ICC reported in other smoking cessation studies (Fanshawe 2017), and adjusted the analysis on this basis.
- We originally planned to conduct subgroup analyses categorising studies by (broad) intervention type, the type/intensity of control
 treatment received, population type, baseline motivation to quit, baseline mental health, number of intervention behaviour change
 techniques, mode of intervention delivery, and type of therapist. Given the studies covered a diverse set of interventions, we did not
 consider it appropriate to pool all studies in a single meta-analysis, so we stratified our pooled analyses by intervention type. It was
 then possible to conduct subgroup analyses by the type and intensity of control treatment received and mode of intervention delivery.