THE <u>P</u>ARKINSON'S <u>R</u>EAL-WORLD <u>I</u>MPACT ASSES<u>SM</u>ENT (PRISM) STUDY: A EUROPEAN SURVEY OF THE BURDEN OF PARKINSON'S DISEASE IN PATIENTS AND THEIR CARERS

Eduardo Tolosa,^{a,*} Georg Ebersbach,^b Joaquim J. Ferreira,^c Olivier Rascol,^d Angelo Antonini,^e Thomas Foltynie,^f Rachel Gibson,^g Diogo Magalhaes,^h J. Francisco Rocha,^h Andrew Lees^f

^aHospital Clínic de Barcelona, University of Barcelona, Barcelona, Spain; ^bMovement Disorders Clinic, Beelitz-Heilstätten, Germany; ^cLaboratory of Clinical Pharmacology and Therapeutics, Faculdade de Medicina, Universidade de Lisboa, Lisbon, Portugal; ^dToulouse Parkinson Expert Center, Departments of Neurosciences and Clinical Pharmacology, Centre d'Investigation Clinique de Toulouse CIC1436, NS-Park/FCRIN Network, and NeuroToul COEN Center, University Hospital of Toulouse, INSERM, University of Toulouse, Toulouse, France; ^eParkinson Disease and Movement Disorder Unit, Department of Neurosciences, University of Padova, Padova, Italy; ^fDepartment of Clinical and Movement Neurosciences, National Hospital for Neurology and Neurosurgery, London, United Kingdom; ^gThe Cure Parkinson's Trust, London, United Kingdom; ^hBIAL – Portela & C^a S.A., Coronado, Portugal

*Correspondence to:

Eduardo Tolosa, Parkinson Disease and Movement Disorder Unit, Neurology Service, Hospital Clínic de Barcelona, Institut d'Investigacions Biomèdiques August Pi i Sunyer (IDIBAPS), University of Barcelona, Centro de Investigación Biomédica en Red sobre Enfermedades Neurodegenerativas (CIBERNED:CB06/05/0018-ISCIII), Barcelona, Spain Tel: +34 696431354 Email: etolosa@clinic.cat

Running title: PRISM European study of Parkinson's disease

ABSTRACT

BACKGROUND: A greater understanding of the everyday experiences of people with Parkinson's disease (PD) and their carers may help improve clinical practice.

OBJECTIVE: The Parkinson's Real-world Impact assesSMent (PRISM) study evaluated medication use, health-related quality of life (HRQoL) and the use of healthcare resources by people with PD and their carers.

METHODS: PRISM is an observational cross-sectional study, in which people with PD and their carers completed an online survey using structured questionnaires, including the Parkinson's Disease Quality of Life Questionnaire (PDQ-39), Non-Motor Symptoms Questionnaire (NMSQuest) and Zarit Burden Interview (ZBI).

RESULTS: Data were collected from 861 people with PD (mean age, 65.0 years; mean disease duration, 7.7 years) and 256 carers from six European countries. People with PD reported a large number of different co-morbidities, non-motor symptoms (mean NMSQuest score, 12.8), and impaired HRQoL (median PDQ-39 summary score, 29.1). Forty-five percent of people with PD reported at least one impulse control behaviour. Treatment patterns varied considerably between different European countries. Levodopa was taken in the last 12 months by 85.9% of participants, and as monotherapy by 21.8%. Carers, who were mostly female (64.8%) and the partner/spouse of the person with PD (82.1%), reported mild to moderate burden (mean ZBI total score, 26.6).

CONCLUSIONS: The PRISM study sheds light on the lives of people with PD and those who care for them, re-emphasising the many challenges they face in everyday life. The study also provides insights into the current treatment of PD in Europe.

Keywords: Caregivers; Catechol O-Methyltransferase Inhibitors; Comorbidity; Dopamine Agonists; Europe; Levodopa; Observational Study; Parkinson Disease; Quality of Life; Surveys and Questionnaires.

INTRODUCTION

Parkinson disease (PD) is the most common neurodegenerative movement disorder, with estimated prevalence and incidence rates in Europe of approximately 108–257/100,000 and 11–19/100,000 per year, respectively [1]. Data from the Global Burden of Disease Study have shown that the number of people with PD has more than doubled globally over the last 25 years to over 6 million, in part due to more people living for longer [2].

People with PD have to contend with increasing physical disability, a greater risk of dementia and depression, and treatment-related complications including dyskinesias and impulse control disorders [3–8], all of which can affect their health-related quality of life (HRQoL) [9]. The lives of carers are also affected, resulting in situational anxiety and depression and physical exhaustion, as well as financial hardship [9–13].

A greater understanding of the everyday experiences of people with PD may help to improve clinical practice and improve the quality of life of patients and those who care for them.

MATERIALS AND METHODS

Study design

The Parkinson's Real-world Impact assesSMent (PRISM) study is a European, observational, crosssectional survey designed by an international scientific committee in collaboration with The Cure Parkinson's Trust (a United Kingdom-based research-driven charity). The data were collected using an online questionnaire, completed by people with PD and their carers (**Appendix 1**). The questionnaire comprised two main sections: the first was completed from the perspective of the people with PD, either by themselves or with the help of their carers, and the second was completed by the primary carer. An initial pilot study was conducted in the United Kingdom (February–March 2019), following which the survey was modified to improve clarity and then translated for use in other European countries (France, Germany, Italy, Portugal and Spain). Data from the pilot study were included in the final analysis.

A process was undertaken in the United Kingdom to determine whether ethical approval was required for the study, using online tools provided by the NHS England Health Research Authority. This indicated that the study was research ('*Is my study research?*' <u>http://www.hra-decisiontools.org.uk/research/</u>) but did not require NHS Research Ethics Committee (REC) approval ('*Do I need NHS REC approval?*' <u>http://www.hra-decisiontools.org.uk/ethics/</u>). Participation in the study was voluntary for all respondents (including omitting individual survey questions that a respondent did not wish to answer). The survey was

made available primarily via patient groups and at the discretion of selected healthcare centres (if 'advertisement' was required in order to extend reach in any of the participating countries, this was not in any way coercive, relying solely on leaflets in patient waiting rooms); and no identifying information about respondents was requested or held by researchers involved in the study. All participants were informed before entering the survey that all information would be treated confidentially and stored securely, as required by General Data Protection Regulation. Healthcare professionals had no direct role in recruitment.

Study population

People with PD and their carers were recruited through the help of PD advocacy groups in each country, through email and social media campaigns; and leaflets made available at patient advocacy group events in Portugal, Spain and the United Kingdom, and in specialist PD clinics in Spain. Since participation in the online survey was voluntary, it was not possible to actively screen a patient sample that was representative of the whole PD population. However, recruitment efforts aimed to reach the maximum number of people with PD in each of the target countries. Advocacy groups (**Appendix 2**) maintain online networks of people with PD, through regular newsletters, online forums and social media.

Study assessments

It was advised that, if possible, most of the questions in the online questionnaire should be completed by people with PD and carers together. Sensitive questions (e.g. relating to sexual functioning) were optional and placed in a separate section at the end of the survey, where it was clearly indicated that these questions could be completed by the patient or carer alone.

Questionnaire for people with PD

Socio-demographic data and information on co-morbidities, pharmacological treatment, the use of healthcare resources and the impact of PD on employment, family relationships, sexual relationships and impulse control behaviour were obtained using structured questionnaires (**Appendix 1**). HRQoL was assessed using the Parkinson's Disease Quality of Life Questionnaire (PDQ-39; Oxford University Innovation Limited) [14] and non-motor symptoms were assessed using the Non-Motor Symptoms Questionnaire (NMSQuest; International Parkinson and Movement Disorder Society, Inc.) [15]. The PDQ-39 has been validated for use in all of the languages used in PRISM. The NMSQuest has been translated and validated for use in English, Spanish and German. Agreement for translation into French, Italian and Portuguese was obtained from the developer (translation conducted by UK Techtrans Ltd.). Impulsivity assessment was based on the Questionnaire for Impulsive-Compulsive Disorder in

Parkinson's Disease (QUIP) [16], where patients were asked whether they, or others close to them, thought that they had problems related to gambling, hypersexuality, buying too much, eating too much, taking too much PD medication, or spending too much time on hobbies ('hobbyism'). Questions relating to sexual relationships were taken from the Medical Outcomes Study Sexual Functioning Scale [17]. Questions relating to demographics, comorbidities and employment status were collected without specific tools/questionnaires.

Carer questionnaire

Socio-demographic data, including information on the carer's relationship to the person with PD, the number of hours spent caring for the person with PD, the use of social network support to help with care, and the impact of PD on the carer's relationship with the patient, were obtained by a structured interview (**Appendix 1**). Carer burden was assessed using the Zarit Burden Interview (ZBI; Mapi Research Trust) [18, 19]. The ZBI comprises 22 questions about the impact of the patient's disabilities on the carer's life. Answers are scored 0 for 'never', 1 for 'rarely', 2 for 'sometimes', 3 for 'quite frequently' and 4 for 'nearly always', with the total scores ranging from 0–88 (0–20, little or no burden; 21–40, mild to moderate burden; 41–60, moderate to severe burden; 61–88, severe burden [20]). The ZBI has been validated for use in all of the languages used in PRISM.

Statistical methods

A target of 100 responses was set for each country. While the study was not powered to demonstrate statistical differences, representation of population sub-groups (patient age, nature of therapeutic intervention) was attempted. No formal statistical analyses were performed. Continuous variables were summarised using descriptive statistics, and categorical variables were summarised using frequency counts and percentages.

RESULTS

Study population

Between 11th April 2019 and 31st July 2019, data were collected from 861 people with PD (of whom 599 provided complete responses and 262 provided partial responses) and from 256 carers from six European countries (France, Germany, Italy, Portugal, Spain and the United Kingdom). 'Complete response' was defined as reaching the end of the non-optional questions (all questions up to and including Q84; see **Appendix 1**) before submitting the survey responses. Of the 599 respondents who reached the end of the non-optional questions, a small proportion did not reply to all previous questions (PDQ-39, n=1; Q10, n=11; Q83, n=11). 'Partial response' was defined as failure to meet the criterion for complete response.

Characteristics of people with PD

The mean age of the studied population was 65.0 years (ranging from 62.2 years in Germany to 68.8 years in France) and 50.5% were male (**Table 1**). The majority of participants (85.9%) were aged between 50 and 79 years. The mean age at diagnosis was 57.7 years (ranging from 54.3 years in Germany to 59.8 years in France) and the mean disease duration was 7.7 years (ranging from 6.2 years in the United Kingdom to 9.5 years in France). Most of the participants lived in urban locations, since 80.8% travelled <30 miles/50 km to see a specialist. The population was well educated, with 34.0% having a university degree or post-graduate degree, and <20% having primary or secondary non-advanced school/vocational training as their highest education level.

A range of co-morbidities were reported with the most frequent ($\geq 10\%$ of participants) being hypertension (25.3%), depression (21.9%), anxiety (15.8%) and rheumatological conditions (10.6%) (**Table 1**).

Use of anti-PD medication

Levodopa had been taken in the last year by 85.9% of participants (**Figure 1A**) and was the first prescribed anti-PD medication in 67.4%, ranging from 58.2% in France to 87.5% in Portugal. Levodopa was taken as monotherapy by 21.8% of the overall population, ranging from 8.3% in Germany to 38.3% in the United Kingdom (**Figure 2**). The use of levodopa increased with age: levodopa was used by 65.8% of people with PD aged 40–49 years, 78.7% of those aged 50–59 years, 88.1% of those aged 60–69 years, 88.4% of those aged 70–79 years and 89.8% of those aged 80–89 years. Dopamine agonists and MAO-B inhibitors were taken as monotherapy by 4.1% and 1.8% of participants in the overall population, respectively.

Dopamine agonists, MAO-B inhibitors and COMT inhibitors were currently taken (last 12 months) by 52.8%, 42.3% and 15.4% of people with PD, respectively (**Figure 1A**). Of all the anti-PD classes, dopamine agonists were the anti-PD medication that was most commonly discontinued (16%), followed by MAO-B inhibitors (13%) and COMT inhibitors (6%) (**Figure 1A**). The commonest reason for stopping treatment with a dopamine agonist was an adverse reaction (10.5%), whereas the most common reason for stopping treatment with both MAO-B and COMT inhibitors was 'stopped working or reemergence of wearing off' effects (MAO-B inhibitors, 6.8%; COMT inhibitors, 2.6%) (**Figure 1B**).

The most common combinations of PD medications in the overall population were levodopa + dopamine agonist + MAO-B inhibitor (14.3%), followed by levodopa + dopamine agonist (13.7%) and levodopa + MAO-B inhibitor (9.1%). However, there were notable differences between countries (**Figure 2**). For example, levodopa + dopamine agonist + MAO-B inhibitor was the commonest combination in Italy (18.7%), Portugal (18.7%) and Spain (17.7%), whereas levodopa + dopamine agonist were most often used in France (18.6%), Germany (17.9%) and the United Kingdom (10.2%). The number of participants receiving no anti-Parkinsonian drug treatment ranged from 1.7% to 9.5%.

Impact of PD on quality of life

HRQoL and factors that have an impact on the HRQoL of people with PD were measured using several instruments, including the PDQ-39, the NMSQuest, and a structured interview to investigate employment, engagement in daily activities, impulse control, sexual functioning and relationships. Results of the PDQ-39 demonstrated that people with PD had impaired HRQoL (**Figure 3**; **Table 2**). The median PDQ-39 summary score was 29.1 (interquartile range [IQR], 18.0–43.9), with the highest domain scores (i.e. worst HRQoL) occurring in bodily discomfort (median, 41.7; IQR, 25.0–58.3) and mobility (median, 35.0; IQR, 15.0–62.5). PDQ-39 scores showed worse HRQoL in those diagnosed before age 50 years across all domains except cognition (median summary score, 34.8 vs. 31.0) (full data not shown). PDQ-39 scores were also higher across all domains in people with PD diagnosed with anxiety and/or depression than in those not diagnosed with either condition (median summary score, 46.2 vs. 28.6) (full data not shown).

People with PD also had a wide range of non-motor symptoms and the mean (standard deviation [SD]) NMSQuest score was 12.8 (6.0). Non-motor symptoms reported by \geq 50% of participants comprised urgency of micturition (70.8%), nocturia (62.1%), feeling sad (61.8%), difficulty sleeping (59.7%), constipation (58.8%), forgetfulness (56.5%), difficulty concentrating (56.2%), loss of/change in taste or smell (54.7%), unpleasant leg sensations at rest (53.2%), high/low sexual interest (51.5%) and feeling anxious (50.0%).

The majority (76.3%) of participants were not working and 28.4% of the total population had retired early due to PD (**Table 2**). Among the 23.7% of participants who were working, 31.1% reported reducing work hours in the previous 12 months. The majority (62.1%) reported a reduced time spent on daily activities, such as shopping and gardening, during the previous 12 months, and a reduction of >20 hours per week was reported by 16.2% of participants.

Approximately three-quarters (74.6%) of men reported problems sustaining a penile erection and 60.6% of women reported problems with orgasm. Participants also reported that PD affects domestic relationships: approximately 70% reported that PD had adversely affected family relationships moderately (28.3%), very much (28.8%) or extremely (12.0%), and approximately 60% reported that this had increased moderately (25.9%), very much (23.2%) or extremely (11.0%) as PD had progressed (**Figure 4**).

Impact of PD on impulse control behaviours

Approximately 45% of people with PD had at least one impulse control behaviour, including binge eating (23.2%), compulsive shopping (15.1%), hobbyism (14.7%), hypersexuality (11.7%), compulsive consumption of PD medications (9.4%) and pathological gambling (4.2%). All impulse control behaviours were more frequently reported in those participants taking dopamine agonists compared with those who had never taken a dopamine agonist (**Figure 5A**). Most impulse control behaviours were also more frequently reported in those taking dopamine agonists compared with those who had stopped taking dopamine agonists (**Figure 5A**). People with PD diagnosed with depression (21.9% of the study population) or anxiety (15.8% of the study population) were more likely to report impulse control behaviours than those without these co-morbidities (**Figure 5B**).

Healthcare and social care resource utilisation

During the preceding 12 months, 96.0% of people with PD were under specialist care, 66.0% had accessed physiotherapy services and 24.0% had used mental health services. Overall, 26% of participants reported at least one emergency department presentation in the previous 12 months and 18% reported hospital admissions. Falls were the most common reason for emergency department presentation (30.0% of presentations) and hospital admission (13.2% of admissions). The majority of participants (approximately 90%) did not report routine use of community services (social care, paid caregiver, nursing care, overnight assistance, day care).

Characteristics of carers of people with PD

Most of the carers were female (64.8%) and the partner/spouse of the person with PD (82.1%) (**Table 3**). The majority (76.8%) of the carers were aged between 45 and 74 years.

Impact of caring for people with PD

Carers reported spending a mean 22.5 hours/week caring for the person with PD (**Table 4**) and the majority (55%) received no additional assistance from other family member or other sources. Overall, carers reported mild to moderate burden (mean [SD] ZBI total score, 26.6 [17.6]). Approximately 50% of carers reported that PD impacts their family relationships moderately (26.6%), very much (16.7%) or extremely (5.2%), and approximately 50% reported that this impact had increased moderately (23.2%), very much (22.4%) or extremely (3.9%) as the person with PD's condition progressed (**Figure 4**). Forty-six percent of carers reported that their partner's PD had affected their sexual relationship.

DISCUSSION

The PRISM study provides information on the disease burden and treatment of people with PD. A range of co-morbidities were reported, consistent with previous reports [21, 22]. The rate of hypertension observed in PRISM (25.3%) was lower than what might be expected, since the overall prevalence of hypertension in adults has been estimated at 30–45% increasing to >60% in people aged >60 years [23], and previous studies in people with PD have also reported a higher figure than that observed in PRISM (e.g. 41.1% in a study of a large Scottish primary care database [22]). The relatively low rate in PRISM might have been due to under-reporting among participants with well-controlled blood pressure. Previous evidence of a potential association between Type 2 diabetes and PD [24] was not supported by the current study.

Levodopa was currently used (last 12 months) by the majority of respondents (~90%), with 22% taking it as monotherapy. Only a small proportion of participants were currently using dopamine agonists and MAO-B inhibitors as monotherapy (4% and 2%, respectively), considerably lower than reported in earlier studies [25–27]. In one survey of 500 people with PD from the USA and five European countries (France, Germany, Italy, Spain and the United Kingdom), which was conducted during 2003–2004, 71% of early-stage patients were being treated with monotherapy, of whom 39% were taking dopamine agonists [25]. In the Spanish, multicentre, retrospective ROPI-PARK study (published in 2009), which evaluated the use of ropinirole in approximately 420 people with PD, 24% had been treated with dopamine agonist monotherapy in the previous 18 months [26]. In another study, conducted in the United Kingdom between 2004 and 2015, 21% of over 6000 people with PD treated with anti-PD medication were taking ropinirole monotherapy and a further 17% were taking pergolide monotherapy, over a median follow-up duration of 2.8 years [27]. The lower use of dopamine agonist monotherapy in PRISM may reflect changes in treatment recommendations and prescribing practice over time, since dopamine agonists and MAO-B inhibitors were preferred over levodopa as initial monotherapy options 25 years ago because of their

perceived potential to delay the onset of dyskinesia and/or motor fluctuations, and a misplaced notion that they were neuroprotective [28].

There was considerable variation between countries in terms of therapeutic regimens, which may reflect cultural differences in prescribing practice, but may also reflect the differences in the disease stage of patient populations between individual countries. For example, although the use of levodopa monotherapy was highest in the United Kingdom, a higher proportion of participants had been diagnosed within the past 5 years, compared with the other countries (55% in the United Kingdom, 47% in Spain, 42% in Portugal, 41% in Italy and 33% in both Germany and France). Given the range of therapies available for PD and the long duration of disease, therapeutic regimens are tailored for the individual patient based in part on the most disabling symptoms of the disease (including both motor and non-motor symptoms and motor fluctuations); individual preferences of people with PD may also influence treatment decisions. Although PD severity (disease stage) was not measured in PRISM, further analyses of medication use in relation to disease duration, age and symptomatology will allow for clearer conclusions about treatment patterns and differences between countries. For instance, there was a trend for a lower percentage of levodopa users in the younger versus older age categories.

Impulse control behaviours were reported by approximately 45% of people with PD and these were more frequently reported in those currently taking dopamine agonists than in those who had never taken, or stopped taking, a dopamine agonist. The prevalence of impulse control behaviours in the PRISM population appears to be higher than in other similar studies, where a prevalence of up to approximately 35% has been reported [29]. However, a 5-year longitudinal study conducted in France, in which impulse control behaviours were evaluated by movement disorders specialists during face-to-face semi-structured interviews, reported a cumulative incidence of 46% in a population of over 300 patients with PD who did not have impulse control behaviours at baseline, and a cumulative incidence of 52% in those who had ever used dopamine agonists [30]. The prospective, non-interventional, multicentre ICARUS study (Impulse Control disorders And the association of neuRopsychiatric symptoms, cognition and qUality of life in ParkinSon disease) assessed the presence of impulse control disorders/other compulsive behaviours ('ICD behaviours') in over 1000 people with PD over a 2-year period. Point prevalence of ICD behaviours remained stable during follow-up, being 29% at baseline, 29% at year 1 and 27% at year 2 [3]. In ICARUS, the most prevalent type of ICD behaviour was compulsive eating, followed by punding (a need to carry out a pointless repetitive motor behaviour over long periods of time), compulsive sexual behaviour, gambling and shopping [3]. In PRISM, eating was also the most commonly reported impulse control behaviour, followed by shopping and hobbyism. In ICARUS, people with PD with ICD behaviour

10

were shown to have more severe depression, poorer sleep quality and reduced quality of life, compared with those who did not have ICD behaviours [3]. In PRISM, there was also an apparent association between diagnosis of depression and/or anxiety and higher rates of most reported impulse control behaviours. Several patient factors have been found to be associated with the development of impulse control behaviours in those treated with dopamine agonists, including a history of psychiatric symptoms, earlier onset of disease, longer disease duration, dopamine agonist dosage, male sex, younger age, and motor complications in PD [29].

The median PDQ-39 summary score was 29.1; however, the IQR was 18.0-43.9, indicating that there was variability between individuals in the degree to which PD impacts their HRQoL. The PDQ-39 results indicate that HRQoL was particularly affected by problems with bodily discomfort (median score, 41.7) and mobility (median score, 35.0). People with PD diagnosed before age 50 years were shown to have worse HRQoL scores than those diagnosed after age 50 years, as were those diagnosed with anxiety and/or depression in comparison with those not diagnosed with either condition. These findings are consistent with those of a study conducted in 817 people with PD from France, Germany, Italy, Spain, and the United Kingdom (mean age, 66.5 years; 54% male; mean disease duration, 3.3 years), in which the mean PDQ-39 summary score was 25.4 [31]. As in PRISM, the mobility domain was particularly impaired (mean score, 36.7) but the bodily discomfort score was lower than in PRISM (mean score, 24.7) [31]. In another European study, in which the PDQ-39 was completed by a postal survey (n=202; mean age, 69.8 years; mean disease duration, 8.7 years), mobility (median score, 45) and bodily discomfort (median score, 41.7) were also the domains that were most affected [32]. The Italian multicentre, naturalistic PaRkInson And non-MOtor symptoms (PRIAMO) study investigated the prevalence of nonmotor symptoms in 1072 people with PD (mean age, 67.4 years; 60% male; mean disease duration, 5.1 years) [33] and used the PDQ-39 to prospectively assess the impact of non-motor symptoms on HRQoL in a subset of 377 people with PD over 2 years [34]. Although there was no overall change in the mean PDQ-39 summary score over this time period, the summary score significantly increased (indicating worsening HRQoL) in patients who developed non-motor symptoms in the cardiovascular, apathy, psychiatric and fatigue domains during the 24-month study period, compared with patients who experienced regression of the same symptoms in these domains (p < 0.0045 for all comparisons) [34]. Taken together, these findings indicate that although non-motor symptoms contribute significantly to reduced quality of life, motor disability due to bradykinesia and rigidity is, for most patients, the most important factor contributing to reduced quality of life.

People with PD in PRISM had a high incidence and wide range of non-motor symptoms, including urinary difficulties, constipation, loss of/change in taste or smell, sleeping difficulties, feelings of sadness, anxiety, problems with forgetfulness and difficulties concentrating. The mean \pm SD NMSQuest score (12.8 \pm 6.0) is compatible with several earlier studies: 9.3 \pm 4.3 (Italy); 11.0 \pm 5.3 (Germany); and 10.0 \pm 5.3 (United Kingdom) [35]. Non-motor symptoms may be present in the early stages of PD and increase in frequency and severity as the disease progresses, impairing HRQoL and overall health status [36, 37]. Non-motor symptoms are also strongly associated with the need for residential care, with one report claiming that 80% of people with PD have dementia 20 years after diagnosis [37].

Over three-quarters of participants in the PRISM study were not working and >60% reported a reduced time spent on daily activities during the previous 12 months. Although the age profile of the population (mean age, 65 years) indicated that many may have been coming towards the end of their working lives, 28% had retired early due to PD and almost a third of those who had not retired reported that they had reduced their work hours in the previous 12 months. In a Swedish population-based cohort study in which >1400 people with PD (median age, 63 years) completed a postal questionnaire, only 24% of people with PD were employed ≥ 10 years after diagnosis and only 6% worked full-time [38]. Moreover, compared with matched controls, unemployment status independently correlated with a greater risk of dissatisfaction with life (p<0.05) [38]. In another questionnaire-based study of 937 working-aged people with PD who were members of the Finnish Parkinson Association (median age, 59 years), only 150 (16%) were still working (full-time, 12%; part-time, 4%) [39]. In line with the PRISM population, 37% of people with PD in the Finnish study had retired early due to PD; the median age at retirement was 53.4 years and the median working time after an established PD diagnosis was 1.7 years (4.3 years for those in part-time work) [39]. In the PRISM study, approximately 70% of people with PD reported that PD impacted their family relationships; a disturbance that worsened with increased duration of disease. The high rate of sexual problems reported by people with PD warrants further study.

PRISM also provided insights into the impact of PD on the use of health and social care resources. In the past 12 months, almost all people with PD (96%) were under specialist care, more than one quarter reported at least one hospital emergency department presentation, and approximately one fifth reported an inpatient admission. These findings illustrate the burden of PD on society and will be the focus of further research using data from PRISM.

Although carers reported mild to moderate burden (mean ZBI score, 26.6), almost all (~90%) reported that PD had impacted on family relationships and almost 50% reported that caring for a person with PD

had adversely affected their sexual relationship. These findings are consistent with those of other studies. For example, in an Italian study of 126 patients (mean age, 69 years) and their carers (mean age, 58 years), the majority of carers were women (70%) and spouse to the person with PD (60%), although 32% of patients were cared for by sons/daughters [12]. Most carers (92%) had been caring for the person with PD for \geq 12 months, and over half (53%) were caregiving 24 h a day. Carers of people with PD who were receiving standard of care (as opposed to a continuous dopaminergic delivery system) had a mean ZBI score of 31.4, indicating mild to moderate burden (as in PRISM) [12].

Since the survey was made available primarily via patient groups' online networks and at the discretion of selected healthcare centres, this might have resulted in a study population that was not necessarily representative of the general PD population; for example, ethnicity was not recorded as part of the survey, so it was not possible to determine whether minority ethnic groups were appropriately represented. Moreover, online survey methods are likely to select a younger and more educated population. The poor and the very old are two groups that are likely to have been underrepresented (only 8% of the PRISM population were aged \geq 80 years). People with advanced PD were also underrepresented, since the median disease duration of people with PD was 6 years. The study depended on questionnaires and did not permit formal neurological assessment, assessment of the severity of motor disability, or objective evaluation of impulse control behaviours using a structured interview; in addition, the reporting of co-morbidities was based on patient-reported diagnoses, rather than the retrieval of objective information from medical records. Online survey methods do, however, have the advantages of allowing data collection in hard-toreach populations and in those unable to travel to medical centres (for example, due to restrictions imposed by COVID-19). In people with PD who provided a partial response to the survey, the questions that were not answered tended to be towards the end of survey (for example, 261/262 replied to the PDQ-39 compared with 8/262 to Q81 and 4/262 to Q83), emphasising the importance of positioning the key questions in any study at the beginning.

Although the findings presented here are descriptive in nature, the size of the population is a strength of the study, which will allow further statistical examination of the data in the future (for example, multivariate analyses to explore drivers of HRQoL impairment and carer burden; analyses to investigate the impact of disease duration on characteristics such as use of PD medication, sexual functioning and impulse control behaviours). It is anticipated that future country-specific analyses will be conducted using the data collected in PRISM. PRISM also offers the opportunity to analyse between-country differences for issues such as medication prescribing practices and the role of allied health services.

The PRISM study sheds further light on the lives of people with PD, highlighting the many challenges they face, including the high rates of comorbidity, motor and non-motor symptoms and impulse control disorders that may adversely affect ability to work/perform daily activities and quality of life. The findings also provide information on how medical treatment approaches vary considerably between countries across Europe. Finally, PRISM demonstrates that the wellbeing of those who care for people with PD is also adversely affected and needs to receive greater recognition from society.

DATA AVAILABILITY

BIAL is committed to help improving the care of PD patients through high-quality scientific research. The full results dataset will be made available for further analyses to any health care professional or academic researcher at https://prism.bial.com/.

ACKNOWLEDGMENTS

The authors deeply thank all the patients and carers who kindly disposed of their time to answer the survey, as well as the Patient Association Groups (Appendix 2) who helped in its distribution. The study, data analysis and manuscript preparation were funded by Bial – Portela & C^a, S.A. Editorial assistance was provided by John Scopes of mXm Medical Communications and funded by Bial – Portela & C^a, S.A. Survey deploy and data collection were carried out by Wickenstones Limited.

CONFLICTS OF INTEREST

ET received honoraria for consultancy from TEVA, Bial, Prevail Therapeutics, Boehringer Ingelheim, Roche and BIOGEN, and has received funding for research from the Spanish Network for Research on Neurodegenerative Disorders (CIBERNED) - Instituto Carlos III (ISCIII), and The Michael J. Fox Foundation for Parkinson's Research (MJFF).

GE has received honoraria for advisory boards and consultancy from AbbVie Pharma, BIAL Pharma, Biogen GmbH, Desitin Pharma, STADA Pharma, NeuroDerm Inc.; speaker's honoraria from AbbVie Pharma, BIAL Pharma, Britannia Pharma, Desitin Pharma, Licher GmbH, UCB Pharma, Zambon Pharma; and royalties from Kohlhammer Verlag, Thieme Verlag.

JJF has provided consultancy for Ipsen, GlaxoSmithKline, Novartis, Teva, Lundbeck, Solvay, Abbott, BIAL, Merck-Serono and Merz; and has received grants from GlaxoSmithKline, Grunenthal, Teva and Fundação MSD.

OR has participated in advisory boards and/or provided consultancy for AbbVie, Adamas, Acorda, Addex, AlzProtect, ApoPharma, AstraZeneca, Axovant, Bial, Biogen, Britannia, Buckwang, CereSpir, Clevexel, Denali, INC Research, IPMDS, Lundbeck, Lupin, Merck, MundiPharma, NeurATRIS,

NeuroDerm, Novartis, ONO Pharma, Osmotica, Parexel, Pfizer, Prexton Therapeutics, Quintiles, Roche, Sanofi, Servier, Sunovion, Theranexus, Takeda, Teva, UCB, Vectura, Watermark Research, XenoPort, XO, Zambon; received grants from Agence Nationale de la Recherche (ANR), CHU de Toulouse, France-Parkinson, INSERM-DHOS Recherche Clinique Translationnelle, MJFox Foundation, Programme Hospitalier de Recherche Clinique, European Commission (FP7, H2020), Cure Parkinson UK; and received a grant to participate in a symposium and contribute to the review of an article by the International Parkinson and Movement Disorder Society .

AA has received compensation for consultancy and speaker-related activities from UCB, Boehringer Ingelheim, Britannia, AbbVie, Zambon, Bial, NeuroDerm, Theravance Biopharma, Roche; he receives research support from Chiesi Pharmaceuticals, Lundbeck, Horizon 2020 - Grant 825785, Horizon2020 Grant 101016902, Ministry of Education University and Research (MIUR) Grant ARS01_01081, Cariparo Foundation. He serves as consultant for Boehringer Ingelheim for legal cases on pathological gambling; owns Patent WO2015110261-A1; and owns shares in PD Neurotechnology Limited. **TF** has received grants from the National Institute for Health Research, Michael J Fox Foundation, John Black Charitable Foundation, Cure Parkinson's Trust, Innovate UK, Janet Owens Research Fellowship, Van Andel Research Institute and Defeat MSA. He has served on advisory boards for Peptron, Voyager Therapeutics, Handl Therapeutics, Living Cell Technologies, Bial, and Profile Pharma. He has received honoraria for talks sponsored by Bial, Profile Pharma, and Boston Scientific.

RG has no conflict of interest to report.

DM is an employee of Bial – Portela & C^a, S.A.

JFR is an employee of Bial – Portela & C^a, S.A.

AL is funded by the Reta Lila Weston Institute of Neurological Studies, University College London, Institute of Neurology and reports consultancies from Britannia Pharmaceuticals and BIAL Portela. He also reports grants and/or research support from the Frances and Renee Hock Fund, and honoraria from Britannia Pharmaceuticals, BIAL, STADA, UCB, and NordicInfu Care.

REFERENCES

- [1] Balestrino R, Schapira AHV (2020) Parkinson disease. *Eur J Neurol* 27, 27-42.
- [2] GBD 2016 Parkinson's Disease Collaborators (2018) Global, regional, and national burden of Parkinson's disease, 1990-2016: a systematic analysis for the Global Burden of Disease Study 2016. *Lancet Neurol* 17, 939-953.
- [3] Antonini A, Barone P, Bonuccelli U, Annoni K, Asgharnejad M, Stanzione P (2017) ICARUS study: prevalence and clinical features of impulse control disorders in Parkinson's disease. *J Neurol Neurosurg Psychiatry* 88, 317-324.
- [4] Weintraub D, Claassen DO (2017) Impulse control and related disorders in Parkinson's disease. *Int Rev Neurobiol* 133, 679-717.
- [5] De Micco R, Russo A, Tedeschi G, Tessitore A (2018) Impulse control behaviors in Parkinson's disease: drugs or disease? Contribution from imaging studies. *Front Neurol* 9, 893.
- [6] Greenland JC, Barker RA (2018) The differential diagnosis of Parkinson's disease. In *Parkinson's Disease: Pathogenesis and Clinical Aspects [Internet]*, Stoker TB, Greenland JC, eds. Codon Publications, Brisbane (AU), Chapter 6.
- [7] Seppi K, Ray Chaudhuri K, Coelho M, Fox SH, Katzenschlager R, Perez Lloret S, Weintraub D, Sampaio C; the collaborators of the Parkinson's Disease Update on Non-Motor Symptoms Study Group on behalf of the Movement Disorders Society Evidence-Based Medicine Committee (2019) Update on treatments for nonmotor symptoms of Parkinson's disease-an evidence-based medicine review. *Mov Disord* 34, 180-198.
- [8] Giovannoni G, O'Sullivan JD, Turner K, Manson AJ, Lees AJ (2000) Hedonistic homeostatic dysregulation in patients with Parkinson's disease on dopamine replacement therapies. *J Neurol Neurosurg Psychiatry* 68, 423-428.
- [9] Dowding CH, Shenton CL, Salek SS (2006) A review of the health-related quality of life and economic impact of Parkinson's disease. *Drugs Aging* **23**, 693-721.
- [10] Santos-García D, de la Fuente-Fernández R (2015) Factors contributing to caregivers' stress and burden in Parkinson's disease. *Acta Neurol Scand* 131, 203-210.
- [11] Mosley PE, Moodie R, Dissanayaka N (2017) Caregiver burden in Parkinson disease: a critical review of recent literature. *J Geriatr Psychiatry Neurol* **30**, 235-252.
- [12] Tessitore A, Marano P, Modugno N, Pontieri FE, Tambasco N, Canesi M, Latorre A, Lopiano L, Sensi M, Quatrale R, Solla P, Defazio G, Melzi G, Costanzo AM, Gualberti G, di Luzio Paparatti U, Antonini A (2018) Caregiver burden and its related factors in advanced Parkinson's disease: data from the PREDICT study. *J Neurol* 265, 1124-1137.

- [13] Macchi ZA, Koljack CE, Miyasaki JM, Katz M, Galifianakis N, Prizer LP, Sillau SH, Kluger BM (2020) Patient and caregiver characteristics associated with caregiver burden in Parkinson's disease: a palliative care approach. *Ann Palliat Med* 9(Suppl 1), S24-S33.
- [14] Jenkinson C, Peto V, Fitzpatrick R, Greenhall R, Hyman N (1995) Self-reported functioning and well-being in patients with Parkinson's disease: comparison of the short-form health survey (SF-36) and the Parkinson's Disease Questionnaire (PDQ-39). Age Ageing 24, 505-509.
- [15] Chaudhuri KR, Martinez-Martin P, Schapira AH, Stocchi F, Sethi K, Odin P, Brown RG, Koller W, Barone P, MacPhee G, Kelly L, Rabey M, MacMahon D, Thomas S, Ondo W, Rye D, Forbes A, Tluk S, Dhawan V, Bowron A, Williams AJ, Olanow CW (2006) International multicenter pilot study of the first comprehensive self-completed nonmotor symptoms questionnaire for Parkinson's disease: the NMSQuest study. *Mov Disord* 21, 916-923.
- [16] Weintraub D, Hoops S, Shea JA, Lyons KE, Pahwa R, Driver-Dunckley ED, Adler CH, Potenza MN, Miyasaki J, Siderowf AD, Duda JE, Hurtig HI, Colcher A, Horn SS, Stern MB, Voon V. Validation of the questionnaire for impulsive-compulsive disorders in Parkinson's disease (2009) *Mov Disord* 24, 1461-1467..
- [17] Sherbourne CD, Stewart AL, Ware JE (1992) Social functioning: sexual problems measures. In: *Measuring Functioning and Well-Being: The Medical Outcomes Study Approach*, Stewart AL, Ware JE, eds. Duke University Press, Durham, NC, USA, pp. 194-204.
- [18] Martínez-Martín P, Forjaz MJ, Frades-Payo B, Rusiñol AB, Fernández-García JM, Benito-León J, Arillo VC, Barberá MA, Sordo MP, Catalán MJ (2007) Caregiver burden in Parkinson's disease. *Mov Disord* 22, 924-931.
- [19] Hagell P, Alvariza A, Westergren A, Årestedt K (2017) Assessment of burden among family caregivers of people with Parkinson's disease using the Zarit Burden Interview. J Pain Symptom Manage 53, 272-278.
- [20] Carrilho PEM, Rodrigues MA, de Oliveira BCR, da Silva EB, Silva TAAL, Schran LDS, Mendes M (2018) Profile of caregivers of Parkinson's disease patients and burden measured by Zarit Scale Analysis of potential burden-generating factors and their correlation with disease severity. *Dement Neuropsychol* 12, 299-305.
- [21] Jones JD, Malaty I, Price CC, Okun MS, Bowers D (2012) Health comorbidities and cognition in 1948 patients with idiopathic Parkinson's disease. *Parkinsonism Relat Disord* 18, 1073-1078.
- [22] McLean G, Hindle JV, Guthrie B, Mercer SW (2017) Co-morbidity and polypharmacy in Parkinson's disease: insights from a large Scottish primary care database. *BMC Neurol* 17, 126.
- [23] Williams B, Mancia G, Spiering W, Agabiti Rosei E, Azizi M, Burnier M, Clement DL, Coca A, de Simone G, Dominiczak A, Kahan T, Mahfoud F, Redon J, Ruilope L, Zanchetti A, Kerins M,

Kjeldsen SE, Kreutz R, Laurent S, Lip GYH, McManus R, Narkiewicz K, Ruschitzka F, Schmieder RE, Shlyakhto E, Tsioufis C, Aboyans V, Desormais I; ESC Scientific Document Group (2018) 2018 ESC/ESH Guidelines for the management of arterial hypertension. *Eur Heart J* **39**, 3021-3104.

- [24] Chohan H, Senkevich K, Patel RK, Bestwick JP, Jacobs BM, Bandres Ciga S, Gan-Or Z, Noyce AJ (2021) Type 2 diabetes as a determinant of Parkinson's disease risk and progression. *Mov Disord*. Mar 8, doi: 10.1002/mds.28551 (online ahead of print).
- [25] Fargel M, Grobe B, Oesterle E, Hastedt C, Rupp M (2007) Treatment of Parkinson's disease: a survey of patients and neurologists. *Clin Drug Investig* 27, 207-218.
- [26] Valldeoriola F, Cobaleda S, Lahuerta J (2009) A multicentre retrospective study of the clinical use of ropinirole in the treatment of Parkinson's disease: the ROPI-PARK study. *Clin Neurol Neurosurg* 111, 742-747.
- [27] Kalilani L, Friesen D, Boudiaf N, Asgharnejad M (2019) The characteristics and treatment patterns of patients with Parkinson's disease in the United States and United Kingdom: A retrospective cohort study. *PLoS One* 14, e0225723.
- [28] Orayj K, Lane E (2019) Patterns and determinants of prescribing for Parkinson's Disease: a systematic literature review. *Parkinsons Dis* 2019, 9237181.
- [29] Grall-Bronnec M, Victorri-Vigneau C, Donnio Y, Leboucher J, Rousselet M, Thiabaud E, Zreika N, Derkinderen P, Challet-Bouju G (2018) Dopamine agonists and impulse control disorders: a complex association. *Drug Saf* **41**, 19-75.
- [30] Corvol JC, Artaud F, Cormier-Dequaire F, Rascol O, Durif F, Derkinderen P, Marques AR, Bourdain F, Brandel JP, Pico F, Lacomblez L, Bonnet C, Brefel-Courbon C, Ory-Magne F, Grabli D, Klebe S, Mangone G, You H, Mesnage V, Lee PC, Brice A, Vidailhet M, Elbaz A; DIGPD Study Group (2018) Longitudinal analysis of impulse control disorders in Parkinson disease. *Neurology* **91**, e189-e201.
- [31] Hechtner MC, Vogt T, Zöllner Y, Schröder S, Sauer JB, Binder H, Singer S, Mikolajczyk R (2014)
 Quality of life in Parkinson's disease patients with motor fluctuations and dyskinesias in five
 European countries. *Parkinsonism Relat Disord* 20, 969-974.
- [32] Hagell P, Nygren C (2007) The 39 item Parkinson's disease questionnaire (PDQ-39) revisited: implications for evidence based medicine. *J Neurol Neurosurg Psychiatry* 78, 1191-1198.
- [33] Barone P, Antonini A, Colosimo C, Marconi R, Morgante L, Avarello TP, Bottacchi E, Cannas A, Ceravolo G, Ceravolo R, Cicarelli G, Gaglio RM, Giglia RM, Iemolo F, Manfredi M, Meco G, Nicoletti A, Pederzoli M, Petrone A, Pisani A, Pontieri FE, Quatrale R, Ramat S, Scala R, Volpe G, Zappulla S, Bentivoglio AR, Stocchi F, Trianni G, Dotto PD; PRIAMO study group (2009) The

PRIAMO study: A multicenter assessment of nonmotor symptoms and their impact on quality of life in Parkinson's disease. *Mov Disord* **24**, 1641-1649.

- [34] Antonini A, Barone P, Marconi R, Morgante L, Zappulla S, Pontieri FE, Ramat S, Ceravolo MG, Meco G, Cicarelli G, Pederzoli M, Manfredi M, Ceravolo R, Mucchiut M, Volpe G, Abbruzzese G, Bottacchi E, Bartolomei L, Ciacci G, Cannas A, Randisi MG, Petrone A, Baratti M, Toni V, Cossu G, Del Dotto P, Bentivoglio AR, Abrignani M, Scala R, Pennisi F, Quatrale R, Gaglio RM, Nicoletti A, Perini M, Avarello T, Pisani A, Scaglioni A, Martinelli PE, Iemolo F, Ferigo L, Simone P, Soliveri P, Troianiello B, Consoli D, Mauro A, Lopiano L, Nastasi G, Colosimo C (2012) The progression of non-motor symptoms in Parkinson's disease and their contribution to motor disability and quality of life. *J Neurol* 259, 2621-2631.
- [35] Martinez-Martin P, Schapira AH, Stocchi F, Sethi K, Odin P, MacPhee G, Brown RG, Naidu Y, Clayton L, Abe K, Tsuboi Y, MacMahon D, Barone P, Rabey M, Bonuccelli U, Forbes A, Breen K, Tluk S, Olanow CW, Thomas S, Rye D, Hand A, Williams AJ, Ondo W, Chaudhuri KR (2007) Prevalence of nonmotor symptoms in Parkinson's disease in an international setting; study using nonmotor symptoms questionnaire in 545 patients. *Mov Disord* 22, 1623-1629.
- [36] Hinnell C, Hurt CS, Landau S, Brown RG, Samuel M; PROMS-PD Study Group (2012) Nonmotor versus motor symptoms: how much do they matter to health status in Parkinson's disease? *Mov Disord* 27, 236-241.
- [37] Stoker TB, Greenland JC, eds (2018) Parkinson's Disease: Pathogenesis and Clinical Aspects. Codon Publications, Brisbane (AU).
- [38] Gustafsson H, Nordström P, Stråhle S, Nordström A (2015) Parkinson's disease: a population-based investigation of life satisfaction and employment. *J Rehabil Med* **47**, 45-51.
- [39] Martikainen KK, Luukkaala TH, Marttila RJ (2006) Parkinson's disease and working capacity. *Mov Disord* 21, 2187-2191.

| Characteristic | Total | France | Germany | Italy | Portugal | Spain | United Kingdom |
|--------------------------|-------------|-------------|-------------|-------------|-------------|-------------|----------------|
| Number of respondents | | | | | | | |
| Ν | 861 | 63 | 92 | 264 | 80 | 149 | 213 |
| Complete response, n (%) | 599 (69.6) | 39 (61.9) | 65 (70.7) | 172 (65.2) | 53 (66.3) | 100 (67.1) | 170 (79.8) |
| Partial response, n (%) | 262 (30.4) | 24 (38.1) | 27 (29.3) | 92 (34.8) | 27 (33.8) | 49 (32.9) | 43 (20.2) |
| Gender | | | | | | | |
| Ν | 858 | 62 | 92 | 264 | 80 | 149 | 211 |
| Male, n (%) | 433 (50.5) | 33 (53.2) | 46 (50.0) | 135 (51.1) | 44 (55.0) | 78 (52.4) | 97 (46.0) |
| Female, n (%) | 418 (48.7) | 29 (46.8) | 45 (48.9) | 126 (47.7) | 36 (45.0) | 70 (47.0) | 112 (53.1) |
| Other, n (%) | 4 (0.5) | 0 | 0 | 2 (0.8) | 0 | 1 (0.7) | 1 (0.5) |
| Prefer not to say, n (%) | 3 (0.4) | 0 | 1 (1.1) | 1 (0.4) | 0 | 0 | 1 (0.5) |
| Age, years | | | | | | | |
| Ν | 855 | 62 | 92 | 262 | 80 | 148 | 211 |
| Mean (SD) | 65.0 (10.2) | 68.8 (9.1) | 62.2 (8.7) | 65.9 (10.4) | 66.2 (11.5) | 62.6 (11.4) | 65.4 (8.9) |
| Median (IQR) | 65 (58–72) | 70 (64–74) | 61 (54–69) | 66 (59–73) | 66 (61–72) | 62 (54–71) | 66 (58–72) |
| Age group | | | | | | | |
| Ν | 856 | 62 | 92 | 262 | 80 | 149 | 211 |
| <40 years, n (%) | 10 (1.2) | 1 (1.6) | 0 | 1 (0.4) | 4 (5.0) | 4 (2.7) | 0 |
| 40–49 years, n (%) | 44 (5.1) | 0 | 4 (4.4) | 14 (5.3) | 4 (5.0) | 13 (8.7) | 9 (4.3) |
| 50–59 years, n (%) | 206 (24.1) | 6 (9.7) | 36 (39.1) | 59 (22.5) | 9 (11.3) | 45 (30.2) | 51 (24.2) |
| 60–69 years, n (%) | 295 (34.5) | 23 (37.1) | 31 (33.7) | 87 (33.2) | 33 (41.3) | 45 (30.2) | 76 (36.0) |
| 70–79 years, n (%) | 234 (27.3) | 24 (38.7) | 20 (21.7) | 77 (29.4) | 20 (25.0) | 28 (18.8) | 65 (30.8) |
| 80–89 years, n (%) | 64 (7.5) | 8 (12.9) | 1 (1.1) | 22 (8.4) | 10 (12.5) | 13 (8.7) | 10 (4.7) |
| ≥90 years, n (%) | 3 (0.4) | 0 | 0 | 2 (0.8) | 0 | 1 (0.7) | 0 |
| Age at diagnosis, years | | | | | | | |
| Ν | 827 | 51 | 90 | 261 | 79 | 137 | 209 |
| Mean (SD) | 57.7 (11.3) | 59.8 (12.5) | 54.3 (10.2) | 57.6 (11.3) | 58.2 (11.9) | 56.5 (12.9) | 59.2 (9.7) |
| Median (IQR) | 58 (49–65) | 60 (53–66) | 54 (47–64) | 57 (49–67) | 58 (52–67) | 55 (48-63) | 59 (53–66) |

Table 1. Characteristics of people with PD in the PRISM cohort, by country

| Disease duration, years | | | | | | | |
|--|------------|-----------|-----------|------------|-----------|------------|------------|
| Ν | 813 | 48 | 90 | 258 | 77 | 131 | 209 |
| Mean (SD) | 7.7 (6.3) | 9.5 (6.8) | 7.7 (6.9) | 8.4 (6.5) | 8.8 (6.8) | 7.6 (6.5) | 6.2 (5.1) |
| Median (IQR) | 6 (3–11) | 9 (4–13) | 6 (3–10) | 7 (3–12) | 7 (4–12) | 6 (3–10) | 5 (3–9) |
| Distance to travel to see a specialist | | | | | | | |
| Ν | 858 | 62 | 92 | 264 | 80 | 149 | 211 |
| <30 miles/50 km, n (%) | 693 (80.8) | 43 (69.4) | 78 (84.8) | 202 (76.5) | 64 (80.0) | 125 (83.9) | 181 (85.8) |
| 30–60 miles/50–100 km, n (%) | 88 (10.3) | 16 (25.8) | 5 (5.4) | 26 (10.0) | 7 (8.8) | 14 (9.4) | 20 (9.5) |
| >60 miles/100 km, n (%) | 65 (7.6) | 3 (4.8) | 4 (4.4) | 33 (12.5) | 9 (11.3) | 10 (6.7) | 6 (2.8) |
| Unknown, n (%) | 12 (1.4) | 0 | 5 (5.4) | 3 (1.1) | 0 | 0 | 4 (1.9) |
| Highest education level | | | | | | | |
| Ν | 858 | 62 | 92 | 264 | 80 | 149 | 211 |
| Primary or secondary school/vocational, n (%) | 170 (19.8) | 3 (4.8) | 19 (20.7) | 63 (23.9) | 23 (28.8) | 39 (26.2) | 23 (10.9) |
| Secondary school advanced/vocational, n (%) | 158 (18.4) | 17 (27.4) | 34 (37.0) | 75 (28.4) | 4 (5.0) | 7 (4.7) | 21 (10.0) |
| Further education or training college, n (%) | 171 (19.9) | 20 (32.3) | 10 (10.9) | 47 (17.8) | 18 (22.5) | 27 (18.1) | 49 (23.2) |
| Some university, n (%) | 51 (5.9) | 6 (9.7) | 0 | 5 (1.9) | 8 (10.0) | 19 (12.8) | 13 (6.2) |
| Completed university degree, n (%) | 190 (22.1) | 8 (12.9) | 22 (23.9) | 58 (22.0) | 17 (21.3) | 38 (25.5) | 47 (22.3) |
| Post-graduate degree, n (%) | 102 (11.9) | 8 (12.9) | 4 (4.4) | 16 (6.1) | 7 (8.8) | 17 (11.4) | 50 (23.7) |
| Prefer not to say, n (%) | 16 (1.9) | 0 | 3 (3.3) | 0 | 3 (3.8) | 2 (1.3) | 8 (3.8) |
| Most frequently reported co-morbidities ^a | | | | | | | |
| Ν | 859 | 63 | 92 | 264 | 80 | 149 | 211 |
| High blood pressure | 217 (25.3) | 10 (15.9) | 30 (32.6) | 69 (26.1) | 16 (20.0) | 41 (27.5) | 51 (24.2) |
| Depression | 188 (21.9) | 6 (9.5) | 18 (19.6) | 67 (25.4) | 21 (26.3) | 32 (22.8) | 42 (19.9) |
| Anxiety | 136 (15.8) | 9 (14.3) | 1 (1.1) | 46 (17.4) | 21 (26.3) | 26 (17.5) | 33 (15.6) |
| Rheumatic diseases | 91 (10.6) | 8 (12.7) | 3 (3.3) | 32 (12.1) | 8 (10.0) | 21 (14.1) | 19 (9.0) |
| Heart issues | 73 (8.5) | 6 (9.5) | 6 (6.5) | 27 (10.2) | 7 (8.8) | 15 (10.1) | 12 (5.7) |
| Diabetes | 55 (6.4) | 7 (11.1) | 11 (12.0) | 14 (5.3) | 2 (2.5) | 7 (4.7) | 14 (6.6) |
| Asthma | 49 (5.7) | 2 (3.2) | 9 (9.8) | 10 (3.8) | 2 (2.5) | 4 (2.7) | 22 (10.4) |
| Gastric ulcer | 47 (5.5) | 1 (1.6) | 5 (5.4) | 25 (9.5) | 5 (6.3) | 6 (4.0) | 5 (2.4) |

| Cancer | 43 (5.0) | 6 (9.5) | 1 | 17 (6.4) | 0 | 6 (4.0) | 13 (6.2) |
|-----------------------------|----------|---------|---------|----------|---------|---------|----------|
| Dementia | 36 (4.2) | 0 | 2 (2.2) | 14 (5.3) | 6 (7.5) | 4 (2.7) | 10 (4.7) |
| Peripheral vascular disease | 31 (3.6) | 3 (4.8) | 8 (8.7) | 11 (4.2) | 3 (3.8) | 4 (2.7) | 2 (0.9) |
| Kidney disease | 16 (1.9) | 0 | 2 (2.2) | 5 (1.9) | 2 (2.5) | 7 (4.7) | 0 |

^a≥4% of participants in any country. IQR, interquartile range; PD, Parkinson's disease; SD, standard deviation.

| Characteristic | Statistic |
|---|------------------|
| PDQ-39 summary score | |
| Ν | 859 |
| Median (IQR) | 29.1 (18.0–43.9) |
| NMSQuest score | |
| Ν | 591 |
| Mean (SD) | 12.8 (6.0) |
| Current employment status | |
| Ν | 607 |
| Not employed, n (%) | 463 (76.3) |
| In paid employment, n (%) | 109 (18.0) |
| Other (e.g. on sick leave), n (%) | 35 (5.8) |
| Number of hours of work reduced (per week) over past 12 months in those | |
| who reported being in paid employment | |
| Ν | 106 |
| 0 (no reduction) | 73 (68.9) |
| <5 h, n (%) | 10 (9.4) |
| 5–10 h, n (%) | 10 (9.4) |
| 11–15 h, n (%) | 5 (4.7) |
| 16–20 h, n (%) | 2 (1.9) |
| >20 h, n (%) | 6 (5.7) |
| Early retirement | |
| Ν | 444 |
| Retired early, n (%) | 164 (36.9) |
| Retired early due to PD, n (%) | 126 (28.4) |
| Retired early but PD was not the main reason, n (%) | 38 (8.6) |
| Did not retire early, n (%) | 264 (59.5) |
| Prefer not to say, n (%) | 16 (3.6) |
| Reduction in hours of daily activities (per week) over past 12 months | |
| Ν | 580 |
| 0 (no reduction) | 220 (37.9) |
| <5 h, n (%) | 112 (19.3) |
| 5–10 h, n (%) | 86 (14.8) |
| 11–15 h, n (%) | 45 (7.8) |
| 16–20 h, n (%) | 23 (4.0) |

 Table 2. HRQoL (measured using the PDQ-39), non-motor symptoms (measured using the

| >20 h, n (%) | 94 (16.2) |
|--|----------------------------------|
| HRQoL, health-related quality of life; IQR, interquartile range; NMSQuest, N | on-Motor Symptoms Questionnaire; |

PD, Parkinson's disease; PDQ-39, Parkinson's Disease Questionnaire-39; SD, standard deviation.

| Characteristic | N=256 | | |
|--------------------------------|------------|--|--|
| Country, n (%) | | | |
| Ν | 256 | | |
| France | 24 (9.4) | | |
| Germany | 9 (3.5) | | |
| Italy | 81 (31.6) | | |
| Portugal | 30 (11.7) | | |
| Spain | 38 (14.8) | | |
| United Kingdom | 74 (28.9) | | |
| Gender | | | |
| Ν | 256 | | |
| Male, n (%) | 90 (35.2) | | |
| Female, n (%) | 166 (64.8) | | |
| Age group | | | |
| Ν | 254 | | |
| <18-44 years, n (%) | 19 (7.5) | | |
| 45–54 years, n (%) | 38 (15.0) | | |
| 55–64 years, n (%) | 65 (25.6) | | |
| 65–74 years, n (%) | 92 (36.2) | | |
| 75–84 years, n (%) | 38 (15.0) | | |
| ≥85 years, n (%) | 2 (0.8) | | |
| Relationship to person with PD | | | |
| Ν | 251 | | |
| Partner/spouse, n (%) | 206 (82.1) | | |
| Sibling, n (%) | 35 (13.9) | | |
| Parent, n (%) | 8 (3.2) | | |
| Child, n (%) | 2 (0.8) | | |

Table 3. Characteristics of carers of people with PD

PD, Parkinson's disease.

| Parameter | N=256 |
|---|------------------------|
| Hours of care to person with PD/week | |
| Ν | 214 |
| Mean (SD) | 22.5 (24.6) |
| Median (IQR) | 14 (3–36) |
| ZBI total score ^a | |
| Ν | 246 |
| Mean (SD) | 26.6 (17.6) |
| Median (IQR) | 25 (11–39) |
| Burden severity by ZBI total score ^a | |
| Ν | 246 |
| Severe (ZBI total score >60), n (%) | 7 (2.8) |
| Moderate/severe (ZBI total score 41-60), n (%) | 48 (19.5) |
| Mild/moderate (ZBI score 21-40), n (%) | 84 (34.1) |
| Little/no burden (ZBI ≤20), n (%) | 107 (43.5) |
| Assistance from others in caring for person with PD | |
| Ν | 242 |
| Family member, n (%) | 72 (29.8) |
| Friend, n (%) | 32 (13.2) |
| Paid nurse, n (%) | 8 (3.3) ^b |
| Other paid caregiver, n (%) | 29 (12.0) ^b |

Table 4. Burden of carers of people with PD

^aAssessed over previous month. ^bN=241. IQR, interquartile range; PD, Parkinson's disease; SD, standard deviation; ZBI, Zarit Burden Inventory.

Figure 1. (A) Current (last 12 months) and previous use of anti-PD medications by therapeutic class and (B) Reasons for stopping use of therapeutic classes. N excludes missing values, "prefer not to say" and "other". Antichol, anticholinergics; Amant, amantadine; COMT, catechol-O-methyltransferase inhibitor; DA, dopamine agonist; Levodopa, levodopa-containing therapy; MAO-B, monoamine oxidase-B inhibitor; Rivast, rivastigmine; PD, Parkinson's disease

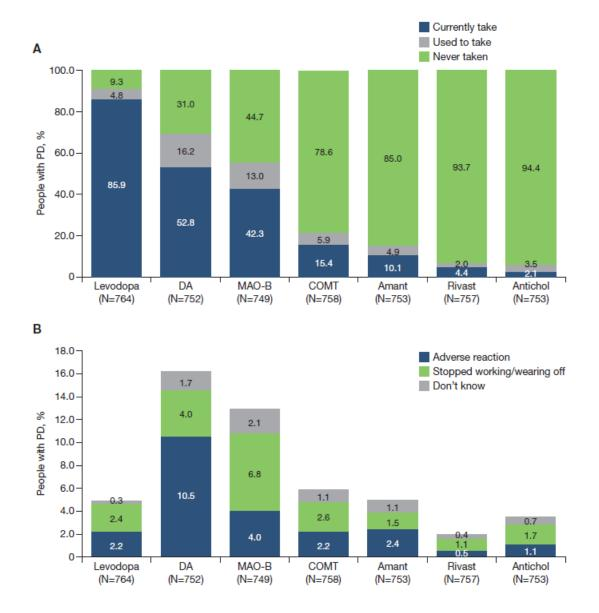


Figure 2. Current (last 12 months) use of therapeutic combinations (12 most common) for total PRISM population and by country. N=790. N excludes missing values, "prefer not to say" and "other. COMT, catechol-O-methyltransferase inhibitor; DA, dopamine agonist; L-dopa, levodopa-containing therapy; MAO-B, monoamine oxidase-b inhibitor; PD, Parkinson's disease

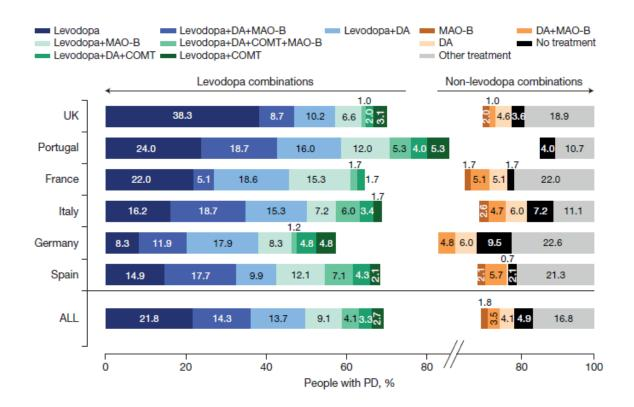


Figure 3. HRQoL in people with PD as measured using the PDQ-39 (N=859). HRQoL, health-related quality of life; IQR, interquartile range; PD, Parkinson's disease; PDQ-39, Parkinson's Disease Questionnaire-39

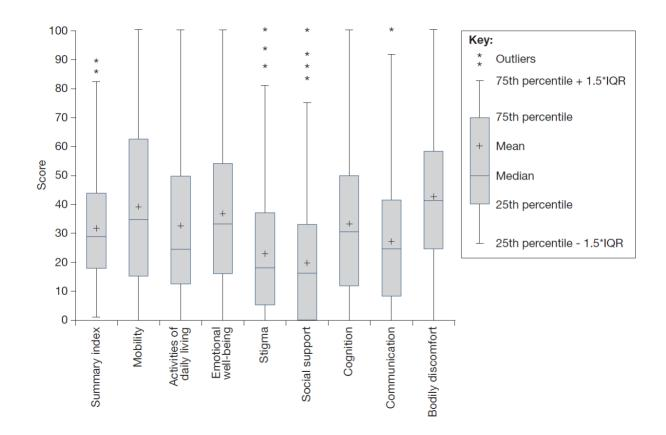


Figure 4. Impact of PD on relationships: (A) Impact of PD on relationships for people with PD and matched carers and (B) Change in impact on people with PD and matched carers as PD progressed. N reflects the total number of people with PD whose carers also answered questions regarding the impact PD has had on their relationship ("Has your relationship suffered because of the illness?" [left] and "Do you feel the impact of Parkinson's on your relationship has changed as the disease has progressed?" [right]). N excludes missing values, "I don't know" and "prefer not to say". PD, Parkinson's disease

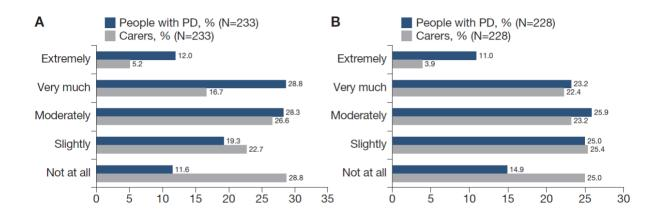
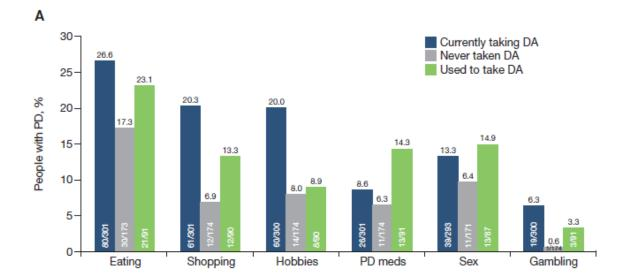
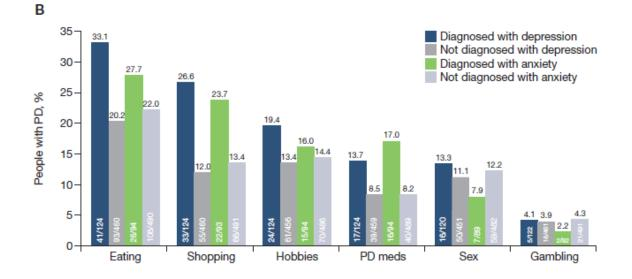


Figure 5. (A) Impulse control behaviour by dopamine agonist usage and (B) Impulse control behaviour in people with PD diagnosed with comorbid depression and anxiety. DA, dopamine agonist; PD, Parkinson's disease





Appendix 1. PRISM survey

PART 1: PWP survey

Some details about the person with Parkinson's

Your responses to these questions will help us to interpret your responses to the other questions. All of the information that you give will be kept confidential.

1. Which country do you live in? *



If your country is not listed, please specify below.


Your responses to these questions will help us to interpret your responses to the other questions. All of the information that you give will be kept confidential.

2. How old are you (in years)? *

3. How old were you when you were first diagnosed with Parkinson's? If you can't remember, please make your best estimate. *

Please enter the age you were diagnosed if you were under 50 or over 90

4. What is your gender? *



5. What is the highest level of formal education that you have completed? *

| The picture can't be displayed. | Primary or secondary school/vocational level 1 & 2/trade apprenticeship |
|--|---|
| The picture can't be displayed. | Secondary school advanced or vocational level 3 |
| The picture can't be displayed. | Further education or training college below degree level |
| The picture can't be displayed. | Some university |
| The picture can't be displayed. | Completed university degree |
| The picture can't be displayed. | Post-graduate degree |
| The picture can't be displayed. | Prefer not to say |

6. How far do you travel (one-way) from your home to a specialist centre or a specialist consultant for Parkinson's disease treatment (neurologist)? *

| The picture can't be displayed. | Less than 30 miles / 50km |
|--|----------------------------|
| The picture can't be displayed. | 30-60 miles / 50-100km |
| The picture can't be displayed. | More than 60 miles (100km) |
| The picture can't be displayed. | Unknown |

7. In addition to Parkinson's disease, are you currently being treated for, or have you been diagnosed (current diagnosis) with, any of the following...? Check all that apply *

| Heart issues (heart attack, heart failure) |
|---|
| rane contre diplays Stroke |
| Peripheral vascular disease (also known as peripheral arterial disease) |
| High blood pressure |
| There can be address of the address |
| Chronic obstructive pulmonary disease (COPD) |
| Diabetes (type 1 or type 2) |
| subsection of the state of the |

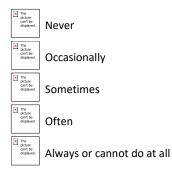
x The out be display. Liver disease

| Gastritis (ulcer) |
|--|
| The mean of the state of the st |
| Dementia |
| The metric diseases (inflammatory arthritis, autoimmune diseases such as lupus and vasculitis, bone conditions such as osteoarthritis and osteoporosis) |
| Depression |
| The cart be display Anxiety |
| I have no other diagnosis |
| Prefer not to say |
| The control of the co |
| |

Parkinson's Disease Quality of Life Questionnaire (PDQ-39)

PDQ-39 © Copyright, Oxford University Innovation Limited 1993. All Rights Reserved. The authors, being Professor Crispin Jenkinson, Professor Ray Fitzpatrick and Ms Viv Peto, have asserted their moral rights.

Please select one response option for every question Due to having Parkinson's disease, How often during the last month have you... Had difficulty doing the leisure activities which you would like to do? *



Due to having Parkinson's disease, How often during the last month have you... Had difficulty looking after your home, e.g. DIY, housework, cooking? *



Always or cannot do at all

The picture can't be displayed.

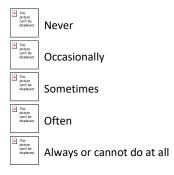
Due to having Parkinson's disease, How often during the last month have you... Had difficulty carrying bags of shopping? *



Due to having Parkinson's disease, How often during the last month have you... Had problems walking half a mile? *



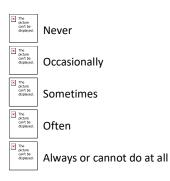
Due to having Parkinson's disease, How often during the last month have you... Had problems walking 100 yards? *



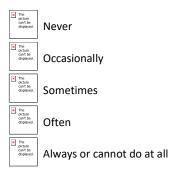
Due to having Parkinson's disease, How often during the last month have you... Had problems getting around the house as easily as you would like? *



Due to having Parkinson's disease, How often during the last month have you... Had difficulty getting around in public? *



Due to having Parkinson's disease, How often during the last month have you... Needed someone else to accompany you when you went out? *



Due to having Parkinson's disease, How often during the last month have you... Felt frightened or worried about falling over in public *



Due to having Parkinson's disease, How often during the last month have you... Been confined to the house more than you would like? *



Due to having Parkinson's disease, How often during the last month have you... Had difficulty washing yourself? *



Due to having Parkinson's disease, How often during the last month have you... Had difficulty dressing yourself? *



Due to having Parkinson's disease, How often during the last month have you... Had problems doing up your shoe laces? *



Due to having Parkinson's disease, How often during the last month have you... Had problems writing clearly? *



Due to having Parkinson's disease, How often during the last month have you... Had difficulty cutting up your food? *



Due to having Parkinson's disease, How often during the last month have you... Had difficulty holding a drink without spilling it?



Due to having Parkinson's disease, How often during the last month have you... Felt depressed? *



Due to having Parkinson's disease, How often during the last month have you... Felt isolated and lonely? *



Due to having Parkinson's disease, How often during the last month have you... Felt weepy or tearful? *





Due to having Parkinson's disease, How often during the last month have you... Felt angry or bitter? *



Due to having Parkinson's disease, How often during the last month have you... Felt anxious? *



Due to having Parkinson's disease, How often during the last month have you... Felt worried about your future? *



Due to having Parkinson's disease, How often during the last month have you... Felt you had to conceal your Parkinson's from people? *





Due to having Parkinson's disease, How often during the last month have you... Avoided situations which involve eating or drinking in public? *



Due to having Parkinson's disease, How often during the last month have you... Felt embarrassed in public due to having Parkinson's disease? *



Due to having Parkinson's disease, How often during the last month have you... Felt worried by other people's reaction to you?



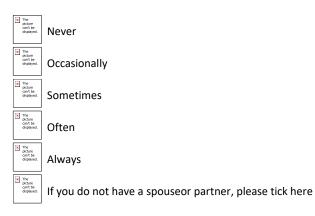
*

Due to having Parkinson's disease, How often during the last month have you... Had problems with your close personal relationships? *



| The picture can't be displayed. | Occasionally |
|--|--------------|
| The picture can't be displayed. | Sometimes |
| The picture can't be displayed. | Often |
| The picture can't be displayed. | Always |

Due to having Parkinson's disease, How often during the last month have you... Lacked support in the ways you need from your spouse or partner? *



Due to having Parkinson's disease, How often during the last month have you... Lacked support in the ways you need from your family or close friends? *



Due to having Parkinson's disease, How often during the last month have you... Unexpectedly fallen asleep during the day? *



Due to having Parkinson's disease, How often during the last month have you... Had problems with your concentration, e.g. when reading or watching TV? *



Due to having Parkinson's disease, How often during the last month have you... Felt your memory was bad? *



Due to having Parkinson's disease, How often during the last month have you... Had distressing dreams or hallucinations? *



Due to having Parkinson's disease, How often during the last month have you... Had difficulty with your speech? *



Due to having Parkinson's disease, How often during the last month have you... Felt unable to communicate with people properly? *





Due to having Parkinson's disease, How often during the last month have you... Felt ignored by people? *



Due to having Parkinson's disease, How often during the last month have you... Had painful muscle cramps or spasms *



Due to having Parkinson's disease, How often during the last month have you... Had aches and pains in your joints or body? *



Due to having Parkinson's disease, How often during the last month have you... Felt unpleasantly hot or cold? *

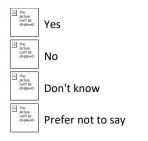





Pharmaceutical treatment for Parkinson's

This part of the survey is for the person with Parkinson's. Your answers could help improve future treatments.

8. Did your first prescribed oral medication for Parkinson's contain levodopa? This includes: Co-careldopa (brand names: Caramet CR, Sinemet, Sinemet plus, Lecado) Benserazide (brand name: Madopar) Entacapone and co-careldopa (brand name: Stalevo) Mucuna pruriens *



9. How long after you were diagnosed with Parkinson's were you first prescribed a therapy containing levodopa?*



10. Which oral medications(s) are you currently taking (in the past 12 months) or did you take in the past (more than 12 months ago) for Parkinson's? If you stopped using these medications, what was your reason? Please select an answer from the drop down menu for each group of medications. *

I currently take (in the past 12 months)

| | I have never taken these drugs |
|---|---|
| Levo-dopa | Used to take, but they have stopped working for me |
| Co-careldopa (brand names: Caramet CR, Sinemet, Sinemet | Used to take, but they have had an adverse reaction |
| plus, Lecado) | Used to take, but had a problem wearing off |
| Benserazide (brand name: Madopar) | Used to take, I don't know why my doctor changed my |
| Entacapone and co-careldopa (brand name: Stalevo) | prescription |
| | Other (please describe in comments below) |
| | I prefer not to say |
| Dopamine agonists | I currently take (in the past 12 months) |
| Pramipexole (brand names: Mirapex, Mirapexin, Sifrol) | I have never taken these drugs |
| Ropinirole (brand name: Requip XL) | Used to take, but they have stopped working for me |
| Rotigotine (brand name: Neupro) | Used to take, but they have had an adverse reaction |
| | |

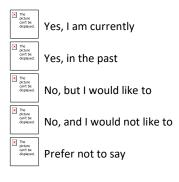
Bromocriptine (brand name: Parlodel) Used to take, but had a problem wearing off Cabergoline (brand names: Cabaser, Dostinex) Used to take, I don't know why my doctor changed my Pergolide (brand names: Permax, Prascend) prescription Piribedil (brand names: Trivastal, Pronoran, Clarium) Other (please describe in comments below) Apomorphine (brand name: APO-go) I prefer not to say I currently take (in the past 12 months) I have never taken these drugs Used to take, but they have stopped working for me COMT inhibitors Used to take, but they have had an adverse reaction Entacapone (brand name: Comtan) Used to take, but had a problem wearing off Tolcapone (brand name: Tasmar) Used to take, I don't know why my doctor changed my Opicapone (brand name: Ongentys) prescription Other (please describe in comments below) I prefer not to say I currently take (in the past 12 months) I have never taken these drugs Used to take, but they have stopped working for me MAO-B inhibitors Used to take, but they have had an adverse reaction Rasagiline (brand name: Azilect) Used to take, but had a problem wearing off Selegiline hydrochloride (brand names: Eldepryl, Selgene, Used to take, I don't know why my doctor changed my Apo-selegilin) prescription Safinamide (brand name: Xadago) Other (please describe in comments below) I prefer not to say I currently take (in the past 12 months) I have never taken these drugs Used to take, but they have stopped working for me Anticholinergics Used to take, but they have had an adverse reaction Orphenadrine (brand name: Norflex) Used to take, but had a problem wearing off Procyclidine (brand name: Kemadrin) Used to take, I don't know why my doctor changed my Trihexyphenidyl (brand names: Benzhexol, Artane, and prescription Trihex) Other (please describe in comments below) I prefer not to say I currently take (in the past 12 months) I have never taken these drugs Used to take, but they have stopped working for me Used to take, but they have had an adverse reaction Used to take, but had a problem wearing off Amantadine (brand name: Symmetrel) Used to take, I don't know why my doctor changed my prescription Other (please describe in comments below) I prefer not to say I currently take (in the past 12 months) I have never taken these drugs Used to take, but they have stopped working for me Used to take, but they have had an adverse reaction Used to take, but had a problem wearing off Rivastigmine (brand name: Exelon) Used to take, I don't know why my doctor changed my prescription Other (please describe in comments below) I prefer not to say

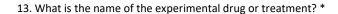
If you selected other, please describe the reason below.

11. Do you take generic medicines when these are available? *



12. Have you ever taken part in a clinical trial for a new treatment for Parkinson's? *





Out-of-pocket costs for Parkinson's medication

This part of the survey is for the person with Parkinson's.

14. Do you pay out of your own pocket for medicines, vitamins or supplements to treat Parkinson's symptoms? *



15. In the past 3 months, approximately how much have you spent out of your own pocket on medicines, vitamins and supplements used to treat Parkinson's symptoms? Please do not include medicines, vitamins or supplements that you take for other reasons *

| | £0 | <£10/month | £10- £50/month | £51- £100/month | £101- 200/month | >£200/month | Don't know say |
|---|--|------------------------------------|---------------------------------|---|---|---------------------------------|---|
| Prescribed medicines | The picture can't be displayed. | The picture can't be displayed. | The picture can't be displayed. | The picture can't be displayed. | The picture can't be displayed. | The picture can't be displayed. | The picture carit be displayed. |
| Medicines without prescription (over the counter) | The picture can't be displayed. | Image: picture can't be displayed. | The picture can't be displayed. | The picture can't be displayed. | The pitture pitture can't be displayed. | The picture can't be displayed. | Image: produce can't be displayed. Image: produce can't be displayed. |
| Vitamins/supplements | The picture can't be displayed. | The picture can't be displayed. | The picture can't be displayed. | The picture can't be displayed. | The picture can't be displayed. | The picture can't be displayed. | The picture can't be displayed. |

16. Please enter the names of any medications, vitamins and supplements that you have paid for (with your own money) in the last 3 months to treat Parkinson's symptoms.

| Medication, vitamin o | or supplement |
|-----------------------|---------------|
| 1 | |
| 2 | |
| 3 | |
| 4 | |
| 5 | |
| 6 | |
| 7 | |
| 8 | |
| 9 | |
| 10 | |


If more than 10, please include details here

Specialist

This part of the survey is for the person with Parkinson's. Your answers may help to improve services.

17. In the past 12 months, have you seen a specialist consultant (e.g. neurologist, geriatrician)? *





18. In the past 12 months, how many times have you seen a specialist consultant (e.g. neurologist, geriatrician)?*

Please select the number of times (in the past 12 months)

19. In the past 12 months, did you pay for a specialist consultant (e.g. neurologist, geriatrician)? *



20. In the past 12 months, how much did you pay for one visit to a specialist consultant (e.g. neurologist, geriatrician)? (£/GBP) *



GP/Family Doctor

This part of the survey is for the person with Parkinson's. Your answers may help to improve services.

21. In the past 12 months, have you seen a General Practitioner (GP) or Family Doctor? *



22. In the past 12 months, how many times have you seen a General Practitioner (GP) or Family Doctor?*

Please select the number of times (in the past 12 months)

23. In the past 12 months, did you pay for a General Practitioner (GP) or Family Doctor? *



The profer not to say

24. In the past 12 months, how much did you pay for one visit to a General Practitioner (GP) or Family Doctor? (£/GBP) *

Physiotherapy

This part of the survey is for the person with Parkinson's. Your answers may help to improve services.

25. In the past 12 months, have you seen a physiotherapist? *



Prefer not to say

26. In the past 12 months how many times have you seen a physiotherapist? *

Please select the number of times (in the past 12 months)

27. In the past 12 months, did you pay for a physiotherapist? *


| The picture can't be displayed. | I paid the full cost |
|--|----------------------|
| The picture can't be displayed. | I paid some |
| The picture can't be displayed. | I did not pay |
| The picture can't be displayed. | I don't know |
| The picture can't be displayed. | Prefer not to say |

28. In the past 12 months, how much did you pay for one visit to a physiotherapist? (£/GBP) *

Mental health services

This part of the survey is for the person with Parkinson's. Your answers may help to improve services.

29. In the past 12 months, have you used mental health services? (e.g. psychiatrist, psychologist or counsellor) *



30. In the past 12 months, how many times have you used mental health services? (e.g. psychiatrist, psychologist or counsellor etc.) *

Please select the number of times (in the past 12 months)

31. In the past 12 months, did you pay for mental health services? (e.g. psychiatrist, psychologist or counsellor) *

| The picture can't be displayed. | I paid the full cost |
|--|----------------------|
| The picture can't be displayed. | I paid some |
| The picture can't be displayed. | I did not pay |
| The picture can't be displayed. | I don't know |
| The picture can't be displayed. | Prefer not to say |

32. In the past 12 months, how much did you pay for one mental health service visit? (e.g. psychiatrist, psychologist or counsellor) (£/GBP) *

Other health services

This part of the survey is for the person with Parkinson's. Your answers may help to improve services.

33. In the past 12 months, did you use the services listed below? *

| | How many times? | How much did you | pay each visit? (£/GBP) |
|--------------------------------------|-----------------|----------------------|-------------------------|
| Primary care/general practice nurse | | | |
| Specialist Parkinson's disease nurse | | | |
| Occupational therapist | | | |
| Speech/language therapist | | | |
| Other (please specify below) | | | |

Which other health service did you use? Please don't enter hospital visits here.

Accident & Emergency (A&E) Department

This part of the survey is for the person with Parkinson's. Your answers may help to improve services.

34. Did you attend an Accident & Emergency (A&E) Department in the last 12 months? *

| The picture can't be displayed. | Yes |
|--|-----|
| The picture can't be displayed. | No |


Prefer not to say

The picture can't be displayed

35. What was the reason for your first attendance? (If you attended more than once, you can enter information about other attendances next.) *

| The pictur can't displa | |
|------------------------------------|--|
| The pictur can't displa | |
| X The pictua can't displa | |
| The pictur can't displa | |
| The pictur can't disple | |
| The pictur can't disple | |
| The pictur can't displa | |
| The pictur can't displa | |
| The pictur can't | |
| displa | |

36. Did you pay out of your own pocket for the Accident & Emergency (A&E) Department attendance? *



37. How much did you pay for the Accident & Emergency (A&E) department attendance? (£/GBP) *

38. Did you have another Accident & Emergency (A&E) Department attendance in the last 12 months? *



39. What was the reason for your second attendance? *

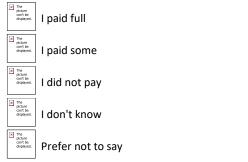


Heart issues (heart attack, heart failure)

Stroke

| The picture can't be displayed. | High blood pressure |
|--|-----------------------------|
| The picture can't be displayed. | Fall |
| The picture can't be displayed. | Chest infection (pneumonia) |
| The picture can't be displayed. | Skin infection |
| The picture can't be displayed. | I don't know |
| The picture can't be displayed. | Prefer not to say |
| The picture can't be displayed. | Other (please specify): |
| | |

40. Did you pay out of your own pocket for the Accident & Emergency (A&E) Department attendance? *



29. Accident & Emergency (A&E) Department Please answer all of the questions on this page about the second attendance.

41. How much did you pay for the Accident & Emergency (A&E) Department attendance? (£/GBP) *

42. Did you have another Accident & Emergency (A&E) Department attendance in the last 12 months? *

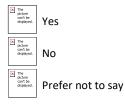


43. Please list the reasons for any more emergency department attendances below - one admission per line.

| | Reason | How much did you pay out of your own pocket? (£/GBP) |
|---|--------|--|
| 1 | | |
| | | |
| 2 | | |
| _ | | |
| 3 | | |
| - | | |
| 4 | | |
| | | |
| 5 | | |
| - | | |
| 6 | | |

32. Hospital admissions

44. Have you been admitted to hospital in the last 12 months? *



Hospital admissions

Please answer all of the questions on this page about one hospital stay. You can enter information about other hospital stays next.

45. What was the reason you were admitted? (If you went to hospital more than once, you can enter information about other attendances next.) *

| The picture can't be displayed. | Heart issues (heart attack, heart failure) |
|--|--|
| The picture can't be displayed. | Stroke |
| The picture can't be displayed. | High blood pressure |
| The picture can't be displayed. | Fall |
| The picture can't be displayed. | Chest infection (pneumonia) |
| The picture can't be displayed. | Skin infection |
| The picture can't be displayed. | I don't know |
| The picture can't be displayed. | Prefer not to say |
| The picture can't be displayed. | Other (please specify): |

How many nights did you stay in hospital? *

If more than 10 nights, enter the number below.

46. Did you pay out of your own pocket for the hospital admission? *

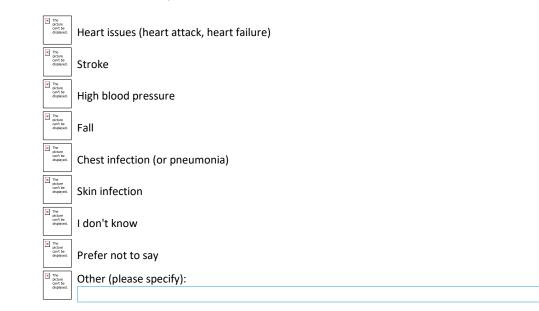


47. How much did you pay? (£/GBP) *

48. Did you have another hospital admission in the last 12 months? *



49. What was the reason you were admitted? *



50. How many nights did you stay in hospital? *

If more than 10 nights, enter the number below.

51. Did you pay out of your own pocket for the hospital stay? *



Yes, I paid full

Yes, I paid some

| The picture can't be displayed. | No |
|--|-------------------|
| The picture can't be displayed. | I don't know |
| The picture can't be displayed. | Prefer not to say |

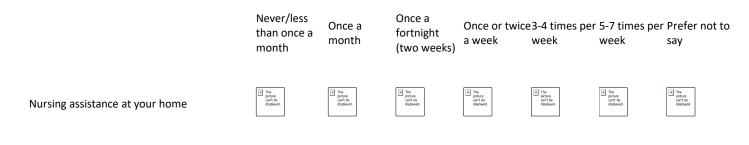
66. Please list any more hospital stays below - one admission per line. Do not repeat information you have entered in the previous pages.

| Number of nights (if you did not stay overnight, write "day") | Reason for admission | How much did you pay out of your own pocket? (£/GBP) |
|---|----------------------|---|
| 1 | | |
| 2 | | |
| 3 | | |
| 4 | | |
| 5 | | |
| | | |
| 6 | | |
| 7 | | |
| 8 | | |
| 9 | | |
| 10 | | |

Supportive services

This part of the survey is for the person with Parkinson's. Your answers may help to improve services.

67. Over the past 3 months, how many times have you used or received the following services? *



| | Never/less than once a month | Once a month | Once a fortnight (two weeks) | Once or twie a week | ce3-4 times pe week | r 5-7 times pe week | r Prefer not to say |
|---|---|---|---|--|--|---------------------------------------|--|
| Other home assistance (provided by a paid caregiver, but not a nurse) | Image: Sector to control to definition Gali to definition | Image: Control of the contro | Image: The case of a ca | Image: Statute calcute calcute calcute calcute calcute calcute | Tris policip art the displayed. | Train praws displayed. | Then can't be displayed. |
| Overnight assistance at your home (provided by a paid caregiver, but not a nurse) | The sector cart be adaptived. | The petture cart be cart be displayed. | X The picture cart be dissipred. | Image: The point be carb be displayed. | The private cart be deployed. | The active active displayed. | S The patter can't be displayed. |
| Attendance at a day centre | X The picture can't be displayed. | The picture can't be displayed. | The picture can't be displayed. | The picture can't be displayed. | The picture can't be displayed. | The picture can't be displayed. | Image: Second |
| Social event or meal | The picture cart be dispbyed. | The picture can't be displayed. | The pcture cart be displayed. | The picture can't be displayed. | The picture carit be displayed. | The picture can't be displayed. | Reprint the cart be cart be cart be |

68. Approximately how much have you or your family spent out of your own pocket on these services (for you) in the past 3 months? (£/GBP) *

| | No cost | £1-20/month | £21- £50/month | £51- 100/month | £101- £200/month | >£200/month | Prefer not to say |
|---|--|------------------------------------|--|---------------------------------------|---|---|--|
| Nursing assistance at your home | The picture can't be displayed. | X The picture can be displayed. | The picture can't be displayed. | The picture can't be displayed. | The picture cart be displayed. | The picture cart be displayed. | The pkture can't be displayed. |
| Overnight assistance at your home (provided by a paid caregiver, but not a nurse) | The picture can't be displayed. | The The picture cart be displayed. | The Citure Citure Citure displayed. | The picture cart to displayed. | The poters can't be displayed. | The picture can't be displayed. | The picture cart be displayed. |
| Other home assistance (not provided by a nurse) | The picture can't be displayed. | The picture can't be displayed. | The picture carit be displayed. | The picture can't be displayed. | The picture can't be displayed. | The picture cart be displayed. | The picture can't be displayed. |
| Attendance at a day centre | The picture can't be displayed. | The picture can't be displayed. | The picture can't be displayed. | The picture can't be displayed. | The picture can't be displayed. | The picture cart be displayed. | The picture can't be displayed. |
| Social event or meal | The picture can't be displayed. | The picture can't be displayed. | The part of the part of the part of the displayed. | The picture carit be displayed. | The pure can't be displayed. | That picture can't be displayed. | The picture can't be displayed. |

69. If a paid caregiver comes to your home, how many hours per week did they spend with you, on average, during the last 3 months? Select 0 if paid caregivers did not come to your home. *

Number of hours per week on average

Nurse

Other paid caregiver (not a qualified nurse)

Costs of aids and devices

This part of the survey is for the person with Parkinson's.

70. In the past 3 months, did you or a friend or relative pay for aids or devices out of your/their own pocket? This includes walking frames, grab bars, stair lift, wheel chair, tablet alarms and incontinence products. *

| The picture can't be displayed. | Yes |
|--|-------------------|
| The picture can't be displayed. | No |
| The picture can't be displayed. | Don't know |
| The picture can't be displayed. | Prefer not to say |

71. How much did the aid or device you/your friends/relatives bought in the last 3 months cost? (£/GBP). This includes walking frames, grab bars, stair lift, wheel chair, tablet alarms and incontinence products.

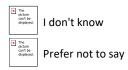
| | Name of aid/device | Cost (£/GBP) |
|------|--------------------|--------------|
| Item | | |
| 1 | | |
| Item | | |
| 2 | | |
| Item | | |
| 3 | | |
| Item | | |
| 4 | | |
| Item | | |
| 5 | | |
| Item | | |
| 6 | | |
| Item | | |
| 7 | | |
| Item | | |
| 8 | | , |
| Item | | |
| 9 | | |
| Item | | |
| 10 | | |

Travel expenses

This part of the survey is for the person with Parkinson's.

72. During the past 3 months, have you, your friends or relatives spent any additional money on travel because of Parkinson's? This may include taxis, car park fees, public transport or any other form of travel, for example, in order to attend specialist appointments *





Other expenses

This part of the survey is for the person with Parkinson's.

73. Have you, your care-partner, family or relatives had any other expenses (not listed in previous questions) that are related to Parkinson's? Leave blank if you have not had any other expenses.

| Item | Cost in £ in the last 3 months |
|------|--------------------------------|
| 1 | |
| | |
| 2 | |
| | |
| 3 | |
| 4 | |
| - | |
| 5 | |

Impact of Parkinson's on employment

This part of the survey is for the person with Parkinson's.

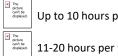
74. Are you currently in paid employment? *

| The picture can't be displayed. | Yes |
|--|--|
| The picture can't be displayed. | No (Including retired) |
| The picture can't be displayed. | Prefer not to say |
| The picture can't be displayed. | Other (please specify - e.g. on sick/carer leave): |

75. Did you retire from full time work early due to your Parkinson's disease? *

| The picture can't be displayed. | Yes, and Parkinson's disease was the main reason that I retired early |
|--|--|
| The picture can't be displayed. | Yes, and Parkinson's disease was a factor, but was not the main reason I retired early |
| The picture can't be displayed. | No, Parkinson's disease did not cause me to retire early |
| The picture can't be displayed. | Prefer not to say |

76. How many hours did you work in a typical week, immediately prior to retiring? *

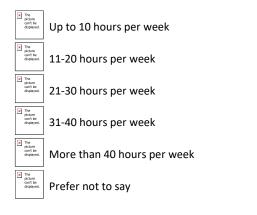


Up to 10 hours per week

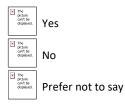
11-20 hours per week

| The picture can't be displayed. | 21-30 hours per week |
|--|-----------------------------|
| The picture can't be displayed. | 31-40 hours per week |
| The picture can't be displayed. | More than 40 hours per week |
| The picture can't be displayed. | Prefer not to say |

77. In a typical week, how many hours do you work? *



78. Have you reduced your hours in the last 12 months due to Parkinson's ? *



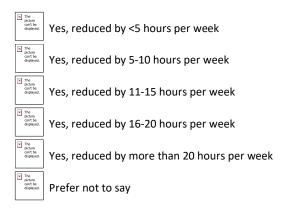
picture can't be displayed

79. How many fewer hours do you work now compared with 12 months ago? *

| The picture can't be displayed. | Reduced by <5 hours per week |
|--|--|
| The picture can't be displayed. | Reduced by 5-10 hours per week |
| The picture can't be displayed. | Reduced by 11-15 hours per week |
| The picture can't be displayed. | Reduced by 16-20 hours per week |
| The picture can't be displayed. | Reduced by more than 20 hours per week |
| The picture can't be displayed. | I still work the same number of hours per week |
| The picture can't be displayed. | Prefer not to say |

80. In the past 12 months have you reduced the number of hours that you spend on daily activities due to Parkinson's disease? Daily activities include shopping, gardening, cooking and driving, but not paid work. *

No, I still spend the same amount of time on daily activities



Impact of Parkinson's on family relationships

This part of the survey is for the person with Parkinson's.

81. Do you feel that Parkinson's has had an impact on your family relationships? This is in general, taking into consideration all aspects of your relationship. *



Any comments?

82. Do you feel that the impact of Parkinson's on your family relationships has changed as the disease has progressed? This is in general, taking into consideration all aspects of your relationship. *





Prefer not to say

Additional comments

Other symptoms of Parkinson's

This part of the survey is for the person with Parkinson's.

83. Have you experienced any of the problems below in the past month? Please provide an answer on every line. *

Yes

No

The picture can't be displayed

The picture can't be displayed

The picture can't be displayed.

The picture can't be displayed

The picture can't be displayed.

The picture can't be displayed

The picture can't be displayed

The picture can't be displayed

The picture can't be displayed.

The picture can't be displayed

The picture can't be displayed

The picture can't be displayer

The picture can't be displayed

The picture can't be displayed

The picture can't be displayed

The picture can't be displayer

The picture can't be displayed

The picture can't be displayed.

The picture can't be displayed.

The picture can't be displayed.

| Dribbling of saliva during the daytime. | The calture calture displayed. |
|--|-----------------------------------|
| Loss or change in your ability to taste or smell. | The picture can't be displayed. |
| Difficulty swallowing food or drink or problems with choking. | The picture can't be displayed. |
| Vomiting or feelings of sickness (nausea). | The picture can't be displayed. |
| Constipation (less than three bowel movements a week) or having to strain to pass a stool. | The picture can be displayed. |
| Bowel (faecal) incontinence. | The picture can't be displayed. |
| Feeling that your bowel emptying is incomplete after having been to the toilet. | The picture can't be displayed. |
| A sense of urgency to pass urine makes you rush to the toilet. | The pkture can't be displayed. |
| Getting up regularly at night to pass urine. | X The picture can't be displayed. |
| Unexplained pains (not due to known conditions such as arthritis). | X The picture can't be displayed. |
| Unexplained change in weight (not due to change in diet). | The picture can't be displayed. |
| Problems remembering things that have happened recently or forgetting to do things. | The picture can't be displayed. |
| Loss of interest in what is happening around you or in doing things. | The picture can't be displayed. |
| Seeing or hearing things that you know or are told are not there. | The picture can't be displayed. |
| Difficulty concentrating or staying focused. | The picture can't be displayed. |
| Feeling sad, 'low' or 'blue'. | The picture can't be displayed. |
| Feeling anxious, frightened or panicky. | The picture can't be displayed. |
| Feeling less interested in sex or more interested in sex. | The picture can't be displayed. |
| Finding it difficult to have sex when you try. | The picture can't be displayed. |
| Feeling light-headed, dizzy or weak standing from sitting or lying. | The picture can't be displayed. |
| Falling. | The picture can't be displayed. |

Finding it difficult to stay awake during activities such as working, driving or eating.

Difficulty getting to sleep at night or staying asleep at night.

Intense, vivid or frightening dreams.

Talking or moving about in your sleep, as if you are 'acting out' a dream.

Unpleasant sensations in your legs at night or while resting, and a feeling that you need to move.

Swelling of the legs.

Excessive sweating.

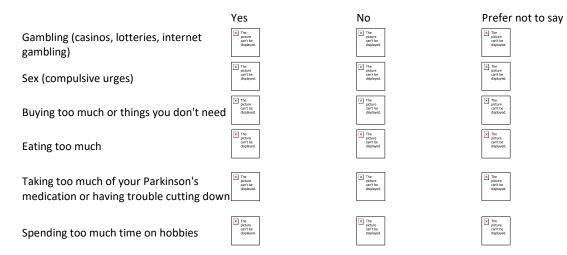
Double vision.

Believing things are happening to you that other people say are not.

Impulse control

This part of the survey is for the person with Parkinson's.

84. Are any of the behaviours listed below an issue for you, or do others think that you have an issue? *



Sexual relationships

This part of the survey is for the person with Parkinson's.

85. Do you want to answer the next question about your sexual relationships? The person with Parkinson's should answer the next question alone. You may skip this part of the survey if you would prefer not to answer. *



86. In the past 4 weeks, because of your Parkinson's disease, how much of a problem for you were the following issues?

| No |
|--|
| The picture can't be displayed. |
| X The picture can't be displayed. |
| |

Yes

The picture can't be

The picture can't be displaye

> The picture can't be displayed

The picture can't be displayed

The picture can't be disr/***

The picture can't be disple

> The picture can't be

The picture can't be

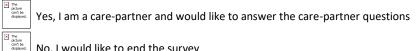
| | Not a problem | Little of a problem | Somewhat of a problem | Very much a problem | Not applicable/don't know |
|--|-----------------------------------|---|--|--|--|
| Lack of sexual interest | The circume cart be displayed. | The picture car't be displayed. | The The car't be displayed. | The clube call of the clube ca | The picture can't be displayed. |
| Unable to relax and enjoy sex | The picture carify the displayed. | The calcure calcure displayed. | The The cart be displayed. | The cart be displayed. | The The cart be displayed. |
| Difficult in becoming sexually aroused | The picture cart's be displayed. | The picture cart's be displayed. | Image: The picture can't be displayed. | The particular carbon of the displayed. | The picture cart be displayed. |
| Men only: Difficulty getting of keeping an erection | The circume cart be displayed. | The sciture call the displayed. | The picture can't be displayed. | The potture club displayed. | The cart be cart be displayed. |
| Women only: Difficulty in having an orgasm | The picture cart be displayed. | The picture cart the displayed. | X The cen't be displayed. | The calcure calcure displayed. | The protocol cart be displayed. |
| Thank you for your participat | tion | | | | |

| 87. Ho | w did you hear about this survey? * |
|--|---|
| The picture can't be displayed. | I received an email about it |
| The picture can't be displayed. | I saw it on social media |
| The picture can't be displayed. | I saw it on a website |
| The picture can't be displayed. | I received a flyer from a clinic/health service |
| The picture can't be displayed. | I received a flyer at an event |
| The picture can't be displayed. | Other (please specify): |
| | |

88. Are you answering the survey alone or is there someone helping you? *

| The picture can't be displayed. | | I'm alone |
|--|-----|------------------------------------|
| The picture can't be displayed. |] : | There is someone helping me (who): |
| displayed. | | |

89. Thank you for your answers. The remaining questions are for your care-partner. If your care-partner is present, please select 'yes'. If your care-partner is only available later, please click 'Save and Continue Later'. If your care-partner does not wish to participate, please select 'no' to exit the survey *



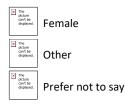
No, I would like to end the survey

PART 2: Care-partner survey

This part of the survey is only for the primary care-partner looking after a person with Parkinson's.

90. What is your gender? *






91. Please select your age range. *

| Less than 18 | |
|-------------------|--|
| 18 – 24 | |
| 25 – 34 | |
| 35 – 44 | |
| 45 – 54 | |
| 55 – 64 | |
| 65 – 74 | |
| 75 – 84 | |
| 85 and over | |
| Prefer not to say | |

92. What is your relationship to the person with Parkinson's? *



93. In the past 3 months, on average, how many hours per week did you spend caring for the person with Parkinson's disease? This may include activities such as doctor appointments, shopping, cleaning, and driving. *

94. Does the person with Parkinson's disease have other family/friends/acquaintances to help them? *



95. In the past 3 months, on average, about how many hours per week does each person (other than you) spend caring for the person with Parkinson's disease? *

| | Number of hours per week | |
|------------------------------------|--------------------------|--|
| Family members | | |
| Friends | | |
| Paid nurse | | |
| Other paid caregiver (not a nurse) | | |

96. The following questions must be only completed by the care-partner. All information provided will be kept strictly anonymous and confidential. Now, thinking about your experiences caring for a relative/friend with Parkinson's. Please answer never, rarely, sometimes, quite frequently or nearly always for each statement. *

| | Never | Rarely | Sometir | nesOften | Always/nea always | arly |
|--|--|--|--|--|--|------|
| Do you feel that your relative asks for more help than he/she needs? | The picture can't be displayed. | The picture can't be displayed. | The picture can't be displayed. | The picture can't be displayed. | The picture con't be displayed. | |
| Do you feel that because of the time you spend with your relative that you don't have enough time for yourself? | The picture can't be displayed. | The picture can't be displayed. | The picture can't be displayed. | The picture can't be displayed. | The picture can't be displayed. | |
| Do you feel stressed between caring for your relative and trying to meet other responsibilities for your family or work? | The picture can't be displayed. | The picture can't be displayed. | The picture can't be displayed. | The picture can't be displayed. | The picture can't be displayed. | |
| Do you feel embarrassed over your relative's behaviour? | The picture can't be displayed. | The picture can't be displayed. | The picture can't be displayed. | The picture can't be displayed. | The picture can't be displayed. | |
| Do you feel angry when you are around your relative? | The picture con't be displayed. | The picture can't be displayed. | The picture can't be displayed. | The picture can't be displayed. | The picture can't be displayed. | |
| Do you feel that your relative currently affects your relationships with other family members or friends in a negative way? | displayed. | The picture can't be displayed. | The picture can't be displayed. | The picture can't be displayed. | The picture can't be displayed. | |
| Are you afraid what the future holds for your relative? | The picture can't be displayed. | The picture can't be displayed. | The picture can't be displayed. | The picture can't be displayed. | The picture can't be displayed. | |
| Do you feel your relative is dependent on you? | The picture can't be displayed. | The picture can't be displayed. | The picture can't be displayed. | The picture can't be displayed. | The picture can't be displayed. | |
| Do you feel strained when you are around your relative? | The picture can't be displayed. | The picture can't be displayed. | The picture can't be displayed. | The picture can't be displayed. | The picture can't be displayed. | |
| Do you feel your health has suffered because of your involvement with your relative? | The picture can't be displayed. | The picture can't be displayed. | The picture can't be displayed. | The picture can't be displayed. | The picture can't be displayed. | |
| Do you feel that you don't have as much privacy as you would like because of your relative? | The picture can't be displayed. | The picture can't be displayed. | The picture can't be displayed. | The picture can't be displayed. | The picture can't be displayed. | |
| Do you feel that your social life has suffered because you are caring for your relative? | The picture can't be displayed. | |
| Do you feel uncomfortable about having friends over because of your relative? | The picture can't be displayed. | |
| Do you feel that your relative seems to expect you to take care of him/her as if you were the only one he/she could depend on? | The picture con't be displayed. | The picture can't be displayed. | The picture can't be displayed. | The picture can't be displayed. | The picture can't be displayed. | |
| Do you feel that you don't have enough money to take care of your relative in addition to the rest of your expenses? | The picture can't be displayed. | The picture can't be displayed. | The picture can't be displayed. | The picture can't be displayed. | The picture can't be displayed. | |
| Do you feel that you will be unable to take care of your relative much longer? | The picture can't be displayed. | The picture can't be displayed. | The picture can't be displayed. | The picture can't be displayed. | The picture can't be displayed. | |
| Do you feel you have lost control of your life since your relative's illness? | The picture can't be displayed. | The picture can't be displayed. | The picture can't be displayed. | The picture can't be displayed. | The picture can't be displayed. | |
| Do you wish you could leave the care of your relative to someone else? | The picture can't be displayed. | The picture can't be displayed. | The picture can't be displayed. | The picture can't be displayed. | The picture can't be displayed. | |
| Do you feel uncertain about what to do about your relative? | The picture can't be displayed. | The picture can't be displayed. | The picture can't be displayed. | The picture can't be displayed. | The picture can't be displayed. | |

| | Never | Rarely | SometimesOfter | Always/nearly always |
|--|---------------------------------|---------------------------------|---------------------------------|--|
| Do you feel you should be doing more for your relative? | The picture can't be displayed. |
| Do you feel you could do a better job in caring for your relative? | The picture can't be displayed. |
| Overall, how burdened do you feel in caring for your relative? | The picture can't be displayed. | The picture can't be displayed. | The pkture can't be alsplayed. | Image: The picture can't be displayed. |

97. Has your relationship with the person with Parkinson's suffered because of their illness? This is in general, taking into consideration all aspects of your relationship. *

| The picture can't be displayed. | Not at all |
|--|-------------------|
| The picture can't be displayed. | Slightly |
| The picture can't be displayed. | Moderately |
| The picture can't be displayed. | Very much |
| The picture can't be displayed. | Extremely |
| The picture can't be displayed. | Not applicable |
| The picture can't be displayed. | Don't know |
| The picture can't be displayed. | Prefer not to say |
| | |

If you would like to provide any details, enter below

98. Do you feel that the impact of Parkinson's on your relationship has changed as the disease has progressed? This is in general, taking into consideration all aspects of your relationship. *



If you would like to provide any details, enter below

99. Please confirm that you are a partner to a person with Parkinson's to ensure you are eligible for the next question which is of a personal nature. *

| × | The picture can't be displayed. |
|---|--|
| | The picture can't be displayed. |
| | The picture can't be displayed. |

Yes, I am a partner of a person with Parkinson's disease

No, I am not a partner of a person with Parkinson's disease



displayed. I do not wish to answer questions of a personal nature.

100. Has your sexual relationship with the person with Parkinson's suffered because of their illness? *



Not applicable

If you would like to provide any details, enter below

Appendix 2. Patient advocacy groups

| Country | Patient advocacy group |
|---------|--|
| France | Fédération Française des Groupements de Parkinsoniens (FFGP) |
| France | CEPAC |
| Italy | European Parkinson Therapy Centre |

| Italy | Accademia LIMPE-DISMOV |
|----------|---|
| Spain | Federación Española de Parkinson |
| Spain | Hospital Clínico Universitario Santiago de Compostela |
| Spain | Jefe de Unidad de Enfermedades Neurodegenerativas en Hospital Ramón y Cajal. Madrid |
| Spain | L'Associació Catalana per al Parkinson (ACAP) |
| Spain | Párkinson Galicia-Coruña |
| Spain | Asociación de Parkinson de Ávila |
| Spain | la Asociación Parkinson Madrid |
| Spain | Párkinson Ourense |
| Spain | La Asociación de Parkinson de Villarrobledo |
| Spain | Department of Neurology, Complejo Hospitalario de Navarra, Pamplona, Spain |
| Portugal | Associação Portuguesa de Doentes de Parkinson |
| Portugal | Associação Portuguesa de Doentes de Parkinson (APDPk) |
| Germany | JuPA |
| Germany | PARKINSonLINE e.V. |
| Germany | Parkinson Unna |
| Germany | Centrum für Neuropsychologische Diagnostik und Intervention (CeNDI) |
| Germany | HAAG: KLINIKEN KREIS MÜHLDORF A. INN |
| UK | The Cure Parkinson's Trust |
| UK | Parkinson's UK |