

Weekend specialist intensity and admission mortality in acute hospital trusts in England: a cross-sectional study



Cassie Aldridge*, Julian Bion*, Amunpreet Boyal, Yen-Fu Chen, Mike Clancy, Tim Evans, Alan Girling, Joanne Lord, Russell Mannion, Peter Rees, Chris Roseveare, Gavin Rudge, Jianxia Sun, Carolyn Tarrant, Mark Temple, Sam Watson, Richard Lilford, and the HiSLAC Collaborative†

Summary

Published Online May 10, 2016 http://dx.doi.org/10.1016/ 50140-6736(16)30442-1

Lancet 2016; 388: 178-86

See Comment page 108 *Joint first authors

†Members listed at the end of

the paper and in the appendix University of Birmingham.

Birmingham, UK (C Aldridge PhD, Prof J Bion MD, A Girling MA, Prof R Mannion PhD, G Rudge MSc): University **Hospitals Birmingham NHS** Foundation Trust. Birmingham, UK (A Boyal MSc, | Sun MSc); University of Warwick, Coventry, UK (Y-F Chen PhD, S Watson PhD, Prof R Lilford DSc); University **Hospitals Southampton NHS** Foundation Trust, Southampton, UK (M Clancy MSc); Royal **Brompton & Harefield NHS** Foundation Trust, London, UK (ProfT Evans FMedSci): University of Southampton, Southampton, UK (J Lord PhD); Academy of Medical Royal Colleges Patient Liaison Group, London, UK (P Rees MA);

NHS Foundation Trust. Southampton, UK (C Roseveare BM): University of Leicester, Leicester, UK (CTarrant PhD); and Heart of England NHS Foundation Trust, Birmingham, UK (M Temple MD)

Southern Health

Correspondence to: Prof Julian Bion, University Department of Anaesthesia and Critical Care, Institute of Clinical Sciences, Office 1, Ground Floor East Heritage Building, Queen Flizabeth Hospital Birmingham B15 2TH, UK j.f.bion@bham.ac.uk

See Online for appendix

Background Increased mortality rates associated with weekend hospital admission (the so-called weekend effect) have been attributed to suboptimum staffing levels of specialist consultants. However, evidence for a causal association is elusive, and the magnitude of the weekend specialist deficit remains unquantified. This uncertainty could hamper efforts by national health systems to introduce 7 day health services. We aimed to examine preliminary associations between specialist intensity and weekend admission mortality across the English National Health Service.

Methods Eligible hospital trusts were those in England receiving unselected emergency admissions. On Sunday June 15 and Wednesday June 18, 2014, we undertook a point prevalence survey of hospital specialists (consultants) to obtain data relating to the care of patients admitted as emergencies. We defined specialist intensity at each trust as the selfreported estimated number of specialist hours per ten emergency admissions between 0800 h and 2000 h on Sunday and Wednesday. With use of data for all adult emergency admissions for financial year 2013-14, we compared weekend to weekday admission risk of mortality with the Sunday to Wednesday specialist intensity ratio within each trust. We stratified trusts by size quintile.

Findings 127 of 141 eligible acute hospital trusts agreed to participate; 115 (91%) trusts contributed data to the point prevalence survey. Of 34 350 clinicians surveyed, 15 537 (45%) responded. Substantially fewer specialists were present providing care to emergency admissions on Sunday (1667 [11%]) than on Wednesday (6105 [42%]). Specialists present on Sunday spent 40% more time caring for emergency patients than did those present on Wednesday (mean 5.74 h [SD 3·39] vs 3·97 h [3·31]); however, the median specialist intensity on Sunday was only 48% (IQR 40-58) of that on Wednesday. The Sunday to Wednesday intensity ratio was less than 0.7 in 104 (90%) of the contributing trusts. Mortality risk among patients admitted at weekends was higher than among those admitted on weekdays (adjusted odds ratio 1·10, 95% CI 1·08-1·11; p<0·0001). There was no significant association between Sunday to Wednesday specialist intensity ratios and weekend to weekday mortality ratios (r - 0.042; p=0.654).

Interpretation This cross-sectional analysis did not detect a correlation between weekend staffing of hospital specialists and mortality risk for emergency admissions. Further investigation is needed to evaluate whole-system secular change during the implementation of 7 day services. Policy makers should exercise caution before attributing the weekend effect mainly to differences in specialist staffing.

Funding National Institute for Health Research Health Services and Delivery Research Programme.

Copyright © Aldridge et al. Open Access article distributed under the terms of CC BY.

Introduction

Provision of 7 day health services is a key policy for the UK Government, a strategic objective for the English National Health Service (NHS),² and a topic of potential interest to other health systems trying to maximise efficient use of infrastructure and resources.3 Policy makers have focused particularly on the increased mortality associated with weekend admission (the so-called weekend effect), first described in 2001, by Bell and Redelmeier,4 who suggested that this effect might be attributable to reduced hospital physician staffing at weekends. Since then, the weekend effect has been shown to be ubiquitous in all high-income health systems in which it has been studied;5 the relative risk increase for unselected emergency admissions in England and the USA is estimated to be 16%,6 translating into many thousands of lives lost each year.

Both the UK Secretary of State for Health⁷ and the Department of Health⁸ have explicitly attributed the weekend effect to reduced availability of hospital doctors. particularly consultants, stating that changes to doctors' employment contracts will be needed. In 2013, NHS England published ten standards for 7 day services, relating to emergency admissions at weekends, to be implemented by 2016-17,9 of which six standards specifically require that care should be directed or delivered by consultants or senior decision makers.

Despite professional and public support for improved senior medical staffing of hospitals at weekends,9,10 evidence that this approach will reduce the weekend effect is elusive. Alternative explanations for the weekend effect include selection bias through casemix variation,11,12 restricted access to diagnostic services,13 and (for stroke)

Research in context

Evidence before this study

Increased availability of hospital specialists (consultants) at weekends is central to the provision of 7 day services and has been proposed as the solution to the so-called weekend effect—the increased mortality associated with weekend admission to hospital reported by many health systems worldwide. Policy makers need to identify whether increased presence of specialists at weekends is a cost-effective intervention. The HiSLAC project addresses this need. We searched MEDLINE, CINHAL, Embase, HMIC, EThOS, and the Cochrane Library from Jan 1, 2000, to April 15, 2015, for quantitative and qualitative publications relating to the weekend effect, with no language restrictions. Our search terms were "weekend/weekday" or "out-of-hours", and "hospital admissions". Our search retrieved 5404 publications, of which 959 were considered potentially relevant. No report quantified the difference in specialist staffing between weekends and weekdays and explicitly linked the deficit in specialist staffing to the magnitude of the weekend effect across specialties at national level. Weekends are associated with higher error rates

than weekdays, and with more failure-to-rescue events linked to reduced nursing intensity. The weekend effect might also be attributable to increased severity of illness of patients admitted at weekends.

Added value of this study

To our knowledge, this is the first study in a national health system to quantify specialist involvement in the care of emergency admissions at weekends and weekdays, and to analyse this with weekend and weekday admission mortality rates. We found no correlation across different trusts between the mortality risk for emergency admissions at weekends and the relative levels of specialist involvement on Sundays and Wednesdays.

Implications of all the available evidence

The two-phase HiSLAC project will evaluate the whole-system secular change during the implementation of 7 day services from 2014 to 2018. At this stage, policy makers should be cautious in ascribing the weekend effect to a single component in a complex system.

reduced nurse staffing. ¹⁴ Potential mechanisms by which specialists might mitigate the weekend effect include reduced error and improved diagnostic and therapeutic accuracy. ^{14–17} Although physician intensity has been associated with worse outcomes at the organisational level, ^{18–20} it has not been associated specifically with the weekend effect. ¹⁴ The scarcity of evidence for physician staffing is problematic because the potential costs of implementation of 7 day services (including increased consultant presence at weekends) are estimated at £1·07 billion to £1·43 billion. ²¹

With the High-intensity Specialist Led Acute Care (HiSLAC) project, we aim to test the hypothesis that the weekend effect is attributable to reduced senior staffing, using the natural experiment offered by the roll-out of NHS England's 7 day services in acute hospital trusts in England over 5 years (2014–18), which includes enhanced medical staffing at weekends. The study is done in two phases. The first phase is reported here and examines preliminary associations between intensity and weekend admission mortality across the NHS. Phase 2 will take place over the next 4 years to evaluate secular changes in these variables.

Methods

Study design and procedures

Eligible participant trusts were those in England receiving unselected emergency admissions. Each trust was invited to appoint a HiSLAC local project lead. Endorsement for the project was obtained from NHS England, the Academy of Medical Royal Colleges and patient representatives, and the NHS Confederation. The National Research Ethics Committee approved this

phase of the project as service evaluation of an existing form of health-care delivery without collecting patientidentifiable data

We convened a moderated workshop of delegates with expertise in hospital medicine, human resources, and health services research, with follow-up by email. We defined specialists as consultants or associate specialists with a certificate of completion of specialist training or equivalent. Two instruments were developed and piloted before implementation: a point prevalence survey designed to acquire information as close to the bedside as possible, and a directorate-level managerial questionnaire (appendix).

The link to the web-enabled point prevalence survey was distributed by email to all specialists in participating trusts by local project leads by use of trust-generated distribution lists. The survey sought non-attributable data relating to the care of emergency admissions on 2 days in June, 2014: Sunday 15th and Wednesday 18th. Sunday and Wednesday were selected because they are associated with the highest and lowest admission mortality risks, respectively,6 and specialist intensity is likely to be at its lowest on Sunday. June was chosen because it contains no public holidays in England and is unaffected by winter pressures. Respondents were asked to confirm specialist status, their specialty and location in the hospital, and to estimate the number of hours they had spent between 0800 h and 2000 h on each of these days specifically caring for patients who had been admitted as emergencies. Local project leads were emailed four reminders in the month following these dates.

The managerial directorate-level questionnaire focused on four acute specialties central to the emergency For the **HiSLAC project** see www.hislac.org

non-operative patient pathway: the emergency department (including the clinical decision unit), acute medical unit, intensive care unit, and acute medical wards receiving acute medical emergencies. The questionnaire was distributed 4 months after the point prevalence survey by local project leads to the clinical directors of these services. The aims of the questionnaire were to cross-validate information about specialty intensity with the point prevalence survey, and to gain additional information about specialist practice in relation to 7 day services.

Statistical analysis

Specialist intensity at each trust is defined as the self-reported estimated number of specialist hours per ten emergency admissions between 0800 h and 2000 h on Sunday and Wednesday. The emergency admission rate was obtained from the Hospital Episode Statistics dataset and calculated as the mean for that day (Sunday or Wednesday, 24 h) throughout the financial year 2013–14. The imperfect correspondence between time windows for numerator and denominator takes into account the fact that specialists would have been attending emergency patients who had been admitted throughout the entire 24 h, not just those admitted during the day, and the absence of a time stamp in Hospital Episode Statistics

data. Because not all specialists responded to the questionnaire, and in view of variable response rates between trusts, estimates of total specialist hours from the point prevalence survey were scaled up with the reciprocals of the survey response rates in each trust.

Directorate-level questionnaire data for the four acute specialties were correlated with the corresponding trust data from the point prevalence survey to test data validity. We used the Sunday to Wednesday intensity ratio to quantify the relative levels of specialist engagement on those days. Scaling for response rates had no effect on Sunday to Wednesday ratios. To account for trust size, we stratified trusts by quintiles, with bed numbers acquired from the mean average of NHS England's (KH03) quarterly submissions for 2014,²² or with data from the most recent Care Quality Commission inspection.²³

We obtained data for emergency hospital admissions for financial year 2013–14, from the Health and Social Care Information Centre. We analysed in-hospital mortality using a logistic regression model at the individual patient level for adult patients undergoing emergency admission, excluding patients younger than 16 years and primary maternity admissions. We included interaction terms for trust, day of admission (Monday to Sunday), sex, age (using a restricted cubic spline with 5 knots), the income

	240-470 beds	479-627 beds	636-783 beds	787-984 beds	986-2037 beds	All trusts
Emergency admissions						
Number of trusts	23	23	23	23	23	115
Sunday admissions, 2013-14*	43 (38-54)	63 (57-74)	84 (72-97)	94 (80-111)	132 (119,161)	80 (57–106)
Wednesday admissions, 2013–14*	54 (45-64)	81 (67-91)	100 (91,112)	110 (99,132)	162 (144–196)	95 (69-128)
PPS responses						
Clinicians surveyed	3168	4210	5807	8572	12 593	34 350
Responders	1480 (47%)	2013 (48%)	2465 (42%)	3857 (45%)	5722 (45%)	15 537 (45%)
Specialist responders	1362 (92%)	1873 (93%)	2304 (93%)	3598 (93%)	5395 (94%)	14532 (94%)
Exclusions†	118 (8%)	140 (7%)	161 (7%)	259 (7%)	327 (6%)	1005 (6%)
Specialists attending to emergency	admissions on Sun	day June 15, 2014				
Number (% of specialist responders)	157/1362 (12%)	220/1873 (12%)	273/2304 (12%)	430/3598 (12%)	587/5395 (11%)	1667/14 532 (11%)
Hours per specialist present	6-22 (3-46)	5.61 (3.22)	6.18 (3.37)	5.73 (3.45)	5.46 (3.38)	5.74 (3.39)
Specialist intensity†	20·33 (14·59–27·02)	15·07 (9·50–26·99)	22·83 (16·02-29·33)	24·74 (19·15-30·16)	21·49 (15·28–30·18)	21·90 (15·07–29·00)
Specialists attending to emergency	admissions on Wed	lnesday June 18, 201	14			
Number (% of specialist responders)	593/1362 (44%)	855/1873 (46%)	961/2304 (42%)	1549/3598 (43%)	2147/5395 (40%)	6105/14 532 (42%)
Hours per specialist present	4.36 (3.47)	4.00 (3.27)	4.04 (3.22)	3.66 (3.18)	4.06 (3.38)	3.97 (3.31)
Specialist intensity‡	43·85 (34·12-52·46)	37·46 (26·25–56·52)	39·82 (32·04-49·77)	43·75 (34·81–56·95)	46·71 (38·57-71·70)	42·73 (33·37-55·36)
Sunday to Wednesday intensity ratio	0·44 (0·35–0·58)	0·43 (0·40-0·53)	0·55 (0·47-0·67)	0·49 (0·46-0·63)	0·46 (0·36-0·53)	0·48 (0·40-0·58)
Weekend mortality odds ratio	1·09 (1·00–1·25)	1·10 (1·03-1·14)	1·11 (1·05–1·19)	1·11 (1·01–1·20)	1·10 (1·05-1·13)	1·10 (1·03–1·17)

Data are median (IQR), n (%), n/N (%), or mean (SD) unless otherwise specified. PPS=point prevalence survey. *For each trust, emergency admissions are the mean number of Sunday or Wednesday emergency admissions over 2013–14. The median (IQR) refers to variation in these averages across different trusts. †Includes respondents without certificates of completion of specialist training, and two incomplete responses. ‡Total specialist hours per ten emergency admissions, corrected for response rate.

Table 1: Specialist intensity and weekend mortality, by trust size quintile

For more on **Hospital Episode Statistics** see http://www.hscic. gov.uk/hes

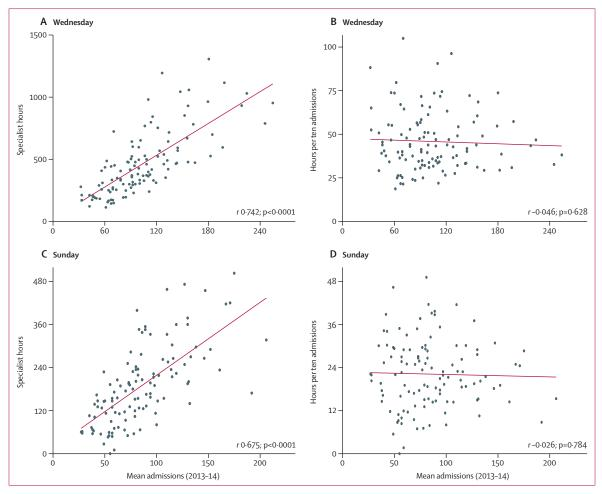


Figure 1: Specialist hours, specialist intensity, and emergency admissions
The figure shows the estimated total hours for specialists attending emergency admissions on Wednesday, June 18, 2014 (A), and Sunday, June 15, 2014 (C), against the mean number of emergency admissions for Wednesdays or Sundays in 2013-14, for the 115 trusts responding to the point prevalence survey; and the specialist intensity measure (hours per ten emergency admissions) against the mean number of admissions for Wednesdays or Sundays (B, D). Pearson correlations (r) and p values are shown.

deprivation component of the Index of Multiple Deprivation 2010, diagnostic category (as represented by the Clinical Classification Software code, and a categorised index of comorbidity. The comorbidity term includes the three categories of the Charlson score used by the English NHS Summary Hospital-Level Mortality Indicator.²⁴ This approach is similar to that of Freemantle and colleagues.⁶ We used this model to obtain adjusted estimates of system-wide admission-day and weekend effects. A system-wide estimate of the weekend effect was calculated as the difference (on a log odds scale) between the average of the Saturday and Sunday coefficients and the average of the five weekday coefficients.

To investigate the effect of weekend admission in each trust, the model was refitted with additional trust×weekend terms to indicate admission by each trust on a Saturday or Sunday. The coefficients of these terms were added to the system-wide weekend effect estimate in the refitted model to obtain trust-level weekend effects. These effects are reported as trust-specific odds ratios (ORs). We investigated

the association between the trust-specific weekend ORs and the specialist intensity ratios using correlation methods. The focus on ratios within trusts, rather than absolute levels of weekend mortality and specialist intensity, minimises the effect of unmeasured differences in casemix and other potential trust-level confounders.

Data extraction was done with Microsoft SQL server 2008. We fitted models with Stata (version 14.1).

Role of the funding source

The funders of the study had no role in the study design, data collection, data analysis, data interpretation, or writing of the report. The corresponding author had full access to all the data in the study and had final responsibility for the decision to submit for publication.

Results

Of 141 eligible acute hospital trusts, 127 trusts agreed to participate and appointed a local project lead. The appendix shows the geographical distribution of

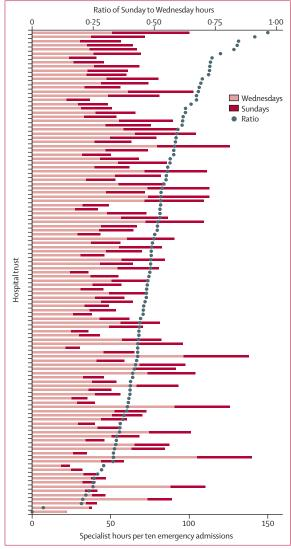


Figure 2: Specialist intensity by trust
For each trust, the bars represent specialist hours per ten emergency admissions from the point prevalence survey for Wednesday, June 18, 2014, and Sunday, June 15, 2014. Trusts are shown in decreasing order of the plotted intensity ratios, defined as the relative sizes of the bars.

participating trusts. 96 (76%) trusts had one site with an emergency department, 26 (20%) trusts had two sites, and five (4%) trusts had three sites. 115 (91%) of the 127 participating trusts contributed data to the point prevalence survey. Of 34350 clinicians surveyed, 15537 (45%) responded (table 1), with response rates ranging from 45 (16%) of 276 responders to 309 (79%) of 393 responders, and exceeding 40% in two-thirds of trusts. 1003 (6%) responders did not hold a specialist accreditation and two (<1%) had incomplete responses and were excluded from further analysis (table 1).

Substantially fewer specialists were present and providing care to emergency admissions on Sunday than on Wednesday (table 1). This difference was partly offset

	Odds ratio (95% CI)	p value			
Monday	1.02 (1.01–1.04)	0.013			
Tuesday	1.00 (0.98-1.02)	0.852			
Wednesday (reference)	1				
Thursday	1.02 (1.00–1.04)	0.032			
Friday	1.01 (0.99-1.03)	0.279			
Saturday	1.09 (1.07-1.12)	<0.0001			
Sunday	1.13 (1.10-1.15)	<0.0001			
Weekend effect*	1.10 (1.08–1.11)	<0.0001			
*Obtained from the admission day odds ratios, as described in the text.					
Table 2: Relative odds of in-hospital death by day of admission, adjusted for casemix					

by the greater average time (40%) spent in the care of acutely admitted patients per specialist present on Sunday than on Wednesday (table 1). These patterns were consistent across the quintiles of trust size (table 1).

For both Sunday and Wednesday, a clear association was evident between the sum of specialist hours delivered by each trust and the numbers of emergency admissions on that day averaged across the year: larger hospitals had more specialists and more admissions (figure 1). There was substantial variation between trusts in the estimated number of hours delivered for the same mean admission rate (figure 1). However, the association with emergency admissions disappeared when specialist hours were expressed per ten emergency admissions (figure 1), with wide variation particularly among the medium to smaller trusts in terms of specialist intensity at any given emergency admission volume.

Factors other than emergency workload might affect the amount of specialist time delivered to emergency admissions in any given trust. To adjust for workload, specialist intensity estimates are expressed in relation to the number of emergency admissions in table 1 and figure 2. The median Sunday to Wednesday intensity ratio was 0.48 across all trusts, with similar results within each quintile of trust size (table 1). No trust had a ratio that was greater than 1, and in 104 (90%) of the 115 contributing trusts the ratio was less than 0.7 (figure 2).

These results are necessarily reliant on the 45% of specialists who responded to the survey. To investigate the possibility that specialists who were present on the survey days were more likely to respond than those who were not, we examined the correlations between the trust response rates and the proportions of specialists present on Wednesday (r –0·023; p=0·810) and on Sunday ($-0\cdot184$; p=0·049). These correlations were fairly small, suggesting that any responder bias present most likely occurs in a similar manner across all trusts, although its presence cannot be completely discounted.

For the directorate-level questionnaire, 40 (31%) of the 127 participant trusts provided complete responses for all four clinical service areas involved in the care of

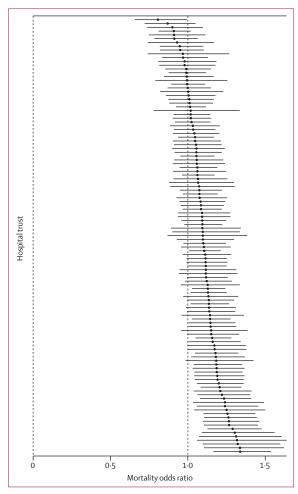


Figure 3: Trust-specific weekend mortality

Mortality odds ratios (in increasing order) for weekend to weekday admissions for the 115 trusts contributing to the point prevalence survey. Bars show 95% Cls from logistic regression analysis.

non-operative emergency admissions (emergency department [plus clinical decision unit], acute medical unit, intensive care unit, and acute medical wards receiving acute medical emergencies); 41 (32%) trusts supplied partial datasets, and 46 (36%) trusts did not respond. Clinical directors were asked to estimate the number of specialist hours of direct clinical care scheduled on a typical Sunday and Wednesday in that clinical area. Among responding trusts, moderate agreement was shown between directorate-level questionnaire estimates of specialist hours per ten emergency admissions for both Wednesday and Sunday, and the point prevalence survey data for the same locations ($r \ 0.406$, p=0.0002 for Wednesday; 0.480, p<0.0001 for Sunday).

Clinical directors were asked how frequently specialists reviewed patients. Daily review of all patients was stated by respondents to be the norm on Sundays for 35 (50%) of 70 acute medical units, 70 (100%) of 70 intensive care units, and 15 (27%) of 55 acute wards; the corresponding values

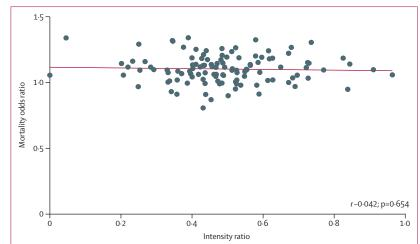


Figure 4: Weekend mortality effects and specialist intensity ratios

Mortality odds ratios for weekend to weekday admissions, and specialist intensity ratios for the 115 trusts contributing to the point prevalence survey. Pearson correlations (r) and p values are shown.

for Wednesdays were 59 (86%) of 69 units, ten (100%) of 70 units, and 32 (58%) of 55 wards, respectively. Consultant vacancies resulting in gaps in cover were reported by 33 (52%) of 63 responding emergency departments, 50 (71%) of 70 acute medical units, 21 (30%) of 70 intensive care units, and 36 (65%) of 55 acute wards.

With 2013–14 Hospital Episodes Statistics data, we fitted the logistic model to in-hospital mortality data from the 141 eligible trusts in England. Results by day of the week are presented in table 2. The estimated weekend effect suggests a 10% increase in mortality for weekend admissions (table 2). This finding is lower than the 11–16% quoted by Freemantle and colleagues, ¹² who included elective admissions in their analysis and used 30 day mortality following admission.

We estimated trust-specific weekend ORs for the 115 trusts contributing to the point prevalence survey. These ratios ranged from 0.81 to 1.34, with 96 (83%) trusts having ORs greater than 1, indicating an estimated excess mortality among weekend admissions (figure 3). There is no systematic association between the weekend mortality effect and trust size (table 1).

The correlation between the weekend mortality OR and the Sunday to Wednesday specialist intensity ratio does not show a clear association (figure 4).

Discussion

To our knowledge, this is the first report of differences between weekend and weekday medical specialist staffing in a health-care system. Our findings show that emergency admissions to English hospitals on a Sunday collectively receive on average less than half the input (hours per ten emergency admissions) from specialists (consultants) of patients admitted on a Wednesday. In terms of numbers of specialists present and attending to patients who had been admitted as emergencies, no hospital achieved even 50% of Wednesday's staffing on a

Sunday. Moreover, there was considerable variation between hospitals in specialist input on either a Sunday or a Wednesday, which was not a function of hospital size. The information from the point prevalence survey is supported by that from the directorate-level questionnaire focused on acute specialties: variation in daily ward rounds and gaps in consultant rotas are a source of concern for implementation of 7 day services.

With Wednesday as the reference point, we recorded a 13% excess mortality associated with Sunday admission in the 2013–14 Hospital Episodes Statistics dataset, and 9% on Saturday. However, there was no association between the Sunday to Wednesday specialist intensity ratio and the weekend to weekday mortality ratio. The absence of an association in this preliminary cross-sectional study does not mean that we can discard the hypothesis that the weekend effect is attributable to insufficient presence of specialists, but it does require confirmation from the HiSLAC longitudinal study (phase 2) of concurrent secular changes in intensity and mortality. Caution must be exercised in attributing the weekend effect to a single component in a complex system.⁵

Limitations of our study reflect the methodological challenges of doing health policy research in real time. To improve response rates by replacing surveys with time and motion studies of specialist involvement in the care of acutely ill patients would be prohibitively expensive and carry the risk of the Hawthorne effect, whereas repeated point prevalence surveys would generate respondent fatigue. Hospital Episodes Statistics data do not allow complete casemix adjustment. These limitations have several implications for our results.

Various factors might affect the intensity–mortality association. First, the novel HiSLAC metric of specialist hours per ten emergency admissions might have been degraded by local biases and sampling fluctuations. However, there is little evidence of systematic responserate bias, and a demonstrable correlation at trust level between the HiSLAC metric and the estimates of intensity offered by individual clinical directors in the directorate-level questionnaire.

Second, several factors suggest that the weekend effect could be attributable to unmeasured casemix differences rather than intensity and quality of care. Notably, although weekend admission is associated with a higher adjusted mortality, the death rate in hospital at the weekend is actually lower than on weekdays.6 A single-centre 7 year retrospective analysis incorporating acute physiology has shown that patients admitted at weekends are more severely ill than those admitted on weekdays, explaining most of the surplus mortality.11 The weekend effect is also detectable in patients undergoing elective weekend admission^{25,26} and those undergoing elective weekend surgery;25,27 elective patients admitted at weekends are likely to differ from routine weekday admissions-eg, those needing more intensive preoperative assessment before surgery scheduled on a Monday.

Third, the impact of specialist care might be modified by variation in other staff levels and support services in hospital (junior doctors, diagnostics, pharmacy, allied health professionals, clerical or administrative services), or in community and social care. The need for a system-wide approach is supported by evidence that hospital-care processes are unreliable at weekends; that more (or more skilled) nurses are associated with better outcomes; and that in surgical settings, failure to rescue (ie, the inability of the system to respond promptly to patient deterioration) not only explains the difference in outcomes between high and low volume centres, but also the difference in outcomes from patient safety incidents for patients admitted at weekends compared with weekdays.

Fourth, in view of the paucity of specialist input at weekends across the NHS, there might simply be insufficient variation (inadequate involvement) to detect an effect on patient outcomes in a cross-sectional study. For example, in a hospital endoscopy centre providing 24 h specialist-led care, admission to hospital at a weekend might be associated with more timely treatment than weekdays, not less. ³⁵ Thus, it might only be possible to detect a beneficial effect from increased specialist intensity at weekends when a sufficient number of hospitals achieve parity of staffing throughout the 7 days, and do this with sufficient staff levels across all days of the week. This notion forms the basis for the second phase of the HiSLAC project, which will examine secular trends in specialist intensity and the weekend effect.

In conclusion, there is a substantial difference between weekend and weekday specialist involvement in the care of patients admitted as emergencies to acute hospitals in England. We are unable to demonstrate an association between specialist staffing and mortality, but would not necessarily expect to do so in the first year of a 5 year longitudinal study. However, this finding suggests the need for caution in attributing the weekend effect mainly to a lack of consultants at weekends. The frequency of reported vacancies in consultant rotas for the acute specialties and the scarcity of acute specialty consultantled ward rounds at weekends should be addressed in the context of implementation of 7 day services.

HiSLAC Collaborative

Project Management Committee: Julian Bion (Chief Investigator),
Cassie Aldridge, Peter Rees, Chris Roseveare, Tim Evans, Mark Temple,
Mike Clancy, Richard Lilford, Joanne Lord, Sam Watson, Alan Girling,
Gavin Rudge, Jianxia Sun, Amunpreet Boyal, Russell Mannion,
Carolyn Tarrant, Liz Sutton, Janet Willars, Sarah Chew, David Kocman,
Elisa Liberati, Emma Angell, Yen-Fu Chen, Louise Rowan,
Felicity Evison, Simon Baldwin, Stephen Perks.

Oversight and Governance Committee: Michael Rawlins (Chair),
Jennifer Dixon (health foundation), Peter Lees (faculty medical
leadership and management), Paddy Storrie (patient representative),
Alastair Henderson (Academy of Medical Royal Colleges), Matt Sutton
(health economics), Naomi Fulop (health-care organisation and
management).

Scientific Advisory Board: Mary Dixon-Woods, Derek Bell, Andrew Goddard, Mike Grocott, Kathy Rowan, Julie Moore, Deborah Williams, Simon Bennett, Keith Willett, Mike Durkin, Jerry Nolan, David Schofield, Kay Schofield, Tim Doran, Carl Macrae.

Local Project Leads: John Hollingsworth and Linda Matthew (Aintree University Hospital NHS Foundation Trust). Cornelle Parker (Airedale NHS Foundation Trust). Pasha Nisar (Ashford and St Peter's Hospitals NHS Foundation Trust). Magda Smith and Stephen Burgess (Barking, Havering and Redbridge University Hospitals NHS Trust). Marcus Pittman (Basildon and Thurrock University Hospitals NHS Foundation Trust). Shwe Zin Chit Pan (Bedford Hospital NHS Trust). Mark O'Donnell (Blackpool Teaching Hospitals NHS Trust). Natalie Walker and Leonidas Zachariades (Bolton NHS Foundation Trust). Wendy Munro (Brighton and Sussex University Hospitals NHS Trust). Andrew Huang (Buckinghamshire Healthcare NHS Trust). Andrew Willis (Burton Hospitals NHS Foundation Trust). Rehan Naseer (Calderdale and Huddersfield NHS Foundation Trust). Chris Adcock (Cambridge University Hospitals NHS Foundation Trust). Bronwyn Kerr (Central Manchester University Hospitals NHS Foundation Trust). Allan Harkness (Colchester Hospital University NHS Foundation Trust). Frank Joseph (Countess Of Chester Hospital NHS Foundation Trust). Martyn Farrer (City Hospitals Sunderland NHS Foundation Trust). Michael Jones (County Durham and Darlington NHS Foundation Trust). Nnenna Osuji (Croydon Health Services NHS Trust). Aref Rastegar and Lanitha Srikugan (Dartford and Gravesham NHS Trust). Richard Donnelly (Derby Hospitals NHS Foundation Trust). Timothy Noble (Doncaster and Bassetlaw Hospitals NHS Foundation Trust). Richard Jee (Dorset County Hospital NHS Foundation Trust). Kevin Baynes (Ealing Hospital NHS Trust). Neil Harris and Jane McCue (East and North Hertfordshire NHS Trust). Sanjeev Srivastava (East Cheshire NHS Trust). Paul Stevens (East Kent Hospitals University NHS Foundation Trust). Charles Thomson (East Lancashire Hospitals NHS Trust). James Wilkinson and Harry Walmsley (East Sussex Healthcare NHS Trust). Guan Lim (Epsom and St Helier University Hospitals NHS Trust). Christopher Scott (Gateshead Health NHS Foundation Trust). Gordon Wood (George Eliot Hospital NHS Trust). Debesh Mukherjee (Great Western Hospitals NHS Foundation Trust). Richard Leach and David M Wood (Guy's and St Thomas' NHS Foundation Trust and King's Health Partners). Ben Cresswell (Hampshire Hospitals NHS Foundation Trust). Peter Hammond (Harrogate and District NHS Foundation Trust). Rifat Rashid and Matthew Cooke (Heart Of England NHS Foundation Trust). Tiina Tamm (Heatherwood and Wexham Park Hospitals NHS Foundation Trust). Anitha Mathews (Hinchingbrooke Health Care NHS Trust). Emma Rowland (Homerton University Hospital NHS Foundation Trust). William Oldfield (Imperial College Healthcare NHS Trust). Victor Lawrence (Isle Of Wight NHS Trust). Raja Reddy (Kettering General Hospital NHS Foundation Trust). William Bernal (King's College Hospital NHS Foundation Trust). Jane Wilson (Kingston Hospital NHS Trust). Graham Johnson (Leeds Teaching Hospitals NHS Trust). David Sulch (Lewisham and Greenwich NHS Trust). Peter Albert (Luton and Dunstable Hospital NHS Foundation Trust). Vinav Bhatia and Clive Lawson (Maidstone and Tunbridge Wells NHS Trust). Graeme Sanders (Medway NHS Foundation Trust). Shirley Hammersley (Mid Cheshire Hospitals NHS Foundation Trust). Jayachandran Radhakrishnan, Aung Lwin, and Kevin Kiff (Mid Essex Hospital Services NHS Trust). Chipo Ndlovu (Mid Staffordshire NHS Foundation Trust). Ian Carr and Sathish Bhasker (Mid Yorkshire Hospitals NHS Trust). Ijaz Mehdi (Milton Keynes Hospital NHS Foundation Trust). Neil Burgess (Norfolk and Norwich University Hospitals NHS Foundation Trust). Kiaran Flanagan (North Bristol NHS Trust). Denis Burke (North Cumbria University Hospitals NHS Trust). Nick Roper (North Tees and Hartlepool NHS Foundation Trust). Amanda Bisset (Northampton General Hospital NHS Trust). Roope Manhas (Northern Devon Healthcare NHS Trust). David Evans (Northumbria Healthcare NHS Foundation Trust). Keith Girling (Nottingham University Hospitals NHS Trust). James Price (Oxford University Hospitals NHS Trust). Nick Tierney (Pennine Acute Hospitals NHS Trust). Callum Gardner (Peterborough and Stamford Hospitals NHS Foundation Trust). Sam Waddy and Emma Rayment (Plymouth Hospitals NHS Trust). Phil Young (Portsmouth Hospitals NHS Trust). William Orr (Royal Berkshire NHS Foundation Trust). David Friedericksen (Royal Cornwall Hospitals NHS Trust). James Hobbs and Martin Cooper (Royal Devon and Exeter NHS Foundation Trust). Rupert Negus (Royal Free London NHS Foundation Trust). Kathryn Clark (Royal Liverpool and Broadgreen University

Hospitals NHS Trust). Michelle Gallagher (Royal Surrey County Hospital NHS Foundation Trust). Richard Warner (Salford Royal NHS Foundation Trust). Stuart Henderson (Salisbury NHS Foundation Trust). Matthew Lewis (Sandwell and West Birmingham Hospitals NHS Trust). Andrew Gibson (Sheffield Teaching Hospitals NHS Foundation Trust). Joanna Richardson (Sherwood Forest Hospitals NHS Foundation Trust). Richard Heinink (Shrewsbury and Telford Hospital NHS Trust). David Sinclair (South Devon Healthcare NHS Foundation Trust). Sath Nag (South Tees Hospitals NHS Foundation Trust). Jyothi Nippani (South Warwickshire NHS Foundation Trust). John Kinnear (Southend University Hospital NHS Foundation Trust). Graham Butcher (Southport and Ormskirk Hospital NHS Trust). Jane Evans (St George's Healthcare NHS Trust). Peter Williams (St Helens and Knowsley Hospitals NHS Trust). James Catania, Sengottiyan Chandrasekaran, and Richard Ellis (Stockport NHS Foundation Trust). Martin Pattrick (Tameside Hospital NHS Foundation Trust). Matthew Hayman (Taunton and Somerset NHS Foundation Trust). Hassan Paraiso (The Dudley Group NHS Foundation Trust). Mark Edwards (The Hillingdon Hospitals NHS Foundation Trust). Yvonne Barlow (The Princess Alexandra Hospital NHS Trust). Mark Blunt (The Queen Elizabeth Hospital, King's Lynn NHS Foundation Trust). David Harling (The Rotherham NHS Foundation Trust). Earl Williams (The Royal Bournemouth and Christchurch Hospitals NHS Foundation Trust). Lee Dowson (The Royal Wolverhampton NHS Trust). Clarissa Murdoch (The Whittington Hospital NHS Trust). Sanjiv Jain (United Lincolnshire Hospitals NHS Trust). Nicoletta Gaston (University College London Hospitals NHS Foundation Trust). Michael Berry (University Hospitals Birmingham NHS Foundation Trust). Nick Coleman (University Hospital Of North Midlands NHS Trust). Tim Cooksley (University Hospital Of South Manchester NHS Foundation Trust). Mike Clancy and Chris Roseveare (University Hospital Southampton NHS Foundation Trust). Rebecca Thorpe and Emma Redfern (University Hospitals Bristol NHS Foundation Trust). Mike Iredale (University Hospitals Coventry and Warwickshire NHS Trust). Mark Ardron (University Hospitals Of Leicester NHS Trust). Andrew Higham (University Hospitals Of Morecambe Bay NHS Foundation Trust). Michael Van Der Watt (West Hertfordshire Hospitals NHS Trust). Helen Burgess and Emma Rowlandson (West Middlesex University Hospital NHS Trust). Paul Molyneux (West Suffolk NHS Foundation Trust). Robert Haigh (Western Sussex Hospitals NHS Trust). Melanie Maxwell (Wirral University Teaching Hospital NHS Foundation Trust). Steve Graystone (Worcestershire Acute Hospitals NHS Trust). Rupert Ransford (Wye Valley NHS Trust).

Contributors

JB, RL, AG, CA, and AB drafted the protocol. CA, JB, and AB obtained statutory and ethics approval. CA, AB, and hospital trust local project leads contributed to data acquisition. JB, AG, and GR had access to all raw data. CA, AG, GR, and JS did the data preparation, quality control and analyses, and checked the results. JB, CA, AG, GR, and RL drafted the report. All authors contributed to writing the final report and approved the version to be published.

Declaration of interests

JB is the Chair of NICE Acute Medical Emergencies Guideline Development Group, National Clinical Guideline Centre. All other authors declare no competing interests.

Ackowledgments

The HiSLAC study is funded by the National Institute for Health Research (NIHR) Health Services and Delivery Research Programme (HS&DR; reference 12/128/07). The views and opinions expressed herein are those of the authors and do not necessarily reflect those of the HS&DR Programme, the NIHR, National Health Service (NHS) or the Department of Health. RL, GR, and AG are also funded by the NIHR Collaboration for Leadership in Applied Health Research and Care, West Midlands.

References

1 Prime Minister's Press Office. The Queen's speech 2015. May 27, 2015. https://www.gov.uk/government/uploads/system/uploads/attachment_data/file/430149/QS_lobby_pack_FINAL_NEW_2.pdf (accessed May 4, 2016).

- 2 NHS England. Five year forward view. October, 2014. www.england. nhs.uk/wp-content/uploads/2014/10/5yfv-web.pdf (accessed May 4, 2016).
- Morrissey S, Blumenthal D, Osborn R, Curfman GD, Malina D. International Health Care Systems. N Engl J Med 2015; 372: 75–56.
- 4 Bell CM, Redelmeier DA. Mortality among patients admitted to hospitals on weekends as compared with weekdays. N Engl J Med 2001; 345: 663–68.
- 5 Lilford RJ, Chen YF. The ubiquitous weekend effect: moving past proving it exists to clarifying what causes it. BMJ Qual Saf 2015; 24: 480–82.
- 6 Freemantle N, Richardson M, Wood J, et al. Weekend hospitalization and additional risk of death: an analysis of inpatient data. J R Soc Med 2012; 105: 74–84.
- 7 Hansard Online. Oral answers to questions: health. Oct 13, 2015. http://www.publications.parliament.uk/pa/cm201516/cmhansrd/cm151013/debtext/151013-0001.htm (accessed May 4, 2016).
- 8 Department of Health. 7-day NHS services: a factsheet. July, 2015. https://www.gov.uk/government/publications/7-day-nhs-services-a-factsheet (accessed May 4, 2016).
- 9 NHS England. Seven day hospital services. https://www.england. nhs.uk/ourwork/qual-clin-lead/7-day-week/#workstream (accessed May 4, 2016).
- 10 Academy of Medical Royal Colleges. Seven day consultant present care. December, 2012. http://www.aomrc.org.uk/doc_view/9532seven-day-consultant-present-care (accessed May 4, 2016).
- Mikulich O, Callaly E, Bennett K, O'Riordan D, Silke B. The increased mortality associated with a weekend emergency admission is due to increased illness severity and altered case-mix. Acute Med 2011; 10: 182–87.
- 12 Freemantle N, Ray D, McNulty D, et al. Increased mortality associated with weekend hospital admission: a case for expanded seven day services? BMI 2015; 351: h4596.
- Morton B, Nagaraja S, Collins A, Pennington SH, Blakey JD. A retrospective evaluation of critical care blood culture yield–do support services contribute to the "weekend effect"? PLoS One 2015; 10: e0141361.
- 14 Bray BD, Ayis S, Campbell J, et al. Associations between stroke mortality and weekend working by stroke specialist physicians and registered nurses: prospective multicentre cohort study. PLoS Med 2014: 19: 11
- Attenello FJ, Wen T, Cen SY, et al. Incidence of "never events" among weekend admissions versus weekday admissions to US hospitals: national analysis. BMJ 2015; 350: h1460.
- Buckley D, Bulger D. Trends and weekly and seasonal cycles in the rate of errors in the clinical management of hospitalized patients. Chronobiol Int 2012; 29: 947–54.
- McKinney JS, Deng Y, Kasner SE, Kostis JB; Myocardial Infarction Data Acquisition System (MIDAS 15) Study Group. Comprehensive stroke centers overcome the weekend versus weekday gap in stroke treatment and mortality. Stroke 2011; 42: 2403–09.
- 18 Bell D, Lambourne A, Percival F, Laverty AA, Ward DK. Consultant input in acute medical admissions and patient outcomes in hospitals in England: a multivariate analysis. PLoS One 2013. 8: e61476.

- 19 Bray BD, Ayis S, Campbell J, et al. Associations between the organisation of stroke services, process of care, and mortality in England: prospective cohort study. BMJ 2013; 346: f2827.
- 20 Ozdemir BA, Sinha S, Karthikesalingam A, et al. Mortality of emergency general surgical patients and associations with hospital structures and processes. Br J Anaesth 2016; 116: 54–62.
- 21 Meacock R, Doran T, Sutton M. What are the costs and benefits of providing comprehensive seven-day services for emergency hospital admissions? *Health Econ* 2015; 24: 907–12.
- 22 NHS England. Bed availability and occupancy. https://www. england.nhs.uk/statistics/statistical-work-areas/bed-availability-and-occupancy/ (accessed May 4, 2016).
- 23 Care Quality Commission. Inspection reports. 2016. http://www.cqc.org.uk/content/inspection-reports (accessed May 4, 2016).
- 24 Health & Social Care Information Centre. Indicator specification: summary hospital level mortality indicator. Aug 3, 2015. http:// www.hscic.gov.uk/media/16110/Indicator-Specification-Summary-Hospital-level-Mortality-Indicator-methodology-updated/pdf/ SHMI_specification.pdf (accessed May 4, 2016).
- Ruiz M, Bottle A, Aylin PP. The Global Comparators project: international comparison of 30-day in-hospital mortality by day of the week. BMJ Qual Saf 2015; 24: 492–504.
- 26 Mohammed MA, Sidhu KS, Rudge G, Stevens AJ. Weekend admission to hospital has a higher risk of death in the elective setting than in the emergency setting: a retrospective database study of national health service hospitals in England. BMC Health Serv Res 2012; 12: 87.
- 27 Aylin P, Alexandrescu R, Jen MH, Mayer EK, Bottle A. Day of week of procedure and 30 day mortality for elective surgery: retrospective analysis of hospital episode statistics. *BMJ* 2013; 346: f2424.
- 28 Palmer WL, Vincent CA. Dying for the weekend. A retrospective cohort study on the association between day of hospital presentation and the quality and safety of stroke care. Arch Neurol 2012; 69: 1296–302.
- 29 Klass P. Death takes a weekend. *N Engl J Med* 2015; **372**: 402–05.
- 30 Turner M, Barber M, Dodds H, Dennis M, Langhorne P, Macleod MJ; Scottish Stroke Care Audit. Stroke patients admitted within normal working hours are more likely to achieve process standards and to have better outcomes. J Neurol Neurosurg Psychiatry 2015; published online Aug 18. DOI:10.1136/jnnp-2015-311273.
- 31 Aiken LH, Sloane DM, Bruyneel L, et al. RN4CAST consortium. Nurse staffing and education and hospital mortality in nine European countries: a retrospective observational study. *Lancet* 2014; 383: 1824–30.
- 32 Shekelle PG. Nurse-patient ratios as a patient safety strategy: a systematic review. Ann Intern Med 2013; 58: 404–09.
- 33 Ghaferi AA, Birkmeyer JD, Dimick JB. Hospital volume and failure to rescue with high-risk surgery. Med Care 2011; 49: 1076–81.
- 34 Ricciardi R, Nelson J, Francone TD, et al. Do patient safety indicators explain increased weekend mortality? J Surg Res 2016; 200: 164–70.
- 35 Wu TC, Chuah SK, Chang KC, et al. Outcome of holiday and nonholiday admission patients with acute peptic ulcer bleeding: a real-world report from southern Taiwan. *Biomed Res Int* 2014; 2014: 906531.