Ageing & Society, Page 1 of 25. © Cambridge University Press 2018 1 This is an Open Access article, distributed under the terms of the Creative Commons Attribution licence (http://creativecommons.org/licenses/by/4.0/), which permits unrestricted re-use, distribution, and reproduction in any medium, provided the original work is properly cited. doi:10.1017/S0144686X18000351

# APOE $\varepsilon_4$ and the long arm of social inequity: estimated effects of socio-economic status and sex on the timing of dementia onset

CAROLINE HASSELGREN\*<sup>†</sup>, HANS EKBRAND\*, MADELEINE MELLQVIST FÄSSBERG<sup>†</sup>, ANNA ZETTERGREN<sup>†</sup>, HENRIK ZETTERBERG<sup>†</sup><sup>‡</sup><sup>§</sup>, KAJ BLENNOW<sup>†</sup><sup>‡</sup>, INGMAR SKOOG<sup>†</sup> and BJÖRN HALLERÖD<sup>\*</sup><sup>†</sup>

## ABSTRACT

It is well established that carriers of the apolipoprotein E (APOE)  $\varepsilon_4$  allele run a greater risk of developing Alzheimer's disease, the most common form of dementia and a strongly age-related condition known to disproportionally affect women. Low educational attainment also stands out as a prominent risk factor, and it has been suggested that occupational class plays a similar role in disease susceptibility. Not yet fully explored, however, is the question of whether socio-economic status (SES) could moderate the effect of APOE  $\varepsilon_4$ . In the present paper, we address this issue. As substantial inequities in workforce participation and educational opportunities have existed between men and women in previous generations, we further examine whether SES-related moderations of the relationship between dementia and APOE  $\varepsilon_4$  are sex-specific. Our analyses are based on a sample of 580 individuals from the H70 Birth Cohort Study and the Prospective Population Study on Women in Gothenburg, Sweden. Data were analysed using Cox proportional hazards regression, and the results suggest that while high SES postpones dementia onset among male APOE  $\varepsilon_4$  carriers, this is not the case for women. These findings underscore the long-term impact of social inequity on health as well as the importance of considering potential interactions between social and genetic risk factors if we are to understand better the complex aetiology of dementia.

- \* Department of Sociology and Work Science, University of Gothenburg, Sweden.
- <sup>†</sup> Department of Psychiatry and Neurochemistry, Institute of Neuroscience and Physiology, Sahlgrenska Academy, Centre for Ageing and Health – AgeCap, University of Gothenburg, Mölndal, Sweden.
- <sup>‡</sup> Clinical Neurochemistry Laboratory, Sahlgrenska University Hospital, Mölndal, Sweden.
- § Department of Molecular Neuroscience, UCL Institute of Neurology, London, UK.

#### 2 Caroline Hasselgren et al.

*KEY WORDS* – Sweden, dementia,  $APOE \varepsilon_4$ , socio-economic status, sex differences, health inequity, longitudinal, population studies.

## Introduction

The aim of the present paper is to analyse the risk of developing dementia and, more specifically, to explore whether socio-economic status (SES) could moderate the effect of a well-known genetic risk factor: the apolipoprotein E (*APOE*)  $\varepsilon_4$  allele. Special attention is paid to the question of whether such potential modifications do in fact vary between the sexes. Our point of departure is that the risk of developing dementia seems to be unevenly distributed in the population. Individuals with low SES are at greater risk of developing different forms of this disease, and the same applies to individuals carrying the *APOE*  $\varepsilon_4$  allele (Blennow, de Leon and Zetterberg 2006; Scheltens *et al.* 2016). Additionally, in large parts of the world, dementia seems to disproportionally affect women, especially among the oldest old (Winblad *et al.* 2016). However, knowledge of whether, and how, social inequities interact with individual genetic predispositions in the development of dementia is still limited.

## The multi-factorial nature of dementia

Dementia is the umbrella term for a range of disorders characterised by cognitive decline. Alzheimer's disease (AD) accounts for 50–70 per cent of all cases and thus represents the most frequent form (Blennow, de Leon and Zetterberg 2006; Winblad *et al.* 2016). It is followed by vascular dementia (VaD), for which the corresponding figure is approximately 20 per cent (Rizzi, Rosset and Roriz-Cruz 2014). In 2016, Alzheimer's Disease International reported that the number of people suffering from such disorders worldwide is over 47 million, and with increasing longevity this number is expected to triple by 2050. This means that the societal economic burden of dementia, estimated at US \$818 billion globally in 2016, will continue to grow (Prince *et al.* 2016). By extension, this implies that the search for treatments, and not least protective factors, is of the utmost importance.

### Genetic risk in dementia

What is common to all dementia sub-types, except for the rare, familial and autosomal dominant form of AD, is that the causes of disease are heterogeneous (Blennow and Wallin 1992; Cacabelos *et al.* 2012; Livingston *et al.* 

2017; Verghese, Castellano and Holtzman 2011; Whalley, Dick and McNeill 2006). The major genetic risk factor for AD is the APOE  $\varepsilon_4$  allele, which has been reported to increase disease risk by between three and 15 times (Blennow, de Leon and Zetterberg 2006; Scheltens et al. 2016). It has also recently been suggested that APOE  $\varepsilon_4$  could be associated, albeit not as strongly, with other forms of dementia such as vascular dementia and dementia with Lewy bodies (Keogh et al. 2016; Liu et al. 2012; Rohn 2014; Tsuang *et al.* 2013). Even though there seems to be no APOE  $\varepsilon_4$ allelic association with sex, employment grade or education, which implies that the corresponding genetic risk of developing dementia is evenly distributed in the population (Borenstein Graves et al. 2001; Moceri et al. 2000; Zhao et al. 2005), there is still a possibility that the effect of the gene variant is unevenly distributed. In fact, not all people who carry this gene variant develop the disease (Blennow, de Leon and Zetterberg 2006; Rohn 2014; Scheltens et al. 2016; Tsuang et al. 2013; Verghese et al. 2011), which raises questions regarding what factors outside the genome could potentially increase or decrease disease susceptibility. This is particularly pertinent given recent findings suggesting that elimination of some of the most influential modifiable risk factors could reduce dementia incidence by approximately 30-35 per cent (de Bruijn et al. 2015; Livingston et al. 2017).

### Socio-economic differences in dementia

Like most diseases, dementia has a social gradient. In general terms, the notion of there being a social gradient in health is the result of the vast body of research on health inequities conducted during the past decades. Interestingly, much (if not all) of this research seems to point in the same direction, namely towards the fact that poor social and economic conditions have a negative impact on health and that the risk of premature death increases with decreasing SES (Halleröd and Gustafsson 2011; Marmot 2004; Marmot and Brunner 2005; Wilkinson and Marmot 2003). As regards dementia, and AD in particular, low educational attainment is one of the most thoroughly investigated variables (Meng and D'Arcy 2013; Ngandu et al. 2007; Qiu, Xu and Fratiglioni 2010; Wang et al. 2012). In fact, recent figures from the Lancet Commissions suggest that elimination of the risk factor 'no education beyond primary' could prevent as much as 8 per cent of new dementia cases (Livingston et al. 2017). Furthermore, a meta-analysis of several cohort studies reported a pooled estimate of increase in AD risk equal to almost 60 per cent between individuals with the lowest level of educational attainment and those with the highest (Caamaño-Isorna et al. 2006). In relation to the

potentially protective ability of high occupational class, previous analyses are fewer and have shown inconsistent results. While some studies indicate that education and occupational class may separately reduce the risk of dementia (Qiu et al. 2003; Sattler et al. 2012), others imply that the effect of the latter is diminished when education is added to the model (Evans et al. 1997; Karp *et al.* 2004). While the exact cognitive and neuronal mechanisms underlying the associations between SES and dementia have not yet been fully established, it has been suggested that the mental stimulation inherent in, for example, education and other related activities, creates a 'cognitive reserve' by improving resilience and compensatory abilities in the neuronal networks (Stern 2002, 2012). For instance, previous findings suggest that high occupational task complexity could reduce the risk of dementia (Andel et al. 2005; Dekhtyar et al. 2015; Karp et al. 2009; Kröger et al. 2008; Then et al. 2014). In this context, however, we would like to stress that other identified risk factors for dementia-such as poor social network, depression, stress, lack of physical activity, high blood pressure, obesity, alcohol abuse and smoking (Fratiglioni, Paillard-Borg and Winblad 2004; Fratiglioni et al. 2000; Johansson et al. 2010, 2013; Kivipelto et al. 2008) - are also partly related to SES (Marmot 2004). In other words, educational attainment and/or occupational social class are likely to impact on lifestyle behaviours and hence give rise to what could be referred to as an accumulation of (dis)advantage (Dannefer 2003). Previous studies focusing specifically on gene-SES interactions in relation to dementia are scarce and point in somewhat different directions. For example, it has been suggested that while higher education reduces the risk of developing dementia among both APOE  $\varepsilon_4$  carriers and non-carriers, there are no multiplicative interaction effects between APOE  $\varepsilon_4$  allelic status and education (Meng and D'Arcy 2013). In contrast, Wang et al. (2012) proposed that education could reduce by half the risk of dementia among APOE  $\varepsilon_4$  carriers and, hence, that it modifies the effect of the gene variant. In relation to previous studies, and to the inconsistencies outlined above, we argue that more research targeting the possibility of interaction effects between APOE  $\varepsilon_4$  and different socio-economic indicators is needed. Additionally, the question of whether occupational class and education have separate effects on dementia, or could instead be used interchangeably, remains to be fully explored.

### Differences in prevalence between men and women

In large parts of the world, AD and other dementias are more common among women than among men, especially for the oldest old (Alzheimer's Association 2016; Winblad *et al.* 2016). The prevailing view has been that since women generally live longer than men, and age is a major risk factor, differences in dementia prevalence are primarily attributable to differences in life expectancy. Although the research on alternative explanations is still limited, it has been suggested that variation in other biological and social factors could also contribute to these differences (Alzheimer's Association 2016). For instance, the association between APOE  $\varepsilon_4$  and AD is thought to be more pronounced in women (Altmann et al. 2014; Farrer et al. 1997), and some argue that potential gene-sex interactions have been largely overlooked in previous studies (Altmann et al. 2014; Mazure and Swendsen 2016). Moreover, for other risk factors such as low education and/or low occupational attainment, substantial inequities have existed between the sexes in previous generations. In Sweden, for example, the employment rate among men between 40 and 44 years of age was 96.6 per cent in 1970, while the corresponding figure for women in the same age group was 69.5 per cent (Statistics Sweden 1973). Hence, it is plausible that sex differences in the prevalence of dementia are also partly attributable to structures of social inequity (Mazure and Swendsen 2016).

## The different dimensions of SES

In studies concerned with social inequity in health, different measures of SES, such as income, education and occupational class, are often used interchangeably. Given that these measures are highly correlated and 'reflect overlapping resources in terms of social standing' (Torssander and Erikson 2010: 465), this may be considered justified to some degree. However, it has also been argued that these axes, along which social stratification plays out, may at least partly be linked to health via different mechanisms. Hence, and despite the interrelations between various dimensions of SES, different indicators are occasionally needed to grasp the complex pathways through which health inequities arise (Lahelma *et al.* 2004; Torssander and Erikson 2010). On the basis of this discussion, and given that previous research on dementia and SES has produced somewhat varying results, we argue that an elaboration of both the concept of occupational class and the relationship between education and social class is appropriate at this stage.

At any given point, there is a strong causal impact of parents' occupational class, *i.e.* class background, on children's educational choices (Bihagen 2007; Bourdieu 1984; Erikson and Goldthorpe 1992*a*; Erikson and Jonsson 1996; Halleröd and Gustafsson 2011; Nordlander 2015). Hence, educational attainment typically provides information about living conditions during childhood, the capacity to manage education, as well as acquired knowledge and abilities. Once an individual leaves the educational system, educational attainment is also a strong predictor of labour market position and hence of occupational class. Almost 100 years ago, Max Weber concluded that 'a class situation is one in which there is a shared typical probability of procuring goods, gaining a position in life and finding inner satisfactions' (Weber [1922] 1978: 302). Since then, it has repeatedly been shown that occupational class structures the distribution of what Weber called 'life chances' in practically all societies. Again, different processes through which this occurs can be distinguished. For example, occupational class is thought to affect three, partly distinct, aspects of life: economic conditions (which result in systematic differences in consumption), class-specific behavioural differences (often referred to as class culture) and exposure to different working conditions (Bihagen 2000; Bihagen and Halleröd 2000). Based on the brief discussion above, we draw the following conclusions. First, measures of education and occupational class encompass, at least to some degree, all of the social class aspects mentioned above. Consequently, in empirical analyses where SES is used as a control variable, the choice between education, occupational class or any other indicator can be dealt with in a pragmatic manner. Nevertheless, if we wish to understand the social mechanisms (Hedström 2005) that link SES to a specific outcome, in this case dementia, we need to pay attention to the fact that different indicators might relate differently to different SES dimensions. While it may well be that these dimensions are linked in an indefinable interaction pattern, which in praxis means that the corresponding indicators are inseparable, this remains an empirical question. For that reason, we use both education and occupational class as predictors of dementia. Subsequently, education is identified as the main indicator of upbringing conditions, capacity to manage educational requirements and acquired abilities, whereas occupational class is considered to capture the long-term consequences of economic and working conditions as well as class culture.

## Methods

## **Participants**

The study sample is derived from the H70 Birth Cohort Study and the Prospective Population Study on Women (PPSW) in Gothenburg, Sweden, which were merged to become one for the year 2000 examination (baseline in the present study). All participants were sampled from the Swedish population register and systematically selected on the basis of birth dates. Both persons living in private households and persons in residential care were included (Karlsson *et al.* 2009). The present analyses are based on a sample of 580 individuals, 229 men and 351 women, all born in 1930 and living in Sweden on 1 September 2000 (Table 1). Of these, all men and 99 women (28.2%) were recruited to the studies in 2000. The remaining 252 women (71.8%) had previously been part of the PPSW (Karlsson *et al.* 2009). Follow-up examinations were carried out in 2005–06 (N = 443) and in 2009–10 (N = 368). A more detailed description of the baseline sample can be found elsewhere (Karlsson *et al.* 2009, 2010). Informed consent was acquired from all participants or their relatives, and the studies were approved by the regional Ethical Review Board for medical research in Gothenburg (Skoog *et al.* 2015).

## Neuropsychiatric examinations, diagnoses and genotyping

The clinical examination was conducted at an outpatient department or in the participant's home. It included comprehensive social, functional, physical, neuropsychiatric and neuropsychological examinations, as well as an interview with a close informant. The semi-structured neuropsychiatric examinations were performed by trained psychiatric research nurses and comprised ratings of common symptoms and signs of dementia (e.g. assessments of memory, orientation, general knowledge, apraxia, visuospatial function, understanding proverbs, following commands, naming ability and language). A more detailed description of the procedures can be found elsewhere (Guo et al. 2007; Skoog et al. 1993). Semi-structured interviews with a close informant were also performed and included questions regarding changes in behaviour and intellectual function, psychiatric symptoms, activities of daily living and, in cases of dementia, age of onset and disease course (Karlsson et al. 2009; Skoog et al. 2015). Dementia was diagnosed by geriatric psychiatrists according to the Diagnostic and Statistical Manual of Mental Disorders, 3rd edition revised (DSM-III-R; American Psychiatric Association 1987). The diagnoses were based on symptoms rated during the neuropsychiatric examinations as well as on information from the close informant interviews, as previously described in detail (Guo et al. 2007; Skoog et al. 1993). For individuals lost to follow-up, incident dementia cases (until 2012) were diagnosed on the basis of information from medical records, evaluated by geriatric psychiatrists, or from the Swedish Hospital Discharge Register (Guo et al. 2007). Information on age of onset was gathered either from the Swedish Hospital Discharge Register, the neuropsychiatric examinations or the close informant interviews. Blood samples were collected and the SNPs (single nucleotide polymorphisms) rs7412 and rs429358 in APOE (gene map locus 19913.2) were genotyped using the KASPar® PCR SNP genotyping system (LGC

	All	Males	Females		
	Frequency (%)				
Presence of $APOE \varepsilon_4$	157 (28.7)	65 (29.1)	92 (28.4)		
Education:					
Primary	351 (61.4)	130 (57.0)	221 (64.2)		
Lower secondary	119 (20.8)	39(17.1)	80 (23.3)		
Upper secondary/university	102 (17.8)	59 (25.9)	43 (12.5)		
Occupational class:					
Blue collar	236 (44.0)	93 (40.8)	143 (46.4)		
Lower white collar	139 (25.9)	31 (13.6)	108(35.1)		
White collar/self-employed	161 (30.0)	104(45.6)	57 (18.5)		
Sex:					
Male	229 (39.5)				
Female	351 (60.5)				
Diagnosed with dementia at baseline	16 (2.8)	5(2.2)	11 (3.1)		
Diagnosed with dementia 2000–2012	69 (11.9)	27 (11.8)	42 (12.0)		
Mean age of dementia onset (SD)	74.2 (6.1)	74.1(6.5)	74.3 (6.0)		
Mean age at baseline (SD)	70.6 (0.3)	70.5 (0.2)	70.7 (0.4)		

TABLE 1. Characteristics of the study population

Notes: N = 580. SD: standard deviation.

Genomics, Hoddesdon, UK) or by mini-sequencing, as previously described in detail (Blennow *et al.* 2000). Genotype data for these two SNPs were used to define  $\varepsilon_2$ ,  $\varepsilon_3$  and  $\varepsilon_4$  alleles. Since  $\varepsilon_4$  is the only allelic variant clearly associated with an increased risk of AD, the statistical analyses focused on this variant. Information on *APOE*  $\varepsilon_4$  allelic status is available for 547 of the 580 individuals in the present sample (94.3%). Among women, 92 individuals carry the  $\varepsilon_4$  allele (28.4%). For men, the corresponding number is 65 (29.1%) (Table 1).

## Dependent variable - time

We employ Cox proportional hazards regression and the continuous component of the dependent variable measures years-at-risk for dementia starting from age 65. The reason for choosing age 65 as the starting point is twofold. First, dementia chiefly affects people aged 65 years or older and hence it makes theoretical sense to let this be the starting point (Blennow, de Leon and Zetterberg 2006; Livingston *et al.* 2017). Second, by doing so, individuals who had been diagnosed with dementia prior to the baseline examinations, *i.e.* before age 70, could be included in the analysis. The dichotomous component of the dependent variable indicates whether or not an individual had developed dementia during the period up to 2012. For reasons related to availability and sample size, we do not distinguish between dementia sub-types in the subsequent analyses.

## Independent variables

Information on occupation and educational attainment was obtained through interviews at baseline and/or in conjunction with the follow-up examinations. All respondents were asked to specify their main occupation throughout life. Among men, information on lifetime principal occupation is available for 228 individuals (99.6%). With regards to women, the corresponding information is available for 345 (98.3%) individuals. Among these, 37 (10.7%) stated that they had primarily engaged in domestic work during working age, and they were hence excluded from the subsequent analyses (Table 1). The remaining responses were coded in accordance with the Swedish SEI standards for socio-economic classification (Statistics Sweden 1982), which has many commonalities with the Eriksson–Goldthorpe scheme (Goldthorpe 2007) and is often claimed to build on a neo-Weberian approach to class analysis (Breen 2005). Based on the initial classifications, three aggregated socio-economic groups were specified. Blue collar corresponds to manual workers (un-skilled, semiskilled and skilled). Lower white collar corresponds to assistant, nonmanual employees, with or without subordinates, in occupations that require a maximum of three years of post-comprehensive schooling. The final category, white collar and self-employed, includes intermediate/ higher non-manual workers and professionals in occupations that require three to six years of post-comprehensive education, as well as upper-level executives, self-employed and farmers. The education variable is mainly constructed from responses gathered in conjunction with the baseline examination in 2000-01. All respondents were asked to specify the level/ type of their educational attainment, and for those who did not, information was, if available, obtained from the follow-up examinations. Of the 580 individuals examined, information on educational attainment is available for 344 women (98.0%) and 228 men (99.6%). For reasons related to data availability, the present variable is based on a categorical survey question (not on years spent in education) and has three values. Primary corresponds to elementary school/vocational school. Lower secondary refers to girls' school (preparatory, vocational or theoretical education that constituted a continuation of elementary school)/junior secondary school/folk high school. Secondary/university corresponds to high school/university. In the following cases, *i.e.* where response alternatives overlap in the questionnaire, 'high school/grammar school' was coded as secondary/university and 'grammar school/junior secondary school/folk high school' as lower secondary. For both occupational class and educational attainment, substantial differences exist between men and women in the present sample as well. For example, as regards education, 25.9 per cent of the males have

completed a secondary/university education, but only 12 per cent of the females. Likewise, the percentage of men employed in upper white-collar professions is 45.6 per cent in our sample, while the corresponding figure for women is 18.5 per cent (Table 1). Presumably, this reflects the general segregation of the labour market during the period of time when these individuals were active in the workforce (see Statistics Sweden 1973).

## Statistical analyses

In order to analyse the timing of dementia onset, we apply Cox regression, which focuses on 'whether and when an event takes place' (Guo 2010: 3). One advantage of Cox regression compared to ordinary regression techniques is that it accommodates right-censored cases, i.e. individuals who never suffer the event of interest, in this case dementia, but still contribute survival time (Flynn 2012; Guo 2010). The values of the beta-coefficients are estimated through Partial Likelihood Estimation (Allison 2014), and we use the Efron method for handling coterminous events (ties) (Box-Steffensmeier and Jones 2004). For the present analyses, a post-estimation test based on Schoenfeld residuals was conducted for all models in order to assess the proportionality of hazards, that is, 'that the effect of each variable (on the log of the hazard) is the same at all points in time' (Allison 2014: 43). The tests showed no signs of violations. In total, six interaction models, three for men and three for women, were computed: (a) occupational class × APOE  $\varepsilon_4$ , (b) education × APOE  $\varepsilon_4$  and (c) occupational class  $\times$  *APOE*  $\varepsilon_4$ , adjusted for education. Hence, we were able to test both whether the potential effect of APOE ɛ4 differs between individuals in different SES groups and, by extension, whether these effects are in turn dependent on sex. While this is advantageous, including interaction terms makes interpretation somewhat more complicated (StataCorp 2013). First and foremost, multiplicative interaction models differ from linear-additive regression models in the sense that the coefficient of any constitutive term X cannot be interpreted as an unconditional marginal effect. Instead, it only indicates the effect of a one-unit change in X on Y when the conditioning variable is zero (Brambor, Clark and Golder 2006). Second, because it is required that all constitutive terms be added when we estimate a multiplicative interaction model, multicollinearity is likely to occur, which could ultimately inflate the standard errors. As noted above, however, we are seldom interested in the significance/non-significance of the model parameters *per se*, but rather in the effect of X on Y for relevant values of Z. Taken together, the specific features of interaction models described above imply that it is not possible to draw any substantial conclusions based solely on the estimates shown in the traditional results table

(Brambor, Clark and Golder 2006). Thus, in the following sections, we focus on comparing predictions for combinations of empirically meaningful variable values. In order to use the predicted confidence intervals to test hypotheses about differences between groups, we compute confidence intervals corresponding to a confidence level of 0.839. Confidence intervals constructed using this level overlap in 95 per cent of all cases when they are based on samples drawn from the same random variable. When confidence intervals are constructed using a confidence level of 0.95, the confidence intervals of two samples drawn from the same random variables overlap in 0.994 of cases. Rejecting the hypothesis that there is a difference between two measures using such confidence intervals is hence too conservative, and the rate of Type II errors would be 0.994 instead of the desired 0.95. Thus, in order to achieve a Type II error rate of 0.05, one has to use  $\alpha = 0.84$  when constructing the confidence intervals (MacGregor-Fors and Payton 2013; Payton, Greenstone and Schenker 2003).

## Results

The main effects for all independent variables were examined using bivariate Cox regression (Table 2). With regards to APOE  $\varepsilon_4$ , significant associations with dementia onset were observed among both men (hazard ratio (HR) = 2.53) and women (HR = 2.54). The estimate for sex indicates a negative, albeit non-significant, effect (HR = 0.90). For both SES indicators (education and occupational class) the estimates suggest, in general, that high SES lowers the risk of dementia (HR values < 1). Even though these effects were found to be non-significant, possibly due to the relatively high prevalence of low education and/or the small number of dementia cases in the present data-set (Wang et al. 2012), the size of the estimates must also be taken into consideration when interpreting the results (Ziliak and McCloskey 2008). For instance, the effects of lower/upper secondary education (both sexes) are quite sizeable (HR values = 0.72-0.74), which would imply a hazard reduction of nearly 30 per cent compared to the primary education group. More importantly, the absence of significant main effects does not rule out the possibility that the effect of  $APOE \varepsilon_4$  varies across different SES groups, which is the principal focus of the present paper. Consequently, a total of six interaction models (described in detail above) were computed (Table 3). With reference to the discussion on interpreting such models, the point estimates will not be discussed in further detail here. For example, based on Model I, it can only be concluded that APOE  $\varepsilon_4$  has a positive and significant effect when the conditioning variable (occupational class) is equal to zero, *i.e.* among blue-collar workers

	All	Males	Females				
	Hazard ratios (95% confidence intervals)						
$APOE \varepsilon_4$	2.53*** (1.53, 4.20)	2.53* (1.15, 5.54)	2.54** (1.31, 4.93)				
Education (Ref. Primary):							
Lower secondary	0.74 (0.38, 1.44)	1.23 (0.48, 3.17)	0.51 (0.19, 1.32)				
Upper secondary/ university	0.72 (0.35, 1.49)	0.52 (0.17, 1.57)	1.01 (0.39, 2.63)				
Occupational class (Ref. Blue collar):							
Lower white collar	0.76 (0.38, 1.52)	0.61 (0.18, 2.16)	0.97 (0.41, 2.30)				
White collar/self- employed	0.91 (0.49, 1.71)	0.63 (0.28, 1.44)	1.26 (0.47, 3.36)				
Sex (Ref. Male)	0.90 (0.55, 1.48)	-	-				

TABLE 2. Main effects: Cox proportional hazards regression (estimated effects on time to dementia onset)

Note: Ref.: reference category.

Significance levels: \* p<0.05, \*\* p<0.01, \*\*\* p<0.001.

(Brambor, Clark and Golder 2006). Therefore, in the subsequent sections, we focus on comparing graphically illustrated predictions for combinations of different variable values.

Among male, blue-collar workers, there is a clear difference in 'survival' (henceforth referred to as disease onset) between *APOE*  $\varepsilon_4$  carriers and non-carriers (Figure 1, upper row). A similar tendency, albeit not statistically significant, can be observed among lower white-collar workers. The corresponding difference among white-collar/self-employed males is, however, substantively small and far from statistically significant. Regarding the corresponding predictions for women, a different picture emerges (Figure 1, lower row). Among blue-collar workers, there is no significant difference in disease onset between *APOE*  $\varepsilon_4$  carriers and non-carriers. The same applies to women in upper white-collar work. In addition, we observe a significant difference in disease onset between carriers and non-carriers among lower white-collar workers.

Concerning men in different educational groups, the results imply that for male *APOE*  $\varepsilon_4$  carriers with a primary or lower secondary education, dementia occurs earlier than it does among men who do not carry the allele but have the same level of education (Figure 2, upper row). The difference is statistically significant among men with primary education, but not statistically significant among those with lower secondary education. There is no difference between *APOE*  $\varepsilon_4$  carriers and non-carriers among men with secondary/university education. Again, the associations look different and are less coherent among women (Figure 2, lower row). The time to disease onset seems to be shorter among women with the lowest and the

	Model I <sup>1</sup>		Model II <sup>2</sup>		Model III <sup>3</sup>			
	Males	Females	Males	Females	Males	Females		
	Hazard ratios (95% confidence intervals)							
Education:								
Lower secondary			1.24 (0.32, 4.79)	0.19 (0.03, 1.45)				
Upper secondary/ university				0.64 (0.15, 2.81)				
Education $\times$ APOE $\varepsilon_4$ :								
Lower secondary $\hat{\times}$ present			1.09 (0.16, 7.28)	2.02 (0.16, 25.18)				
Upper secondary/uni- versity × present APOE ε4:			0.33 (0.02, 4.42)	2.89 (0.41, 20.37)				
Present	4 20** (1 44 12 8)	1 51 (0 45 5 01)	9 90* (1 90 0 10)	206 (0.04 4 48)	4.59** (1.52, 13.9)	1 56 (0 47 5 10)		
Occupational class:	4.30 (1.44, 12.0)	1.51 (0.45, 5.01)	3.30 (1.20, 9.10)	2.00 (0.94, 4.40)	$4.59$ ( $1.5^{2}$ , $15.9$ )	1.50 (0.47, 5.19)		
Lower white collar	0.44 (0.05, 3.63)	0.22 (0.07, 1.57)			0.30 (0.03, 2.72)	0.47 (0.10, 2.27)		
White collar/self- employed	0.97 (0.31, 3.01)				0.93 (0.25, 3.48)			
Occupational class × APOE								
$\epsilon_4$ : Lower white collar ×	1.98 (0.14, 27.67)	4.74 (0.64, 35.06)			2.36 (0.17, 33.14)	4.36 (0.59, 32.31)		
present White collar/self- employed×present	0.23 (0.04, 1.34)	1.84 (0.25, 13.57)			0.25 (0.04, 1.53)	3.12 (0.41, 23.84)		
N	221	287	221	320	220	285		
PH assumption test, $\chi^2$ (df)		6.48 (5), ns	2.53 (5), ns	4.15 (5), ns	3.33 (7), ns	7.71 (7), ns		

TABLE 3. Interaction models: Cox proportional hazards regression (estimated effects on time to dementia onset)

Notes: 1. Occupational class × APOE ε4. 2. Education × APOE ε4. 3. Occupational class × APOE ε4, adjusted for education. PH: proportional hazards. df: degrees of freedom.

Significance levels: \* p < 0.05, \*\* p < 0.01, \*\*\* p < 0.001, ns: not significant.

APOE  $\varepsilon_4$  and social inequity

 $^{13}$ 

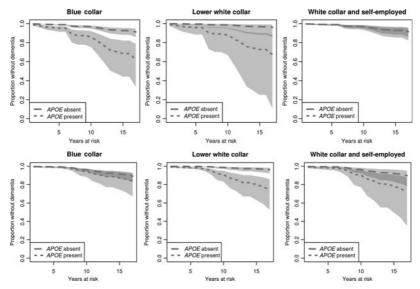


Figure 1. Estimated effects of *APOE*  $\varepsilon_4$  and occupational class on time to dementia onset for males (upper row) and females (lower row). Survival curves based on predicted hazard rates. Light grey area: non-overlapping confidence intervals; dark grey area: overlapping confidence intervals.

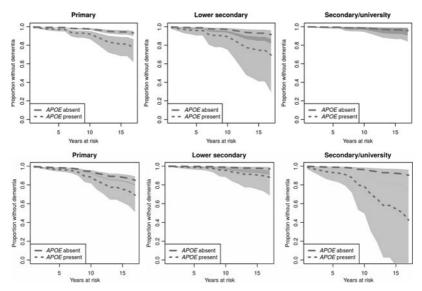
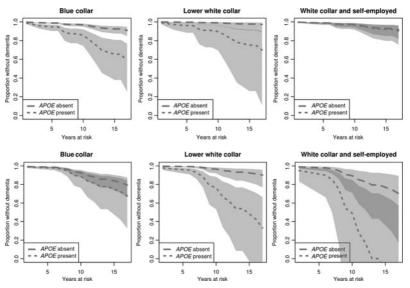


Figure 2. Estimated effects of *APOE*  $\varepsilon_4$  and education on time to dementia onset for males (upper row) and females (lower row). Survival curves based on predicted hazard rates. Light grey area: non-overlapping confidence intervals; dark grey area: overlapping confidence intervals.



APOE  $\varepsilon_4$  and social inequity 15

Figure 3. Estimated effects of *APOE*  $\varepsilon_4$  and occupational class on time to dementia onset for males (upper row) and females (lower row), adjusted for education. Survival curves based on predicted hazard rates (education set to 'primary'). Light grey area: non-overlapping confidence intervals; dark grey area: overlapping confidence intervals.

highest level of education. Independent of educational attainment, women who carry the *APOE*  $\varepsilon_4$  allele develop dementia earlier than those who do not. The difference reaches borderline statistical significance among women with primary education and secondary/university education. The magnitude of the estimated difference among those with lower secondary education is similar to that in the former group, albeit not statistically significant.

Lastly, we estimate disease onset for men and women in different occupational groups, but adjust for education (Figure 3). In the present figure, the predicted disease onset for *APOE*  $\varepsilon_4$  carriers and non-carriers in all occupational groups is computed with education set to its reference value, *i.e.* primary education. We note that for males, the difference in onset between *APOE*  $\varepsilon_4$  carriers and non-carriers in the blue-collar group remains significant (Figure 3, upper row). When education is instead set to lower or upper secondary, the tendency of a difference remains but is no longer significant (graphs not shown here but can be requested from the author). Also among women, the results in the adjusted model are similar to those in the unadjusted model when education is set to its reference value, *i.e.* primary education (Figure 3, lower row). When education is instead set to lower or upper secondary, there is no longer a significant difference in onset between carriers and non-carriers in the lower white-collar group (graphs not shown here but can be requested from the author).

## Discussion

In the present study, we explored and identified SES-related modifications of the association between *APOE*  $\varepsilon_4$  and the timing of dementia onset, as well as differences between men and women in this respect. Our overall results imply that SES modifies the effect of *APOE*  $\varepsilon_4$  among men, whereas among women, high SES does not seem to exhibit the same 'compensatory ability'.

A fundamental feature of SES, regardless of whether it is measured as occupational class or as educational level, is that it indicates a hierarchical position that, as stated by Weber almost a century ago, affects individuals' 'life chances'. In simple terms, this suggests that the higher one's education and/or the higher one's occupational position, the better one's life chances. The unequal distribution of life chances further implies fundamental differences in the accumulation of either advantage or disadvantage over the lifecourse (Dannefer 2003). For example, many risk factors for dementia, such as lack of physical activity, stress, high blood pressure, obesity, alcohol abuse and smoking, are known to be more common among the less affluent and hence constitute potential pathways between SES and dementia (Fratiglioni, Paillard-Borg and Winblad 2004; Kivipelto et al. 2008; Marmot 2004; Wang et al. 2012). Consequently, we hypothesised that individuals found in more disadvantageous socio-economic positions would develop dementia earlier than their high SES counterparts and that low SES, in combination with the known genetic risk factor APOE  $\varepsilon_4$ , would entail an additional risk increase. Further, it was assumed that differences might exist between men and women in this regard.

By including a gene–SES interaction term in all models, we were able to test the hypotheses outlined above. In contrast to some previous findings (Meng and D'Arcy 2013; Ngandu et al. 2007), yet in line with others (Wang et al. 2012), multiplicative interaction effects were detected in relation to both occupational class and education. By extension, these results imply that SES could in fact moderate the effect of APOE  $\varepsilon_4$ , albeit primarily among men. For example, among males who had primarily held blue-collar positions throughout life, there was a significant difference in the timing of dementia onset between APOE  $\varepsilon_4$  carriers and non-carriers. A similar, yet non-significant, difference was found also among lower white-collar workers but not in the highest occupational group. By extension, this suggests that among upper white-collar workers, the APOE  $\varepsilon_4$  does not imply a risk increase in relation to age of onset. As regards education, a similar pattern was observed. Among men with primary education, there was a substantial and significant difference in disease onset between APOE £4 carriers and non-carriers. In contrast, no such difference was revealed among males

with secondary/university education. In summary, what our results suggest is that, among men, the increased susceptibility to dementia among *APOE*  $\epsilon_4$  carriers is in fact SES-dependent, as it is only detectable among individuals with lower SES, *i.e.* with a primary-level education and/or in bluecollar occupations. Thus, the disadvantages accumulated by individuals with low SES could potentially 'trigger' the genetic predisposition to dementia or, conversely, the advantages accompanying high SES are likely to compensate for the increased genetic risk implied by the *APOE*  $\epsilon_4$  allele.

For women, the results are less straightforward. We found, as expected, a clear tendency indicating that women who carry the APOE  $\varepsilon_4$  allele develop dementia earlier in life than those who do not. However, the risk distribution among women was not as clearly related to high/low SES and not actually possible to understand as a consequence of position in the social hierarchy. For instance, women who spend most of their working life in white-collar occupations, and who do not carry the APOE E4 allele, develop dementia later in life. Yet, among white-collar women who carry the APOE  $\varepsilon_4$  allele, the time to disease onset was shorter and on a par with that of women in blue-collar occupations. Additionally, among bluecollar women, the time to dementia onset did not differ depending on whether or not the  $\varepsilon_4$  allele was present. To summarise, if high SES seems to postpone dementia onset among male APOE  $\varepsilon_4$  carriers, this does not appear to be the case among women. These findings need to be the focus of further investigation. There is, of course, a possibility that women and men tend to react differently when exposed to the systematic differences in the living conditions captured by SES. However, we consider such a conclusion far-fetched. Within sociology, there has been a longstanding debate on how to measure class position at the household level. In the early stages of this discussion, an empirically derived position was that if both husband and wife were present in the household, the household's class position ought to be based on the husband's occupational class (Erikson and Goldthorpe 1992b; Hellevik 1988). The reason for this position was simply that men, compared to women, are generally more strongly attached to the labour market and usually earn more money. This position has been much discussed and criticised and, in fact, has become increasingly obsolete, as women, in general, and Swedish women, in particular, have strengthened their labour market position. Thus, already in the 1980s, it was suggested that household class should instead be based on the highest occupational class position, regardless of whether the husband or wife held it (Erikson 1984). We will not discuss this at length here, but only conclude that for a cohort born in 1930 there were large systematic differences in men's and women's labour market/educational trajectories. Consequently, women's own occupational class or

educational level might not fully capture their actual socio-economic position. By extension, this could explain why the 'compensatory ability' of higher SES appears to be weaker among women than among men. Alternatively, it could be that the conditions accompanying any given SES position differ between the sexes, *i.e.* that the advantages accompanying higher SES positions are greater for men than for women. For example, in 2009, the Swedish National Board of Health and Welfare reported that while, for example, smoking, sleep disturbances and anxiety problems are generally more common among blue-collar workers than among whitecollar workers, there are large variations between men and women within all occupational classes. In fact, health-related problems or risk factors such as those mentioned above are more common among women than among men within practically all SES groups (Danielsson and Berlin 2009). Thus, our conclusion at this stage is not that social conditions are less important for women, but rather that our standard SES indicators are less well designed to capture SES differences among women, especially in older cohorts.

Although different SES indicators, such as education and occupational class, are largely overlapping and causally related, they also tap into different aspects of SES (Lahelma et al. 2004; Torssander and Erikson 2010). As regards education, it primarily picks up conditions during upbringing as well as acquired knowledge and abilities. Educational attainment is, of course, highly important for labour market opportunities, but once we add occupational class to the equation, class is more likely to capture the long-term impact of work and labour market conditions as well as systematic differences in economic conditions generated by the labour market. When we analyse the impact of occupational class but adjust for education (set to 'primary'), the results in the adjusted models are, for both sexes, largely similar to those in the unadjusted models. For example, among men, the difference in onset between APOE  $\varepsilon_4$  carriers and non-carriers in the lowest occupational group remains significant. When education is instead set to lower or upper secondary, the same pattern is generally observed, even though the differences are no longer significant. Therefore, the non-significance could possibly be attributed to the loss of statistical power, rather than to the multicollinearity, that occurs when we add yet another variable to the model. While this might imply that education and occupational social class impact on the timing of dementia onset through different pathways (Lahelma et al. 2004; Sattler et al. 2012; Torssander and Erikson 2010), the empirical evidence presented here is not sufficient to allow us to definitely draw that conclusion. This possibility does underscore, however, the importance of designing studies that include comprehensive information about different SES components and have a sample size that is large enough to allow detailed studies of relevant sub-groups.

Naturally, the present study has a number of limitations that need to be taken into consideration. First, a general issue in studies targeting health inequities in older cohorts is non-random mortality selection (Dupre 2007, 2008; Willson, Shuey and Elder 2007). In short, the concept refers to the fact that the least affluent tend to experience higher mortality rates at young ages, which leaves a more 'robust' and, hence, biased sample of survivors. Similar changes might also occur as a result of genetic differences. For example, it has been proven that carriers of the APOE  $\varepsilon_4$  allele are more at risk of developing other conditions besides dementia, e.g. cardiovascular diseases, which means that they risk dying at younger ages (Jofre-Monseny, Minihane and Rimbach 2008; Skoog et al. 2015). Still, analyses conducted on a more 'robust' or 'healthier' sample would result in under-estimation, rather than over-estimation, of associations. Second, our sample is relatively small and our data on dementia are limited to a period of 17 years. Hence, the sample does not include information on individuals above age 82, which implies that the number of dementia cases is still limited. While one strength in this respect is that we employ Cox regression instead of a cross-sectional analytical technique, we encourage future studies to continue exploring gene-SES interactions in relation to dementia. Finally, due to lack of information, we do not distinguish between dementia sub-types in this study. This is a significant limitation in the sense that  $APOE \varepsilon_4$  is generally considered to be a major risk factor for AD, whereas for other dementia sub-types, associations are less well established. However, it should be emphasised that AD is the most common form of dementia, accounting for approximately 50-70 per cent of all cases. In addition, recent studies suggest that the  $\varepsilon_4$  allele could also be associated, albeit not as strongly, with other forms of dementia such as vascular dementia, which is the second most common form (Keogh et al. 2016; Liu et al. 2012; Rohn 2014; Tsuang et al. 2013).

## Conclusions

To sum up, we conclude that the interaction effect between SES and *APOE*  $\varepsilon_4$  on dementia onset is manifested differently among men and women. High SES seems to buffer the effect of *APOE*  $\varepsilon_4$  among men, whereas among women, high SES does not seem to exhibit the same 'compensatory ability'. These findings underscore the long-term impact of social inequity on health, as well as the importance of considering potential interactions between social and genetic risk factors if we are to understand better the complex aetiology of dementia and other multi-factorial diseases. Further research on the mechanisms through which social inequities in dementia arise is still needed, and future studies ought to explore more closely *how* 

historical differences in socio-economic trajectories between the sexes could affect health during old age.

## Acknowledgements

This study was funded by: The Stena Foundation, the Swedish Research Council (2015-02830, 2013-8717), the Swedish Research Council for Health, Working Life and Welfare (2004-0145, 2006-0596, 2008-1111, 2010-0870, 2013-1202, 2013-2300, 2013-2496), the Alzheimer's Association Zenith Award (ZEN-01-3151), the Alzheimer's Association Stephanie B. Overstreet Scholars (IIRG-oo-2159), Sahlgrenska University Hospital (ALF), Konung Gustaf V:s och Drottning Victorias Frimurarestiftelse, Eivind och Elsa K:son Sylvans stiftelse, Stiftelsen Söderström-Königska Sjukhemmet, Stiftelsen för Gamla Tjänarinnor, Handlanden Forskningsfond, Hjalmar Svenssons Stiftelsen Professor Bror Gadelius' Minnesfond, the Swedish Brain Foundation (Hjärnfonden), the Swedish Alzheimer Foundation (Alzheimerfonden), the Torsten Söderberg Foundation and the Swedish Society of Medicine. None of the funding sources were involved in the design of the study, the collection, analysis and interpretation of data, or writing the manuscript. HZ is a Wallenberg Academy Fellow and KB holds the Torsten Söderberg Professorship in Medicine. Informed consent was acquired from all participants or their relatives. The regional Ethical Review Board for medical research in Gothenburg, Sweden approved the H70/PPSW examination waves in 2000 (reference Ö402-99), 2004 (reference T453 04) and 2009 (reference 075-09). Informed consent was acquired from all participants or their relatives. CH was responsible for the conception and design of the study, processed the data and carried out the statistical analysis (together with HE) as well as drafted and finalised the manuscript. BH, HE, IS and MMF supervised the first author and participated in the conception and design of the study, the interpretation of data and revision of the manuscript. MMF contributed specifically in the sample selection process. BH contributed specifically in the drafting of the manuscript. IS was responsible for the acquisition of data and assessed information obtained from the neuropsychiatric examinations in order to diagnose dementia. KB, AZ and HZ were responsible for the genotyping procedures and/or the interpretation of genetic analyses. All authors reviewed and revised the manuscript as well as provided useful comments and insights in relation to their specific field of expertise. All authors have approved the final paper. The authors declare that they have no conflicting interests to report.

### References

Allison, P. D. 2014. Event History and Survival Analysis: Regression for Longitudinal Event Data. Sage, Thousand Oaks, California.

- Altmann, A., Tian, L., Henderson, V. W. and Greicius, M. D. 2014. Sex modifies the APOE-related risk of developing Alzheimer disease. *Annals of Neurology*, 75, 4, 563–73.
- Alzheimer's Association 2016. 2016 Alzheimer's disease facts and figures. Alzheimer's & Dementia, 12, 4, 459–509.

- American Psychiatric Association 1987. *Diagnostic and Statistical Manual of Mental Disorders*. American Psychiatric Association, Washington DC.
- Andel, R., Crowe, M., Pedersen, N. L., Mortimer, J., Crimmins, E., Johansson, B. and Gatz, M. 2005. Complexity of work and risk of Alzheimer's disease: a populationbased study of Swedish twins. *Journals of Gerontology: Psychological Sciences and Social Sciences*, **60B**, 5, P251–8.
- Bihagen, E. 2000 *The Significance of Class: Studies of Class Inequalities, Consumption and Social Circulation in Contemporary Sweden.* Umeå University, Umeå, Sweden.
- Bihagen, E. 2007. Class origin effects on downward career mobility in Sweden 1982– 2001. Acta Sociologica, 50, 4, 415–30.
- Bihagen, E. and Halleröd, B. 2000. The crucial aspects of class: an empirical assessment of the relevance of class analysis with Swedish data covering the late twentieth century. *Work, Employment and Society*, **14**, 2, 307–30.
- Blennow, K., de Leon, M.J. and Zetterberg, H. 2006. Alzheimer's disease. *Lancet*, **368**, 9533, 387–403.
- Blennow, K., Ricksten, A., Prince, J., Brookes, A., Emahazion, T., Wasslavik, C., Bogdanovic, N., Andreasen, N., Båtsman, S. and Marcusson, J. 2000. No association between the α2-macroglobulin (A2M) deletion and Alzheimer's disease, and no change in A2M mRNA, protein, or protein expression. *Journal of Neural Transmission*, **107**, 8/9, 1065–79.
- Blennow, K. and Wallin, A. 1992. Clinical heterogeneity of probable Alzheimer's disease. *Journal of Geriatric Psychiatry and Neurology*, **5**, 2, 106–13.
- Borenstein Graves, A., Mortimer, J. A., Bowen, J. D., McCormick, W. C., McCurry, S. M., Schellenberg, G. D. and Larson, E. B. 2001. Head circumference and incident Alzheimer's disease: modification by apolipoprotein E. *Neurology*, 57, 8, 1453–60.
- Bourdieu, P. 1984. Distinction. Harvard University Press, Cambridge, Massachusetts.
- Box-Steffensmeier, J. M. and Jones, B. S. 2004. Event History Modeling: A Guide for Social Scientists. Cambridge University Press, Cambridge.
- Brambor, T., Clark, W. R. and Golder, M. 2006. Understanding interaction models: improving empirical analyses. *Political Analysis*, **14**, 1, 63–82.
- Breen, R. 2005. Foundations of a neo-Weberian class analysis. In Olin Wright, E. (ed.), Approaches to Class Analysis. Cambridge University Press, Cambridge, 31–50.
- Caamaño-Isorna, F., Corral, M., Montes-Martínez, A. and Takkouche, B. 2006. Education and dementia: a meta-analytic study. *Neuroepidemiology*, **26**, 4, 226–32.
- Cacabelos, R., Martínez, R., Fernández-Novoa, L., Carril, J. C., Lombardi, V., Carrera, I., Corzo, L., Tellado, I., Leszek, J., McKay, A. and Takeda, M. 2012. Genomics of dementia: APOE- and CYP2D6-related pharmacogenetics. *International Journal of Alzheimer's Disease*, **2012**, ID 518901, 1–38.
- Danielsson, M. and Berlin, M. 2009. Hälsa i förvärvsaktiv ålder [Health in working age]. In Danielsson, M., Berlin, M., Heimerson, I. and Talbäck, M. (eds), *Folkhälsorapport 2009* [*Public Health Report 2009*]. Socialstyrelsen [The National Board of Health and Welfare], Stockholm, 113–44.
- Dannefer, D. 2003. Cumulative advantage/disadvantage and the life course: crossfertilizing age and social science theory. *Journals of Gerontology: Psychological Sciences and Social Sciences*, **58B**, 6, 327–37.
- de Bruijn, R., Bos, M. J., Portegies, M. L. P., Hofman, A., Franco, O. H., Koudstaal, P. J. and Ikram, M. A. 2015. The potential for prevention of dementia across two decades: the prospective, population-based Rotterdam Study. *BMC Medicine*, 13, 1, 132.
- Dekhtyar, S., Wang, H.-X., Scott, K., Goodman, A., Koupil, I. and Herlitz, A. 2015. A life-course study of cognitive reserve in dementia – from childhood to old age. *American Journal of Geriatric Psychiatry*, 23, 9, 885–96.

- Dupre, M. E. 2007. Educational differences in age-related patterns of disease: reconsidering the cumulative disadvantage and age-as-leveler hypotheses. *Journal of Health and Social Behavior*, **48**, 1, 1–15.
- Dupre, M. E. 2008. Educational differences in health risks and illness over the life course: a test of cumulative disadvantage theory. *Social Science Research*, 37, 4, 1253–66.

Erikson, R. 1984. Social class of men, women and families. Sociology, 18, 4, 500-14.

- Erikson, R. and Goldthorpe, J. H. 1992*a. The Constant Flux: A Study of Class Mobility in Industrial Societies.* Clarendon Press, Oxford.
- Erikson, R. and Goldthorpe, J. H. 1992b. Individual or family? Results from two approaches to class assignment. Acta Sociologica, 35, 2, 95–105.
- Erikson, R. and Jonsson, J. O. 1996. Can Education Be Equalized? The Swedish Case in Comparative Perspective. Westview Press, Boulder, Colorado.
- Evans, D. A., Hebert, L. E., Beckett, L. A., Scherr, P. A., Albert, M. S., Chown, M. J., Pilgrim, D. M. and Taylor, J. O. 1997. Education and other measures of socioeconomic status and risk of incident Alzheimer disease in a defined population of older persons. *Archives of Neurology*, 54, 11, 1399–405.
- Farrer, L. A., Cupples, L. A., Haines, J. L., Hyman, B., Kukull, W. A., Mayeux, R., Myers, R. H., Pericak-Vance, M. A., Risch, N. and Van Duijn, C. M. 1997. Effects of age, sex, and ethnicity on the association between apolipoprotein E genotype and Alzheimer disease: a meta-analysis. *JAMA: The Journal of the American Medical Association*, **278**, 16, 1349–56.
- Flynn, R. 2012. Survival analysis. Journal of Clinical Nursing, 21, 19/20, 2789-97.
- Fratiglioni, L., Paillard-Borg, S. and Winblad, B. 2004. An active and socially integrated lifestyle in late life might protect against dementia. *Lancet Neurology*, **3**, 6, 343–53.
- Fratiglioni, L., Wang, H.X., Ericsson, K., Maytan, M. and Winblad, B. 2000. Influence of social network on occurrence of dementia: a community-based longitudinal study. *Lancet*, **355**, 9212, 1315–9.
- Goldthorpe, J. H. 2007. On Sociology. Volume 2, Illustration and Retrospect. Stanford University Press, Stanford, California.
- Guo, S. 2010. Survival Analysis. Oxford University Press, New York.
- Guo, X., Waern, M., Sjögren, K., Lissner, L., Bengtsson, C., Björkelund, C., Östling, S., Gustafson, D. and Skoog, I. 2007. Midlife respiratory function and incidence of Alzheimer's disease: a 29-year longitudinal study in women. *Neurobiology* of Aging, 28, 3, 343–50.
- Halleröd, B. and Gustafsson, J.-E. 2011. A longitudinal analysis of the relationship between changes in socio-economic status and changes in health. *Social Science and Medicine*, **72**, 1, 116–23.
- Hedström, P. 2005. Dissecting the Social: On the Principles of Analytical Sociology. Cambridge University Press, Cambridge.
- Hellevik, O. 1988. Introduction to Causal Analysis: Exploring Survey Data by Crosstabulation. Scandinavian University Press, Oslo.
- Jofre-Monseny, L., Minihane, A.-M. and Rimbach, G. 2008. Impact of apoE genotype on oxidative stress, inflammation and disease risk. *Molecular Nutrition & Food Research*, **52**, 1, 131–45.
- Johansson, L., Guo, X., Hällström, T., Norton, M. C., Waern, M., Ostling, S., Bengtsson, C. and Skoog, I. 2013. Common psychosocial stressors in middleaged women related to longstanding distress and increased risk of Alzheimer's disease: a 38-year longitudinal population study. *BMJ Open*, 3, 9, 1–7.
- Johansson, L., Guo, X., Waern, M., Ostling, S., Gustafson, D., Bengtsson, C. and Skoog, I. 2010. Midlife psychological stress and risk of dementia: a 35-year longitudinal population study. *Brain*, **133**, 8, 2217–24.

- Karlsson, B., Klenfeldt, I. F., Sigström, R., Waern, M., Östling, S., Gustafson, D. and Skoog, I. 2009. Prevalence of social phobia in non-demented elderly from a Swedish population study. *American Journal of Geriatric Psychiatry*, 17, 2, 127–35.
- Karlsson, B., Sigström, R., Waern, M., Östling, S., Gustafson, D. and Skoog, I. 2010. The prognosis and incidence of social phobia in an elderly population. A 5-year follow-up. *Acta Psychiatrica Scandinavica*, **122**, 1, 4–10.
- Karp, A., Andel, R., Parker, M. G., Wang, H. X., Winblad, B. and Fratiglioni, L. 2009. Mentally stimulating activities at work during midlife and dementia risk after age 75: follow-up study from the Kungsholmen Project. *American Journal of Geriatric Psychiatry*, 17, 3, 227–36.
- Karp, A., Kareholt, I., Qiu, C. X., Bellander, T., Winblad, B. and Fratiglioni, L. 2004. Relation of education and occupation-based socioeconomic status to incident Alzheimer's disease. *American Journal of Epidemiology*, **159**, 2, 175–83.
- Keogh, M. J., Kurzawa-Akanbi, M., Griffin, H., Douroudis, K., Ayers, K. L., Hussein, R. I., Hudson, G., Pyle, A., Cordell, H. J., Attems, J., McKeith, I. G., O'Brien, J. T., Burn, D. J., Morris, C. M., Thomas, A. J. and Chinnery, P. F. 2016. Exome sequencing in dementia with Lewy bodies. *Translational Psychiatry*, 6, 2, e728.
- Kivipelto, M., Rovio, S., Ngandu, T., Kåreholt, I., Eskelinen, M., Winblad, B., Hachinski, V., Cedazo-Minguez, A., Soininen, H., Tuomilehto, J. and Nissinen, A. 2008. Apolipoprotein E epsilon4 magnifies lifestyle risks for dementia: a population-based study. *Journal of Cellular and Molecular Medicine*, 12, 6B, 2762–71.
- Kröger, E., Andel, R., Lindsay, J., Benounissa, Z., Verreault, R. and Laurin, D. 2008. Is complexity of work associated with risk of dementia? The Canadian Study of Health and Aging. *American Journal of Epidemiology*, **167**, 7, 820–30.
- Lahelma, E., Martikainen, P., Laaksonen, M. and Aittomäki, A. 2004. Pathways between socioeconomic determinants of health. *Journal of Epidemiology and Community Health*, **58**, 4, 327–32.
- Liu, X., Li, L., Liu, F., Deng, S., Zhu, R., Li, Q. and He, Z. 2012. ApoE gene polymorphism and vascular dementia in Chinese population: a meta-analysis. *Journal* of Neural Transmission, **119**, 3, 387–94.
- Livingston, G., Sommerlad, A., Orgeta, V., Costafreda, S. G., Huntley, J., Ames, D., Ballard, C., Banerjee, S., Burns, A. and Cohen-Mansfield, J. 2017. Dementia prevention, intervention, and care. *Lancet*, **390**, 10113, 2673–734.
- MacGregor-Fors, I. and Payton, M. E. 2013. Contrasting diversity values: statistical inferences based on overlapping confidence intervals. *PLOS ONE*, **8**, 2, e56794. Marmot, M. 2004. *Status Syndrome*. Bloomsbury, London.
- Marmot, M. and Brunner, E. 2005. Cohort profile: the Whitehall II study. International Journal of Epidemiology, 34, 2, 251-6.
- Mazure, C. M. and Swendsen, J. 2016. Sex differences in Alzheimer's disease and other dementias. *Lancet Neurology*, **15**, 5, 451.
- Meng, X. and D'Arcy, C. 2013. Apolipoprotein E gene, environmental risk factors, and their interactions in dementia among seniors. *International Journal of Geriatric Psychiatry*, **28**, 10, 1005–14.
- Moceri, V. M., Kukull, W. A., Emanuel, I., Van Belle, G. and Larson, E. B. 2000. Earlylife risk factors and the development of Alzheimer's disease. *Neurology*, **54**, 2, 415–20.
- Ngandu, T., von Strauss, E., Helkala, E. L., Winblad, B., Nissinen, A., Tuomilehto, J., Soininen, H. and Kivipelto, M. 2007. Education and dementia: what lies behind the association? *Neurology*, **69**, 14, 1442–50.
- Nordlander, E. 2015. On the mechanisms of social inequality. Studies of young people's educational outcomes, social participation and well-being. University of Gothenburg, Gothenburg, Sweden.

- Payton, M. E., Greenstone, M. H. and Schenker, N. 2003. Overlapping confidence intervals or standard error intervals: what do they mean in terms of statistical significance? *Journal of Insect Science*, 3, 34, 1–6.
- Prince, M., Comas-Herrera, A., Knapp, M., Guerchet, M. and Karagiannidou, M. 2016. World Alzheimer Report 2016. Improving Healthcare for People Living with Dementia: Coverage, Quality and Costs Now and in the Future. Alzheimer's Disease International, London.
- Qiu, C., Karp, A., von Strauss, E., Winblad, B., Fratiglioni, L. and Bellander, T. 2003. Lifetime principal occupation and risk of Alzheimer's disease in the Kungsholmen project. *American Journal of Industrial Medicine*, **43**, 2, 204–11.
- Qiu, C., Xu, W. and Fratiglioni, L. 2010. Vascular and psychosocial factors in Alzheimer's disease: epidemiological evidence toward intervention. *Journal of Alzheimer's Disease*, **20**, 3, 689–97.
- Rizzi, L., Rosset, I. and Roriz-Cruz, M. 2014. Global epidemiology of dementia: Alzheimer's and vascular types. *BioMed Research International*, 2014, Article ID 908915.
- Rohn, T. T. 2014. Is apolipoprotein E4 an important risk factor for vascular dementia? *International Journal of Clinical and Experimental Pathology*, **7**, 7, 3504–11.
- Sattler, C., Toro, P., Schoenknecht, P. and Schroeder, J. 2012. Cognitive activity, education and socioeconomic status as preventive factors for mild cognitive impairment and Alzheimer's disease. *Psychiatry Research*, **196**, 1, 90–5.
- Scheltens, P., Blennow, K., Breteler, M. M. B., de Strooper, B., Frisoni, G. B., Salloway, S. and Van der Flier, W. M. 2016. Alzheimer's disease. *Lancet*, **388**, 10043, 505–17.
- Skoog, I., Nilsson, L., Palmertz, B., Andreasson, L.-A. and Svanborg, A. 1993. A population-based study of dementia in 85-year-olds. *New England Journal of Medicine*, **328**, 3, 153–8.
- Skoog, I., Waern, M., Duberstein, P., Blennow, K., Zetterberg, H., Börjesson-Hanson, A., Östling, S., Guo, X., Kern, J., Gustafson, D., Gudmundsson, P., Marlow, T. and Kern, S. 2015. A 9-year prospective population-based study on the association between the APOE\*E4 allele and late-life depression in Sweden. *Biological Psychiatry*, **78**, 10, 730–6.
- StataCorp 2013. Stata User's Guide Release 13. Stata Press, College Station, Texas.
- Statistics Sweden 1973. Arbetskraftsundersökningarna, årsmedeltal 1970 [The Swedish Labour Force Survey, Yearly Averages 1970]. Statistics Sweden, Stockholm.
- Statistics Sweden 1982. MIS 1982:4 SEI Socioekonomisk indelning [Socioeconomic Classification System]. Statistics Sweden, Stockholm.
- Stern, Y. 2002. What is cognitive reserve? Theory and research application of the reserve concept. *Journal of the International Neuropsychological Society*, **8**, 3, 448–60.
- Stern, Y. 2012. Cognitive reserve in ageing and Alzheimer's disease. *Lancet Neurology*, **11**, 11, 1006–12.
- Then, F. S., Luck, T., Luppa, M., Thinschmidt, M., Deckert, S., Nieuwenhuijsen, K., Seidler, A. and Riedel-Heller, S. G. 2014. Systematic review of the effect of the psychosocial working environment on cognition and dementia. *Occupational and Environmental Medicine*, **71**, 5, 358–65.
- Torssander, J. and Erikson, R. 2010. Stratification and mortality: a comparison of education, class, status and income. *European Sociological Review*, **26**, 4, 465–74.
- Tsuang, D., Leverenz, J. B., Lopez, O. L., Hamilton, R. L., Bennett, D. A., Schneider, J. A., Buchman, A. S., Larson, E. B., Crane, P. K., Kaye, J. A., Kramer, P., Woltjer, R., Kukull, W., Nelson, P. T., Jicha, G. A., Neltner, J. H., Galasko, D., Masliah, E., Trojanowski, J. Q., Schellenberg, G. D., Yearout, D., Huston, H., Fritts-Penniman, A., Mata, I. F., Wan, J. Y., Edwards, K. L.,

Montine, T. J. and Zabetian, C. P. 2013. Apoe  $\epsilon_4$  increases risk for dementia in pure synucleinopathies. *JAMA Neurology*, **70**, 2, 223–8.

- Verghese, P. B., Castellano, J. M. and Holtzman, D. M. 2011. Apolipoprotein E in Alzheimer's disease and other neurological disorders. *Lancet Neurology*, **10**, 3, 241–52.
- Wang, H.-X., Gustafson, D. R., Kivipelto, M., Pedersen, N. L., Skoog, I., Windblad, B. and Fratiglioni, L. 2012. Education halves the risk of dementia due to apolipoprotein  $\varepsilon_4$  allele: A collaborative study from the Swedish Brain Power initiative. *Neurobiology of Aging*, **33**, 5, 1007.e1–7.
- Weber, M. [1922] 1978. Economy and Society: An Outline of Interpretive Sociology. University of California Press, Berkeley, California.
- Whalley, L. J., Dick, F. D. and McNeill, G. 2006. A life-course approach to the aetiology of late-onset dementias. *Lancet Neurology*, 5, 1, 87–96.
- Wilkinson, R. and Marmot, M. 2003. Social Determinants of Health: The Solid Facts. World Health Organization, Copenhagen.
- Willson, A. E., Shuey, K. M. and Elder, G. H. 2007. Cumulative advantage processes as mechanisms of inequality in life course health. *American Journal of Sociology*, **112**, 6, 1886–924.
- Winblad, B., Amouyel, P., Andrieu, S., Ballard, C., Brayne, C., Brodaty, H., Cedazo-Minguez, A., Dubois, B., Edvardsson, D., Feldman, H., Fratiglioni, L., Frisoni, G. B., Gauthier, S., Georges, J., Graff, C., Iqbal, K., Jessen, F., Johansson, G., Jonsson, L., Kivipelto, M., Knapp, M., Mangialasche, F., Melis, R., Nordberg, A., Rikkert, M. O., Qiu, C., Sakmar, T. P., Scheltens, P., Schneider, L. S., Sperling, R., Tjernberg, L. O., Waldemar, G., Wimo, A. and Zetterberg, H. 2016. Defeating Alzheimer's disease and other dementias: a priority for European science and society. *Lancet Neurology*, 15, 5, 455–532.
- Zhao, J. H., Brunner, E. J., Kumari, M., Singh-Manoux, A., Hawe, E., Talmud, P. J., Marmot, M. G. and Humphries, S. E. 2005. APOE polymorphism, socioeconomic status and cognitive function in mid-life. The Whitehall II longitudinal study. *Social Psychiatry and Psychiatric Epidemiology*, **40**, 7, 557–63.
- Ziliak, S. T. and McCloskey, D. N. 2008. *The Cult of Statistical Significance: How the Standard Error Costs Us Jobs, Justice, and Lives.* University of Michigan Press, Ann Arbor, Michigan.

Accepted 27 February 2018

Address for correspondence: Caroline Hasselgren, Department of Sociology and Work Science, University of Gothenburg, Box 720,

405 30 Gothenburg, Sweden

E-mail: caroline.hasselgren@gu.se