

# A systematic review of the relationship between Behavioural and Psychological Symptoms (BPSD) and caregiver wellbeing

Journal:	International Psychogeriatrics	
Manuscript ID	D IPG-09-15-327.R1	
Manuscript Type:	Review Article	
Date Submitted by the Author:	n/a	
Complete List of Authors:	Feast, Alexandra; UCL, Psychiatry Moniz-Cook, Esme; Univeristy of Hull, Faculty of Health and Social Care Stoner, Charlotte; University College London Institute of Education, Research Department of Clinical, Educational, and Health Psychology Charlesworth, Georgina; University College London, Research Department of Clinical, Educational, and Health Psychology Orrell, Martin; University of Hull, Institute of Mental Health	
Keywords:	Behavioral and psychological symptoms of dementia (BPSD), Carers, Dementia, Neuropsychiatric symptoms, Quality of life (QoL)	



A systematic review of the relationship between Behavioural and Psychological Symptoms (BPSD) and caregiver wellbeing

Alexandra Feast <sup>1</sup>, Esme Moniz-Cook <sup>2</sup>, Charlotte Stoner <sup>3</sup>, Georgina Charlesworth <sup>3</sup>, and Martin Orrell <sup>4</sup>.

<sup>1</sup>Division of Psychiatry, University College London, London, UK.

<sup>2</sup>Faculty of Health and Social Care, University of Hull, Hull, UK.

<sup>3</sup>Research Department of Clinical, Educational, and Health Psychology, University College London, London, UK.

<sup>4</sup>Institute of Mental Health, University of Nottingham, Nottingham, UK.

Correspondence should be addressed to Alexandra Feast, 6th Floor, Maple House, 149 Tottenham Court Road, London W1T 7NF, United Kingdom (e-mail:a.feast@ucl.ac.uk; telephone number 0300 555 1200 ext 64491).

**Background:** Behavioural and psychological symptoms in dementia (BPSD) are important predictors of institutionalisation as well as caregiver burden and depression. Previous reviews have tended to group BPSD as one category with little focus on the role of the individual symptoms. This review investigates the role of the individual symptoms of BPSD in relation to the impact on different measures of family caregiver wellbeing.

**Methods:** Systematic review and meta-analysis of articles published in English between 1980 and December 2015 reporting which BPSD affect caregiver wellbeing. Article quality was appraised using the Downs and Black Checklist (1998).

**Results:** 40 medium and high quality quantitative articles met the inclusion criteria, 16 were suitable to be included in a meta-analysis of mean distress scores. Depressive behaviours were the most distressing for caregivers followed by agitation/aggression and apathy. Euphoria was the least distressing. Correlation coefficients between mean total behaviour scores and mean distress scores were pooled for 4 studies. Irritability, aberrant motor behaviour and delusions were the most strongly correlated to distress, disinhibition was the least correlated.

# **Conclusion**:

The evidence is not conclusive as to whether some BPSD impact caregiver wellbeing more than others. Studies which validly examined BPSD individually were limited, and the included studies used numerous measures of BPSD and numerous measures of caregiver wellbeing. Future research may benefit from a consistent measure of BPSD, examining BPSD individually, and by examining the causal mechanisms by which BPSD impact wellbeing by including caregiver variables so that interventions can be designed to target BPSD more effectively.

Key words: Behavioural and Psychological Symptoms of Dementia, Carer, Dementia, Neuropsychiatric Symptoms, Quality of life.

# Introduction

BPSD can occur in up to 90% of people with dementia and have been associated with the breakdown of home care, increased psychiatric referral, misuse of medication, and increased health care costs (Cerejeira *et al.*, 2012). BPSD are described as a major source of distress for the caregiver (Tan *et al.*, 2005; Craig *et al.*, 2005; Bandeira *et al.*, 2007) and are composed of wide-ranging symptoms such as agitation, aggression, calling out repeatedly, sleep disturbance, wandering, and apathy. The majority of past research which has investigated the empirical relationship between BPSD and poor caregiver outcomes has used summative BPSD scores, therefore it remains unclear as to whether specific individual symptoms impact caregivers differentially (Rocca *et al.*, 2010; Mohamed *et al.*, 2010).

The limited research which has distinguished between symptoms is mainly exploratory and does not control for the effect of multiple BPSD (Ballard *et al.*, 1995; Gonzalez-Salvador *et al.*, 1999; Lim *et al.*, 2008; Neundorfer *et al.*, 2001). However, Ornstein *et al.* (2012) have advanced the field by examining how and why symptoms clusters impact caregiver depression. Nevertheless, the symptoms were clustered rather than individually represented and the systematic review did not employ a formal method of synthesis, but instead a descriptive analysis was given, along with tallying of symptoms.

It is often the case that BPSD are presented in a summative fashion due to the nature of the outcome measure and how the total score is calculated, and are consequently usually operationalized as a single construct of "behavior problem"; therefore the data cannot be extracted. Research by Fauth and Gibbons (2014) highlighted the extensive inconsistencies in identifying BPSD that are the most problematic. These inconsistences are partly due to whether "problematic" is defined and measured in terms of symptom prevalence, intensity, distress rating, or association with caregiver outcomes, such as depressive symptoms (Ornstein *et al.*, 2012). A review by Black and Almeida (2004) has progressed our understanding of the association between BPSD as a whole, and the burden of care, and caregiver depression by performing a meta-analysis. However, multiple types of behavior measures, burden measures and measures of depression were pooled in the same meta-analysis. In future meta-analyses it is important to combine the same outcome measures of a particular construct such as "distress" in order to ensure the statistical analysis is valid rather than combining multiple types of measures. This is addressed in the current review.

As recommended by Ornstein *et al.* (2012) it is necessary to design future systematic reviews which capture the complexity of unique behaviours in order to further our understanding of their differential impact upon caregivers. The aim of this study was to respond to Ornstein's recommendation and to systematically review the relationship between individual BPSD and caregiver wellbeing in order to identify which BPSD are the most problematic for caregivers. This was achieved by distinguishing between psychological constructs of caregiver outcome (distress, burden, strain, stress) within each meta-analysis, and by distinguishing between how BPSD are measured (prevalence, frequency and total score) within each meta-analysis.

#### Methods

#### Identification and selection of studies

A search strategy combining medical subject headings and text words relating to dementia, BPSD, mental disorders and behaviours, behaviours, elder care, significant others, carers, family, daughters, aged, carer burden, carer strain, carer distress and cost of illness was devised and adapted for five electronic databases. Searches of studies published between 1980 and December 2015 were carried out through PsycINFO, CINAHL EBSCO (Cumulative Index to Nursing and Allied Health), MEDLINE, EMBASE and Web of Science (including Science Citation Index-Expanded (SCI-EXPANDED), Conference Proceedings Citation Index-Science (CPCI-S), Social Science Citation Index (SSCI), Conference Proceedings Citation Index-Social Science & Humanities (CPCI-SSH), and reference lists of included studies. Studies were restricted to peer-reviewed original articles published in English and included participants who were family caregivers of someone with dementia, used a measure of caregiver response to BPSD and a measure of BPSD, and reported data for both measures. Reviews, conference proceedings, conference abstracts, theses, supplements, reports, letters, and non-peer reviewed articles were excluded.

# Quality appraisal

Two reviewers (AF and CS) assessed the included papers for methodological quality, and disagreements were resolved by discussion. The 27-item Downs and Black Checklist (1998) was used to assess quality. Quality thresholds were those used in a previous systematic review (Crellin *et al.*, 2014;  $\geq$  75% for high quality,  $\geq$  50% to 74% for medium quality). Agreement was measured using Cohen's Kappa ( $\kappa$ ) weighted for closeness of scores.

#### Analysis

Summary statistics for each comparable caregiver outcome associated with each behaviour (means, standard deviation and sample size) were extracted for each study and were used to calculate the pooled weighted mean and standard deviation for that outcome. The following formulae were used:

Mean for combined studies:  $\frac{\sum_i n_i m_i}{\sum_i n_i}$  where  $n_i$  is the sample size for study 1 and  $m_i$  is the mean for study 1 (Price, 1970). The standard deviation of the combined studies:  $\sqrt{[\sum_i (n_i - 1) (\text{sd}_i)^2 / ((\sum_i n_i) - T)]}$ , where *T* is the number of studies (all summations from 1 to *T*) (Cohen, 1988). Standard deviations were converted to standard errors:  $SE=SD/\sqrt{N}$ .

MedCalc software (Version 15: Ostend, Belgium) was used to perform a meta-analysis of comparable studies where possible in order to produce a pooled effect. Studies with smaller standard errors and larger sample sizes were given more weight in the calculation. The  $I^2$  statistic was calculated to denote the percentage of observed total variation across studies that is due to heterogeneity. A *p* value of >0.10 determines if heterogeneity is present, consequently the summary effect from the random-effects model rather than the fixed-effects model is utilised. In cases where data were not amenable to meta-analysis (either not comparable, or insufficient data) these studies were compared descriptively and tabulated.

# Results

A total of 12,244 references were identified (Figure 1), of which 11,651 were excluded by screening the title, abstract, and the removal of duplicates. Of the remaining 593 references, full texts were sought, and 40 met the inclusion criteria regardless of quality. Reasons for exclusion can be seen in Figure 1.

# Insert Figure 1

The 40 included studies were quantitative, mainly cross-sectional with two longitudinal studies (Berger *et al.*, 2005; Johnson *et al.*, 2013), 21 studies were graded as high quality, and 19 as medium quality. A brief summary of the demographic data of the studies is provided in table S1, along with a description of the measures used, quality score and the main findings. There was little consistency in the sample populations across studies. The included studies consisted of 10,978 caregivers in total, of these 67 % were female and had a mean age of 60 years. Only five studies reported ethnicity. Of those which reported dementia stage, 9 studies included participants with mild dementia, 20 with moderate and 1 with severe dementia.

# Quality appraisal of included studies

Level of agreement between the 2 independent reviewers was  $\kappa = 0.72$ , p = 0.002, 95% CI (0.73, 0.78) indicating substantial agreement (Landis and Koch, 1977). The studies scoring the lowest on the checklist were Haley *et al.* (1987), Hishikawa *et al.* (2012), and Savorani *et al.* (1998). All studies lost points on questions covering external validity, validity and reliability of outcome measures and the reporting of statistics.

# Meta-analysis of comparable studies

Sixteen of the 40 studies were suitable to be included in a meta-analysis of mean distress scores (see supplementary Table S2). All of these studies reported data on the mean and standard deviation of distress associated with the mean total score on the NPI for individual behaviors. Each adapted version of the NPI was reported as valid and reliable and all were administered by a researcher or clinician. Five studies utilised the 10-item version of the NPI, therefore data reporting distress associated with sleep and appetite/eating change were unavailable for these studies. Participants were recruited from clinic-based and population-based studies, had a mix of dementia participants and studies only including those with a diagnosis of Alzheimer's disease, Parkinson's disease dementia, and frontotemporal dementia (see Table S1). In Supplementary Table S3 the mean distress reported for the total NPI symptom can be seen for each of the 16 studies, along with the pooled standard deviations for each behavior across the studies. There is considerable variation between the studies for each of the symptoms, this can be seen in Figure 2, in particular there is substantial variation in the mean distress reported for the total score of irritable behavior: Baiyewu et al. (2003) reported 0.6 (between 'not at all distressing' and 'minimally distressing') and Balieiro et al. (2010) reported 3.6 (between 'moderately' and 'severely' distressing). However, it is possible to conclude that euphoria was the least distressing across the studies.

Insert Figure 2

#### International Psychogeriatrics

#### Individual BPSD and caregiver wellbeing

As seen in Figure 3 the most distressing BPSD across the 16 studies was depression. Agitation/aggression was the second most distressing, followed by apathy. Euphoria was the least distressing and had the smallest standard error. Delusional and euphoric behaviors were the only two behaviors with a standard deviation exceeding the mean indicating high variance between studies for these behaviors.

# Insert Figure 3

Four studies reported correlation data between mean NPI total scores and mean NPI distress (Balieiro et al., 2010; Davidsdottir et al., 2012; Huang et al., 2012; Matsumoto et al., 2007), all of these studies were involved in the previous meta-analysis other than Davidsdottir et al. (2012). Three of these studies reported data on all 12 behaviors. The sample size and the correlation coefficients were entered into MedCalc in order to produce a pooled effect size for each behavior. The pooled effect sizes within the fixed-effect model, random-effects model and heterogeneity statistics are reported in Table 1. Significant heterogeneity was identified between studies for all behaviors other than apathy and sleep. In contrast to the mean distress data, the meta-analysis of the correlation data identified that irritable behavior was the most strongly associated with caregiver distress followed by aberrant motor behavior and then delusions. Disinhibition had the weakest association with distress. Depression was seen to be one of the behaviors which was more strongly associated/correlated with distress across both meta-analyses. Appetite and eating-related behavior was one of the behaviors which had a weaker association/correlation with distress across both meta-analyses.

Insert Table 1

#### *Non-comparable studies*

Twenty of the 40 included studies were not suitable for meta-analysis. These studies were not comparable in terms of BPSD measure and the associated unit of measurement, caregiver wellbeing measure, and the associated unit of measurement. It was therefore only possible to compare these 20 studies descriptively due to their heterogeneity.

#### Prevalence of BPSD and the impact on caregiver wellbeing

Mean prevalence and mean distress were reported on the NPI by Haley *et al.* (2008) and de Vugt *et al.* (2006). Although these two studies both measure prevalence of BPSD, methods for measuring caregiver wellbeing differed (see Table S1).

### Frequency of BPSD and caregiver wellbeing

Memory-related behaviors were reported as most stressful and problematic across 3 studies (Muangpaisan *et al.*, 2010; Nygaard, 1988; Quayhagan and Quayhagen, 1988). However, Robinson *et al.* (2001) and Fauth and Gibbons (2014) both found the frequency of memory-related behaviors was associated with the least amount of reactivity. Disruptive behaviors were associated with the most reactivity, followed by depressive behaviors (Fauth and Gibbons, 2014; Robinson *et al.*, 2001). In all of the studies which measured hallucinations caregivers reported this behavior as less problematic, burdensome and distressing compared to many of the other behaviors. Verbal aggression across 3 of the 5 studies was reported as problematic and burdensome. Across 2 of the 5 studies which reported sexual disinhibition, this behavior was reported as the least problematic. Reports of wandering across 4 of the studies were not consistent, since some of the studies reported this behavior as much more problematic and burdensome than others.

#### International Psychogeriatrics

#### Individual BPSD and caregiver wellbeing

Across 4 of the 5 studies which reported incontinence, this was consistently reported as one of the more burdensome, stressful and problematic behaviors. Physical aggression was only measured in 3 studies and only 1 study reported this behavior as a common problem. Both studies which reported irritability identified this behavior to be one of the most problematic and burdensome.

#### Correlational data between BPSD and caregiver wellbeing

Sleeping and eating-related behaviors were found to be significantly correlated to burden and strain, however, they had a stronger association with burden (Donaldson *et al.*, 1998). With regard to adultchild caregivers, 4 (delusions, agitation, disinhibition, and appetite/eating change) of the 8 behaviors reported by Conde-Sala *et al.* (2010) as being significantly associated with burden were also found to be significantly associated with burden by Allegri *et al.* (2006). Apathy and irritability were reported to be significantly associated with burden in the study conducted by Conde-Sala *et al.* (2010), but no significant relationship was reported by Allegri *et al.* (2006). Spousal caregivers only found appetite/eating change burdensome (Conde-Sala *et al.*, 2010). Apathy had a moderate significant association with burden in spousal and adult-child caregivers (Conde-Sala *et al.*, 2010), but this association was non-significant in the data reported by Allegri *et al.* (2006). Delusional and irritable behaviors were also reported as non-significantly related to burden (Allegri *et al.*, 2006) but were significantly related to burden by Conde-Sala *et al.* (2010). In contrast to the previous studies reporting the weak association between euphoria and distress, Fuh *et al.* (2001) reported a significant correlation with burden (Fuh *et al.*, 2001).

In agreement with the data concerning at the association between the frequency of the behavior within each subscale on the RMBPC and reactivity, disruptive behaviors had the largest correlation of the three subscales with burden (Huang *et al.*, 2012). Using the BEHAVE-AD (Reisberg *et al.*, 1982) and the NOSGER (Speigel *et al.*, 1991) mood, social behaviors and disturbing behaviors were found to have a significant moderate association with burden but no significant correlations with depression in caregivers. Chiu *et al* (2013) noted that all of the behaviors on the NPI significantly predicted sleep disturbance in caregivers other than anxiety and aberrant motor behavior.

#### Predictive data between BPSD and wellbeing

Conde-Sala *et al.* (2010), Chappell and Penning (1996), Davis and Tremont (2007), and Slachevsky *et al.* (2013) used the same burden measure, but used different measures of BPSD. Apathy significantly predicted burden across 3 studies, although it was less burdensome for adult-child caregivers and did not predict apathy in the study by Davis and Tremont (2007). Three studies (Khoo *et al.*, 2013; Lee *et al.*, 2013; Mourik *et al.*, 2004) reported data identifying which behaviors predicted distress as measured by the NPI. Apathy was a significant predictor across two of the three studies. Delusions and anxiety were the only other comparable behaviors across two of the three studies and were both significant predictors of distress. Covinsky *et al.* (2003) did not use a formal behavior scale but identified that anger and aggressive behaviors were stronger predictors of caregiver depression, followed by dangerous behaviors to self and others, and then behaviors which wake the caregiver up at night.

#### Discussion

#### International Psychogeriatrics

#### Individual BPSD and caregiver wellbeing

To our knowledge this is the first review to control for the effect of multiple BPSD on caregiver wellbeing by discriminating between individual BPSD, and also discriminating between caregiver outcomes of wellbeing. Additional advantages of this review were the use of a formal method of synthesis and the decision to distinguish between how BPSD and caregiver wellbeing are measured, which ensured valid conclusions were drawn by only synthesising comparable data. Only two meta-analyses were possible, due to limited homogeneous studies. Categories in which the relationship between BPSD and wellbeing were qualitatively examined included minimal studies displaying considerable variation, therefore valid conclusions could not be drawn. The results are discussed in the context of previous research.

# Meta-analysis of mean distress scores

As seen in Figures 2 and 3, even within one measure and one criterion (distress associated with total score on the NPI) variability in distress ratings for each symptom can be seen between the 16 studies. This was also evident in research conducted by Fauth and Gibbons (2014), in which a wide variation in the prevalence of NPI symptoms was seen between studies. However, data regarding distress associated with euphoria and delusions demonstrated high levels of variance in terms of the ratio between the mean and the standard deviation resulting in considerable variability between scores. Therefore, the ratio of the mean distress ratings compared with the standard deviation associated with the other 10 behaviors signifies that there is low variance between the 16 studies. It is unclear at present why there is increased variability for euphoric and delusional behaviors. In terms of total score, depression followed by agitation/aggression and apathy were found to be the most distressing for caregivers across 16 studies in the meta-analysis (Figure 3). This suggests that it is mood-related behaviors which are associated with increased distress. Fauth and Gibbons (2014) examined the relationship between total score of BPSD and distress and found similar results, however, even with identical analysis there were noteworthy discrepancies, such as delusions being the most distressing but only the fourth most distressing in the current review. Consistent with the current meta-analysis of mean data, apathy and depression related-behaviors have been reported as distressing in numerous studies (Aarsland et al., 2007; Kosberg et al., 2007; Teri, 1997; deVugt et al., 2003). Similarly, depression in the person with dementia is associated with depression in the caregiver (Waite et al., 2004).

# Meta-analysis of correlation data

As seen in Table 1 there were high levels of heterogeneity between the studies included in the second meta-analysis investigating which behaviors were associated with distress. Only apathy and sleep-related behaviors displayed homogeneity between studies. Furthermore, behaviors which had stronger correlations with distress (Table 1) did not have strong associations in the previous meta-analysis (Figure 3) regarding distress associated with behaviors. At present it is unclear why this discrepancy exists, and also why distress correlated with apathy and sleep-related behaviors is more homogenous between studies than the other behaviors. Since only a few studies contributed to this meta-analysis, more research is needed to investigate the pooled effects. Nevertheless, a meta-analysis of this nature has not been performed previously and the random-effects model was used to report a more conservative estimate for the heterogeneous pooled effects in order to reduce bias.

Apathy, and irritable behaviors were not consistently significantly correlated to burden across multiple studies, whereas delusions, agitation, disinhibition and appetite/eating change were; these associations were also reported in other studies (Rocca *et al.*, 2010; Rymer *et al.*, 2002). In contrast, a review by Ornstein and Gaugler (2012) reported that anger/aggression and depression were the most frequently cited BPSD associated with caregiver burden; depression was also linked to caregiver burden in a review by Black and Almeida (2004). In addition to burden, delusional

# International Psychogeriatrics

behavior was consistently associated with distress across studies, with a significant correlation also being seen with stress (Kosmala and Kloszewska 2004). Berger *et al.* (2005) noted that behaviors which are significantly correlated with burden are not correlated with depression. This demonstrates the importance of including multiple measures of wellbeing since the same behaviors affect caregivers differently, which has implications for future interventions.

# Studies unamenable to quantitative synthesis

Only 2 studies reported the prevalence of BPSD and the impact on caregiver wellbeing; due to differences between studies, comparisons were not possible. Although 5 studies reported the frequency of BPSD, each measure of caregiver wellbeing was different. Memory-related behaviors, verbal aggression, incontinence, and irritability were reported to affect wellbeing across multiple studies: these findings were also seen in previous research (Bruce & Paterson., 2000; Farran *et al.*, 2004). However, Fauth and Gibbons (2014) and Robinson *et al.* (2001) did not find that memory-related behaviors were distressing despite being the most frequent type of behavior on the RMBPC. Hallucinations, sexual disinhibition, and physical aggression were consistently reported to affect wellbeing less than the other behaviors. Although this finding is reflected in the majority of studies, Haley *et al.* (2008) and Arango-Lasprilla *et al.* (2009) reported contradictory results.

It is noteworthy that aggression/agitation, when measured in terms of total score, was reported as the second most distressing across 16 of the studies, but when measured in terms of frequency only 1 of the 3 studies reported physical aggression as a common problem. However, the frequency of verbal aggression consistently affected wellbeing. It is not possible to provide an explanation for this discrepancy, but it may be because of the distinction between how aggression/agitation is measured (i.e. total score or frequency), or that verbal and physical aggression have been differentiated and therefore affect caregiver wellbeing differently.

Predictive data were limited and heterogeneous in the present review, however, it was possible to conclude that apathy predicted burden and distress across studies. Anger, restlessness, combativeness, dangerous to others, and embarrassing behavior were found to be strong predictors of burden in a study by Gaugler *et al.* (2011). Only one study reported the predictors of caregiver depression.

# Potential explanations for variability in caregiver wellbeing

Difference in study quality does not appear to be an explanation for the variation in distress rating across studies, since even between two medium quality studies there was considerable variation (Baliero *et al.*, 2010, displaying one of the highest mean distress scores and Baiyewu *et al.*, 2003, displaying one of the lowest). Two studies consistently had the highest mean distress rating across each of the behavior domains: Balieiro *et al.* (2010) and Tan *et al.* (2005). Both of these studies were clinic-based, higher distress ratings would be expected as those experiencing more BPSD might be more likely to attend a clinic, as, indeed, were the majority of studies included in the meta-analysis. It may be possible that dementia severity is an explanation, since participants in the studies with the highest distress scores (Balieiro *et al.*, 2010; Tan *et al.*, 2005) had moderate and severe dementia respectively, whereas Baiyewu *et al.* (2003), who consistently reported the lowest distress scores across each of the behavior domains, included participants with mild dementia. However, both Aarsland *et al.* (2007) and de Vugt *et al.* (2006) reported lower mean distress scores in comparison with the other included studies, and they both included participants with moderate dementia.

Furthermore, Davidsdottir *et al.* (2012) found that there was no significant difference between caregiver distress scores depending on dementia severity.

Baiyewu *et al.* (2003) had a much smaller sample of spousal caregivers in comparison to Tan *et al.* (2005), which might account for the lower distress scores. This is in agreement with Almberg *et al.* (1997) who reported that spouses experience greater levels of burden. However, three studies which had consistently higher mean distress scores across all behaviors (Balieiro *et al.*, 2010; Huang *et al.*, 2012; Tan *et al.*, 2005), were mainly comprised of adult-child caregivers. When comparing a study solely comprised of spousal caregivers (deVugt *et al.*, 2006) with a study (Baiyewu *et al.*, 2003) with minimal spousal caregivers (2.5%) it was possible to see that spousal caregivers were substantially more distressed with depressive, apathetic and anxiety-related behaviors. Although distress ratings can be differentiated between behavior types for spousal and non-spousal caregivers both Baiyewu *et al.* (2003) and de Vugt *et al.* (2006) had two of the lowest distress scores across all behaviors in comparison to the other studies in the meta-analysis.

The explanation may also be cultural since Baiyewu *et al.* (2003) and Baiyewu *et al.* (2012) (with similarly low distress scores across behaviors) were the only Africa based studies in the metaanalysis. Baiyewu *et al.* (2003) and Baiyewu *et al.* (2012) were also both community-based studies which may also be a reason for the reduced distress ratings. There is every reason to believe that BPSD are present across cultures (Shaji *et al.*,2009), however, the low levels of public awareness of dementia have many implications (Prince, 2000).One of these implications may be the misinterpretation of BPSD as deliberate, consequently affecting the wellbeing of the carer (Shaji *et al.*, 2009). It is beyond the scope of this paper to determine why there is considerable variation between studies reporting caregiver distress for identical behaviors using identical measures. However, it is likely that it is the caregiver characteristics rather than the characteristics of the person with dementia (such as dementia severity) which may underlie the explanation as to why variation between studies exists.

# Limitations

The data available for this review allowed for only two meta-analyses to be conducted. There were relatively few studies which assessed the relationship between individual BPSD and caregiver wellbeing and which met the inclusion/exclusion criteria for the review. In an attempt to be systematic based on prior recommendation, an effort was made to distinguish between how "problematic" symptoms are measured. Consequently, studies were categorised into whether BPSD were measured in terms of frequency or prevalence, and also categorised in terms of the statistical analysis employed. Other than data regarding mean distress associated with NPI total score, only a small amount of studies were included in each category and unfortunately it was often the case that measures of caregiver wellbeing were dissimilar. From the 40 included studies there were 12 different measures of behavior and 17 different measures of wellbeing, making comparisons difficult which may have contributed to the inconsistent findings.

The majority of included studies recruited participants from clinics, therefore caregivers included in the review were not representative of the population. In addition, the samples across the included studies were heterogeneous in a number of factors, therefore caution should be taken when interpreting the results. Although beyond the scope of this review, study characteristics such as culture, gender, and relationship direction were not examined through subgroup analyses. Due to the limited number of studies it was not possible to impose a quality criteria, however, all included studies were either of high or medium quality as assessed by the Downs and Back Checklist (1998).

Furthermore, all of the included studies relied on caregiver reports of BPSD, which may themselves be affected by caregiver wellbeing; unfortunately it is not possible to determine if this was the case. Nonetheless, two valid meta-analyses were completed and a number of comments can be made about the relationship between BPSD and caregiver wellbeing.

#### **Implications and recommendations**

The vast majority of studies addressing the relationship between BPSD and caregiver wellbeing did not examine individual BPSD. Consequently, this comparatively limited the amount of studies included in the present review. Therefore, if we are to understand this relationship more studies need to examine individual BPSD in their research. In addition, it is more clinically relevant to examine which BPSD affect wellbeing rather than BPSD as a whole, as this is essential in determining where clinical staff should allocate resources most effectively. Nevertheless, there is preliminary data suggesting it is mood-related behaviors which are associated with increased levels of distress, therefore interventions for the management of BPSD should target these behaviors.

The lack of consistency in the measurement of BPSD (neuropsychiatric or memory problems, frequency or prevalence), and the measurement of caregiver wellbeing (the use of interchangeable terminology such as stress, strain and burden meaning the same construct) limits our ability to reach a consensus as to which BPSD result in the most negative outcomes for caregivers. For example, Donaldson *et al.* (1998) used Gilleard's Strain Scale (1984) to measure burden and the General Health Questionnaire (Goldberg *et al.*, 1979) to measure distress. Furthermore, four studies (see Table S1) did not have formal scales to measure the impact of BPSD on wellbeing, and used terms such as 'burdensome', 'serious', and 'disturbing'. This problem impacts upon the validity and reliability of the original studies and consequently the review. However, this mainly occurred in the earlier studies. Future research should also include more than one measure of wellbeing in order to identify if individual BPSD differentially affect caregiver burden compared to caregiver distress as identified in the current review. Furthermore, future research should identify why there is reduced variability in distress ratings for certain behaviors compared to others, and why certain behaviors are more distressing depending on which type of statistical analysis is used.

Although there are potential methodological reasons (limited studies, inconsistent measures) for why there is substantial variability when identifying which BPSD affect certain types of caregiver wellbeing the most, there is growing evidence that factors associated with the person with dementia (e.g. BPSD frequency, cognition) are only part of the story when explaining a caregiver's response to BPSD. Caregiver characteristics have been shown to account for twice the variance of person with dementia characteristics when reporting neuropsychiatric symptoms (Sink et al., 2006), and the presence of BPSD was not found to be a significant predictor of burden, whereas caregiver characteristics such as confidence, neuroticism, and relationship quality were significant predictors (Campbell et al., 2008). Therefore, as recommended by Ornstein and Gaugler (2012), future studies should focus on identifying pathways for the association between individual BPSD, caregiver variables and caregiver outcomes. More research is needed to understand if and why certain BPSD affect certain caregiver outcomes, and also how much of this is attributable to caregiver variability in response to BPSD rather than the presence of BPSD itself. More longitudinal studies would be useful to examine how changes in individual BPSD are associated with caregiver wellbeing over time. A review by Black and Almeida (2004) examined the limited longitudinal studies available and reported mixed findings between burden and BPSD, and found no association between BPSD and

#### International Psychogeriatrics

Individual BPSD and caregiver wellbeing

distress. Although BPSD increased significantly over a 2-year period, caregiver burden remained stable, and depression was found to decrease (Berger *et al.*, 2005). Future research needs to examine caregiver factors over time (wellbeing, role captivity etc.) along with changes in individual BPSD in order to have a more valid understanding of this relationship.

Caution should be exercised when creating a measure of BPSD, since Jackson *et al.* (2014) found that the Revised Memory and Behaviour Problem Checklist (Teri *et al.*, 1992) might be more suitable in explaining caregiver depression than the NPI. It is important that the measure of BPSD is not biased towards explaining a more unique association between BPSD and a measure of caregiver wellbeing such as depression. As stated by Gitlin *et al.* (2014), item selection for measures of BPSD is often based upon specific disciplines (e.g. neurology, psychiatry, social sciences) and thus implicitly represents different conceptualisations of behavior. A shared framework for defining behaviors and their underlying causes must be created in order to move on from the implicit assumption of most measures that behaviors are a direct cause of neuropathology, and to develop measures which also address the contextual and caregiver characteristics associated with the behavior.

#### Conclusions

This study has improved our understanding of the impact of individual BPSD on caregiver wellbeing, in particular caregiver distress. The relationship between individual BPSD and caregiver wellbeing was inconsistent and varied according to behavioral symptom. Due to limited studies and heterogeneous data the results should be interpreted with caution, but advances have been made with respect to which behaviors are associated with distress. The inconsistencies may be partly explained by caregiver variables which were not taken into account in the review. Based on this review and previous research it is not possible to fully understand the relationship between BPSD and caregiver wellbeing without examining the influence of caregiver variables such as caregiver strategies, acceptance, gender, relationship with person with dementia, and confidence. We recommend that future studies are designed to examine individual BPSD rather than BPSD as a whole, use consistent measures for BPSD and wellbeing, use consistent terminology for psychological constructs (e.g. burden), and examine the causal mechanisms by which individual BPSD impact caregiver wellbeing by collecting data on a range of caregiver factors. These approaches will clarify whether it is important for clinicians to focus on the frequency or prevalence of certain BPSD, in addition to targeting the presence of certain caregiver characteristics and addressing unmet need.

# International Psychogeriatrics

Individual BPSD and caregiver wellbeing

# **Conflict of Interest**

None

### **Description of authors' roles**

A. Feast was responsible for developing the review objectives, writing the search strategies, conducting the searches, designing and completing study eligibility and data extraction forms, undertaking the quality appraisals, conducting the meta-analysis, and writing the article.

M. Orrell was responsible for developing the review objectives, advising on the review methodology, meta-analysis, and assisting in writing the article.

C. Stoner was responsible for undertaking the quality appraisals and assisting in writing the article.

G. Charlesworth was responsible for developing the review objectives, advising on the review methodology, meta-analysis, and assisting in writing the article.

E. Moniz-Cook was responsible for developing the review objectives, advising on the review methodology, meta-analysis, and assisting in writing the article.

# Acknowledgements

We would like to thank Dr Zoë Hoare for her statistical advice. This paper presents independent research funded by the National Institute for Health Research (NIHR) under its Programme Grants for Applied Research (RP-PG-0606-1067 and RP-PG-060-1083). The views expressed in this publication are those of the author(s) and not necessarily those of the NHS, the NIHR or the Department of Health.



# References

- Aarsland, D. et al. (2007). Neuropsychiatric symptoms in patients with Parkinson's disease and dementia: frequency, profile and associated care giver stress. *Journal of Neurology, Neurosurgery & Psychiatry*, 78, 36-42. doi: http://dx.doi.org/10.1136/jnnp.2005.083113
- Allegri, R. F. et al. (2006). Neuropsychiatric symptoms as a predictor of caregiver burden in Alzheimer's disease. *Neuropsychiatric Disease & Treatment*, 2,105-110. doi:10.2147/ndt.s47133
- Arango-Lasprilla, J. C., Lehan, T., Drew, A., Moreno, A., Deng, X. and Lemos, M. (2010). Healthrelated quality of life in caregivers of individuals with dementia from Colombia. *American Journal* of Alzheimer's Disease and Other Dementias, 25, 556-561. doi:10.1177/1533317510382287
- Balieiro Jr. A.P., Sobreira, E.S.T., Pena, M.C.S., Silva-Filho, J.H. and Vale, F.A.C. (2010). Caregiver distress associated with behavioral and psychological symptoms in mild Alzheimer's disease. *Dementia e Neuropsychologia*,4, 238-244.
- Ballard, C. G. *et al.* (1995). The aetiology of depression in the carers of dementia sufferers. *Journal of Affective Disorders*, 35, 59-63. doi:10.1016/0165-0327(95)00041-k
- Bandeira, D.R., Pawlowski, J., Goncalves, T.R., Hilgert, J.B., Bozzetti, M.C. and Hugo F.N. (2007). Psychological distress in Brazilian caregivers of relatives with dementia. *Aging and Mental Health* 11, 14-19. doi:10.1080/13607860600640814
- Baiyewu, O. et al. (2003).Behavioral and caregiver reaction of dementia as measured by the neuropsychiatric inventory in Nigerian community residents. *International Psychogeriatrics*, 15, 399-409. doi:10.1017/s1041610203009645
- Baiyewu, O. et al. (2012). Behavioral symptoms in community-dwelling elderly Nigerians with dementia, mild cognitive impairment, and normal cognition. *International Journal of Geriatric Psychiatry*, 27, 931-939. doi: http://dx.doi.org/10.1002/gps.2804
- Baumgarten, M., Becker, R. and Gauthier, S. (1990). Validity and reliability of the Dementia Behaviour Disturbance Scale. *Journal of the American Geriatric Society*, 38, 2Q1-226. doi: http://dx.doi.org/10.1111/j.1532-5415.1990.tb03495.x
- Berger, G., Bernhardt, T., Weimer, E., Peters, J., Kratzsch, T. and Frolich, L. (2005). Longitudinal study on the relationship between symptomatology of dementia and levels of subjective burden and depression among family caregivers in memory clinic patients. *Journal of Geriatric Psychiatry and Neurology*, 3, 119-128. doi:10.1177/0891988704273375
- Black, W. and Almeida, O. P. (2004). A systematic review of the association between the behavioral and psychological symptoms of dementia and burden of care. *International Psychogeriatrics*, 16, 295-315. doi:10.1017/s1041610204000468
- Boey, K.W. (1999). Cross-validation of a short form of the CES-D in Chinese elderly. *International Journal of Geriatric Psychiatry*, 14, 608-617. doi: http://dx.doi.org/10.1002/(sici)1099-1166(199908)14:8<608::aid-gps991>3.0.co;2-z
- Bruce, D.G. and Paterson, A. (2000). Barriers to community support for the dementia carer: A qualitative study. *International Journal of Geriatric Psychiatry*, 15, 451-57. doi:10.1002/(sici)1099-1166(200005)15:5<451::aid-gps143>3.0.co;2-k
- Campbell, P. et al. (2008). Determinants of burden in those who care for someone with dementia. International Journal of Geriatric Psychiatry, 23, 1078-1085. doi:10.1002/gps.2071

- Cerejeira, J., Lagarto, L. and Mukaetova-Ladinska, E. B. (2012). Behavioral and psychological symptoms of dementia. *Frontiers in Neurology*, 3, 1-23. doi:10.3389/fneur.2012.00073
- Chappell, N. L. and Penning, M. (1996). Behavioural problems and distress among caregivers of people with dementia. *Ageing & Society*, 16, 57-73. doi:10.1017/s0144686x00003135
- Chiu, Y. C. *et al.* (2014). Family caregivers' sleep disturbance and its associations with multilevel stressors when caring for patients with dementia. *Aging & Mental Health*, 18, 92-101. doi: http://dx.doi.org/10.1080/13607863.2013.837141
- Cohen, J. (1988). *Statistical Power Analysis for the Behavioral Sciences* (second ed.). Lawrence Erlbaum Associates. doi:10.4324/9780203771587
- Conde-Sala, J. L., Garre-Olmo, J., Turro'-Garriga, O., Vilalta-Franch, J. and Lo'pez-Pousa, S. (2010). Differential features of burden between spouse and adult-child caregivers of patients with Alzheimer's disease: An exploratory comparative design. *International Journal of Nursing Studies*, 47, 1262-1273. doi:10.1016/j.ijnurstu.2010.03.001
- Covinsky, K. E. *et al.* (2003). Patient and caregiver characteristics associated with depression in caregivers of patients with dementia. *Journal of General Internal Medicine*, 18, 1006-1014. doi: http://dx.doi.org/10.1111/j.1525-1497.2003.30103.x
- Craig, D., Mirakhur, A., Hart, D.J., McIlroy, S.P. and Passmore, A.P. (2005). A cross-sectional study of neuropsychiatric symptoms in 435 patients with Alzheimer's disease. *American Journal of Geriatric Psychiatry*, 13, 460-468. doi:10.1097/00019442-200506000-00004
- Crellin, N., Charlesworth, G., and Orrell, M. (2014). Measuring family caregiver efficacy for managing behavioral and psychological symptoms in dementia: a psychometric evaluation. *International Psychogeriatrics*, 26, 93-103. doi: http://dx.doi.org/10.1017/s1041610213001646
- Davidsdottir, S. R., Snaedal, J., Karlsdottir, G., Atladottir, I. and Hannesdottir, K. (2012). Validation of the Icelandic version of the Neuropsychiatric Inventory with Caregiver Distress (NPI-D). *Nordic Journal of Psychiatry*, 66, 26-32. doi: http://dx.doi.org/10.3109/08039488.2011.593100
- Davis, J. D. and Tremont, G. (2007). Impact of frontal systems behavioral functioning in dementia on caregiver burden. *The Journal of Neuropsychiatry and Clinical Neurosciences*, 19, 43-49. doi: http://dx.doi.org/10.1176/jnp.2007.19.1.43
- **Derogatis, L.R. and Melisaratos, N.** (1983). The Brief Symptom Inventory: an introductory report. *Psychological Medicine*, 13, 595-605. doi: http://dx.doi.org/10.1017/s0033291700048017
- Donaldson, C., Tarrier, N. and Burns, A. (1998). Determinants of carer stress in Alzheimer's disease. International Journal of Geriatric Psychiatry, 13, 248-256. doi:10.1002/(sici)1099-1166(199804)13:4<248::aid-gps770>3.0.co;2-0
- **Downs, S. and Black, N.** (1998). The feasibility of creating a checklist for the assessment of the methodological quality both of randomised and non-randomised studies of health care interventions. *Journal of Epidemiological Community Health*, 52, 377-384. doi:10.1136/jech.52.6.377
- Farran, C. J., Loukissa, D. A., Lindeman, D. A. and McCann, J. (2004). Caring for self while caring for others: the two-track life of coping with Alzheimer's disease. *Journal of Gerontological Nursing*, 30, 38-45. doi:10.3928/0098-9134-20040501-09
- Fauth, E.B. and Gibbons, A. (2014). Which behavioral and psychological symptoms of dementia are the most problematic? Variability by prevalence, intensity, distress ratings, and associations with carer depressive symptoms. *International Journal of Geriatric Psychiatry*, 29, 263-271. doi:10.1002/gps.4002

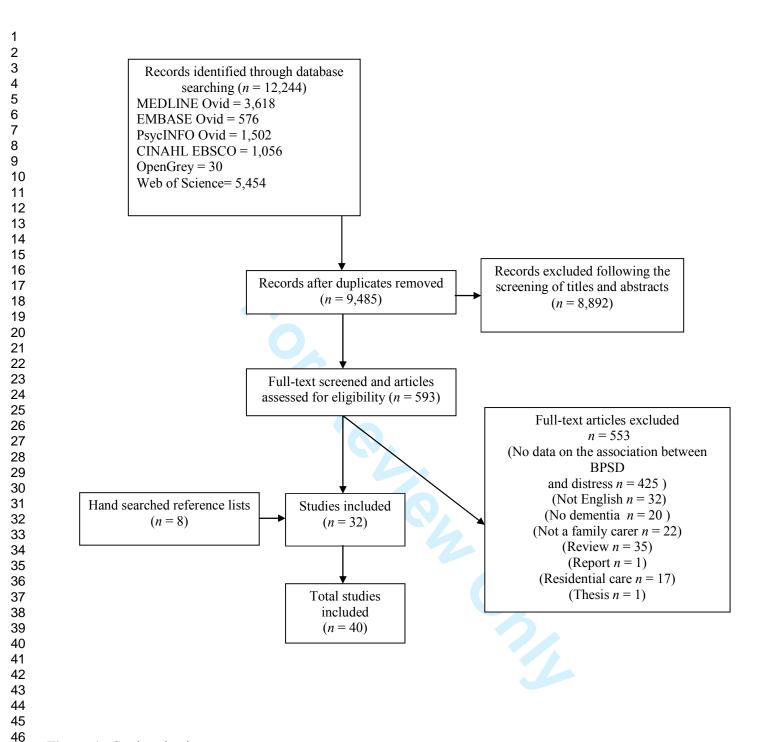
- Fuh, J. L., Liu, C. K., Mega, M. S., Wang, S. J. and Cummings, J. L. (2001). Behavioral disorders and caregivers' reaction in Taiwanese patients with Alzheimer's disease. *International Psychogeriatrics*, 13, 121-128. doi: http://dx.doi.org/10.1017/s1041610201007517
- Gaugler, J. E. et al. (2011). Does caregiver burden mediate the effects of behavioral disturbances on nursing home admission? The American Journal of Geriatric Psychiatry, 19, 497-506. doi:10.1097/jgp.0b013e31820d92cc
- Goldberg, D. P. and Hillier, V. F. (1979). A scaled version of the General Health Questionnaire. *Psychological Medicine*, 9, 139-145. doi:10.1017/s0033291700021644
- Gonzalez-Salvador, M. T., Arango, C., Lyketsos, C. G. and Barba, A. C. (1999). The stress and psychological morbidity of the Alzheimer patient caregiver. *International Journal of Geriatric Psychiatry*, 14, 701-710. doi:10.1002/(sici)1099-1166(199909)14:9<701::aidps5>3.0.co;2-#
- Grace, J. and Malloy, P. (2001). Frontal Systems Behavior Scale (FrSBe): Professional Manual. Lutz, Fla, Psychological Assessment Resources.
- Haley, W. E., Levine, E. G., Brown, S. L., Berry. J. W. and Hughes, G. H. (2008). The psychological, social and health consequences of caring for a relative with senile dementia. *Journal of the American Geriatrics Society*, 35, 405-411. doi:10.1111/j.1532-5415.1987.tb04661.x
- Haley, W. E., Brown, S. and Levine, E. G. (1987). Family caregiver appraisals of patient behavioral disturbance in senile dementia. *Clinical Gerontologist: The Journal of Aging and Mental Health*, 6, 25-34. doi:10.1300/j018v06n04\_04
- Hasegawa, N. *et al.* (2014). Patient-related factors associated with depressive state in caregivers of patients with dementia at home. *Journal of the American Medical Directors Association*, 15, 371-e15. doi: http://dx.doi.org/10.1016/j.jamda.2014.02.007
- Hishikawa, N.*et al.* (2012). Effects of turmeric on Alzheimer's disease with behavioral and psychological symptoms of dementia, *Ayu*, 33, 499-504. doi: http://dx.doi.org/10.4103/0974-8520.110524
- Huang, S. S., Lee, M. C., Liao, Y. C., Wang, W. F., & Lai, T. J. (2012). Caregiver burden associated with behavioral and psychological symptoms of dementia (BPSD) in Taiwanese elderly. *Archives of Gerontology and Geriatrics*, 55, 55-59. doi: http://dx.doi.org/10.1016/j.archger.2011.04.009
- Huang, M. F. *et al.* (2013). Coping strategy and caregiver burden among caregivers of patients with dementia. *American journal of Alzheimer's Disease and Other Dementias*, 30, 694-698.doi: http://dx.doi.org/10.1177/1533317513494446
- Jackson, M.A., Fauth, E.B. and Geiser, C. (2014). Comparing the neuropsychiatric inventory and the revised memory and behavior problems checklist for associations with caregiver burden and depressive symptoms. *International Psychogeriatrics*, 26, 1021-1031. doi:10.1017/s1041610213002421
- Johnson, D. K., Niedens, M., Wilson, J. R., Swartzendruber, L., Yeager, A., & Jones, K. (2013). Treatment outcomes of a crisis intervention program for dementia with severe psychiatric complications: the Kansas bridge project. *The Gerontologist*, 53, 102-112. doi: http://dx.doi.org/10.1093/geront/gns104
- Kaufer, D. I. et al. (1998). Assessing the impact of neuropsychiatric symptoms in Alzheimer's disease: The Neuropsychiatric Inventory caregiver distress scale. *Journal of the American Geriatrics Society*, 46, 210-215. doi:10.1111/j.1532-5415.1998.tb02542.x
- Khoo, S. A., Chen, T. Y., Ang, Y. H. and Yap, P. (2013). The impact of neuropsychiatric symptoms on caregiver distress and quality of life in persons with dementia in an Asian tertiary hospital memory clinic. *International Psychogeriatrics*, 25, 1991-1999. doi:http://dx.doi.org/10.1017/s1041610213001518

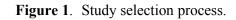
- Kosberg J.L. and Cairl R.E. (1986). The cost of care index: a case management tool for screening informal care providers. *The Gerontologist*, 26, 273-278. doi: http://dx.doi.org/10.1093/geront/26.3.273
- Kosberg, J. I., Kaufman, A. V., Burgio, L. D., Leeper, J. and Sun, F. (2007). Family caregiving to those with dementia in rural Alabama: Racial similarities and differences. *Journal of Aging and Health*, 19, 3-21. doi: 10.1177/0898264306293604
- Kosmala, K. and Kloszewska, I. (2004). The burden of providing care for Alzheimer's disease patients in Poland. *International Journal of Geriatric Psychiatry*, 19,191-193. doi:10.1002/gps.1054
- Landis, J.R. and Koch, G.G. (1977). The measurement of observer agreement for categorical data. *Biometrics*, 33, 159-174. doi: 10.2307/2529310
- Lee, K.A. (1992). Self-reported sleep disturbances in employed women. *Sleep*, 15, 493-498.doi: http://dx.doi.org/10.1111/j.1523-536x.1992.tb00404.x
- Lee, D. R., McKeith, I., Mosimann, U., Ghosh-Nodyal, A., and Thomas, A. J. (2013). Examining carer stress in dementia: the role of subtype diagnosis and neuropsychiatric symptoms. *International Journal of Geriatric Psychiatry*, 28, 135-141.doi: http://dx.doi.org/10.1002/gps.3799
- Lee, K.A., Hicks, G. and Nino-Murcia, G. (1991). Validity and reliability of a scale to assess fatigue. *Psychiatry Research*, 36, 291-298. doi http://dx.doi.org/10.1016/0165-1781(91)90027-m
- Lee, S.Y. (2007). Validating the General Sleep Disturbance Scale among Chinese-American parents with hospitalized infants. *Journal of Transcultural Nursing*, 18, 111-117. doi: http://dx.doi.org/10.1177/1043659606298502
- Lee, S.Y., Lee, K.A., Rankin, S.H., Weiss, S.J., and Alkon, A. (2007). Sleep disturbance, fatigue, and stress among Chinese–American parents with ICU hospitalized infants. *Issues of Mental Health Nursing*, 28, 593-605.doi: http://dx.doi.org/10.1080/01612840701354505
- Leung, V.P.Y., Lam, L.C.W., Chin, H.F.K., Cummings, J.L., and Chen, Q.L. (2001). Validation study of the Chinese version of the neuropsychiatric inventory (CNPI). *International Journal of Geriatric Psychiatry*, 16, 789-793. doi http://dx.doi.org/10.1002/gps.427.abs
- Lim, Y. M., Son, G. R., Song, J. A. and Beattie, E. (2008). Factors affecting burden of family caregivers of community-dwelling ambulatory elders with dementia in Korea. *Archives of Psychiatric Nursing*, 22, 226-234. doi: 10.1016/j.apnu.2007.12.005
- Martín M. *et al.* (1996). Adaptación para nuestro medio de la Escala de Sobrecarga del Cuidador de Zarit. *Review Gerontological*, 6, 338-46. doi:10.1157/13100841
- Matsumoto, N. *et al.* (2007). Caregiver burden associated with behavioral and psychological symptoms of dementia in elderly people in the local community. *Dementia and Geriatric Cognitive Disorders*, 23, 219-224. doi:10.1159/000099472
- Merrilees, J., Hubbard, E., Mastick, J., Miller, B. L. and Dowling, G. A. (2014). Sleep in persons with frontotemporal dementia and their family caregivers. *Nursing Research*, 63, 129.
- Mohamed, S., Rosenheck, R., Lyketsos, C. G. and Schneider, L. S. (2010). Caregiver burden in Alzheimer disease: cross-sectional and longitudinal patient correlates. *The American Journal of Geriatric Psychiatry*, 18, 917-927. doi:10.1097/jgp.0b013e3181d5745d
- Mourik, J. C., Rosso, S. M., Niermeijer, M. F., Duivenvoorden, H. J., Van Swieten, J. C., and Tibben, A. (2004). Frontotemporal dementia: behavioral symptoms and caregiver distress. *Dementia and Geriatric Cognitive Disorders*, 18, 299-306. doi: http://dx.doi.org/10.1159/000080123
- Muangpaisan, W. et al. (2010). Caregiver burden and needs of dementia caregivers in Thailand: a crosssectional study. *Journal of the Medical Association of Thailand*, 93, 601-607.

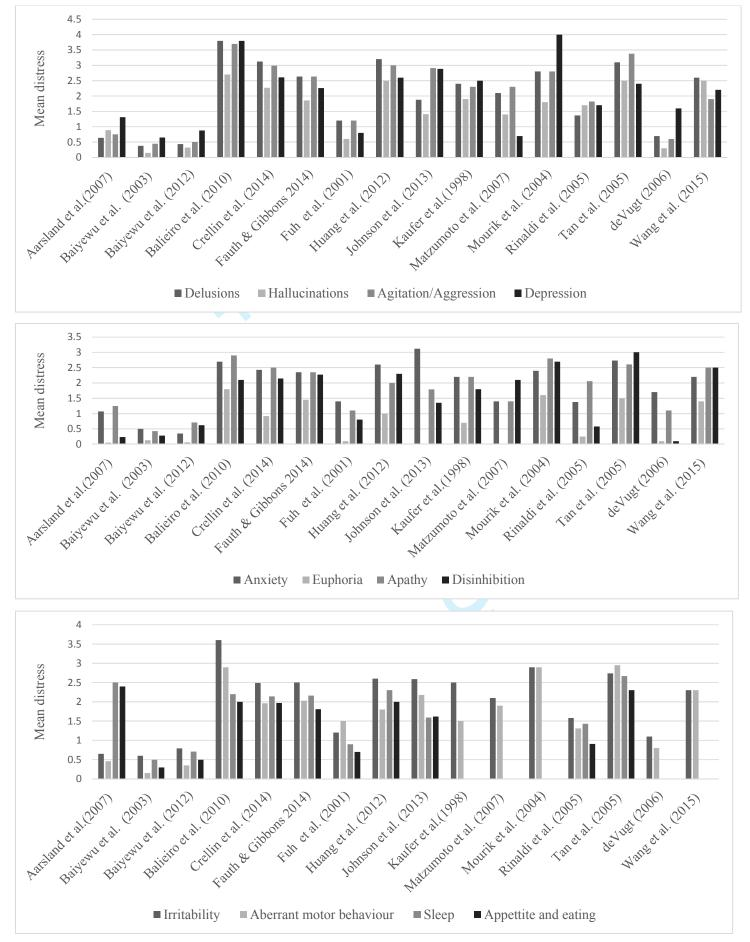
- Nagarantnam, N., Lewis-Jones, M., Scott, D. and Palazzi, L. (1998). Behavioral and psychiatric manifestations in dementia patients in a community. *Caregiver burden and outcome. Alzheimer Disease and Associated Disorders*, 12, 330-334. doi:10.1097/00002093-199812000-00013
- Neundorfer, M. M., McClendon, M. J., Smyth, K. A., Stuckey, J. C., Strauss, M. E. and Patterson, M. B. (2001). A longitudinal study of the relationship between levels of depression among persons with Alzheimer's disease and levels of depression among their family caregivers. *Journal of Gerontology Series B Psychological Sciences and Social Sciences*, 56, 301-313.
- Nogales-González, C., Romero-Moreno, R., Losada, A., Márquez-González, M., and Zarit, S. H. (2015). Moderating effect of self-efficacy on the relation between behavior problems in persons with dementia and the distress they cause in caregivers. *Aging & Mental Health*, 19, 1002-1030.doi http://dx.doi.org/10.1080/13607863.2014.995593
- Novak, M. and Guest, C. (1989). Application of a multidimensional caregiver burden inventory. *The Gerontologist*, 29, 798-803. doi:10.1093/geront/29.6.798
- Nygaard, H. A. (1998). Strain on caregivers of demented elderly people living at home. *Scandinavian Journal of Primary Health Care*, 6, 33-37. doi:10.3109/02813438809009287
- **Ornstein, K. and Gaugler, J.E.** (2012). The problem with "problem behaviors":a systematic review of the association between individual patient behavioral and psychological symptoms and caregiver depression and burden within the dementia patient–caregiver dyad. *International Psychogeriatrics*, 24,1536-52. doi:10.1017/s1041610212000737
- **Ornstein, K, Gaugler J.E., Devanand, N. S., Carolyn, Z. and Yaakov, S.** (2012). The differential impact of unique behavioral and psychological symptoms for the dementia caregiver: how and why do patients' individual symptom clusters impact caregiver depressive symptoms? *The American Journal of Geriatric Psychiatry*, 12, 77-1286. doi: http://dx.doi.org/10.1016/j.jagp.2013.01.062
- Price, G. R. (1970). Selection and covariance. Nature, London 227, 520-1. doi:10.1038/227520a0
- Quayhagen, M. P. and Quayhagen, M. (1998). Alzheimer's stress: coping with the caregiving role. *Gerontologist*, 28, 391-396. doi:10.1093/geront/28.3.391
- Rabins, P.V., Mace, N.L. and Lucas, M.J. (1982). The impact of dementia on the family. *JAMA*, 248, 333-335.doi:10.1001/jama.248.3.333
- Radloff, L.F. (1977). The CES-D scale: a self-report depression scale for research in the general public. *Applied Psychological Measures*, 1, 385-401. doi:10.1177/014662167700100306
- Reisberg, B., Ferris, S.H, de Leon, M.J. and Crook, T. (1982) The Global Deterioration Scale for assessment of primary degenerative dementia. *American Journal of Psychiatry*, 139, 1136-1139.doi: http://dx.doi.org/10.1176/ajp.139.9.1136
- **Rinaldi, P.** *et al.* (2005). Predictors of high level of burden and distress in caregivers of demented patients: results of an Italian multicenter study. *International Journal of Geriatric Psychiatry*, 20, 168-174. doi:10.1002/gps.1267
- Robinson, K. M., Adkisson, P. and Weinrich, S. (2001). Problem behaviour, caregiver reactions, and impact among caregivers of persons with Alzheimer's disease. *Journal of Advanced Nursing*, 36, 573-582. doi: http://dx.doi.org/10.1046/j.1365-2648.2001.02010.x
- Rocca, P. et al. (2010). Neuropsychiatric Symptoms Underlying Caregiver Stress and Insight in Alzheimer's Disease. *Dementia and Geriatric Cognitive Disorders*, 30, 57-63. doi:10.1159/000315513

- Rymer, S.,Salloway, S., Norton, L., Mallow, P., Correia, S. and Monast, D. (2002). Impaired awareness, behavior disturbance, and caregiver burden in Alzheimer disease. *Alzheimer Disease and Associated Disorders*, 16, 248-253. doi: 10.1097/00002093-200210000-00006
- Savorani, G., Vulcano, V., Boni, S., Sarti, G. and Ravaglia, G. (1998). Behavioral disorders in dementia patients and their impact on the stress of caregiving relatives: The "ARAD" questionnaire. *Archives of Gerontology and Geriatrics*, 6, 481-485. doi:10.1016/s0167-4943(98)80070-8
- Shaji, K.S., George, R.K., Prince, M.J. and Jacob, K.S. (2009). Behavioral symptoms and caregiver burden in dementia. *Indian Journal of Psychiatry*, 51, 45. doi: http://dx.doi.org/10.4103/0019-5545.44905
- Sink, K. M., Covinsky, K. E., Barnes, D. E., Newcomer, R. J. and Yaffe, K. (2006). Caregiver Characteristics Are Associated with Neuropsychiatric Symptoms of Dementia. *Journal of the American Geriatrics Society*, 54, 796-803. doi: 10.1111/j.1532-5415.2006.00697.x
- Slachevsky, A. et al. (2013). The CUIDEME Study: Determinants of burden in Chilean primary caregivers of patients with dementia. Journal of Alzheimer's Disease, 35, 297-306.
- Spiegel, R. et al. (1991). A new behavioral assessment scale for geriatric out- and in-patients: the NOSGER (Nurses' Observation Scale for Geriatric Patients). Journal of the American Geriatric Society, 39, 339-347.doi: http://dx.doi.org/10.1111/j.1532-5415.1991.tb02897.x
- Tan, L. L., Wong, H. B. and Allen, H. (2005). The impact of neuropsychiatric symptoms of dementia on distress in family and professional caregivers in Singapore. *International Psychogeriatrics*, 17, 253-263. doi: 10.1017/s1041610205001523
- Teri, L. (1997). Behavior and caregiver burden: Behavioral problems in patients with Alzheimer disease and its association with caregiver distress. *Alzheimer Disease and Associated Disorders*, 11, 35-38.
- Teri, L., Truax, P., Logsdon, R., Uomoto, J., Zarit, S. and Vitaliano, P. P. (1992). Assessment of behavioral problems in dementia: the revised memory and behavior problems checklist. *Psychology* and Aging, 7, 622. doi: 10.1037/0882-7974.7.4.622
- Vitaliano, P.P., Russo, J., Young, H. M., Becker, J. and Maiuro, R.D. (1991). The screen for caregiver burden. *Gerontologist*. 31,76-83.
- de Vugt, M. E., Riedijk, S. R., Aalten, P., Tibben, A., van Swieten, J. C. and Verhey, F. R. J. (2006). Impact of behavioural problems on spousal caregivers: A comparison between Alzheimer's disease and fronto-temporal dementia. *Dementia and Geriatric Cognitive Disorders*, 22, 35-41. doi:10.1159/000093102
- de Vugt, M.E. et al. (2003). Behavioural disturbances in dementia patients and quality of the marital relationship. *International Journal of Geriatric Psychiatry*, 18, 149-154. doi:10.1002/gps.807
- Waite, A., Bebbington, P., Skelton-Robinson, M., and Orrell, M. (2004). Social factors and depression in carers of people with dementia. *International Journal of Geriatric Psychiatry*, 19, 582-587.doi: http://dx.doi.org/10.1002/gps.1136
- Wang, J., Xiao, L. D., Li, X., De Bellis, A. and Ullah, S. (2015). Caregiver distress and associated factors in dementia care in the community setting in China. *Geriatric Nursing*.
- Yesavage, J. A. *et al.* (1982). Development and validation of a geriatric depression screening scale: a preliminary report. *Journal of Psychiatric Research*, 17, 37-49.doi: http://dx.doi.org/10.1016/0022-3956(82)90033-4
- Zarit, S. H., Orr, N. K. and Zarit, J. M. (1985). *The hidden victims of Alzheimer's disease: Families under stress*. New York: New York University Press. doi:10.1016/j.jalz.2011.05.802

Zarit, S. H., Reever, K. E. and Bach-Peterson, J. (1980). Relatives of the impaired elderly: correlates of feelings of burden. *The Gerontologist*, 20, 649-655. doi:10.1093/geront/20.6.649

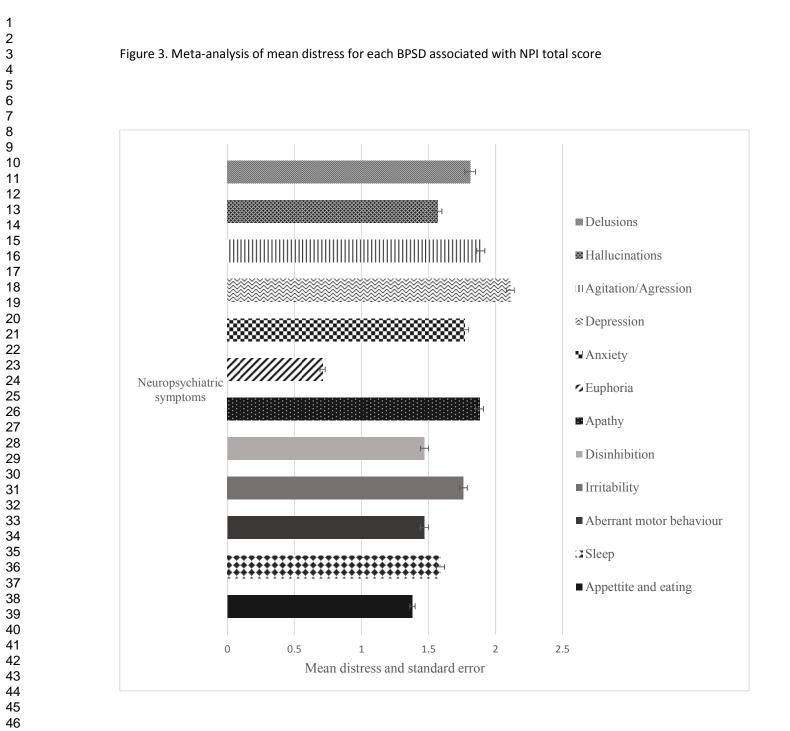






60 Figure 2. Mean distress scores across 16 studies for behaviours on the NPI (total score)

https://mc.manuscriptcentral.com/ipg



Random- effects model (95% CI)

0.567 (0.412 to 0.690)

0.520 (0.198 to 0.791)

0.537 (0.299 to 0.712)

0.564 (0.360-0.717)

0.481 (0.236 to 0.669)

0.480 (0.147 to 0.715)

0.459 (0.351 to 0.540)

0.371 (0.162 to 0.548)

0.691 (0.486 to 0.823)

0.603 (0.437 to 0.730)

0.436 (0.301 to 0.554)

0.442 (0.200 to 0.633)

Pooled correlation coefficient

Test for heterogeneity

0.00 to 86.23

70.81 to 94.82

45.17 to 94.82

29.49 to 90.89

42.03 to 91.99

70.61 to 94.80

0.00 to 84.23

0.00 to 88.33

56.01 to 93.29

3.71 to 88.71

0.00 to 96.82

0.00 to 90.26

Ρ

*p*=0.0643

*p*<0.0001

*p*=0.0022

p=0.0080

*p*=0.0030

*p*<0.0001

*p*=0.4834

*p*=0.0327

p=0.0006

*p*=0.0280

*p*=0.3478

*p*=0.0520

95% CI

 $l^2$  %

58.64

87.71

79.41

74.65

78.45

87.64

0.00

65.74

82.81

67.64

5.32

66.17

N 243 243	Fixed- effects model ( 0.557 (0.462 to 0.640 0.502 (0.399 to 0.532
	•
243	0.502 (0.399 to 0.532
243	0.540 (0.443 to 0.625
243	0.528 (0.429 to 0.615
243	0.482 (0.377 to 0.575
243	0.540 (0.443 to 0.625
243	0.456 (0.351 to 0.554
243	0.357 (0.240 to 0.464
243	0.668 (0.590 to 0.733
243	0.606 (0.518 to 0.681
176	0.438 (0.307 to 0.552
176	0.405 (0.271 to 0.523
	243 243 243 243 243 243 243 176

orrelated with behaviours using NPI total scores

https://mc.manuscriptcentr	al.com/ipg
----------------------------	------------