

► Additional material is published online only. To view please visit the journal online (http://dx.doi.org/10.1136/ injuryprev-2019-043494).

For numbered affiliations see end of article.

Correspondence to

Dr Spencer L James, Institute for Health Metrics and Evaluation, University of Washington, Seattle, WA 98121, USA; spencj@uw.edu

Received 29 September 2019 Revised 29 November 2019 Accepted 6 December 2019



© Author(s) (or their employer(s)) 2020. Re-use permitted under CC BY. Published by BMJ.

To cite: James SL, Castle CD, Dingels ZV, et al. Inj Prev Epub ahead of print: [please include Day Month Year]. doi:10.1136/ injuryprev-2019-043494

Global injury morbidity and mortality from 1990 to 2017: results from the Global Burden of Disease Study 2017

Spencer L James,¹ Chris D Castle,¹ Zachary V Dingels,¹ Jack T Fox,¹ Erin B Hamilton,¹ Zichen Liu,¹ Nicholas L S Roberts,¹ Dillon O Sylte,¹ Nathaniel J Henry,¹ Kate E LeGrand,¹ Ahmed Abdelalim,² Amir Abdoli,³ Ibrahim Abdollahpour,⁴ Rizwan Suliankatchi Abdulkader,⁵ Aidin Abedi,⁶ Akine Eshete Abosetugn,⁷ Abdelrahman I Abushouk,⁸ Oladimeji M Adebayo,⁹ Marcela Agudelo-Botero,¹⁰ Tauseef Ahmad,^{11,12} Rushdia Ahmed,^{13,14} Muktar Beshir Ahmed,¹⁵ Miloud Taki Eddine Aichour, ¹⁶ Fares Alahdab, ¹⁷ Genet Melak Alamene, ¹⁸ Fahad Mashhour Alanezi,¹⁹ Animut Alebel,²⁰ Niguse Meles Alema,²¹ Suliman A Alghnam,²² Samar Al-Hajj,^{23,24} Beriwan Abdulqadir Ali,^{25,26} Saqib Ali,²⁷ Mahtab Alikhani,²⁸ Cyrus Alinia,²⁹ Vahid Alipour,^{30,31} Syed Mohamed Aljunid,^{32,33} Amir Almasi-Hashiani,³⁴ Nihad A Almasri,³⁵ Khalid Altirkawi,³⁶ Yasser Sami Abdeldayem Amer,^{37,38} Saeed Amini,³⁹ Arianna Maever Loreche Amit,^{40,41} Catalina Liliana Andrei,⁴² Alireza Ansari-Moghaddam,⁴³ Carl Abelardo T Antonio,^{44,45} Seth Christopher Yaw Appiah,^{46,47} Jalal Arabloo,³⁰ Morteza Arab-Zozani,⁴⁸ Zohreh Arefi,⁴⁹ Olatunde Aremu,⁵⁰ Filippo Ariani,⁵¹ Amit Arora,^{52,53} Malke Asaad,⁵⁴ Babak Asghari, ⁵⁵ Nefsu Awoke, ⁵⁶ Beatriz Paulina Ayala Quintanilla, ^{57,58} Getinet Ayano, ⁵⁹ Martin Amogre Ayanore, ⁶⁰ Samad Azari, ³⁰ Ghasem Azarian, ⁶¹ Alaa Badawi, ^{62,63} Ashish D Badiye, ⁶⁴ Eleni Bagli, ^{65,66} Atif Amin Baig, ^{67,68} Mohan Bairwa, ^{69,70} Ahad Bakhtiari, ⁷¹ Arun Balachandran, ^{72,73} Maciej Banach, ^{74,75} Mohan Bairwa, ^{57,6} Ahad Bakhtiari, ⁷⁷ Arun Balachandran, ^{72,75} Maciej Banach, ^{74,77} Srikanta K Banerjee, ⁷⁶ Palash Chandra Banik, ⁷⁷ Amrit Banstola, ⁷⁸ Suzanne Lyn Barker-Collo, ⁷⁹ Till Winfried Bärnighausen, ^{80,81} Lope H Barrero, ⁸² Akbar Barzegar, ⁸³ Mohsen Bayati, ⁸⁴ Bayisa Abdissa Baye, ⁸⁵ Neeraj Bedi, ^{86,87} Masoud Behzadifar, ⁸⁸ Tariku Tesfaye Bekuma, ⁸⁹ Habte Belete, ⁹⁰ Corina Benjet, ⁹¹ Derrick A Bennett, ⁹² Isabela M Bensenor, ⁹³ Kidanemaryam Berhe, ⁹⁴ Pankaj Bhardwaj, ^{95,96} Anusha Ganapati Bhat, ⁹⁷ Krittika Bhattacharyya, ^{98,99} Sadia Bibi, ¹⁰⁰ Ali Bijani, ¹⁰¹ Muhammad Shahdaat Bin Sayeed, ^{102,103} Guilherme Borges, ⁹¹ Antonio Maria Borzi, ¹⁰⁴ Soufiane Boufous, ¹⁰⁵ Alexandra Brazinova, ¹⁰⁶ Nikolay Ivanovich Briko, ¹⁰⁷ Shyam S Budhathoki, ¹⁰⁸ Josip Car, ^{109,110} Rosario Cárdenas, ¹¹¹ Félix Carvalho, ¹¹ João Mauricio Castaldelli-Maia, ¹¹³ Carlos A Castañeda-Orjuela, ^{114,115} Giulio Castelpietra, ^{116,117} Ferrán Catalá-López, ^{118,119} Ester Cerin, ^{120,121} Joht S Chandan, ¹²² Wagaye Fentahun Chanie, ¹²³ Soosanna Kumary Chattu, ¹²⁴ Vijay Kumar Chattu, ¹²⁵ Irini Chatziralli, ^{126,127} Neha Chaudhary, ^{128,129} Daniel Youngwhan Cho, ¹³⁰ Mohiuddin Ahsanul Kabir Chowdhury, ^{131,132} Dinh-Toi Chu, ¹³³ Samantha M Colquhoun, ¹³⁴ Maria-Magdalena Constantin, ^{135,136} Vera M Costa, ¹¹² Giovanni Damiani, ^{137,138} Ahmad Daryani, ¹³⁹ Claudio Alberto Dávila-Cervantes, 140 Feleke Mekonnen Demeke, 141 Asmamaw Bizuneh Demis, ^{142,143} Gebre Teklemariam Demoz, ^{144,145} Desalegn Getnet Demsie,²¹ Afshin Derakhshani,¹⁴⁶ Kebede Deribe,^{147,148} Rupak Desai, 149 Mostafa Dianati Nasab, 150 Diana Dias da Silva, 151 Zahra Sadat Dibaji Forooshani, ¹⁵² Kerrie E Doyle, ¹⁵³ Tim Robert Driscoll, ¹⁵⁴

Eleonora Dubljanin,¹⁵⁵ Bereket Duko Adema,^{156,157} Arielle Wilder Eagan,^{158,159} Aziz Eftekhari,^{160,161} Elham Ehsani-Chimeh, ¹⁶² Maysaa El Sayed Zaki, ¹⁶³ Demelash Abewa Elemineh, ¹⁶⁴ Shaimaa I El-Jaafary,² Ziad El-Khatib, ^{165,166} Christian Lycke Ellingsen, ^{167,168} Mohammad Hassan Emamian, ¹⁶⁹ Daniel Adane Endalew, ¹⁷⁰ Sharareh Eskandarieh, ¹⁷¹ Pawan Sirwan Faris, ^{172,173} Andre Faro, ¹⁷⁴ Farshad Farzadfar, ¹⁷⁵ Yousef Fatahi, ¹⁷⁶ Wubalem Fekadu, ^{90,177} Tomas Y Ferede, ¹⁷⁸ Seyed-Mohammad Fereshtehnejad, ^{179,180} Eduarda Fernandes, ¹⁸¹ Pietro Ferrara, ¹⁸² Garumma Tolu Feyissa, ¹⁸³ Irina Filip, ^{184,185} Florian Fischer, ¹⁸⁶ Morenike Oluwatoyin Folayan, ¹⁸⁷ Masoud Foroutan, ¹⁸⁸ Joel Msafiri Francis, ¹⁸⁹ Richard Charles Franklin, ^{190,191} Takeshi Fukumoto, ^{192,193} Biniyam Sahiledengle Geberemariyam, ¹⁹⁴ Abadi Kahsu Gebre, ¹⁹⁵ Ketema Bizuwork Gebremedhin, ¹⁹⁶ Gebreamlak Gebremedhn Gebremeskel, ^{197,198} Berhe Gebremichael, ¹⁹⁹ Getnet Azeze Gedefaw, ^{200,201} Birhanu Geta, ²⁰² Mansour Ghafourifard, ²⁰³ Farhad Ghamari, ²⁰⁴ Ahmad Ghashghaee, ²⁰⁵ Asadollah Gholamian, 206,207 Tiffany K Gill, 208 Alessandra C Goulart, 93,209 Ayman Grada, 210 Michal Grivna, 211 Mohammed Ibrahim Mohialdeen Gubari,²¹² Rafael Alves Guimarães,²¹³ Yuming Guo,^{214,215} Gaurav Gupta,²¹⁶ Juanita A Haagsma,²¹⁷ Nima Hafezi-Nejad,^{218,219} Hassan Haghparast Bidgoli,²²⁰ Brian James Hall,²²¹ Randah R Hamadeh,²²² Samer Hamidi,²²³ Josep Maria Haro,^{224,225} Md Mehedi Hasan,²²⁶ Amir Hasanzadeh, ^{227,228} Soheil Hassanipour, ²²⁹ Hadi Hassankhani, ^{230,231} Hamid Yimam Hassen, ^{232,233} Rasmus Havmoeller, ²³⁴ Khezar Hayat, ^{235,236} Delia Hendrie, ⁵⁹ Fatemeh Heydarpour, ²³⁷ Martha Híjar, ^{238,239} Hung Chak Ho, ²⁴⁰ Chi Linh Hoang, ²⁴¹ Michael K Hole, ²⁴² Ramesh Holla, ²⁴³ Naznin Hossain, ^{244,245} Mehdi Hosseinzadeh, ^{246,247} Sorin Hostiuc, ^{248,249} Guoqing Hu, ²⁵⁰ Segun Emmanuel Ibitoye, ²⁵¹ Olayinka Stephen Ilesanmi, ²⁵² Irena Ilic, ¹⁵⁵ Milena D Ilic, ²⁵³ Leeberk Raja Inbaraj, ²⁵⁴ Endang Indriasih, ²⁵⁵ Seyed Sina Naghibi Irvani,²⁵⁶ Sheikh Mohammed Shariful Islam,^{257,258} M Mofizul Islam,²⁵⁹ Rebecca Q Ivers, ²⁶⁰ Kathryn H Jacobsen, ²⁶¹ Mohammad Ali Jahani, ²⁶² Nader Jahanmehr, ^{263, 264} Rebecca Q Ivers,²⁰⁰ Kathryn H Jacobsen,²⁰¹ Mohammad Ali Jahani,²⁰² Nader Jahanmehr,^{203,204} Mihajlo Jakovljevic,²⁶⁵ Farzad Jalilian,²⁶⁶ Sudha Jayaraman,²⁶⁷ Achala Upendra Jayatilleke,^{268,269} Ravi Prakash Jha,²⁷⁰ Yetunde O John-Akinola,²⁵¹ Jost B Jonas,^{271,272} Nitin Joseph,²⁷³ Farahnaz Joukar,²²⁹ Jacek Jerzy Jozwiak,²⁷⁴ Suresh Banayya Jungari,²⁷⁵ Mikk Jürisson,²⁷⁶ Ali Kabir,²⁷⁷ Rajendra Kadel,²⁷⁸ Amaha Kahsay,⁹⁴ Leila R Kalankesh,²⁷⁹ Rohollah Kalhor,^{280,281} Teshome Abegaz Kamil,²⁸² Tanuj Kanchan,²⁸³ Neeti Kapoor,⁶⁴ Manoochehr Karami,²⁸⁴ Amir Kasaeian,^{285,286} Hagazi Gebremedhin Kassaye,²¹ Taras Kavetskyy,^{287,288} Hafte Kahsay Kebede,²⁸⁹ Peter Njenga Keiyoro,²⁹⁰ Abraham Getachew Kelbore,²⁹¹ Bayew Kelkay,²⁹² Yousef Saleh Khader,²⁹³ Morteza Abdullatif Khafaie,²⁹⁴ Nauman Khalid,²⁹⁵ Ibrahim A Khalil,²⁹⁶ Rovshan Khalilov,²⁹⁷ Mohammad Khammarnia,²⁹⁸ Ejaz Ahmad Khan,²⁹⁹ Maseer Khan,³⁰⁰ Tripti Khanna, ^{301,302} Habibolah Khazaie, ³⁰³ Fatemeh Khosravi Shadmani, ³⁰⁴ Roba Khundkar, ³⁰⁵ Daniel N Kiirithio, ³⁰⁶ Young-Eun Kim, ³⁰⁷ Daniel Kim, ³⁰⁸ Yun Jin Kim, ³⁰⁹ Adnan Kisa, ³¹⁰ Sezer Kisa, ³¹¹ Hamidreza Komaki, ^{312,313} Shivakumar K M Kondlahalli, ³¹⁴ Vladimir Andreevich Korshunov, ¹⁰⁷ Ai Koyanagi,^{315,316} Moritz U G Kraemer,^{317,318} Kewal Krishan,³¹⁹ Burcu Kucuk Bicer,^{320,321} Nuworza Kugbey, ^{322,323} Vivek Kumar, ³²⁴ Nithin Kumar, ²⁷³ G Anil Kumar, ³²⁵ Manasi Kumar, ^{326,327} Girikumar Kumaresh, ³²⁸ Om P Kurmi, ^{327,329} Oluwatosin Kuti, ³³⁰ Carlo La Vecchia, ³³¹ Faris Hasan Lami, ³²² Prabhat Lamichhane,³³³ Justin J Lang,³³⁴ Van C Lansingh,^{335,336} Dennis Odai Laryea,³³⁷ Savita Lasrado,³³⁸ Arman Latifi,³³⁹ Paolo Lauriola,³⁴⁰ Janet L Leasher,³⁴¹ Shaun Wen Huey Lee,^{342,343} Tsegaye Lolaso Lenjebo,³⁴⁴ Miriam Levi,^{51,345} Shanshan Li,²¹⁴ Shai Linn,³⁴⁶ Xuefeng Liu,³⁴⁷ Alan D Lopez,^{1,348,349} Paulo A Lotufo,³⁵⁰ Raimundas Lunevicius,^{351,352} Ronan A Lyons,³⁵³ Mohammed Madadin,³⁵⁴ Muhammed Magdy Abd El Razek,³⁵⁵ Narayan Bahadur Mahotra,³⁵⁶ Marek Majdan,³⁵⁷ Azeem Majeed,³⁵⁸ Jeadran N Malagon-Rojas,^{359,360} Venkatesh Maled,^{361,362} Reza Malekzadeh,^{363,364} Deborah Carvalho Malta,³⁶⁵ Navid Manafi,^{366,367} Amir Manafi,³⁶⁸ Ana-Laura Manda,³⁶⁹ Narayana Manjunatha,³⁷⁰ Fariborz Mansour-Ghanaei,²²⁹ Borhan Mansouri,³⁷¹ Mohammad Ali Mansournia,³⁷² Joemer C Maravilla,³⁷³ Lyn M March,³⁷⁴ Amanda J Mason-Jones,³⁷⁵ Seyedeh Zahra Masoumi,³⁷⁶ Benjamin Ballard Massenburg, ¹³⁰ Pallab K Maulik, ^{377,378} Gebrekiros Gebremichael Meles, ³⁷⁹ Addisu Melese,¹⁴¹ Zeleke Aschalew Melketsedik,³⁸⁰ Peter T N Memiah,³⁸¹ Walter Mendoza,³⁸²

Original research

Ritesh G Menezes, ³⁸³ Meresa Berwo Mengesha, ³⁸⁴ Melkamu Merid Mengesha, ³⁸⁵ Tuomo J Meretoja, ^{386,387} Atte Meretoja, ^{388,389} Hayimro Edemealem Merie, ¹⁶⁴ Tomislav Mestrovic, ^{390,391} Bartosz Miazgowski, ³⁹² Tomasz Miazgowski, ³⁹³ Ted R Miller, ^{59,394} GK Mini, ^{395,396} Andreea Mirica, ^{397,398} Erkin M Mirrakhimov, ^{399,400} Mehdi Mirzaei-Alavijeh, ²⁶⁶ Prasanna Mithra, ²⁷³ Babak Moazen, ^{401,402} Masoud Moghadaszadeh, ^{403,404} Efat Mohamadi, ⁴⁰⁵ Yousef Mohammad, ⁴⁰⁶ Karzan Abdulmuhsin Mohammad, ^{407,408} Aso Mohammad Darwesh, ⁴⁰⁹ Naser Mohammad Gholi Mezerji, ⁴¹⁰ Abdollah Mohammadian-Hafshejani, ⁴¹¹ Milad Mohammadoo-Khorasani, ⁴¹² Reza Mohammadpourhodki, ⁴¹³ Shafiu Mohammed, Jemal Abdu Mohammed, ⁴¹⁵ Farnam Mohebi, ^{175,416} Mariam Molokhia, ⁴¹⁷ Lorenzo Monasta, ⁴¹⁸ Yoshan Moodley, ⁴¹⁹ Mahmood Moosazadeh, ⁴²⁰ Masoud Moradi, ⁴²¹ Ghobad Moradi, ^{422,423} Maziar Moradi-Lakeh, ⁴²⁴ Farhad Moradpour, ⁴²² Lidia Morawska, ⁴²⁵ Ilais Moreno Velásquez, ⁴²⁶ Naho Morisaki, ⁴²⁷ Shane Douglas Morrison, ¹³⁰ Tilahun Belete Mossie, ⁹⁰ Atalay Goshu Muluneh, ⁴²⁸ Srinivas Murthy,⁴²⁹ Kamarul Imran Musa,⁴³⁰ Ghulam Mustafa,^{431,432} Ashraf F Nabhan,^{433,434} Ahamarshan Jayaraman Nagarajan, ^{435,436} Gurudatta Naik,⁴³⁷ Mukhammad David Naimzada,^{438,439} Farid Najafi,⁴⁴⁰ Vinay Nangia,⁴⁴¹ Bruno Ramos Nascimento,⁴⁴² Morteza Naserbakht,^{424,443} Vinod Nayak,⁴⁴⁴ Duduzile Edith Ndwandwe,⁴⁴⁵ Ionut Negoi,^{446,447} Josephine W Ngunjiri,⁴⁴⁸ Cuong Tat Nguyen,⁴⁴⁹ Huong Lan Thi Nguyen,⁴⁴⁹ Rajan Nikbakhsh,^{450,451} Dina Nur Anggraini Ningrum,^{452,453} Chukwudi A Nnaji,^{445,454} Peter S Nyasulu,⁴⁵⁵ Felix Akpojene Ogbo,¹¹² Onome Bright Oghenetega,⁴⁵⁶ In-Hwan Oh,⁴⁵⁷ Emmanuel Wandera Okunga,⁴⁵⁸ Andrew T Olagunju,^{459,460} Tinuke O Olagunju,⁴⁶¹ Ahmed Omar Bali,⁴⁶² Obinna E Onwujekwe,⁴⁶³ Kwaku Oppong Asante,^{464,465} Heather M Orpana,^{466,467} Erika Ota,⁴⁶⁸ Nikita Otstavnov,^{438,469} Stanislav S Otstavnov,^{438,470} Mahesh P A,⁴⁷¹ Jagadish Rao Padubidri,⁴⁷² Smita Pakhale,⁴⁷³ Keyvan Pakshir,⁴⁷⁴ Songhomitra Panda-Jonas,⁴⁷⁵ Eun-Kee Park,⁴⁷⁶ Sangram Kishor Patel, ^{477,478} Ashish Pathak, ^{165,479} Sanghamitra Pati, ⁴⁸⁰ George C Patton, ^{481,482} Kebreab Paulos, ⁴⁸³ Amy E Peden, ^{191,484} Veincent Christian Filipino Pepito, ⁴⁸⁵ Jeevan Pereira, ⁴⁸⁶ Hai Quang Pham, ⁴⁴⁹ Michael R Phillips, ^{487,488} Marina Pinheiro, ⁴⁸⁹ Roman V Polibin, ⁴⁹⁰ Suzanne Polinder, ²¹⁷ Hossein Poustchi, ³⁶³ Swayam Prakash, ⁴⁹¹ Dimas Ria Angga Pribadi, ⁴⁹² Parul Puri, ⁴⁹³ Zahiruddin Quazi Syed, ⁹⁶ Mohammad Rabiee, ⁴⁹⁴ Navid Rabiee, ⁴⁹⁵ Amir Radfar, ^{496,497} Anwar Rafay, ⁴⁹⁸ Ata Rafiee, ⁴⁹⁹ Alireza Rafiei, ^{500,501} Fakher Rahim, ^{502,503} Siavash Rahimi, ⁵⁰⁴ Vafa Rahimi-Movaghar, ⁵⁰⁵ Alleza Kaller, ¹ Fakiler Kallini, ¹ Slavash Kallini, ¹ Vala Kallini, ¹ Vala Kallini-Movaghar, Muhammad Aziz Rahman, ^{506,507} Ali Rajabpour-Sanati, ⁵⁰⁸ Fatemeh Rajati, ⁴²¹ Ivo Rakovac, ⁵⁰⁹ Kavitha Ranganathan, ⁵¹⁰ Sowmya J Rao, ⁵¹¹ Vahid Rashedi, ⁵¹² Prateek Rastogi, ⁵¹³ Priya Rathi, ⁵¹⁴ Salman Rawaf, ^{358,515} Lal Rawal, ⁵¹⁶ Reza Rawassizadeh, ⁵¹⁷ Vishnu Renjith, ⁵¹⁸ Andre M N Renzaho, ^{519,520} Serge Resnikoff, ⁵²¹ Aziz Rezapour, ⁵²² Ana Isabel Ribeiro, ⁵²³ Jennifer Rickard, ^{524,525} Carlos Miguel Rios González, 526,527 Luca Ronfani, 418 Gholamreza Roshandel, 363,528 Anas M Saad, 529 Carlos Ivilguei Kios Gonzalez, ^{550,527} Luca Rontani, ¹¹⁰ Gholamreza Roshandel, ^{505,526} Anas M Saad, ⁵²⁹ Yogesh Damodar Sabde, ⁵³⁰ Siamak Sabour, ⁵³¹ Basema Saddik, ⁵³² Saeed Safari, ⁵³³ Roya Safari-Faramani, ⁵³⁴ Hamid Safarpour, ⁵³⁵ Mahdi Safdarian, ^{505,536} S Mohammad Sajadi, ⁵³⁷ Payman Salamati, ⁵⁰⁵ Farkhonde Salehi, ⁵³⁸ Saleh Salehi Zahabi, ^{539,540} Marwa R Rashad Salem, ⁵⁴¹ Hosni Salem, ⁵⁴² Omar Salman, ^{543,544} Inbal Salz, ⁵⁴⁵ Abdallah M Samy, ⁵⁴⁶ Juan Sanabria, ^{547,548} Lidia Sanchez Riera, ^{549,550} Milena M Santric Milicevic, ^{551,552} Abdur Razzaque Sarker, ⁵⁵³ Arash Sarveazad, ⁵⁵⁴ Brijesh Sathian, ^{555,556} Monika Sawhney, ⁵⁵⁷ Susan M Sawyer, ^{558,559} Sonia Saxena, ⁵⁶⁰ Mehdi Sayyah, ⁵⁶¹ David C Schwebel, ⁵⁶² Soraya Seedat, ⁵⁶³ Subramanian Senthilkumaran, ⁵⁶⁴ Sadaf G Sepanlou, ^{363,364} Seyedmojtaba Seyedmousavi, ⁵⁶⁵ Feng Sha ⁵⁶⁶ Faramarz Shaahmadi ⁵⁶⁷ Saeed Shababi ⁵⁶⁸ Maccood Ali Shaikh ⁵⁶⁹ Feng Sha,⁵⁶⁶ Faramarz Shaahmadi,⁵⁶⁷ Saeed Shahabi,⁵⁶⁸ Masood Ali Shaikh,⁵⁶⁹ Mehran Shams-Beyranvand,⁵⁷⁰ Morteza Shamsizadeh,⁵⁷¹ Mahdi Sharif-Alhoseini,⁵⁰⁵ Hamid Sharifi,⁵⁷² Aziz Sheikh,^{573,574} Mika Shigematsu,⁵⁷⁵ Jae II Shin,^{576,577} Rahman Shiri,⁵⁷⁸ Soraya Siabani,^{579,580} Inga Dora Sigfusdottir,^{581,582} Pankaj Kumar Singh,⁵⁸³ Jasvinder A Singh,^{584,585} Dhirendra Narain Sinha,^{586,587} Catalin-Gabriel Smarandache,^{588,589} Emma U R Smith,^{590,591} Amin Soheili,^{592,593} Bija Soleymani,²³⁷ Ali Reza Soltanian, ⁵⁹⁴ Joan B Soriano, ^{595,596} Muluken Bekele Sorrie, ⁵⁹⁷ Ireneous N Soyiri, ^{598,599} Dan J Stein, ^{600,601} Mark A Stokes, ⁶⁰² Mu'awiyyah Babale Sufiyan, ⁶⁰³ Hafiz Ansar Rasul Suleria, ⁶⁰⁴ Bryan L Sykes, ⁶⁰⁵ Rafael Tabarés-Seisdedos, ^{606,607} Karen M Tabb, ⁶⁰⁸ Biruk Wogayehu Taddele, ⁶⁰⁹

Degena Bahrey Tadesse, ^{197,610} Animut Tagele Tamiru, ⁶¹¹ Ingan Ukur Tarigan, ²⁵⁵ Yonatal Mesfin Tefera, ^{612,613} Arash Tehrani-Banihashemi, ^{424,614} Merhawi Gebremedhin Tekle, ¹⁹⁹ Gebretsadkan Hintsa Tekulu, ⁶¹⁵ Ayenew Kassie Tesema, ⁶¹⁶ Berhe Etsay Tesfay, ⁶¹⁷ Rekha Thapar, ²⁷³ Asres Bedaso Tilahune, ⁶¹⁸ Kenean Getaneh Tlaye, ¹⁴² Hamid Reza Tohidinik, ^{372,572} Roman Topor-Madry, ^{619,620} Bach Xuan Tran, ⁶²¹ Khanh Bao Tran, ^{622,623} Jaya Prasad Tripathy, ⁶²⁴ Alexander C Tsai, ^{625,626} Lorainne Tudor Car, ⁶²⁷ Saif Ullah, ⁶²⁸ Irfan Ullah, ^{629,630} Maida Umar, ⁶³¹ Bhaskaran Unnikrishnan, ²⁷³ Era Upadhyay, ⁶³² Olalekan A Uthman, ⁶³³ Pascual R Valdez, ^{634,635} Tommi Juhani Vasankari, ⁶³⁶ Narayanaswamy Venketasubramanian, ^{637,638} Francesco S Violante, ^{639,640} Vasily Vlassov, ⁶⁴¹ Yasir Waheed, ⁶⁴² Girmay Teklay Weldesamuel, ¹⁹⁷ Andrea Werdecker, ^{643,644} Taweewat Wiangkham, ⁶⁴⁵ Haileab Fekadu Wolde, ⁴²⁸ Dawit Habte Woldeyes, ⁶⁴⁶ Dawit Zewdu Wondafrash, ^{647,648} Temesgen Gebeyehu Wondmeneh, ⁴¹⁵ Adam Belay Wondmieneh, ^{196,649} Ai-Min Wu, ⁶⁵⁰ Rajaram Yadav, ⁴⁹³ Ali Yadollahpour, ⁶⁵¹ Yuichiro Yano, ⁶⁵² Sanni Yaya, ⁶⁵³ Vahid Yazdi-Feyzabadi, ^{654,655} Paul Yip, ^{656,657} Engida Yisma, ⁶⁵⁸ Naohiro Yonemoto, ⁶⁵⁹ Seok-Jun Yoon, ³⁰⁷ Yoosik Youm, ⁶⁶⁰ Mustafa Z Younis, ^{661,662} Zabihollah Yousefi, ^{663,664} Yong Yu, ⁶⁶⁵ Chuanhua Yu, ^{666,667} Hasan Yusefzadeh, ²⁹ Telma Zahirian Moghadam, ^{30,668} Zoubida Zaidi, ⁶⁶⁹ Sojib Bin Zaman, ^{131,670} Mohammad Zamani, ⁶⁷¹ Maryam Zamanian, ³⁴ Hamed Zandian, ^{668,672} Ahmad Zarei, ⁶⁷³ Fatemeh Zare, ⁶⁷⁴ Zhi-Jiang Zhang, ⁶⁷⁵ Yunquan Zhang, ^{676,677} Sanjay Zodpey, ⁶⁷⁸ Lalit Dandona, ^{1,325,349} Rakhi Dandona, ^{1,325} Louisa Degenhardt, ^{1,679} Samath Dhamminda Dharmaratne, ^{1,349, 680} Simon I Hay, ^{1,349} Ali H Mokdad, ^{1,349}

SUMMARY

Background Past research in population health trends has shown that injuries form a substantial burden of population health loss. Regular updates to injury burden assessments are critical. We report Global Burden of Disease (GBD) 2017 Study estimates on morbidity and mortality for all injuries.

Methods We reviewed results for injuries from the GBD 2017 study. GBD 2017 measured iniury-specific mortality and years of life lost (YLLs) using the Cause of Death Ensemble model. To measure non-fatal injuries, GBD 2017 modelled injury-specific incidence and converted this to prevalence and years lived with disability (YLDs). YLLs and YLDs were summed to calculate disability-adjusted life years (DALYs). Findings In 1990, there were 4 260 493 (4 085 700 to 4 396 138) iniury deaths, which increased to 4 484 722 (4 332 010 to 4 585 554) deaths in 2017, while age-standardised mortality decreased from 1079 (1073 to 1086) to 738 (730 to 745) per 100000. In 1990, there were 354 064 302 (95% uncertainty interval: 338 174 876 to 371 610 802) new cases of injury globally, which increased to 520 710 288 (493 430 247 to 547 988 635) new cases in 2017. During this time, agestandardised incidence decreased non-significantly from 6824 (6534 to 7147) to 6763 (6412 to 7118) per 100000. Between 1990 and 2017, age-standardised DALYs decreased from 4947 (4655 to 5233) per 100 000 to 3267 (3058 to 3505).

Interpretation Injuries are an important cause of health loss globally, though mortality has declined between 1990 and 2017. Future research in injury burden should focus on prevention in high-burden populations, improving data collection and ensuring access to medical care.

INTRODUCTION

Injury burden assessments are a critical component of population health measurement. Across the global landscape of population health research, injuries are unique in that they are almost universally avertable yet can cause death or disability at any age. Even common injuries such as concussion resulting from falls,

violence or road injuries may cause longer term sequelae, and injuries such as spinal cord injuries or limb amputations can cause long-term disability.¹ As a result, injuries are recognised as being a source of lost health and human capital that could be averted with improved safety and prevention programmes as well as ensuring access to care resources.² Across geographies, certain injuries such as envenomation may be relevant in specific locations where venomous creatures live, while injuries such as those occurring from adverse medical events are an increasing area of research in higher income areas of the world.^{3–5} Bolstering such programmes, however, requires detailed measurement of when, where and to whom injuries are occurring, necessitating focused research studies to add insight and context to broader geographical trends. Across all domains of injury prevention research, it is important to measure the causes of injury, such as road injuries, and the resulting disability, such as fractures, burns or traumatic brain injury, that can occur as a result. Such detailed measurement lends perspective for understanding burden and anticipating resources needed to care for and hopefully prevent future injury burden. Detailed measurements and assessments of this nature are critical for empowering policy makers and health system planners to appropriately plan and invest for mitigating future health loss from injuries. Reducing injury burden is an important component in global efforts such as the Sustainable Development Goal 3 to 'ensure healthy lives and promote wellbeing for all at all ages'.⁶

While some research has focused on a certain type of injury or outcome from injury or specific area of the world,⁷⁻¹⁰ it has become important in an era of more sophisticated population health measurement to measure health loss from injuries comprehensively with detailed fatal and non-fatal estimates for different ages, sexes, across time periods and accounting for multiple different types of morbidity that can occur in an injury. Previously published literature on global injury burden through 2015 has provided comprehensive measurements of health loss due to injuries but still require regular updates to help inform research and policy, as new years of estimates are added and as new injuries and injury outcomes are incorporated.¹¹ Comprehensive research of this nature shows how injury burden varies dynamically by age, sex, year, area of the world and type of injury, and hence, it is important to maintain close monitoring of injury burden every year in all parts of the world. In addition, as new datasets and statistical modelling methods become available, producing regular updates to burden estimation also ensures that results are as accurate as possible.

While the burden of injuries is widely studied and monitored through various methods of research, the Global Burden of Diseases, Injuries, and Risk Factors (GBD) Study is the only study framework that routinely provides estimates of morbidity and mortality from an exhaustive list of injuries in all areas of the world across ages and sexes. The most recent update to GBD was published in 2018 and provided morbidity and mortality estimates for 30 mutually exclusive causes of injury for 195 countries from 1990 to 2017.¹²⁻¹⁷ As part of this regular update, new datasets on cause of death and incidence are incorporated into the study, and additional geographical detail is added to better measure heterogeneity in burden estimates at a subnational level. In addition, updates such as reporting both nature of injury and cause of injury (described in more detail below) are incorporated. In this study, we describe key components in the GBD injury methodology and provide results from key trends in injury burden in terms of incidence, prevalence, years lived with disability (YLDs), cause-specific mortality, years of life lost (YLLs) and disability-adjusted life years (DALYs) by country, age groups, sex, year and injury type.

METHODS

The methods and results in this study are the same as are provided in GBD capstone publications, and a detailed description of GBD data and methods used for all processes related to GBD 2017 is provided in associated studies.¹²⁻¹⁷ Overall, GBD methods are also summarised in online supplementary appendix 1. Below, we summarise the specific methods used for measurement of injuries morbidity and mortality in GBD 2017.

Key components of GBD study design

The GBD study incorporates several key components to allow for internally consistent estimates across all burden measures and metrics. First, population is measured to ensure consistent denominators for all population-level measurement. Second, allcause mortality is measured using demographic methods. Third, cause-specific mortality for a mutually exclusive, collectively exhaustive hierarchy of diseases and injuries is measured, such that every death has one underlying cause of death and such that estimates for every possible cause of death are included, which requires the use of residual causes like 'other transport injuries'. This results in the sum of cause-specific mortality equalling total all-cause mortality. Fourth, non-fatal health loss is measured for individuals living with a disease or injury that detracts from their full health status. Fifth, a composite measure of mortality and morbidity is computed. These steps are conducted within an age, sex and location hierarchy constructed such that demographic detail is available but where all estimates are internally consistent with all other estimates. GBD produces estimates for all causes, ages, sexes, years and locations. Risk factors and attributable burden for different are also measured, but those results are not included in this study.

Case definition and cause hierarchy

The GBD case definition for an injury death is a death where the injury was the underlying cause of death. For example, if an individual falls on ice and sustains an epidural haematoma and dies after a seizure, the fall is the underlying cause. If an individual sustains a myocardial infarction and then falls and sustains the same epidural haematoma, then the myocardial infarction is the underlying cause of death. For non-fatal injuries, we define a case as an injury that warranted medical care. For example, if an individual slips and falls but does not sustain any bodily injury, it is not considered an injury. Online supplementary appendix table 1 provides the International Classification of Disease (ICD) codes used to identify causes of injury.

Cause-specific mortality estimation

Cause-specific mortality from injuries is measured using the Cause of Death Ensemble model (CODEm). CODEm is described in more detail elsewhere; a summary of its use for injuries is as follows.¹⁸ First, all available data that can be used for cause of death estimation are identified. For injuries, this includes vital registration, verbal autopsy, police records, mortuary data and census data. These data are processed for use in the GBD cause and demographic hierarchy via a series of data processing steps including a process whereby ill-defined causes of death are reassigned to true underlying causes of death, which is described in more detail elsewhere but essentially is the process by which illdefined causes of death are reclassified to causes of death in the GBD cause hierarchy.^{19 20} Next, a cause-specific mortality model is developed for each one of the 30 different causes of injury. For example, falls are modelled differently than road injuries, though both use the same CODEm modelling architecture. For each cause of injury, covariates that may be associated with the cause are identified and added as candidate covariates. CODEm runs different combinations of models using different covariates and outcome variables, specifically cause fraction models and causespecific mortality rate models. Ensembles of models are also conducted to test performance of overall models formed from submodels. Once all models have been run, the top-performing models are selected based on out-of-sample predictive validity, wherein the model makes predictions on data that were not included in developing the model. The top-performing models are then weighted according to performance, and the final estimates form the penultimate estimate for cause-specific mortality from that injury. Those estimates are then adjusted to fit within the all-cause mortality estimate, so that cause-specific deaths sum up to the overall mortality estimate for each population and demographic. YLLs are computed as the cause-specific mortality rate at a given age multiplied by the residual life expectancy at that age, which is based on the observed maximum global life expectancy.

Non-fatal injury estimation

Non-fatal injury estimation is also described in more detail in GBD literature. Key components in this process are as follows. First, data on incidence of non-fatal injury causes (eg, road injuries) is obtained from the GBD collaborator network and other injury research groups and researchers around the world. Data are cleaned and organised according to GBD study guidelines. Next, incidence of each cause of injury is modelled in DisMod-MR 2.1, which is a Bayesian meta-analysis tool used extensively in GBD research. Incidence estimates of injuries requiring medical care for each cause of injury then stream through an analytical pipeline. During this process, injury incidence is split into

inpatient and outpatient to account for the different severity that is expected to occur. The coefficient that determines this split is derived from locations where both inpatient and outpatient data are available. After this, we measure the proportion of each cause of injury that leads to one of 47 different natures of injury using clinical data where both cause and nature are coded as well a Dirichlet statistical modelling process. Based on these steps, the incidence of each cause is also split into incidence of each cause-nature, which is the proportion of a given cause's incidence leading to some specific nature of injury being the most severe injury sustained as estimated by the Dirichlet regression. These estimates are then converted to short-term and long-term injuries based on probability of each injury becoming long term, as determined by long-term follow-up injury surveys.²¹⁻²⁷ For short-term injuries, incidence is converted to prevalence based on multiplying incidence by an expected duration of injury as determined by physicians and injury experts involved in the GBD study. For long-term injuries, incidence is converted to prevalence using differential equations that take into account the increased mortality for certain types of injury, for example, traumatic brain injury.¹ Disability weights as derived elsewhere in the GBD study are then used to measure disability based on nature of injury.²⁸ These measures are then summed across natures of injury for each cause to calculate YLDs. Each of these steps is conducted for every cause, age, sex, year and location in the GBD study design. Associated literature provides more detail on each of these steps.^{12–17}

DALY measurement

DALYs are calculated by summing YLLs and YLDs for each cause, age, sex, year and location.

Uncertainty measurement

Uncertainty is measured at each step of the analytical process based on the sample size, SE or original uncertainty interval (UI) from each input to the study. Uncertainty is propagated through each step of the analysis by maintaining distributions of 1000 draws on which each analytical step is conducted. Final 95% UIs are determined based on the 25th and 975th values of the ordered values across draws.

Code and results

Steps of the analytical process were conducted in Python version 2.7, Stata V.13.1 or R version 3.3. All steps of the analytical process are available online at ghdx.healthdata.org. This study reports a subset of measures and metrics for every cause of injury. All results and results with additional detail by age, sex, year and location can be downloaded at ghdx.healthdata.org.

Guidelines for Accurate and Transparent Health Estimates Reporting (GATHER) statement

This study is adherent with guidelines from the GATHER (described in more detail in online supplementary appendix 2).²⁹

RESULTS

Online supplementary appendix table 2 shows age-standardised incidence, prevalence, YLDs, deaths, YLLs and DALYs in 2017 by country as well as percentage change and UI from 1990 for each metric. Online supplementary appendix table 3 shows allage numbers (ie, not divided by population) of incidence, prevalence, YLDs, deaths, YLLs and DALYs in 2017 by country as well as percentage change from 1990 and UI for each metric. In some instances, the UI for the per cent change crosses zero,

Global trends in overall injury burden

In terms of fatal outcomes, deaths due to all injuries increased from 4 260 493 (4 085 700 to 4 396 138) in 1990 to 4 484 722 (4 332 010 to 4 585 554) in 2017, while YLLs decreased from 232 104 206 (219 920 058 to 241 973 733) to 195 231 148 (188 807 653 to 199 825 464) and age-standardised mortality rates decreased from 1079 (1073 to 1086) to 738 (730 to 745) per 100 000. In terms of non-fatal outcomes, all-injury incidence (new cases) increased from 354 064 302 (338 174 876 to 371 610 802) in 1990 to 520 710 288 (493 430 247 to 547 988 635) in 2017, and YLDs increased from 37 452 031 (27 805 854 to 49 010 103) to 57 174 469 (42 073 855 to 75 427 036), while age-standardised incidence rates decreased non-significantly from 6824 (6534 to 7147) to 6763 (6412 to 7118) per 100 000. In terms of DALYs, age-standardised DALY rates decreased from 4947 (4655 to 5233) per 100 000 in 1990 to 3267 (3058 to 3505) in 2017.

Figure 1 shows age-standardised DALY rates by country for 2017. While certain countries—specifically, Syria, Central African Republic and Iraq—have much higher DALY rates than most other countries, there still exists considerable heterogeneity across countries that are not among these countries with the highest burden. South Sudan, Somalia and Yemen have much higher injury burden than much of the rest of the world, for example, with age-standardised DALY rates of 7391.51 per 100 000 (6536.44 to 8440.14), 7364.66 per 100 000 (6143.11 to 8960.58) and 7297.88 per 100 000 (6525.7 to 8438.15), respectively. Papua New Guinea also demonstrates high all-injury burden with 6803.33 DALYs per 100 000 (5652.2 to 8040.89) in 2017.

Figure 2 presents deaths as a stacked graph for overall injury groups and population from 1990 to 2017 with labelled fatal discontinuities, defined as changes in deaths due to sudden, unexpected spikes in mortality that depart from the underlying mortality trend.¹³ Although population has steadily increased in the 28 years of the study, deaths per year due to injuries have remained relatively consistent over time. Natural disasters, such as earthquakes, have caused pronounced spikes in unintentional injuries deaths, while conflict and genocide have caused spikes in deaths in the interpersonal violence injury category.

All-injury YLDs and YLLs by country in 2017

Figure 3 shows the percentage of total all-age, combined-sex YLDs by country in 2017. This figure shows several geographical patterns that help depict the non-fatal burden of injuries globally in terms of their relative contribution to overall disability. First, the percentage of total disability caused by injuries varies widely by country. Mauritius experiences only 3.04% (2.79% to 3.29%) of non-fatal burden from injuries, while Slovenia experiences 19.11% (17.11% to 21.27%) of non-fatal burden from injuries. In other words, if all disability in these two populations is combined in 2017, there is over sixfold variation in how much of this disability was caused by injuries. These patterns also reflect burden from non-injury conditions, since locations with higher burden from communicable disease may have correspondingly lower proportion due to injuries. As an extension of

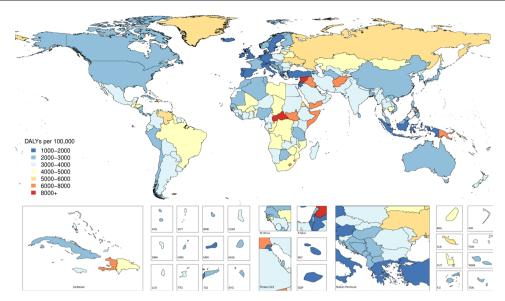


Figure 1 Age-standardised DALY rates by country, 2017. DALYs, disability-adjusted life years.

these geographical trends, this map makes it evident that there are striking regional patterns in non-fatal injury burden. Eastern and Central Europe and Central Asia as well as Australasia have a notably higher percentage of total non-fatal burden from injuries than countries in other regions, while these percentages are relatively lower in most areas of Africa, the Americas and areas of South, East and Southeast Asia. To some extent, this map also reflects the underlying burden from non-injury causes, too, since areas of the world with high non-fatal disability from conditions such as anaemia, communicable diseases and other types of health loss could have correspondingly higher percentages of disability from these conditions instead of injuries. This map also shows examples of positive deviations from global trends; Indonesia, for example, has a relatively low percentage of non-fatal health loss due to injuries compared with many other countries.

Figure 4 similarly shows the percentage of total all-age, combined-sex YLLs by country in 2017. This figure interestingly shows how mortality patterns demonstrate different geographical trends than the non-fatal burden, as depicted in figure 2, though it should be noted that YLLs will also be disproportionately higher in younger populations, all else being equal. In particular, the locations with the highest percentage of YLLs due to injuries are in certain countries in North Africa and the Middle East, including Syria, where 59.51% (56.59% to 62.35%) of YLLs were due to injuries in 2017, and Iraq, where 41.34% of YLLs were due to injuries in 2017. Areas of

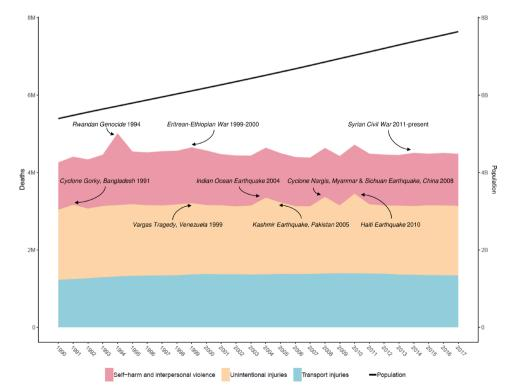


Figure 2 Global deaths for level 2 injuries and population from 1990 to 2017 with labelled fatal discontinuities.

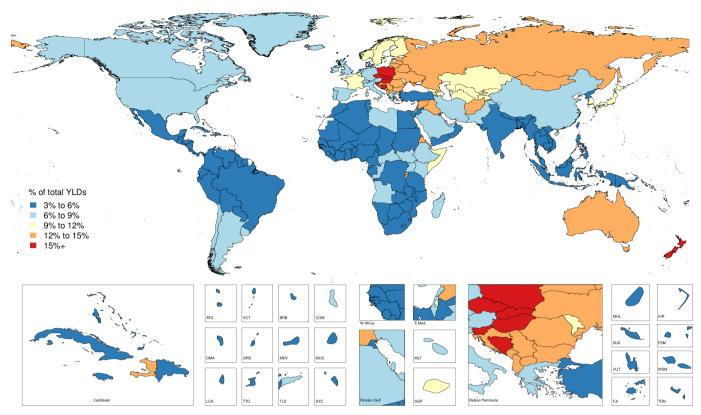


Figure 3 Percentage of YLDs in all ages due to injuries in 2017. YLDs, years lived with disability.

Latin America including Venezuela, Honduras and Belize also have a relatively high percentage of total YLLs due to injuries. Conversely, certain areas of the world also demonstrate a relatively low percentage of total YLLs due to injuries, specifically, certain countries in Africa such as Nigeria and Madagascar have relatively lower percentages, though this also reflects relatively higher mortality from other non-injury causes in these countries.

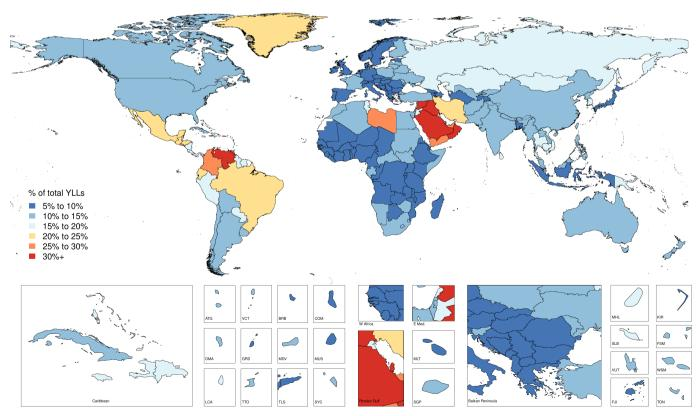


Figure 4 Percentage of YLLs in all ages due to injuries in 2017. YLLs, years of life lost.

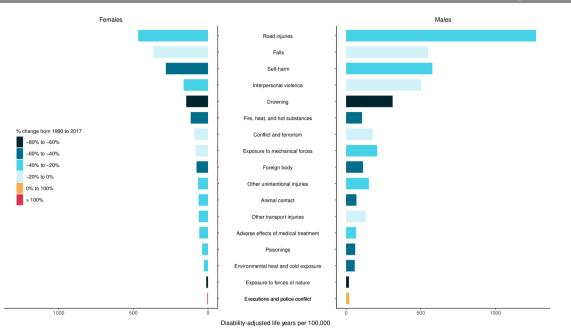


Figure 5 Age-standardised DALY rates by sex for injuries in level 3 of the GBD cause hierarchy in 2017 and percentage change from 1990 to 2017. DALY, disability-adjusted life year; GBD, Global Burden of Disease.

Cause-specific DALY rates by sex

Figure 5 shows cause-specific DALY rates by sex for 17 injuries in 2017 as well as percentage change from 1990 to 2017 by cause and sex. The black and dark blue bars show causes with greater relative improvement over the time period of this study, while lighter blue, orange and red show injuries that have had lesser improvements, no improvements or increasing burden over time.

In 2017, men experienced higher age-standardised DALY rates than women for all injuries except fire, heat and hot substances. The most marked differences, where DALY rates for men are more than double those of women, can be seen in self-harm, interpersonal violence, road injuries, other transport injuries, exposure to mechanical forces, environmental heat and cold exposure, and executions and police violence. Road injuries (1272 (1209 to 1331) per 100 000), self-harm (577 (525 to 604)) and falls (550 (462 to 653)) were the causes with the highest DALY rates for men in 2017. Women had the highest DALY rates due to the same injuries, but at a lesser magnitude, with rates of 467 (432 to 502) per 100 000 for road injuries, 367 (304 to 442) for falls and 282 (268 to 293) for self-harm.

The causes with the largest decreases in DALY rates for men from 1990 to 2017 were exposure to forces of nature (72.4% (63.8% to 79.1%)), drowning (62.7% (58.8% to 65.4%)) and fire, heat and hot substances (43.6% (26.4% to 49.9%)). For women, exposure to forces of nature (72.8% (63.8% to 79.6%)), drowning (65.8% (58.6% to 69.2%)) and self-harm (50.8% (48.2% to 55.9%)) had the largest decreases in DALY rates. The only increases in DALY rates were seen in executions and police conflict for both women (298.0% (257.1% to 389.0%)) and men (46.4% (31.2% to 173.0%)).

Comparative regional DALY rates in 2017

Figure 6 shows a heatmap of the number of standard deviations (SD) above or below the mean of a row (ie, a Z-score) of age-standardised DALY rates for select injuries by GBD region in 2017. For example, the figure shows that the rate of agestandardised DALYs in Eastern Europe is approximately three SD higher than the across mean age-standardised DALY rates of environmental heat and cold exposure across all regions.

Poisonings is also a cause with an age-standardised DALY rate that is approximately three SD higher than in other regions. Positive deviance is seen in high-income Asia Pacific for road injuries, where age-standardised DALYs are one SD lower than the mean across regions. Conversely, Central sub-Saharan Africa has age-standardised DALY rates that are two SD higher than the mean across regions. This figure also demonstrates how certain causes have relatively less variation across regions, for example, most regions do not deviate from the mean age-standardised DALY rates across regions for exposure to forces of nature, with the exception of the Caribbean, which had an age-standardised DALY rate that was approximately four SD above the mean across regions in 2017. Oceania and Eastern Europe stand out as having higher DALY rates for select injuries than other regions, while East Asia, high-income Asia Pacific, high-income North America, Western Europe and Southern Latin America experienced less than average burden of injuries in 2017.

DISCUSSION

Measuring, understanding and acting on the global burden of injuries should be considered a foundational component of population health research. While this study has reviewed injury burden trends from GBD 2017, it is also evident that these trends are sufficiently different by injury type and geography that it becomes difficult to succinctly generalise the findings in this study. Nevertheless, this study reveals themes and principles germane to the state of global injury burden in 2017 that are relevant to injury burden and prevention research.

First, it should be recognised that despite global population growth with increases in injury cases and deaths, agestandardised death rates from injuries declined from 1990 to 2017. More research into successful improvements for specific injuries in specific countries should be more investigated to help guide efforts towards future improvements. In general terms, the reduction in injury mortality likely represent the combined effects of improvements in healthcare systems, investments in injury prevention programmes and, in certain circumstances, safety improvement such as vehicle safety testing, helmet, seatbelt

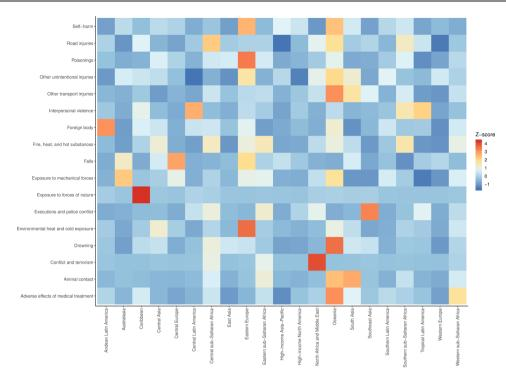


Figure 6 Heatmap showing the Z-score of age-standardised mean DALY rates for select injuries by GBD region in 2017. GBD, Global Burden of Disease.

and drinking and driving laws. While burden trends across all diseases and injuries vary by geography and time, these improvements in injury burden are generally consistent with reporting of communicable and non-communicable disease trends reported in GBD 2017.

Despite improvements in terms of rates, however, it is important to consider the impact of absolute injury burden in younger and adult ages on the social capital and workforce in

What is already known on the subject

- Injury burden globally varies across many dimensions but remains as an important component of global health loss. Regular updates in injury burden measurement are critical.
- Injuries can be largely preventable, but prevention efforts must be guided by up-to-date estimates of injury burden that can be used on an age-specific, sex-specific, year-specific, location-specific and injury-specific basis.

What this study adds

- This study incorporates updated data and methods that were used in Global Burden of Disease 2017 with updated burden estimates for the year 2017, as well as newly available results in terms of nature of injury.
- Global age-standardised mortality and disability-adjusted life years decreased between 1990 and 2017. Decreases in agestandardised incidence were not statistically significant.
- Trends over time vary depending on the specific injury, sex and location.
- Injury burden in a population can be radically affected by war, civil conflict and natural disasters.

a country. Second, in reviewing temporal trends in figure 2, it becomes evident that war and conflict and environmental disasters can cause profound increases in deaths over a short period of time. This unfortunate and tragic reality should be made more broadly visible as issues such as war, conflict and climate change continue to threaten the populations of the 21st century. Third, sex differentials in the burden of different injury types are large, with men experiencing significantly higher burden from the four leading causes of injury DALYs in 2017. Preventive research and focused interventions into why this is occurring in road injuries, falls, self-harm, interpersonal violence and drowning is critical. It is also critical to address injuries such as fire, heat and hot substance and sexual violence where females experience greater burden and to better understand the factors that drive sex differences. As a fourth theme, we observed that there are cases of both positive and negative deviance from cross-region trends for each injury, as shown in figure 6, which appear to occur even outside of expected differences by income group. For example, understanding why high-income Asia Pacific and Western Europe are performing better than high-income North America in road injury burden could help improve road injury burden even in this higher income setting.

Beyond these four themes, there are evidently a great deal of nuances and specific outcomes to measure and understand in future injury research. While every cause of health loss in a population is important to measure and understand, injuries are unique in that understanding burden requires investigation of an array of circumstances such as infrastructure, the built environment, rates of interpersonal violence in a population and individual behaviours such as alcohol intoxication or drug use. The findings in this paper also demonstrate how it is critical to measure and understand the spectrum of health loss due to injuries ranging from relatively silent injuries to injuries that profoundly affect functional status. An incident as elemental as a trip and fall can lead to profoundly disabling health consequences such as spinal cord injury, which can have lifelong disability. The disability caused by shorter term injuries, such as an arm fracture, in addition to causing suffering and disability, can cause loss of human capital.³⁰ While this study focused more on the causes of injury as defined in the GBD cause hierarchy, future GBD studies should focus also on depicting the distribution of nature of injury results to better understand how these types of disability affect an individual's functional status. Such analyses become increasingly meaningful as research emerges on, for example, the increased risk of dementia that traumatic brain injury patients may experience.³¹ The findings in this paper also demonstrate how measuring injury burden necessitates review of the population factors that affect injury risk. For example, an event as disastrous as an earthquake may have radically different impacts on a population depending on infrastructure and access to care resources. Understanding how populations can protect themselves against future, unanticipated catastrophe could lead to averted death and disability in the future. As was shown in figure 2, catastrophic events both in terms of natural disasters and war and conflict can significantly add to the death and disability experienced by a population in a short period of time.

The geographical trends shown in this paper are also critical to review and understand by the broader global health community. As shown in figure 6, considerable heterogeneity exists across regions for certain causes. While vehicles were driven in nearly every populated area of earth in 2017, this study shows that different regions of the world have markedly different rates of death and disability resulting from road injuries, underscoring the importance of measuring and understanding the effects of specific factors on injury burden.³² It is not necessarily surprising to observe that countries or regions with relatively lower healthcare access and quality, less road safety infrastructure and lower utilisation of vehicles with modern safety standards would have higher rates of road injuries DALYs. The question that extends from this observation, however, is the extent to which burden from this type of injury cause could be avoided were every country to have the safety and prevention factors available in higher income settings. The injury and safety research communities should consider future investigation of counterfactual analyses to better measure and understand the impact that road safety legislation, modernisation of roads and vehicles and improving first response medical care could have on road injury burden, as an example, though parallel examples can be developed for other injury causes as well. This research could help cost-effectiveness analyses and guide investment in safer infrastructure.

These observations converge on a common theme: much of the injury burden may be largely preventable and understanding the success or failure of different prevention efforts should be a prioritised area of health research. Moreover, it is critical for there to be continued engagement across different areas of the world for the purposes of discussing effective and ineffective injury prevention strategies. Dialogue focused on findings across injury prevention efforts via forums such as global safety conferences as well as studies published in research journals should continue to help policy makers and public health planners make strategic investments for preventing future injury burden.³³ In addition, more research into the cause of injury and resulting bodily injury and environmental and contextual features where injuries occur such type of road in a road injury or fires in factories versus in residences may provide further insight into preventing future injury burden.

Known limitations of injury burden estimation in the GBD framework have been reported previously in peer-reviewed

literature.^{1 11 13 16} Generally, identified limitations include data sparsity and correspondingly greater uncertainty in certain geographies, limited geographical coverage of data informing longterm disability estimates and cause-nature relationships, and potential reporting biases for injuries such as self-harm and interpersonal violence. These limitations have been discussed in the aforementioned literature, and this overview study was additionally limited in scope due to the extensive size of the GBD cause hierarchy and location hierarchy. Indeed, over 1400 different cause-nature combinations are available for reporting in the GBD cause hierarchy, and future research would benefit from examining results in the detailed cause hierarchy and across the detailed location, age and sex hierarchy. The GBD Study platform and collaborator network provide a constructive collaborative platform on which future assessments can be conducted and published.

CONCLUSION

Injury burden is complex but foundational in formulating global health loss. We have identified four broad trends in global injury burden that converge on the principle that injuries should be considered largely preventable but that detailed burden estimates through recent years are a critical global resource to inform meaningful policy. It will be important accurate measurement to continue into the future to guide injury prevention policy.

Author affiliations

 1 Institute for Health Metrics and Evaluation, University of Washington, Seattle, WA, USA

²Department of Neurology, Cairo University, Cairo, Egypt

³Department of Parasitology and Mycology, Jahrom University of Medical Sciences, Jahrom, Iran

⁴Neuroscience Research Center, Isfahan University of Medical Sciences, Isfahan, Iran ⁵Department of Public Health, Ministry of Health, Riyadh, Saudi Arabia

⁶Department of Orthopaedic Surgery, University of Southern California, Los Angeles, CA, USA

⁷Department of Public Health, Debre Berhan University, Debre Berhan, Ethiopia ⁸Cardiovascular Medicine, Ain Shams University, Abbasia, Egypt

⁹Department of Medicine, University College Hospital, Ibadan, Ibadan, Nigeria ¹⁰School of Medicine Center for Politics, Population and Health Research, National Autonomous University of Mexico, Mexico City, Mexico

¹¹Department of Epidemiology and Health Statistics, Southeast University Nanjing, Nanjing, China

¹²Department of Microbiology, Hazara University Mansehra, Mansehra, Pakistan

¹³James P Grant School of Public Health, BRAC University, Dhaka, Bangladesh
 ¹⁴Health Systems and Population Studies Division, International Centre for Diarrhoeal Disease Research, Bangladesh, Dhaka, Bangladesh

¹⁵Department of Epidemiology, Jimma University, Jimma, Ethiopia

¹⁶Higher National School of Veterinary Medicine, Algiers, Algeria

¹⁷Evidence Based Practice Center, Mayo Clinic Foundation for Medical Education and Research, Rochester, MN, USA

¹⁸School of Health Sciences, Madda Walabu University, Bale Goba, Ethiopia
¹⁹Department of Computer Sciences, Imam Abdulrehman Bin Faisal University, Dammam, Saudi Arabia

- ²⁰Department of Nursing, Debre Markos University, Debre Markos, Ethiopia
- ²¹Department of Pharmacy, Adigrat University, Adigrat, Ethiopia

²²Department of Population Health Research, King Abdullah International Medical Research Center, Riyadh, Saudi Arabia

²³Faculty of Health Sciences - Health Management and Policy, American University of Beirut, Beirut, Lebanon

²⁴British Columbia Injury Research Prevention Unit, British Columbia Children's Hospital Research Institute, Vancouver, BC, Canada

²⁵Medical Technical Institute, Erbil Polytechnic University, Erbil, Iraq

²⁶Faculty of Pharmacy, Ishik University, Erbil, Iraq

²⁷Department of Information Systems, College of Economics and Political Science, Sultan Qaboos University, Muscat, Oman

²⁸School of Health Management and Information Sciences, Department of Health Services Management, Iran University of Medical Sciences, Tehran, Iran

²⁹Department of Health Care Management and Economics, Urmia University of Medical Science, Urmia, Iran

³⁰Health Management and Economics Research Center, Iran University of Medical Sciences, Tehran, Iran

Original research

³¹Health Economics Department, Iran University of Medical Sciences, Tehran, Iran ³²Department of Health Policy and Management, Kuwait University, Safat, Kuwait ³³International Centre for Casemix and Clinical Coding, National University of Malaysia, Bandar Tun Razak, Malaysia

³⁴Department of Epidemiology, Arak University of Medical Sciences, Arak, Iran ³⁵Physiotherapy Department, The University of Jordan, Amman, Jordan ³⁶King Saud University, Riyadh, Saudi Arabia

³⁷Clinical Practice Guidelines Unit, King Saud University, Riyadh, Saudi Arabia ³⁸Alexandria Center for Evidence-Based Clinical Practice Guidelines, Alexandria University, Alexandria, Egypt

³⁹Health Services Management Department, Arak University of Medical Sciences, Arak, Iran

⁴⁰Department of Epidemiology and Biostatistics, University of the Philippines Manila, Manila, Philippines

⁴¹Online Programs for Applied Learning, Johns Hopkins University, Baltimore, MD, USA ⁴²Carol Davila University of Medicine and Pharmacy, Bucharest, Romania

⁴³Department of Epidemiology and Biostatistics, Health Promotion Research Center, Zahedan, Iran ⁴⁴Department of Health Policy and Administration, University of the Philippines

Manila, Manila, Philippines

⁴⁵Department of Applied Social Sciences, Hong Kong Polytechnic University, Hong Kong, China

⁴⁶Department of Sociology and Social Work, Kwame Nkrumah University of Science and Technology, Kumasi, Ghana

Center for International Health, Ludwig Maximilians University, Munich, Germany ⁴⁸Social Determinants of Health Research Center, Birjand University of Medical Sciences, Birjand, Iran

¹⁹Department of Health Promotion and Education, Tehran University of Medical Sciences, Tehran, Iran

⁵⁰School of Health Sciences, Birmingham City University, Birmingham, UK

⁵¹Regional Centre for the Analysis of Data on Occupational and Work-related Injuries and Diseases, Local Health Unit Tuscany Centre, Florence, Italy ⁵²School of Science and Health, Western Sydney University, Sydney, New South

Wales, Australia

⁵³Oral Health Services, Sydney Local Health District, Sydney, New South Wales, Australia

⁵⁴Department of Plastic Surgery, University of Texas, Houston, TX, USA

⁵⁵Department of Microbiology, Hamedan University of Medical Sciences, Azad Tabriz University, Iran

⁵⁶Department of Nursing, Wolaita Sodo University, Wolaita Sodo, Ethiopia

⁵⁷The Judith Lumley Centre, La Trobe University, Melbourne, VIC, Australia

⁵⁸General Office for Research and Technological Transfer, Peruvian National Institute of Health, Lima, Peru

⁵⁹School of Public Health, Curtin University, Perth, WA, Australia

⁶⁰Department of Health Policy Planning and Management, University of Health and Allied Sciences, Ho, Ghana

⁶¹Department of Environmental Health Engineering, Hamadan University of Medical Sciences, Hamadan, Iran ⁶²Public Health Risk Sciences Division, Public Health Agency of Canada, Toronto,

Ontario, Canada

⁶³Department of Nutritional Sciences, University of Toronto, Toronto, Ontario, Canada ⁶⁴Department of Forensic Science, Government Institute of Forensic Science, Nagpur, India

⁶⁵Department of Ophthalmology, University Hospital of Ioannina, Ioannina, Greece ⁶⁶Institute of Molecular Biology & Biotechnology, Foundation for Research & Technology, Ioannina, Greece

⁶⁷Biochemistry Unit, Universiti Sultan Zainal Abidin, Kuala Terengganu, Malaysia ⁶⁸School of Health Sciences, Univeristi Sultan Zainal Abidin, Kuala Terengganu, Malavsia

⁶⁹Institute of Health Management Research, Indian Institute of Health Management Research University, Jaipur, India

^DDepartment of Epidemiology, Johns Hopkins University, Baltimore, MD, USA ⁷¹Health Policy And Management Department, Tehran University of Medical Sciences, Tehran, Iran

⁷²Department of Demography, University of Groningen, Groningen, Netherlands ⁷³Population Research Centre, Institute for Social and Economic Change, Bengaluru, India

⁷⁴Department of Hypertension, Medical University of Lodz, Lodz, Poland ⁷⁵Polish Mothers' Memorial Hospital Research Institute, Lodz, Poland

⁷⁶School of Health Sciences, Walden University, Minneapolis, MN, USA

⁷⁷Department of Noncommunicable Diseases, Bangladesh University of Health Sciences (BUHS), Dhaka, Bangladesh ⁷⁸Department of Research, Public Health Perspective Nepal, Pokhara-Lekhnath

Metropolitan City, Nepal

⁹School of Psychology, University of Auckland, Auckland, New Zealand

⁸⁰Heidelberg Institute of Global Health (HIGH), Heidelberg University, Heidelberg, Germany

⁸¹T H Chan School of Public Health, Harvard University, Boston, MA, USA ⁸²Department of Industrial Engineering, Pontifical Javeriana University, Bogota, . Colombia

⁸³Occupational Health Department, Kermanshah University of Medical Sciences, . Kermanshah. Iran

⁸⁴Health Human Resources Research Center, Shiraz University of Medical Sciences, Shiraz, Iran

⁸⁵Department of Public Health, Ambo University, Ambo, Ethiopia

⁸⁶Department of Community Medicine, Gandhi Medical College Bhopal, Bhopal, India ⁸⁷Jazan University, Jazan, Saudi Arabia

⁸⁸Social Determinants of Health Research Center, Lorestan University of Medical Sciences, Khorramabad, Iran

⁸⁹Institute of Health Sciences, School of Public Health, Wollega University, Nekemte, Ethiopia

⁹⁰Department of Psychiatry, Bahir Dar University, Bahir Dar, Ethiopia

⁹¹Department of Epidemiology and Psychosocial Reseach, Ramón de la Fuente Muñiz National Institute of Psychiatry, Mexico City, Mexico

⁹²Nuffield Department of Population Health, University of Oxford, Oxford, UK ⁹³Department of Internal Medicine, University of São Paulo, São Paulo, Brazil

⁹⁴Department of Nutrition and Dietetics, Mekelle University, Mekelle, Ethiopia ⁹⁵Department of Community Medicine and Family Medicine, All India Institute of

Medical Sciences, Jodhpur, India

⁹⁶Department of Community Medicine, Datta Meghe Institute of Medical Sciences, Wardha, India ⁹⁷Department of Internal Medicine, University of Massachusetts Medical School,

Springfield, MA, USA ⁹⁸Department of Statistical and Computational Genomics, National Institute of

Biomedical Genomics, Kalyani, India

⁹Department of Statistics, University of Calcutta, Kolkata, India

¹⁰⁰Institute of Soil and Environmental Sciences, University of Agriculture, Faisalabad, Faisalabad, Pakistan

¹⁰¹Social Determinants of Health Research Center, Babol University of Medical Sciences, Babol, Iran

¹⁰²National Centre for Epidemiology and Population Health, Australian National University, Canberra, ACT, Australia

¹⁰³Department of Clinical Pharmacy and Pharmacology, University of Dhaka, Dhaka,

Bangladesh ¹⁰⁴Department of Clinical and Experimental Medicine, University of Catania, Catania, Italy

¹⁰⁵ Transport and Road Safety (TARS) Research Department, University of New South Wales, Sydney, New South Wales, Australia

³⁶Institute of Epidemiology, Comenius University, Bratislava, Slovakia

¹⁰⁷Department of Epidemiology and Evidence Based Medicine, I M Sechenov First Moscow State Medical University, Moscow, Russia

¹⁰⁸Research Department, Golden Community, Kathmandu, Nepal

¹⁰⁹Centre for Population Health Sciences, Nanyang Technological University, Singapore

¹¹⁰Ğlobal eHealth Unit, Imperial College London, London, UK

¹¹¹Department of Population and Health, Metropolitan Autonomous University, Mexico City, Mexico

¹¹²Research Unit on Applied Molecular Biosciences (UCIBIO), University of Porto, Porto, Portugal

³Department of Psychiatry, University of São Paulo, São Paulo, Brazil

¹¹⁴Colombian National Health Observatory, National Institute of Health, Bogota, Colombia

¹⁵Epidemiology and Public Health Evaluation Group, National University of Colombia, Bogota, Colombia

¹¹⁶Primary Care Services Area, Central Health Directorate, Region Friuli Venezia Giulia, Trieste, Italy

⁷Department of Medicine (DAME), University of Udine, Udine, Italy

¹¹⁸National School of Public Health, Carlos III Health Institute, Madrid, Spain ¹¹⁹Clinical Epidemiology Program, Ottawa Hospital Research Institute, Ottawa, ON, Canada

¹²⁰Mary MacKillop Institute for Health Research, Australian Catholic University, Melbourne, VIC, Australia

¹²¹School of Public Health. University of Hong Kong. Hong Kong. China

¹²²Institute of Applied Health Research, University of Birmingham, Birmingham, UK

¹²³Department of Gynecology and Obstetrics, University of Gondar, Gondar, Ethiopia ¹²⁴Department of Public Health, Texila American University, Georgetown, Guyana

¹²⁵Department of Medicine, University of Toronto, Toronto, Canada

¹²⁶2nd Department of Ophthalmology, University of Athens, Haidari, Greece

¹²⁷Ophthalmology Private Practice Office, Independent Consultant, Athens, Greece

¹²⁸Department of Pediatrics, Harvard University, Boston, MA, USA

¹²⁹Department of Neonatology, Beth Israel Deaconess Medical center, Boston, MA,

USA ¹³⁰Department of Surgery, Division of Plastic and Reconstructive Surgery, University of Washington, Seattle, WA, USA

¹³¹Maternal and Child Health Division, International Centre for Diarrhoeal Disease

Research, Bangladesh, Dhaka, Bangladesh 132 Department of Epidemiology and Biostatistics, University of South Carolina, Columbia, SC, USA

¹³³Faculty of Biology, Hanoi National University of Education, Hanoi, Vietnam ¹³⁴Research School of Population Health, Australian National University, Action, ACT, Australia

¹³⁵Department of Dermatology, Carol Davila University of Medicine and Pharmacy, Bucharest, Romania

¹³⁶2nd Department of Dermatology, Colentina Clinical Hospital, Bucharest, Romania ¹³⁷Department of Dermatology, Case Western Reserve University, Cleveland, OH, USA

¹³⁸Department of Dermatology, University of Milan, Milan, Italy

¹³⁹Toxoplasmosis Research Center, Mazandaran University of Medical Sciences, Sari, Iran

¹⁴⁰Population and Development, Facultad Latinoamericana de Ciencias Sociales Mexico, Mexico City, Mexico

¹⁴¹Department of Medical Laboratory Sciences, Bahir Dar University, Bahir Dar, Ethiopia ¹⁴²Department of Nursing, Woldia University, Woldia, Ethiopia

¹⁴³School of Nursing, Jimma University, Jimma, Ethiopia

¹⁴⁴School of Pharmacy, Aksum University, Aksum, Ethiopia

¹⁴⁵Addis Ababa University, Addis Ababa, Ethiopia

146 Immunology Research Center, Tabriz University of Medical Sciences, , Iran ¹⁴⁷Department of Global Health and Infection, Brighton and Sussex Medical School,

Brighton, UK ¹⁴⁸School of Public Health, Addis Ababa University, Addis Ababa, Ethiopia

¹⁴⁹Division of Cardiology, Atlanta Veterans Affairs Medical Center, Decatur, GA, USA

¹⁵⁰Department of Epidemiology, Shiraz University of Medical Sciences, Shiraz, Iran ¹⁵¹Faculty of Pharmacy, University of Porto, Porto, Portugal

¹⁵²Tehran University of Medical Sciences, Tehran, Iran

¹⁵³School of Health and Biomedical Sciences, Royal Melbourne Institute of

Technology University, Bundoora, VIC, Australia ¹⁵⁴Sydney School of Public Health, University of Sydney, Sydney, NSW, Australia ¹⁵⁵Faculty of Medicine, University of Belgrade, Belgrade, Serbia

¹⁵⁶Public Health Department, Hawassa University, Hawassa, Ethiopia

¹⁵⁷Curtin University, Perth, WA, Australia

¹⁵⁸Department of Global Health and Social Medicine, Harvard University, Boston, MA, ÚSA

¹⁵⁹Department of Social Services. Tufts Medical Center, Boston, MA, USA ¹⁶⁰Department of Pharmacology and Toxicology, Maragheh University of Medical Sciences, Maragheh, Iran

¹⁶¹Department of Pharmacology and Toxicology, Tabriz University of Medical Sciences, Tabriz, Iran

¹⁶²National Institute for Health Researches. Tehran University of Medical Sciences. Tehran, Iran

⁶³Department of Clinical Pathology, Mansoura University, Mansoura, Egypt ¹⁶⁴Department of Statistics, Debre Markos University, Debre Markos, Ethiopia

¹⁶⁵Department of Public Health Sciences, Karolinska Institutet, Stockholm, Sweden ¹⁶⁶World Health Programme, Université du Québec en Abitibi-Témiscamingue, Rouyn-

Noranda, QC, Canada ⁶⁷Department of Pathology, Stavanger University Hospital, Stavanger, Norway ¹⁶⁸Norwegian Institute of Public Health, Oslo, Norway

¹⁶⁹Ophthalmic Epidemiology Research Center, Shahroud University of Medical Sciences, Shahroud, Iran

Department of Midwifery, Wolkite University, Wolkite, Ethiopia

¹⁷¹Multiple Sclerosis Research Center, Tehran University of Medical Sciences, Tehran, Iran ¹⁷²Biology Department, Salahaddin University-Erbil, Erbil, Iraq Iniversity of Salahaddin University of Salahaddin University

¹⁷³Biology and Biotechnolaniogy"L Spallanzani", University of Pavia, Pavia, Italy ¹⁷⁴Department of Psychology, Federal University of Sergipe, Sao Cristovao, Brazil ¹⁷⁵Non-communicable Diseases Research Center, Tehran University of Medical Sciences, Tehran, Iran ¹⁷⁶Pharmaceutical Nanotechnology, Tehran University of Medical Sciences, Tehran,

Iran

¹⁷⁷Department of Psychiatry, Addis Ababa University, Addis Ababa, Ethiopia

¹⁷⁸Nursing Department, Hawassa University, Hawassa, Ethiopia

¹⁷⁹Department of Neurobiology, Karolinska Institutet, Stockholm, Sweden ¹⁸⁰Division of Neurology, University of Ottawa, Ottawa, ON, Canada

¹⁸¹REQUIMTE/LAQV, University of Porto, Porto, Portugal

¹⁸²Research Centre on Public Health (CESP), University of Milan Bicocca, Monza, Italy ¹⁸³Department of Health Education & Behavioral Sciences, Jimma University, Jimma,

Ethiopia ¹⁸⁴Psychiatry Department, Kaiser Permanente, Fontana, CA, USA

¹⁸⁵School of Health Sciences, A T Still University, Mesa, AZ, USA

¹⁸⁶Department of Population Medicine and Health Services Research, Bielefeld University, Bielefeld, Germany

¹⁸⁷Department of Child Dental Health, Obafemi Awolowo University, Ile-Ife, Nigeria

¹⁸⁸Abadan School of Medical Sciences, Abadan University of Medical Sciences,

Abadan, Iran ¹⁸⁹Department of Family Medicine and Primary Care, University of the Witwatersrand, Johannesburg, South Africa

¹⁹⁰College of Public Health, Medical and Veterinary Science, James Cook University, Douglas, QLD, Australia

⁹¹Royal Life Saving Society, Sydney, NSW, Australia

¹⁹²Department of Dermatology, Kobe University, Kobe, Japan

¹⁹³Gene Expression & Regulation Program, The Wistar Institute, Philadelphia, PA, USA ¹⁹⁴Public Health Department, Madda Walabu University, Bale-Robe, Ethiopia

¹⁹⁵School of Pharmacy, Mekelle University, Mekelle, Ethiopia

¹⁹⁶Department of Nursing and Midwifery, Addis Ababa University, Addis Ababa, Ethiopia

¹⁹⁷Department of Nursing, Aksum University, Aksum, Ethiopia

¹⁹⁸Department of Nursing, Mekelle University, Mekelle, Ethiopia

¹⁹⁹School of Public Health, Haramaya University, Harar, Ethiopia

200 Bahir Dar University, Bahir Dar, Ethiopia

²⁰¹Haramava University, Dire Dawa, Ethiopia

²⁰²Department of Pharmacy, Wollo University, Dessie, Ethiopia

²⁰³Department of Medical Surgery, Tabriz University of Medical Sciences, Tabriz, Iran

²⁰⁴Occupational Health Department, Arak University of Medical Sciences, Arak, Iran ²⁰⁵Department of Health Services Management, Iran University of Medical Sciences, Tehran Iran

²⁰⁰⁶Science and Research Branch, Islamic Azad University, Tehran, Iran

²⁰⁷Young Researchers and Elite Club, Rasht Branch, Islamic Azad University, Rasht,

Iran ²⁰⁸Adelaide Medical School, University of Adelaide, Adelaide, SA, Australia ²⁰⁹Center for Clinical and Epidemiological Research, University of São Paulo, Sao

Paulo, Brazil

⁰Department of Dermatology, Boston University, Boston, MA, USA ²¹¹Institute of Public Health, United Arab Emirates University, Al Ain, United Arab Emirates

²¹²Technical College of Health, Sulaimani Polytechnic University, Sulaimani, Irag ²¹³Instituto de Patologia Tropical e Saúde Pública, Federal University of Goias, Goiânia, Brazil

²¹⁴School of Public Health and Preventive Medicine, Monash University, Melbourne, VIC. Australia

²¹⁵Department of Epidemiology and Biostatistics, Zhengzhou University, Zhengzhou, China

²¹⁶Non-Communicable Diseases (NCD), World Health Organization (WHO), New Delhi, India

²¹⁷Department of Public Health, Erasmus University Medical Center, Rotterdam, Netherlands

²¹⁸Department of Radiology and Radiological Sciences, Johns Hopkins University, Baltimore, MD, USA

²¹⁹School of Medicine, Tehran University of Medical Sciences, Tehran, Iran

²²⁰Institute for Global Health, University College London, London, UK

²²¹Global and Community Mental Health Research Group, University of Macau, Macao, China

²²²Department of Family and Community Medicine, Arabian Gulf University, Manama, Bahrain

²²³School of Health and Environmental Studies, Hamdan Bin Mohammed Smart University, Dubai, United Arab Emirates

²²⁴Biomedical Research Networking Center for Mental Health Network (CiberSAM), Madrid, Spain

²²⁵Research and Development Unit, San Juan de Dios Sanitary Park, Sant Boi de Llobregat, Spain

²²⁶Institute for Social Science Research, The University of Queensland, Indooroopilly, QLD, Australia

⁷Department of Microbiology, Maragheh University of Medical Sciences, Maragheh,

Iran 228 Department of Microbiology, Tehran University of Medical Sciences, Tehran, Iran ²²⁹Gastrointestinal and Liver Disease Research Center, Guilan University of Medical

Sciences, Rasht, Iran ²³⁰School of Nursing and Midwifery, Tabriz University of Medical Sciences, Tabriz, Iran ²³¹Independent Consultant, Tabriz, Iran

²³²Department of Public Health, Mizan-Tepi University, Tepi, Ethiopia ²³³Unit of Epidemiology and Social Medicine, University Hospital Antwerp, Wilrijk,

Belgium ²³⁴Department of Clinical Sciences, Karolinska University Hospital, Stockholm,

Sweden ²³⁵Institute of Pharmaceutical Sciences, University of Veterinary and Animal Sciences, Lahore, Pakistan

²³⁶Department of Pharmacy Administration and Clinical Pharmacy, Xian Jiaotong University, Xian, China

²³⁷Medical Biology Research Center, Kermanshah University of Medical Sciences, Kermanshah, Iran

²³⁸Research Coordination, AC Environments Foundation, Cuernavaca, Mexico

²³⁹CISS. National Institute of Public Health, Cuernavaca, Mexico

²⁴⁰Department of Urban Planning and Design, University of Hong Kong, Hong Kong, China

²⁴¹Center of Excellence in Behavioral Medicine, Nguyen Tat Thanh University, Ho Chi Minh City, Vietnam

²⁴²Department of Pediatrics, Dell Medical School, University of Texas Austin, Austin, τχ μς

²⁴³Kasturba Medical College, Manipal Academy of Higher Education, Manipal, India ²⁴⁴Department of Pharmacology and Therapeutics, Dhaka Medical College, Dhaka, Bangladesh

²⁴⁵Department of Pharmacology, Bangladesh Industrial Gases Limited, Tangail, Bangladesh

²⁴⁶Department of Computer Engineering, Islamic Azad University, Tehran, Iran

²⁴⁷Computer Science Department, University of Human Development, Sulaymaniyah, Irag

²⁴⁸Department of Legal Medicine and Bioethics, Carol Davila University of Medicine

Nigeria

²⁵³Department of Epidemiology, University of Kragujevac, Kragujevac, Serbia

²⁵⁴Department of Family Medicine, Bangalore Baptist Hospital, Bangalore, India ²⁵⁵Center for Health Resource and Services Research and Development, National Institute of Health Research & Development, Jakarta, Indonesia

²⁵⁶Research Institute for Endocrine Sciences, Shahid Beheshti University of Medical Sciences, Tehran, Iran ²⁵⁷Institute for Physical Activity and Nutrition, Deakin University, Burwood, VIC,

Australia ²⁵⁸Sydney Medical School, University of Sydney, Sydney, NSW, Australia ²⁵⁹School of Psychology and Public Health, La Trobe University, Bundoora, Melbourne, VIC. Australia

²⁶⁰School of Public Health and Community Medicine, University of New South Wales,

Sydney, Australia ²⁶¹Department of Global and Community Health, George Mason University, Fairfax, VA, USA

²⁶²Faculty of Medicine, Babol University of Medical Sciences, Babol, Iran ²⁶³School of Management and Medical Education, Shahid Beheshti University of Medical Sciences, Tehran, Iran

²⁶⁴Safety Promotion and Injury Prevention Research Center, Shahid Beheshti University of Medical Sciences, Tehran, Iran

²⁶⁵Department for Health Care and Public Health. I M Sechenov First Moscow State Medical University, Moscow, Russia

²⁶⁶Social Development & Health Promotion Research Center, Kermanshah University of Medical Sciences, Kermanshah, Iran

⁵⁷Department of Surgery, Virginia Commonwealth University, Richmond, VA, USA ²⁶⁸Institute of Medicine, University of Colombo, Colombo, Sri Lanka

²⁶⁹Faculty of Graduate Studies, University of Colombo, Colombo, Sri Lanka

²⁷⁰Department of Community Medicine, Banaras Hindu University, Varanasi, India

²⁷¹Department of Ophthalmology, Heidelberg University, Mannheim, Germany ²⁷²Beijing Ophthalmology & Visual Science Key Laboratory, Beijing Tongren Hospital,

Beijing, China ²⁷³Department of Community Medicine, Kasturba Medical College, Manipal Academy

of Higher Education, Mangalore, India 274Department of Family Medicine and Public Health, University of Opole, Opole, Poland

²⁷⁵School of Health Sciences, Savitribai Phule Pune University, Pune, India

²⁷⁶Institute of Family Medicine and Public Health, University of Tartu, Tartu, Estonia ²⁷⁷Minimally Invasive Surgery Research Center, Iran University of Medical Sciences,

Tehran, Iran ²⁷⁸Personal Social Services Research Unit, London School of Economics and Political Science, London, UK

²⁷⁹Department of Medical Informatics, Tabriz University of Medical Sciences, Tabriz, Iran

²⁸⁰Social Determinants of Health Research Center, Research Institute for Prevention of Non-Communicable Diseases, Qazvin University of Medical Sciences, Qazvin, Iran

²⁸¹Health Services Management Department, Qazvin University of Medical Sciences, Qazvin, Iran

²⁸²School of Public Health, Department of Health Informatics and Health Innovation, A C S Medical College and Hospital, Mekelle, Ethiopia

²⁸³Department of Forensic Medicine and Toxicology, All India Institute of Medical Sciences, Jodhpur, India 284 Department of Epidemiology, Hamadan University of Medical Sciences, Hamadan,

Iran

²⁸⁵Hematology-Oncology and Stem Cell Transplantation Research Center, Tehran University of Medical Sciences, Tehran, Iran ²⁸⁶Pars Advanced and Minimally Invasive Medical Manners Research Center, Iran

University of Medical Sciences, Tehran, Iran

²⁸⁷Department of Applied Physics, The John Paul II Catholic University of Lublin, Lublin Voivodeship, Poland

²⁸⁸Department of Biology and Chemistry, Drohobych Ivan Franko State Pedagogical University, Drohobych, Ukraine

²⁸⁹Department of Pharmacy, Jimma University, Jimma, Ethiopia

²⁹⁰Open, Distance and eLearning Campus, University of Nairobi, Nairobi, Kenya ²⁹¹Department of Dermatology, Wolaita Sodo University, Wolaita Sodo, Ethiopia

²⁹²Department of Midwifery, University of Gondar, Gondar, Ethiopia

²⁹³Department of Public Health, Jordan University of Science and Technology, Irbid, lordan

²⁹⁴Social Determinants of Health Research Center, Ahvaz Jundishapur University of Medical Sciences, Ahvaz, Iran

²⁹⁵School of Food and Agricultural Sciences, University of Management and Technology, Lahore, Pakistan

⁶Department of Global Health, University of Washington, Seattle, WA, USA ²⁹⁷Department of Physiology, Baku State University, Baku, Azerbaijan

²⁹⁸Health Care Management, Zahedan University of Medical Sciences, zahedan, Iran ²⁹⁹Epidemiology and Biostatistics Department, Health Services Academy, Islamabad, Pakistan

³⁰⁰Faculty of Public Health and Tropical Medicine, Jazan University, Jazan, Saudi Arabia

³⁰¹Department of Health Research, Indian Council of Medical Research, New Delhi, India

³⁰²Centre for Ethics, Jawahar Lal Nehru University, New Delhi, India

³⁰³Department of Psychiatry, Kermanshah University of Medical Sciences, Kermanshah. Iran

³⁰⁴Department of Epidemiology, Kermanshah University of Medical Sciences, Kermanshah, Iran

⁵Nuffield Department of Surgical Sciences, Oxford University Global Surgery Group, University of Oxford, Oxford, UK

³⁰⁶Research and Data Solutions. Synotech Consultant. Nairobi. Kenya

³⁰⁷Department of Preventive Medicine, Korea University, Seoul, South Korea

³⁰⁸Department of Health Sciences, Northeastern University, Boston, MA, USA ³⁰⁹School of Medicine, Xiamen University Malaysia, Sepang, Malaysia

³¹⁰School of Health Sciences, Kristiania University College, Oslo, Norway

³¹¹Department of Nursing and Health Promotion, Oslo Metropolitan University, Oslo, Norway

³¹²Neurophysiology Research Center, Hamadan University of Medical Sciences, Hamadan, Iran

³¹³Brain Engineering Research Center, Institute for Research in Fundamental Sciences, Tehran, Iran

³¹⁴Department of Public Health Dentistry, Deemed University, karad, India

³¹⁵CIBERSAM, San Juan de Dios Sanitary Park, Sant Boi de Llobregat, Spain

³¹⁶Catalan Institution for Research and Advanced Studies (ICREA), Barcelona, Spain

³¹⁷Department of Zoology, University of Oxford, Oxford, UK

³¹⁸Harvard Medical School, Harvard University, Boston, MA, USA

³¹⁹Department of Anthropology, Panjab University, Chandigarh, India

³²⁰Department of Public Health, Yuksek Ihtisas University, Ankara, Turkey

³²¹Department of Public Health, Hacettepe University, Ankara, Turkey

³²²Department of Family and Community Health, University of Health and Allied Sciences, Ho, Ghana

³²³Department of Psychology and Health Promotion, University of KwaZulu-Natal, Durban, South Africa

³²⁴Department of Medicine, Brigham and Women's Hospital, Harvard University, Boston, MA, USA

³²⁵Public Health Foundation of India, Gurugram, India

³²⁶Department of Psychiatry, University of Nairobi, Nairobi, Kenya ³²⁷Institute of Occupational and Environmental Medicine, University of Birmingham,

Birmingham, UK ³²⁸Mechanical and Industrial Engineering, Indian Institute of Technology, Roorkee, Roorkee, India

³²⁹Department of Medicine, McMaster University, Hamilton, ON, Canada

³³⁰Health and Nutrition Section, United Nations Childrens' Fund (UNICEF), Accra,

Ghana ³³¹Department of Clinical Medicine and Community Health, University of Milan, Milano, Italy

³³²Department of Community and Family Medicine, University of Baghdad, Baghdad, Iraq

³³³School of Medicine, Deakin University, Geelong, VIC, Australia

³³⁴Health Promotion and Chronic Disease Prevention Branch, Public Health Agency of Canada, Ottawa, ON, Canada

³³⁵HelpMeSee, New York, NY, USA

³³⁶International Relations, Mexican Institute of Ophthalmology, Queretaro, Mexico ³³⁷Disease Control Department, Ghana Health Service, Accra, Ghana

and Pharmacy, Bucharest, Romania ²⁴⁹Clinical Legal Medicine Department, National Institute of Legal Medicine Mina

Minovici, Bucharest, Romania ²⁵⁰Department of Epidemiology and Health Statistics, Central South University,

Changsha, China ²⁵¹ ²⁵¹Department of Health Promotion and Education, University of Ibadan, Ibadan,

²⁵²Department of Community Medicine, University of Ibadan, Ibadan, Nigeria

15

³³⁸Department of Otorhinolaryngology (ENT), Father Muller Medical College,

Mangalore, India ³³⁹Department of Public Health, Maragheh University of Medical Sciences, Maragheh,

Iran ³⁴⁰Institute of Clinical Physiology, Italian National Research Council, Pisa, Italy ³⁴¹College of Optometry, Nova Southeastern University, Fort Lauderdale, FL, USA

342 School of Pharmacy, Monash University, Bandar Sunway, Malaysia

³⁴³School of Pharmacy, Taylor's University Lakeside Campus, Subang Jaya, Malaysia ³⁴⁴School of Public Health, Wolaita Sodo University, Wolaita Sodo, Ethiopia

³⁴⁵Department of Health Sciences, University of Florence, Florence, Italy

³⁴⁶School of Public Health, University of Haifa, Haifa, Israel

³⁴⁷Department of Systems, Populations and Leadership, University of Michigan, Ann Arbor, MI, USA

³⁴⁸School of Population and Global Health, University of Melbourne, Melbourne, VIC, Australia

³⁴⁹Department of Health Metrics Sciences, School of Medicine, University of Washington, Seattle, WA, USA

³⁵⁰Department of Medicine, University of São Paulo, Sao Paulo, Brazil ³⁵¹Department of General Surgery, Aintree University Hospital National Health

Service (NHS) Foundation Trust, Liverpool, UK

³⁵²Department of Surgery, University of Liverpool, Liverpool, UK

³⁵³Health Data Research UK, Swansea University, Swansea, UK

³⁵⁴College of Medicine, Pathology Department, Imam Abdulrahman Bin Faisal University, Dammam, Saudi Arabia

³⁵⁵Ophthalmology Department, Aswan Faculty of Medicine, Aswan, Egypt

³⁵⁶Institute of Medicine, Tribhuvan University, Kathmandu, Nepal ³⁵⁷Department of Public Health, Trnava University, Trnava, Slovakia

³⁵⁸Department of Primary Care and Public Health, Imperial College London, London,

UK ³⁵⁹Public Health Research Department, National Health Institute Colombia, Bogota,

³⁶⁰Faculty of Medicine, El Bosque University, Bogota, Colombia ³⁶¹Health Education and Research Department, SDM College of Medical Sciences &

Hospital, Dharwad, India

³⁶²Raiiy Gandhi University of Health Sciences. Bangalore. India

³⁶³Digestive Diseases Research Institute, Tehran University of Medical Sciences, Tehran Iran

³⁶⁴Non-communicable Diseases Research Center, Shiraz University of Medical Sciences, Shiraz, Iran

⁶⁵Department of Maternal and Child Nursing and Public Health. Federal University of Minas Gerais, Belo Horizonte, Brazil

³⁶⁶Department of Ophthalmology, Iran University of Medical Sciences, Tehran, Iran ³⁶⁷Ophthalmology Department, University of Manitoba, Winnipeg, MB, Canada ³⁶⁸Department of Surgery, University of Virginia, Charlottesville, VA, USA

³⁶⁹Surgery Department, Émergency University Hospital Bucharest, Bucharest, Romania

³⁷⁰Department of Psychiatry, National Institute of Mental Health and Neurosciences, Bengaluru, India ³⁷¹Substance Abuse Prevention Research Center, Kermanshah University of Medical

Sciences, Kermanshah, Iran ³⁷²Department of Epidemiology and Biostatistics, Tehran University of Medical

Sciences, Tehran, Iran

³Institute for Social Science Research, The University of Queensland, Brisbane, QLD,

Australia ³⁷⁴Institute of Bone and Joint Research, University of Sydney, St Leonards, NSW, Australia

⁵Department of Health Sciences, University of York, York, UK

³⁷⁶Department of Midwifery-Reproductive Health, Hamadan University of Medical Sciences, Hamadan, Iran

⁷Research Department, The George Institute for Global Health, New Delhi, India ³⁷⁸School of Medicine, University of New South Wales, Sydney, NSW, Australia ³⁷⁹Department of Public Health, Mekelle University, Mekelle, Ethiopia

³⁸⁰Department of Nursing, Arba Minch University, Arba Minch, Ethiopia

³⁸¹Division of Epidemiology and Prevention, Institute of Human Virology, University of Maryland, Baltimore, MD, USA

³⁸²Peru Country Office, United Nations Population Fund (UNFPA), Lima, Peru ³⁸³Forensic Medicine Division, Imam Abdulrahman Bin Faisal University, Dammam,

Saudi Arabia ³⁸⁴College of Health Science, Department of Midwifery, Adigrat University, Adigrat,

³⁸⁵Department of Epidemiology and Biostatistics, Haramaya University, Harar, Ethiopia

³⁸⁶Breast Surgery Unit, Helsinki University Hospital, Helsinki, Finland ³⁸⁷University of Helsinki, Helsinki, Finland

³⁸⁸Neurocenter, Helsinki University Hospital, Helsinki, Finland

³⁸⁹School of Health Sciences, University of Melbourne, Parkville, VIC, Australia

³⁹⁰Clinical Microbiology and Parasitology Unit, ZoraProfozic Polyclinic, Zagreb, Croatia

³⁹¹University Centre Varazdin, University North, Varazdin, Croatia ³⁹²Center for Innovation in Medical Education, Pomeranian Medical University,

Szczecin, Poland ³⁹³Department of Propedeutics of Internal Diseases & Arterial Hypertension, Pomeranian Medical University, Szczecin, Poland

³⁹⁴Pacific Institute for Research & Evaluation, Calverton, MD, USA

³⁹⁵Achutha Menon Centre for Health Science Studies, Sree Chitra Tirunal Institute for Medical Sciences and Technology, Trivandrum, India

³⁹⁶Global Institute of Public Health (GIPH), Ananthapuri Hospitals and Research Centre, Trivandrum, India

³⁹⁷Department of Statistics and Econometrics, Bucharest University of Economic Studies, Bucharest, Romania

³⁹⁸President's Office, National Institute of Statistics Romania, Bucharest, Romania ³⁹⁹Faculty of Internal Medicine, Kyrgyz State Medical Academy, Bishkek, Kyrgyzstan ⁴⁰⁰Department of Atherosclerosis and Coronary Heart Disease, National Center of

Cardiology and Internal Disease, Bishkek, Kyrgyzstan ¹Heidelberg Institute of Global Health (HIGH), Faculty of Medicine and University Hospital, Heidelberg University, Heidelberg, Germany

⁰²Institute of Addiction Research (ISFF), Frankfurt University of Applied Sciences, Frankfurt, Germany

403 Biotechnology Research Center, Tabriz University of Medical Sciences, Tabriz, Iran ⁴⁰⁴Molecular Medicine Research Center, Tabriz University of Medical Sciences, Tabriz, Iran

⁴⁰⁵Health Equity Research Center, Tehran University of Medical Sciences, Tehran, Iran ⁴⁰⁶Internal Medicine Department, King Saud University, Riyadh, Saudi Arabia

⁴⁰⁷Research Center, Salahaddin University, Erbil, Iraq

⁴⁰⁸Ishik University, Erbil, Iraq

⁴⁰⁹Department of Information Technology, University of Human Development,

Sulaymaniyah, Iraq ⁴¹⁰Department of Biostatistics, Hamadan University of Medical Sciences, Hamadan,

Iran ⁴¹¹Department of Epidemiology and Biostatistics, Shahrekord University of Medical Sciences, Shahrekord, Iran

⁴¹²Department of Clinical Biochemistry, Faculty of Medicine, Gonabad University of Medical Sciences, Gonabad, Iran

⁴¹³Department of Nursing, Shahroud University of Medical Sciences, Shahroud, Iran

⁴¹⁴Health Systems and Policy Research Unit, Ahmadu Bello University, Zaria, Nigeria

⁴¹⁵Department of Public Health, Samara University, Samara, Ethiopia ⁴¹⁶Iran National Institute of Health Research, Tehran University of Medical Sciences,

Tehran. Iran ⁴¹⁷Faculty of Life Sciences and Medicine, King's College London, London, UK

⁴¹⁸Clinical Epidemiology and Public Health Research Unit, Burlo Garofolo Institute for Maternal and Child Health, Trieste, Italy

⁴¹⁹Department of Public Health Medicine, University of KwaZulu-Natal, Durban, South Africa

⁴²⁰Health Sciences Research Center, Mazandaran University of Medical Sciences, Sari, Iran

⁴²¹Research Center for Environmental Determinants of Health, Kermanshah

University of Medical Sciences, Kermanshah, Iran ⁴²²Social Determinants of Health Research Center, Kurdistan University of Medical

Sciences, Sanandaj, Iran ⁴²³Department of Epidemiology and Biostatistics, Kurdistan University of Medical

Sciences, Sanandaj, Iran 424Preventive Medicine and Public Health Research Center, Iran University of Medical Sciences, Tehran, Iran

⁴²⁵International Laboratory for Air Quality and Health, Queensland University of Technology, Brisbane, QLD, Australia

⁴²⁶Gorgas Memorial Institute for Health Studies, Panama City, Panama

⁴²⁷Department of Social Medicine, National Center for Child Health and Development, Setagaya, Japan

⁴²⁸Department of Epidemiology and Biostatistics, University of Gondar, Gondar, Ethiopia

⁹Department of Pediatrics, University of British Columbia, Vancouver, BC, Canada ⁴³⁰School of Medical Sciences, Science University of Malaysia, Kubang Kerian, Malavsia

⁴³¹Department of Pediatric Medicine, Nishtar Medical University, Multan, Pakistan ⁴³²Department of Pediatrics & Pediatric Pulmonology, Institute of Mother & Child Care, Multan, Pakistan

433 Department of Obstetrics and Gynecology, Ain Shams University, Cairo, Egypt ⁴³⁴Knowledge Translation and Utilization, Egyptian Center for Evidence Based Medicine, Egypt

⁴³⁵Research and Analytics, Initiative for Financing Health and Human Development, Chennai, India

⁴³⁶Research and Analytics, Bioinsilico Technologies, Chennai, India

⁴³⁷Department of Epidemiology, University of Alabama at Birmingham, Birmingham, AL, USA

⁴³⁸ Laboratory of Public Health Indicators Analysis and Health Digitalization, Moscow Institute of Physics and Technology, Dolgoprudny, Russia

Original research

Original research

⁴³⁹Experimental Surgery and Oncology Laboratory, Kursk State Medical University of the Ministry of Health of the Russian Federation, Kursk, Russia

⁴⁴⁰Department of Epidemiology & Biostatistics, Kermanshah University of Medical Sciences, Kermanshah, Iran

⁴⁴¹Suraj Eye Institute, Nagpur, India

⁴⁴²Hospital of the Federal University of Minas Gerais, Federal University of Minas Gerais, Belo Horizonte, Brazil

⁴⁴³Mental Health Research Center, Iran University of Medical Sciences, Tehran, Iran ⁴⁴⁴Department of Forensic Medicine and Toxicology, Manipal Academy of Higher Education, Manipal, India

⁴⁴⁵Cochrane Unit, South African Medical Research Council, Cape Town, South Africa ⁴⁴⁶Department of General Surgery, Carol Davila University of Medicine and Pharmacy, Bucharest, Romania

⁴⁴⁷Department of General Surgery, Emergency Hospital of Bucharest, Bucharest, Romania

⁴⁴⁸Department of Biological Sciences, University of Embu, Embu, Kenya

⁴⁴⁹Institute for Global Health Innovations, Duy Tan University, Hanoi, Vietnam ⁴⁵⁰Department of Pharmacology, Shahid Beheshti University of Medical Sciences,

Indonesia

⁴⁵³Graduate Institute of Biomedical Informatics, Taipei Medical University, Taipei City, Taiwan 454 School of Public Health and Family Medicine, University of Cape Town, Cape Town,

South Africa ⁴⁵⁵Faculty of Medicine & Health Sciences, Stellenbosch University, Cape Town, South

Africa

⁴⁵⁶Reproductive Health Sciences, Department Obstetrics and Gynecology, University

of Ibadan, Ibadan, Nigeria 457 Department of Preventive Medicine, Kyung Hee University, Dongdaemun-gu, South Korea

⁸Disease Surveillance and Epidemic Response, Ministry of Health, Nairobi, Kenya ⁴⁵⁹Department of Psychiatry and Behavioural Neurosciences, McMaster University, Hamilton, ON, Canada

Department of Psychiatry, University of Lagos, Lagos, Nigeria

⁴⁶¹Department of Pathology and Molecular Medicine, McMaster University, Hamilton, ON, Canada

⁴⁶²Diplomacy and Public Relations Department, University of Human Development, Sulaimaniyah, Iraq 463 Department of Pharmacology and Therapeutics, University of Nigeria Nsukka,

Enugu. Nigeria

⁴⁶⁴Department of Psychology, University of Ghana, Accra, Ghana

⁴⁶⁵Discipline of Psychology, University of KwaZulu-Natal, Durban, South Africa ⁴⁶⁶Applied Research Division, Public Health Agency of Canada, Ottawa, ON, Canada ⁴⁶⁷School of Psychology, University of Ottawa, Ottawa, ON, Canada

⁴⁶⁸Department of Global Health Nursing, St Luke's International University, Chuo-ku, Japan

Academic department, Unium Ltd, Moscow, Russia

⁴⁷⁰Department of Project Management, National Research University Higher School

of Economics, Moscow, Russia 471 Department of Respiratory Medicine, Jagadguru Sri Shivarathreeswara Academy of Health Education and Research, Mysore, India

⁴⁷²Department of Forensic Medicine, Manipal Academy of Higher Education, Manipal, India

⁴⁷³Department of Medicine, Ottawa Hospital Research Institute, OttawaON, Canada ⁴⁷⁴Parasitology and Mycology, Shiraz University of Medical Sciences, Shiraz, Iran ⁴⁷⁵Augenpraxis Jonas, Heidelberg University, Heidelberg, Germany

⁴⁷⁶Department of Medical Humanities and Social Medicine, Kosin University, Busan, South Korea

⁷Research and Evaluation, Population Council, New Delhi, India

⁴⁷⁸Indian Institute of Health Management Research University Delhi, Jaipur, India ⁴⁷⁹Department of Pediatircs, RD Gardi Medical College, Ujjain, India

⁴⁸⁰Regional Medical Research Centre, Indian Council of Medical Research, Bhubaneswar, India

⁴⁸¹Department of Paediatrics, University of Melbourne, Melbourne, VIC, Australia ⁴⁸²Population Health Theme, Murdoch Childrens Research Institute, Melbourne, VIC, Australia

⁴⁸³Department of Midwifery, Wolaita Sodo University, Wolaita Sodo, Ethiopia ⁴⁸⁴School of Public Health and Community Medicine, Faculty of Medicine, University of New South Wales, Sydney, NSW, Australia

⁴⁸⁵Center for Research and Innovation, Ateneo De Manila University, Pasig City, Philippines

486 Department of Orthopedics, Yenepoya Medical College, Mangalore, India ⁴⁸⁷Shanghai Mental Health Center, Shanghai Jiao Tong University, Shanghai, China ⁴⁸⁸Department of Psychiatry, Department of Epidemiology, Columbia University, New York City, NY, USA

⁴⁸⁹Department of Chemistry, Faculty of Pharmacy, University of Porto, Porto, Portugal

⁴⁹⁰Department of Epidemiology and Evidence-Based Medicine, Sechenon University, Moscow, Russia

⁴⁹¹Department of Nephrology, Sanjay Gandhi Postgraduate Institute of Medical Sciences, Lucknow, India

⁴⁹²Health Sciences Department, Muhammadiyah University of Surakarta, Sukoharjo, Indonesia

⁴⁹³Department of Population Studies, International Institute for Population Sciences, Mumbai, India

⁴⁹⁴Biomedical Engineering Department, Amirkabir University of Technology, Tehran, Iran

⁴⁹⁵Department of Chemistry, Sharif University of Technology, Tehran, Iran ⁴⁹⁶College of Medicine, University of Central Florida, Orlando, FL, USA

⁴⁹⁷College of Graduate Health Sciences, A T Still University, Mesa, AZ, USA

⁴⁹⁸Department of Epidemiology & Biostatistics, Contech School of Public Health, Lahore. Pakistan

⁴⁹⁹Department of Medicine, University of Alberta, EdmontonAB, Canada

⁵⁰⁰Department of Immunology, Mazandaran University of Medical Sciences, Sari, Iran ⁵⁰¹Molecular and Cell Biology Research Center, Mazandaran University of Medical Sciences, Sari, Iran

²Thalassemia and Hemoglobinopathy Research Center, Ahyaz Jundishapur University of Medical Sciences, Ahvaz, Iran

⁵⁰³Metabolomics and Genomics Research Center, Tehran University of Medical Sciences, Tehran, Iran

⁴Faculty of Medicine, Mazandaran University of Medical Sciences, Sari, Iran ⁵⁰⁵Sina Trauma and Surgery Research Center, Tehran University of Medical Sciences, Tehran, Iran

³⁶School of Nursing and Healthcare Professions, Federation University Australia, Berwick, VIC, Australia

⁷School of Nursing and Midwifery, La Trobe University, Melbourne, VIC, Australia ⁵⁰⁸Faculty of Medicine, Birjand University of Medical Sciences, Birjand, Iran

⁵⁰⁹European Office for the Prevention and Control of Noncommunicable Diseases, World Health Organization (WHO), Moscow, Russia

⁵¹⁰Department of Surgery, University of Michigan, Ann Arbor, MI, USA

⁵¹¹Department of Oral Pathology, Srinivas Institute of Dental Sciences, Mangalore, India

⁵¹²School of Behavioral Sciences and Mental Health, Tehran Institute of Psychiatry, Tehran. Iran

⁵¹³Forensic Medicine, Manipal Academy of Higher Education, Mangalore, India

⁵¹⁴Kasturba Medical College, Manipal Ácademy of Higher Education, Mangalore,

India

⁵¹⁵Academic Public Health Department, Public Health England, London, UK ⁵¹⁶School of Health, Medical and Applied Sciences, CQ University, Sydney, NSW, Australia

⁵¹⁷Department of Computer Science, Metropolitan College, Boston University, Boston, USA

⁵¹⁸Neurology Department, Sree Chitra Tirunal Institute for Medical Sciences and Technology, Thiruvananthapuram, India

⁵¹⁹School of Social Sciences and Psychology, Western Sydney University, Penrith,

NSW, Australia ⁵²⁰Translational Health Research Institute, Western Sydney University, Penrith, NSW, Australia ⁵²¹Brien Holden Vision Institute, Sydney, NSW, Australia

⁵²²Organization for the Prevention of Blindness, Paris, France

⁵²³EPIUnit - Public Health Institute University Porto (ISPUP), University of Porto, Porto, Portugal

⁴Surgery Department, University of Minnesota, Minneapolis, MN, USA

⁵²⁵Surgery Department, University Teaching Hospital of Kigali, Kigali, Rwanda

526 Research Directorate, Nihon Gakko University, Fernando de la Mora, Paraguay

527 Research Direction, Universidad Nacional de Caaguazú, Coronel Oviedo, Paraguay ⁵²⁸Golestan Research Center of Gastroenterology and Hepatology, Golestan

University of Medical Sciences, Gorgan, Iran

⁵²⁹Faculty of Medicine, Ain Shams University, Cairo, Egypt

⁵³⁰National Institute for Research in Environmental Health, Indian Council of Medical Research, Bhopal, India

⁵³¹Department of Epidemiology, Shahid Beheshti University of Medical Sciences, Tehran, Iran

⁵³²College of Medicine, University of Sharjah, Sharjah, United Arab Emirates

533 Emergency Department, Shahid Beheshti University of Medical Sciences, Tehran, Iran

⁵³⁴Faculty of Public Health, Kermanshah University of Medical Sciences, Kermanshah, Iran

⁵³⁵Department of Health in Disasters and Emergencies, Shahid Beheshti University of Medical Sciences, Tehran, Iran

536 Department of Neuroscience, Iran University of Medical Sciences, Tehran, Iran 537 Nanobiotechnology Center, Soran University, Soran, Iraq

538 Taleghani Hospital, Kermanshah University of Medical Sciences, Kermanshah, Iran 539Radiology and Nuclear Medicine Department, Kermanshah University of Medical Sciences, Kermanshah, Iran

Tehran, Iran ⁴⁵¹Heidelberg University Hospital, Heidelberg, Germany

⁴⁵²Public Health Department, Universitas Negeri Semarang, Kota Semarang,

⁵⁴⁰Research Deputy, Taleghani Hospital, Kermanshah, Iran

⁵⁴¹Public Health and Community Medicine Department, Cairo University, Giza, Egypt ⁵⁴²Department of Urology, Cairo University, Cairo, Egypt

⁵⁴³Public Health and Policy, London School of Hygiene & Tropical Medicine, London,

UK ⁵⁴⁴Global Health Institute, American University of Beirut, Beirut, Lebanon ⁵⁴⁵Health and Disability Intelligence Group, Ministry of Health, Wellington, New Zealand

⁵⁴⁶Department of Entomology, Ain Shams University, Cairo, Egypt

⁵⁴⁷Department of Surgery, Marshall University, Huntington, WV, USA

⁵⁴⁸Department of Nutrition and Preventive Medicine, Case Western Reserve University, Cleveland, OH, USA

⁵⁴⁹Rheumatology Department, University Hospitals Bristol NHS Foundation Trust, Bristol, UK

⁵⁵⁰Institute of Bone and Joint Research, University of Sydney, Syndey, NSW, Australia ⁵⁵¹Institute of Social Medicine, University of Belgrade, Belgrade, Serbia

552 Centre-School of Public Health and Health Management, University of Belgrade, Belgrade, Serbia

⁵⁵³Health Economics, Bangladesh Institute of Development Studies (BIDS), Dhaka, Bangladesh

⁵⁵⁴Colorectal Research Center, Iran University of Medical Sciences, Tehran, Iran 555 Surgery Department, Hamad Medical Corporation, Doha, Qatar

⁵⁵⁶Faculty of Health & Social Sciences, Bournemouth University, Bournemouth, UK ⁵⁵⁷Department of Public Health Sciences, University of North Carolina at Charlotte, Charlotte, NC, USA

³Department of Paediatrics, University of Melbourne, Parkville, VIC, Australia ⁵⁵⁹Centre for Adolescent Health, Murdoch Childrens Research Institute, Parkville, VIC, Australia

School of Public Health, Imperial College London, London, UK

⁵⁶¹Faculty member of Education Development Center, Ahvaz Jundishapur University of Medical Sciences, Ahvaz, Iran 562 Department of Psychology, University of Alabama at Birmingham, Birmingham,

AL, USA ⁵⁶³Department of Psychiatry, Stellenbosch University, Cape Town, South Africa ⁵⁶⁴Emergency Department, Manian Medical Centre, Erode, India

⁵⁶⁵Microbiology Service, National Institutes of Health, Bethesda, MD, USA ⁵⁶⁶Center for Biomedical Information Technology, Shenzhen Institutes of Advanced

Technology, Chinese Academy of Sciences, Shenzhen, China ⁶⁷Department of Health Promotion and Education, Alborz University of Medical

Sciences, Karai, Iran

⁵⁶⁸Health Policy Research Center, Shiraz University of Medical Sciences, Shiraz, Iran ⁵⁶⁹Independent Consultant, Karachi, Pakistan

⁵⁷⁰School of Medicine, Alborz University of Medical Sciences, Karaj, Iran

⁵⁷¹Chronic Diseases (Home Care) Research Center, Hamadan University of Medical Sciences, Hamadan, Iran

572 HIV/STI Surveillance Research Center, and WHO Collaborating Center for HIV Surveillance, Institute for Futures Studies in Health, Kerman University of Medical Sciences, Kerman, Iran

³Centre for Medical Informatics, University of Edinburgh, Edinburgh, UK ⁵⁷⁴Division of General Internal Medicine, Harvard University, Boston, MA, USA

⁵⁷⁵National Institute of Infectious Diseases, Tokyo, Japan

⁵⁷⁶College of Medicine, Yonsei University, Seodaemun-gu, South Korea

⁵⁷⁷Division of Cardiology, Emory University, Atlanta, GĂ, USA

⁵⁷⁸Finnish Institute of Occupational Health, Helsinki, Finland

⁵⁷⁹Department of Health Education & Promotion, Kermanshah University of Medical Sciences, Kermanshah, Iran

^oSchool of Health, University of Technology Sydney, Sydney, NSW, Australia

⁵⁸¹Department of Psychology, Reykjavik University, Reykjavik, Iceland

⁵⁸²Department of Health and Behavior Studies, Columbia University, New York, NY,

USA ¹ ⁵⁸³Department of Forensic Medicine, Kathmandu University, Dhulikhel, Nepal 584 Department of Medicine, University of Alabama at Birmingham, Birmingham, AL,

USA ⁵⁸⁵Medicine Service, US Department of Veterans Affairs (VA), Birmingham, AL, USA ⁵⁸⁵Medicine Service, US Department of Veterans Affairs (VA), Birmingham, AL, USA ⁵⁸⁶Department of Epidemiology, School of Preventive Oncology, Patna, India

587 Department of Epidemiology, Healis Sekhsaria Institute for Public Health, Mumbai, India

⁵⁸⁸2nd Department of Surgery-SUUB, Carol Davila University of Medicine and Pharmacy, Bucharest, Romania

⁵⁸⁹2nd Surgery Department, Bucharest Emergency Hospital, Bucharest, Romania ⁵⁹⁰Pain Management Research Institute (PMRI), Northern Clinical School, University of Sydney, St Leonards, NSW, Australia

⁵⁹¹Michael J Cousins Pain Management & Research Centre, Northern Sydney Local Health District, St Leonards, NSW, Australia

⁵⁹²Department of Medical Surgical Nursing, Urmia University of Medical Science, Urmia, Iran

⁵⁹³Emergency Nursing Department, Semnan University of Medical Sciences, Semnan, Iran

⁵⁹⁴Department of Biostatistics, Hamedan University of Medical Sciences, Hamadan, Iran

Original research

⁵⁹⁵Hospital Universitario de la Princesa, Autonomous University of Madrid, Madrid, Spain ⁵⁹⁶Centro de Investigación Biomédica en Red Enfermedades Respiratorias (CIBERES),

Madrid, Spain

⁹⁷Department of Public Health, Arba Minch University, Arba Minch, Ethiopia ⁵⁹⁸Hull York Medical School, University of Hull, Hull City, UK

⁵⁹⁹Usher Institute of Population Health Sciences and Informatics, University of Edinburah, Edinburah, UK

⁶⁰⁰Department of Psychiatry and Mental Health, University of Cape Town, Cape Town. South Africa

¹South African Medical Research Council, Cape Town, South Africa

⁶⁰²Department of Psychology, Deakin University, Burwood, VIC, Australia

⁶⁰³Department of Community Medicine, Ahmadu Bello University, Zaria, Nigeria ⁶⁰⁴Department of Agriculture and Food Systems, University of Melbourne, Melbourne, VIC Australia

⁶⁰⁵Department of Criminology, Law and Society, University of California Irvine, Irvine, CA, USA

⁶⁰⁶Department of Medicine, University of Valencia, Valencia, Spain

⁶⁰⁷Carlos III Health Institute, Biomedical Research Networking Center for Mental Health Network (CiberSAM), Madrid, Spain

608 School of Social Work, University of Illinois, Urbana, IL, USA

⁶⁰⁹Department of Public Health, Arbaminch College of Health Sciences, Arbaminch town sikela, Ethiopia

⁶¹⁰Axum College of Health Science, mekelle, Ethiopia

⁶¹¹School of Midwifery, University of Gondar, Gondar, Ethiopia

⁶¹²School of Public Health, University of Adelaide, Adelaide, SA, Australia

- ⁶¹³Department of Environmental Health, Wollo University, Dessie, Ethiopia ⁶¹⁴Department of Community and Family Medicine, Iran University of Medical Sciences, Tehran, Iran
- ⁶¹⁵Department of Pharmacognosy, Mekelle University, Mekelle, Ethiopia

⁶¹⁶Institute of Public Health, University of Gondar, Gondar, Ethiopia

⁶¹⁷Department of Public Health, Adigrat University, Adigrat, Ethiopia

⁶¹⁸Psychiatry Department, Hawassa University, Hawassa, Ethiopia

⁶¹⁹Institute of Public Health, Jagiellonian University Medical College, Krakow, Poland ⁶²⁰The Agency for Health Technology Assessment and Tariff System, Warszawa,

Poland ⁶²¹Department of Health Economics, Hanoi Medical University, Hanoi, Vietnam

⁶²²Department of Molecular Medicine and Pathology, University of Auckland, Auckland, New Zealand

623 Clinical Hematology and Toxicology, Military Medical University, Hanoi, Vietnam ⁶²⁴Department of Community Medicine, All India Institute of Medical Sciences, Nagpur, India

⁶²⁵Department of Psychiatry, Massachusetts General Hospital, Boston, MA, USA ⁶²⁶Mbarara University of Science and Technology, Mbarara, Uganda

⁶²⁷Lee Kong Chian School of Medicine, Nanyang Technological University, Singapore ⁶²⁸Institute of Soil and Environmental Sciences, A T Still University, Faisalabad, Pakistan

⁵²⁹Gomal Center of Biochemistry and Biotechnology, Gomal University, Dera Ismail Khan, Pakistan

⁶³⁰TB Culture Laboratory, Mufti Mehmood Memorial Teaching Hospital, Dera Ismail Khan, Pakistan

⁶³¹Research Department, National Institute of Population Studies (NIPS), Islamabad, Pakistan

⁶³²Amity Institute of Biotechnology, Amity University Rajasthan, Jaipur, India ⁶³³Division of Health Sciences, University of Warwick, Coventry, UK

⁶³⁴Argentine Society of Medicine, Buenos Aires, Argentina

⁶³⁵Velez Sarsfield Hospital, Buenos Aires, Argentina

⁶³⁶UKK Institute, Tampere, Finland

⁶³⁷Raffles Neuroscience Centre, Raffles Hospital, Singapore

⁶³⁸Yong Loo Lin School of Medicine, National University of Singapore, Singapore

⁶³⁹Department of Medical and Surgical Sciences, University of Bologna, Bologna, Italy

⁶⁴⁰Occupational Health Unit, Sant'Orsola Malpighi Hospital, Bologna, Italy ⁶⁴¹Department of Health Care Administration and Economics, National Research

University Higher School of Economics, Moscow, Russia

⁶⁴²Foundation University Medical College, Foundation University, Islamabad, Pakistan ⁶⁴³Demographic Change and Ageing Research Area, Federal Institute for Population Research, Wiesbaden, Germany

⁶⁴⁴Center of Population and Health, Wiesbaden, Germany

⁶⁴⁵Department of Physical Therapy, Naresuan University, Meung District, Thailand ⁶⁴⁶Department of Human Anatomy, Histology, Embryology, Bahir Dar University,

Bahir Dar, Ethiopia ⁶⁴⁷Department of Pharmacology and Toxicology, Mekelle University, Mekelle, Ethiopia

⁶⁴⁸Department of Pharmacology, Addis Ababa University, Addis ababa, Ethiopia

⁶⁴⁹Department of Nursing, Wollo University, Dessie, Ethiopia

⁶⁵⁰Department of Orthopaedics, Wenzhou Medical University, Wenzhou, China

⁶⁵¹Medical Physics Department, Ahvaz Jundishapur University of Medical Sciences, Ahvaz, Iran

⁶⁵²Department of Preventive Medicine, Northwestern University, Chicago, IL, USA 653 School of International Development and Global Studies, University of Ottawa, OttawaON, Canada

⁶⁵⁴Health Services Management Research Center, Kerman University of Medical Sciences, Kerman, Iran ⁶⁵⁵Department of Health Management, Policy and Economics, Kerman University of

Medical Sciences, Kerman, Iran 656 Centre for Suicide Research and Prevention, University of Hong Kong, Hong Kong,

China

⁶⁵⁷Department of Social Work and Social Administration, University of Hong Kong, Hong Kong, China

658 School of Allied Health Sciences, Addis Ababa University, Addis Ababa, Ethiopia ⁶⁵⁹Department of Psychopharmacology, National Center of Neurology and Psychiatry,

Tokyo, Japan 660 Department of Sociology, Yonsei University, Seoul, South Korea

⁶⁶¹Department of Health Policy & Management, Jackson State University, Jackson, MS, USA

662 School of Medicine, Tsinghua University, Beijing, China

⁶⁶³Department of Environmental Health, Mazandaran University of Medical Sciences, Sari, Iran

⁴Department of Environmental Health, Academy of Medical Science, Sari, Iran 665 School of Public Health and Management, Hubei University of Medicine, Shiyan, China

666 Department of Epidemiology and Biostatistics, Wuhan University, Wuhan, China ⁶⁶⁷Global Health Institute, Wuhan University, Wuhan, China

⁶⁶⁸Social Determinants of Health Research Center, Ardabil University of Medical Science, Ardabil, Iran

⁶⁶⁹Department of Epidemiology, University Hospital of Setif, Setif, Algeria

⁶⁷⁰Department of Medicine, School of Clinical Sciences at Monash Health, Monash University, Melbourne, VIC, Australia

¹Student Research Committee, Babol University of Medical Sciences, Babol, Iran ⁶⁷²Department of Community Medicine, Ardabil University of Medical Science,

Ardabil, Iran ⁶⁷³Department of Environment Health Engineering, Gonabad University of Medical Sciences, Gonabad, Iran

⁶⁷⁴Faculty of Medical Sciences, Department of Health Education, Tarbiat Modares University, Tehran, Iran

675 Department of Preventive Medicine, Wuhan University, Wuhan, China

⁶⁷⁶School of Public Health, Wuhan University of Science and Technology, Wuhan, China

⁶⁷⁷Hubei Province Key Laboratory of Occupational Hazard Identification and Control, Wuhan University of Science and Technology, Wuhan, China

⁶⁷⁸Indian Institute of Public Health, Public Health Foundation of India, Gurugram, India

⁶⁷⁹National Drug and Alcohol Research Centre, University of New South Wales, Sydney, NSW, Australia 680 Department of Community Medicine, University of Peradeniya, Peradeniya, Sri

Lanka

⁶⁸¹Faculty of Infectious and Tropical Diseases, London School of Hygiene & Tropical Medicine, London, UK

Acknowledgements Syed Aljunid acknowledges the Department of Health Policy and Management, Faculty of Public Health, Kuwait University and International Centre for Casemix and Clinical Coding, Faculty of Medicine, National University of Malaysia and for the approval and support to participate in this research project. Alaa Badawi acknowledges support from the Public Health Agency of Canada. Till Bärnighausen acknowledges support from the Alexander von Humboldt Foundation through the Alexander von Humboldt Professor award, funded by the German Federal Ministry of Education and Research. Felix Carvalho acknowledges UID/ MULTI/04378/2019 support with funding from FCT/MCTES through national funds. Vera M Costa acknowledges her grant (SFRH/BHD/110001/2015), received by Portuguese national funds through Fundação para a Ciência e Tecnologia (FCT), IP, under the Norma Transitória DL57/2016/CP1334/CT0006. Kebede Deribe acknowledges support from a grant from the Wellcome Trust [grant number 201900] as part of his International Intermediate Fellowship. Tim Driscoll acknowledges the work on occupational risk factors was partially supported by funds from the World Health Organization. Eduarda Fernandes acknowledges UID/ QUI/50006/2019 support with funding from FCT/MCTES through national funds. Yuming Guo acknowledges support from Career Development Fellowships of the Australian National Health and Medical Research Council (numbers APP1107107 and APP1163693). Sheikh Mohammed Shariful Islam acknowledges funding by a Fellowship from National Heart Foundation of Australia and Institute for Physical Activity and Nutrition, Deakin University. Mihajlo Jakovljevic acknowledges support

by the Ministry of Education Science and Technological Development of the Republic of Serbia through the Grant number OI175014; publication of results was not contingent upon Ministry's censorship or approval. Sudha Jayaraman acknowledges support from: NIH R21: 1R21TW010439-01A1 (PI): Rotary Foundation Global Grant #GG1749568 (PI); NIH P20: 1P20CA210284-01A1 (Co-PI); DOD grant W81XWH-16-2-0040 (Co-I) during the submitted work. Yun Jin Kim acknowledges support from a grant from the Research Management Centre, Xiamen University Malaysia [grant number: XMUMRF/2018-C2/ITCM/0001]. Kewal Krishan acknowledges support by UGC Centre of Advanced Study (CAS II) awarded to the Department of Anthropology, Panjab University, Chandigarh, India. Manasi Kumar acknowledges FIC/NIH funding from grant K43 1K43MH114320-01. Amanda Mason-Jones acknowledges institutional support from the University of York. Walter Mendoza is currently Program Analyst Population and Development at the Peru Country Office of the United Nations Population Fund-UNFPA, which not necessarily endorses this study. Mariam Molokhia acknowledges support from the National Institute for Health Research Biomedical Research Center at Guy's and St Thomas' National Health Service Foundation Trust and King's College London. Ilais Moreno Velásquez acknowledges support by the Sistema Nacional de Investigación (SNI, Senacyt, Panama). Mukhammad David Naimzada acknowledges support from Government of the Russian Federation (Agreement No - 075-02-2019-967). Stanislav S. Otstavnov acknowledges the support from the Government of the Russian Federation (Agreement No - 075-02-2019-967). Ashish Pathak acknowledges support from the Indian Council of Medical Research (ICMR), New Delhi, India (Grant number 2013-1253). Michael R Phillips acknowledges support in part by a grant from the National Science Foundation of China (No. 81761128031). Marina Pinheiro acknowledges FCT for funding support through program DL 57/2016-Norma transitória. Abdallah M. Samy acknowledges support from a fellowship from the Egyptian Fulbright Mission Program. Milena Santric Milicevic acknowledges the support from the Ministry of Education, Science and Technological Development, the Republic of Serbia (Contract No. 175087). Sevedmojtaba Seyedmousavi acknowledges support from the Intramural Research Program of the National Institutes of Health, Clinical Center, Department of Laboratory Medicine, Bethesda, MD, USA. Rafael Tabarés-Seisdedos acknowledges support in part by the national grant PI17/00719 from ISCIII-FEDER. Sojib Bin Zaman acknowledges support from an "Australian Government Research Training Program (RTP) Scholarship." Louisa Degenhardt acknowledges support from an Australian National Health and Medical Research Council (NHMRC) Senior Principal Research Fellowship (#1135991) and by a National Institute of Health (NIH) National Institute on Drug Abuse (NIDA) grant (R01DA1104470).

Funding Bill and Melinda Gates Foundation OPP1152504.

Map disclaimer The depiction of boundaries on the map(s) in this article do not imply the expression of any opinion whatsoever on the part of BMJ (or any member of its group) concerning the legal status of any country, territory, jurisdiction or area or of its authorities. The map(s) are provided without any warranty of any kind, either express or implied.

Competing interests Dr. James reports grants from Sanofi Pasteur, outside the submitted work. Dr. Driscoll reports grants from World Health Organization, during the conduct of the study. Dr. Ivers reports grants from National Health and Medical Research Council of Australia, during the conduct of the study. Dr. Jozwiak reports personal fees from TEVA, personal fees from ALAB, personal fees from BOEHRINGER INGELHEIM, personal fees from SYNEXUS, non-financial support from SERVIER, nonfinancial support from MICROLIFE, non-financial support from MEDICOVER, outside the submitted work. Dr. Rakovac reports grants from World Health Organization, during the conduct of the study. Dr Shariful Islam is funded by National Heart Foundation of Australia and Institute for Physical Activity and Nutrition, Deakin University. Dr. Sheikh reports grants from Health Data Research UK, outside the submitted work. Dr. Singh reports personal fees from Crealta/Horizon, Medisys, Fidia, UBM LLC, Trio health, Medscape, WebMD, Clinical Care options, Clearview healthcare partners, Putnam associates, Spherix, Practice Point communications, the National Institutes of Health and the American College of Rheumatology, and Speaker's bureau of Simply Speaking, owns stock options in Amarin pharmaceuticals and Viking pharmaceuticals, serves on the steering committee of OMERACT, an international organization that develops measures for clinical trials and receives arm's length funding from 12 pharmaceutical companies, serves on the FDA Arthritis Advisory Committee, is a member of the Veterans Affairs Rheumatology Field Advisory Committee, and is the editor and the Director of the UAB Cochrane Musculoskeletal Group Satellite Center on Network Meta-analysis, outside the submitted work. Dr. Stein reports personal fees from Lundbeck, personal fees from Sun, outside the submitted work. Dr. Degenhardt reports grants from Indivior, Segirus, Reckitt Benckiser, outside the submitted work.

Patient consent for publication Not required.

Provenance and peer review Not commissioned; externally peer reviewed.

Data availability statement Availability of input data depends on original source. Select data are available in a public, open access repository. Select data are available on reasonable request. Select data may be obtained from a third party and are not publicly available. All results relevant to the study are included in the article or uploaded as supplementary information or are available online.

Open access This is an open access article distributed in accordance with the Creative Commons Attribution 4.0 Unported (CC BY 4.0) license, which permits others to copy, redistribute, remix, transform and build upon this work for any purpose, provided the original work is properly cited, a link to the licence is given, and indication of whether changes were made. See: https://creativecommons.org/ licenses/by/4.0/.

REFERENCES

- 1 GBD 2016 Traumatic Brain Injury and Spinal Cord Injury Collaborators. Global, regional, and national burden of traumatic brain injury and spinal cord injury, 1990-2016: a systematic analysis for the global burden of disease study 2016. *Lancet Neurol* 2016;18:56–87.
- 2 Kotagal M, Agarwal-Harding KJ, Mock C, et al. Health and economic benefits of improved injury prevention and trauma care worldwide. PLoS One 2014;9:e91862.
- 3 Sunshine JE, Meo N, Kassebaum NJ, et al. Association of adverse effects of medical treatment with mortality in the United States: a secondary analysis of the global burden of diseases, injuries, and risk factors study. JAMA Netw Open 2019;2:e187041.
- 4 Dandona R, Kumar GA, Kharyal A, et al. Mortality due to snakebite and other venomous animals in the Indian state of Bihar: findings from a representative mortality study. *PLoS One* 2018;13:e0198900.
- 5 Jha AK, Larizgoitia I, Audera-Lopez C, *et al*. The global burden of unsafe medical care: Analytic modelling of observational studies. *BMJ Qual Saf* 2013;22:809–15.
- 6 Goal 3. sustainable development knowledge platform. Available: https://sustainabled evelopment.un.org/sdg3 [Accessed 29 Sep 2019].
- 7 Wong E, Leong MKF, Anantharaman V, *et al*. Road traffic accident mortality in Singapore. *J Emerg Med* 2002;22:139–46.
- 8 Hsiao M, Malhotra A, Thakur JS, et al. Road traffic injury mortality and its mechanisms in India: nationally representative mortality survey of 1.1 million homes. BMJ Open 2013;3:e002621.
- 9 Montazeri A. Road-traffic-related mortality in Iran: a descriptive study. *Public Health* 2004;118:110–3.
- 10 Ohlin M, Algurén B, Lie A. Analysis of bicycle crashes in Sweden involving injuries with high risk of health loss. *Traffic Inj Prev* 2019;20:613–8.
- 11 Haagsma JA, Graetz N, Bolliger I, et al. The global burden of injury: incidence, mortality, disability-adjusted life years and time trends from the global burden of disease study 2013. *Injury Prevention* 2015:injuryprev-2015-041616.
- 12 Dicker D, Nguyen G, Abate D, et al. Global, regional, and national age-sex-specific mortality and life expectancy, 1950–2017: a systematic analysis for the global burden of disease study 2017. The Lancet 2018;392:1684–735.
- 13 Roth GA, Abate D, Abate KH, et al. Global, regional, and national age-sex-specific mortality for 282 causes of death in 195 countries and territories, 1980–2017: a systematic analysis for the global burden of disease study 2017. The Lancet 2018;392:1736–88.
- 14 Stanaway JD, Afshin A, Gakidou E, *et al*. Global, regional, and national comparative risk assessment of 84 behavioural, environmental and occupational, and metabolic

risks or clusters of risks for 195 countries and territories, 1990–2017: a systematic analysis for the global burden of disease study 2017. *The Lancet* 2018;392:1923–94.

- 15 Kyu HH, Abate D, Abate KH, et al. Global, regional, and national disability-adjusted life-years (DALYs) for 359 diseases and injuries and healthy life expectancy (HALE) for 195 countries and territories, 1990–2017: a systematic analysis for the global burden of disease study 2017. The Lancet 2018;392:1859–922.
- 16 James SL, Abate D, Abate KH, et al. Global, regional, and national incidence, prevalence, and years lived with disability for 354 diseases and injuries for 195 countries and territories, 1990–2017: a systematic analysis for the global burden of disease study 2017. The Lancet 2018;392:1789–858.
- 17 Murray CJL, Callender CSKH, Kulikoff XR, et al. Population and fertility by age and sex for 195 countries and territories, 1950–2017: a systematic analysis for the global burden of disease study 2017. The Lancet 2018;392:1995–2051.
- 18 Foreman KJ, Lozano R, Lopez AD, et al. Modeling causes of death: an integrated approach using CODEm. Popul Health Metr 2012;10:1.
- 19 Naghavi M, Makela S, Foreman K, et al. Algorithms for enhancing public health utility of national causes-of-death data. *Popul Health Metr* 2010;8:9.
- 20 Foreman KJ, Naghavi M, Ezzati M. Improving the usefulness of US mortality data: new methods for reclassification of underlying cause of death. *Popul Health Metr* 2016;14.
- 21 China Zhuhai Study 2006-2007 China CDC | GHDx. Available: http://ghdx. healthdata.org/record/china-zhuhai-study-2006-2007-china-cdc [Accessed 15 May 2018].
- 22 Functional outcome at 2.5, 5, 9, and 24 months after injury in the Netherlands | GHDx. Available: http://ghdx.healthdata.org/record/functional-outcome-25-5-9-and-24-months-after-injury-netherlands [Accessed 15 May 2018].
- 23 Health-Related quality of life after burns: a prospective multicentre cohort study with 18 months follow-up | GHDx. Available: http://ghdx.healthdata.org/record/healthrelated-quality-life-after-burns-prospective-multicentre-cohort-study-18-monthsfollow [Accessed 15 May 2018].
- 24 Netherlands injury surveillance system 2007 | GHDx. Available: http://ghdx. healthdata.org/record/netherlands-injury-surveillance-system-2007 [Accessed 15 May 2018].
- 25 Netherlands injury surveillance system 2010 | GHDx. Available: http://ghdx. healthdata.org/record/netherlands-injury-surveillance-system-2010 [Accessed 14 May 2018].
- 26 Mackenzie EJ, Rivara FP, Jurkovich GJ, et al. The national study on costs and outcomes of trauma. J Trauma 2007;63:S54–67.
- 27 Traumatic Brain Injury(TBI) Follow-Up Registry and Surveillance of TBI in the Emergency Department (ED); Notice of Availability of Funds. Federal Register, 2002. Available: https://www.federalregister.gov/documents/2002/05/08/02-11359/ traumatic-brain-injurytbi-follow-up-registry-and-surveillance-of-tbi-in-the-emergencydepartment-ed [Accessed 14 May 2018].
- 28 Salomon JA, Haagsma JA, Davis Á, et al. Disability weights for the global burden of disease 2013 study. Lancet Glob Health 2015;3:e712–23.
- 29 Stevens GA, Alkema L, Black RE, et al. Guidelines for accurate and transparent health estimates reporting: the gather statement. *The Lancet* 2016;388:e19–23.
- 30 Lim SS, Updike RL, Kaldjian AS, *et al*. Measuring human capital: a systematic analysis of 195 countries and territories, 1990–2016. *The Lancet* 2018;392:1217–34.
- 31 Fann JR, Ribe AR, Pedersen HS, et al. Long-Term risk of dementia among people with traumatic brain injury in Denmark: a population-based observational cohort study. The Lancet Psychiatry 2018;5:424–31.
- 32 Who | global status report on road safety, 2018. Available: https://www.who.int/ violence_injury_prevention/road_safety_status/2018/en/ [Accessed 22 Jul 2019].
- 33 Safety 2020. Safety 2020. Available: https://www.worldsafety2020.com [Accessed 22 Jul 2019].