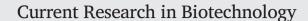
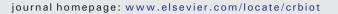
Contents lists available at ScienceDirect









Current research in biotechnology: Exploring the biotech forefront



Andy Wai Kan Yeung ^{a,*}, Nikolay T. Tzvetkov ^{b,c}, Vijai K. Gupta ^d, Subash C. Gupta ^e, Gorka Orive ^{f,g,h}, Günther K. Bonn ^{i,j}, Bernd Fiebich ^k, Anupam Bishayee ¹, Thomas Efferth ^m, Jianbo Xiao ⁿ, Ana Sanches Silva ^{o,p}, Gian Luigi Russo ^q, Maria Daglia ^{r,au}, Maurizio Battino ^{s,t}, Ilkay Erdogan Orhan ^u, Ferdinando Nicoletti ^v, Michael Heinrich ^w, Bharat Bhushan Aggarwal ^x, Marc Diederich ^y, Maciej Banach ^z, Wolfram Weckwerth ^{aa,ab}, Rudolf Bauer ^{ac}, George Perry ^{ad}, Edward A. Bayer ^{ae}, Lukas A. Huber ^{af,ag}, Jean-Luc Wolfender ^{ah}, Robert Verpoorte ^{ai}, Francisco A. Macias ^{aj}, Michael Wink ^{ak}, Marc Stadler ^{al}, Simon Gibbons ^{am}, Alejandro Cifuentes ^{an}, Elena Ibanez ^{an}, Gérard Lizard ^{ao}, Rolf Müller ^{ap},

Michael Ristow^{ar}, Atanas G. Atanasov^{aq,as,at,**}

^a Oral and Maxillofacial Radiology, Applied Oral Sciences and Community Dental Care, Faculty of Dentistry, The University of Hong Kong, Hong Kong, China

^b Institute of Molecular Biology "Roumen Tsanev", Department of Biochemical Pharmacology and Drug Design, Bulgarian Academy of Sciences, Acad. G. Bonchev Str., Bl. 21, 1113

Sofia, Bulgaria

- ^d Department of Chemistry and Biotechnology, ERA Chair of Green Chemistry, Tallinn University of Technology, 12618 Tallinn, Estonia
- ^e Department of Biochemistry, Institute of Science, Banaras Hindu University, Varanasi 221 005, India
- ^f NanoBioCel Group, Laboratory of Pharmaceutics, School of Pharmacy, University of the Basque Country UPV/EHU, Paseo de la Universidad 7, 01006 Vitoria-Gasteiz, Spain
- ⁸ Biomedical Research Networking Centre in Bioengineering, Biomaterials and Nanomedicine (CIBER-BBN), Vitoria-Gasteiz, Spain
- ^h University Institute for Regenerative Medicine and Oral Implantology UIRMI (UPV/EHU-Fundación Eduardo Anitua), Vitoria, Spain
- ⁱ Institute of Analytical Chemistry and Radiochemistry, Leopold-Franzens University of Innsbruck, Austria
- ^j Austrian Drug Screening Institute ADSI, CCB—Center of Chemistry and Biomedicine, Innsbruck, Austria
- ^k VivaCell Biotechnology GmbH, Ferdinand-Porsche-Str. 5, D-79211 Denzlingen, Germany
- ¹ Lake Erie College of Osteopathic Medicine, Bradenton, FL, USA
- ^m Department of Pharmaceutical Biology, Institute of Pharmacy and Biochemistry, Johannes Gutenberg University, Mainz, Germany
- ⁿ Institute of Chinese Medical Sciences, State Key Laboratory of Quality Research in Chinese Medicine, University of Macau, Macau, China
- ° National Institute for Agricultural and Veterinary Research (INIAV), Vila do Conde, Portugal
- ^p Center for Study in Animal Science (CECA), ICETA, University of Porto, Oporto, Portugal
- ^q Institute of Food Sciences, National Research Council, Avellino, Italy
- r Department of Pharmacy, University of Naples Federico II, Via Domenico Montesano 49, Naples 80131, Italy
- ^s Nutrition and Food Science Group, Dept. of Analytical and Food Chemistry, CITACA, CACTI, University of Vigo, Vigo Campus, Vigo, Spain
- t Department of Clinical Sciences, Faculty of Medicine, Università Politecnica delle Marche, Ancona, Italy
- ^u Department of Pharmacognosy, Faculty of Pharmacy, Gazi University, Ankara, Turkey
- v Department of Biomedical and Biotechnological Sciences, University of Catania, Catania, Italy
- W Research Group 'Pharmacognosy and Phytotherapy', UCL School of Pharmacy, London, UK
- ^x Inflammation Research Center, San Diego, CA, USA
- ^y Department of Pharmacy, College of Pharmacy, Seoul National University, Seoul, South Korea
- ² Department of Hypertension, Medical University of Lodz, Lodz, Poland
- ^{aa} Department of Ecogenomics and Systems Biology, University of Vienna, Vienna, Austria
- ^{ab} Vienna Metabolomics Center, University of Vienna, Vienna, Austria
- ^{ac} Institute of Pharmaceutical Sciences, Department of Pharmacognosy, University of Graz, Graz, Austria
- ad Department of Biology, The University of Texas at San Antonio, San Antonio, TX, USA
- ae Department of Biomolecular Sciences, The Weizmann Institute of Science, Rehovot, Israel
- ^{af} Cell Biology, Biocenter, Innsbruck Medical University, Innsbruck, Austria
- ^{ag} Austrian Drug Screening Institute-ADSI, Innsbruck, Austria
- ^{ah} School of Pharmaceutical Sciences, University of Geneva, University of Lausanne, Geneva, Switzerland
- ^{ai} Natural Products Laboratory, Institute of Biology, Leiden University, Leiden, the Netherlands

^{aj} Allelopathy Group, Department of Organic Chemistry, Institute of Biomolecules (INBIO), Campus de Excelencia Internacional (ceiA3), School of Science, University of Cadiz, Cadiz, Spain

^{ak} Institute of Pharmacy and Molecular Biotechnology, Heidelberg University, Heidelberg, Germany

al Helmholtz-Center for Infection Research, Department of Microbial Drugs, Braunschweig, Germany

^{am} Research Department of Pharmaceutical and Biological Chemistry, UCL School of Pharmacy, London, UK

* Corresponding author.

E-mail addresses: ndyeung@hku.hk, (A.W.K. Yeung), a.atanasov.mailbox@gmail.com, atanas.atanasov@univie.ac.at. (A.G. Atanasov).

 $2590-2628/ ©\ 2019 \ The \ Authors. \ Published \ by \ Elsevier \ B.V. \ This is an open access article under the CC BY license (http://creativecommons.org/licenses/by/4.0/).$

^c Pharmaceutical Institute, University of Bonn, An der Immenburg 4, 53121 Bonn, Germany

^{**} Correspondence to: A.G. Atanasov, The Institute of Genetics and Animal Breeding, Polish Academy of Sciences, Jastrzębiec, 05-552 Magdalenka, Poland.

an Laboratory of Foodomics, Bioactivity and Food Analysis Department, Institute of Food Science Research CIAL (UAM-CSIC), Madrid, Spain

ao Team Bio-PeroxIL, Biochemistry of the Peroxisome, Inflammation and Lipid Metabolism' (EA7270)/University Bourgogne Franche-Comté/Inserm, Dijon, France

^{ap} ThematicTranslational Unit Novel Antibiotics, German Center for Infection Research (DZIF), Braunschweig, Germany

^{aq} The Institute of Genetics and Animal Breeding, Polish Academy of Sciences, Jastrzębiec, 05-552 Magdalenka, Poland

ar Institute of Translational Medicine, Department of Health Sciences and Technology, Swiss Federal Institute for Technology (ETH) Zürich, Switzerland

^{as} Department of Pharmacognosy, University of Vienna, Vienna, Austria

^{at} Institute of Neurobiology, Bulgarian Academy of Sciences, Sofia, Bulgaria

^{au} International Research Center for Food Nutrition and Safety, Jiangsu University, 212013 Zhenjiang, China

ARTICLE INFO

Article history: Received 28 June 2019 Received in revised form 28 August 2019 Accepted 28 August 2019

Keywords: Metabolic engineering Escherichia coli Saccharomyces cerevisiae Nanoparticles Nanotechnology Bioremediation

ABSTRACT

Biotechnology is an evolving research field that covers a broad range of topics. Here we aimed to evaluate the latest research literature, to identify prominent research themes, major contributors in terms of institutions, countries/regions, and journals. The Web of Science Core Collection online database was searched to retrieve biotechnology articles published since 2017. In total, 12,351 publications were identified and analyzed. Over 8500 institutions contributed to these biotechnology publications, with the top 5 most productive ones scattered over France, China, the United States of America, Spain, and Brazil. Over 140 countries/regions contributed to the biotechnology research literature, led by the United States of America, China, Germany, Brazil, and India. *Journal of Bioscience and Bioengineering* was the most productive journal in terms of number of publications. Metabolic engineering was among the most prevalent biotechnology study themes, and *Escherichia coli* and *Saccharomyces cereviae* were frequently used in biotechnology investigations, including the biosynthesis of useful biomolecules, such as myo-inositol (vitamin B8), monoterpenes, adipic acid, astaxanthin, and ethanol. Nanoparticles and nanotechnology were identified too as emerging biotechnology research themes of great significance. Biotechnology continues to evolve and will remain a major driver of societal innovation and development.

1. Introduction

Biotechnology research covers a broad range of topics. As defined in the scopes of the journals Current Research in Biotechnology and Current Opinion in Biotechnology, major themes of biotechnology research include genetic and molecular engineering; tissue, cell, and pathway engineering; plant and animal biotechnology; food biotechnology; energy biotechnology; environmental biotechnology; analytical biotechnology; systems biology; nanobiotechnology; chemical biotechnology; medicinal and pharmaceutical biotechnology. The term biotechnology is attributed to be coined by the agricultural economist-cum-engineer Karl Erkey from Hungary, exactly 100 years ago. Karl Erkey defined biotechnology as, translated into English, "all the lines of work by which products are produced from raw materials with the aid of living organisms" (Amarakoon et al., 2017; Bud, 1994). The Organization for Economic Co-operation and Development (OECD), an intergovernmental economic organization with 36 member countries, refined the definition of biotechnology as "application of scientific and engineering principles to the processing of materials by biological agents to provide goods and services; new biotechnology involves the use of cellular and molecular processes to solve problems or make products" (Amarakoon et al., 2017). Starting in the mid-1980s, biotechnology became a very popular word in the title of research publications, appearing in papers concerning business, industry, biomedicine, chemical engineering, agricultural sciences, and even social sciences (Kennedy, 1991). In short, biotechnology signifies a new biological approach to a wide range of industries.

Biotechnology was suggested to have mainly 4 sectors, white, red, green, and blue, which represent industrial, pharmaceutical/medical, food and agriculture, and environment/marine, respectively (Barcelos et al., 2018). Two well-known examples of daily applications of biotechnology are the production of the multifunctional citric acid by fermentation with the aid of *Aspergillus niger*, and, to a lesser extent, *Yarrowia lipolytica* (Karaffa and Kubicek, 2003), as well as the use of *Y. lipolytica* as a model for bio-oil production (Beopoulos et al., 2009); and the production of non-nutritive sweeteners, steviol glucosides and mogrosides, from plants *Stevia rebaudiana* and *Siraitia grosvenorii*, respectively (Pawar et al., 2013). Meanwhile, genetically-modified (GM) foods represent another biotechnology-derived aspect that significantly affects our everyday life. A survey conducted in 2002 reported that the majority of consumers were negative about GM foods, as their moral and ethical concerns about GM food consumption outweighed the benefits of better taste and lower

price (Magnusson and Hursti, 2002). In 2015, however, GM crops were already grown on 180 million hectares of land in 28 countries, equivalent to 10% of total arable land worldwide (Taheri et al., 2017). While GM crops and GM foods will likely continue to flourish with the advancements in biotechnology, consumer surveys repeatedly indicate inferior consumer acceptance reflected in the lower willingness of purchasers to pay for GM foods than for non-GM foods (Colson and Rousu, 2013).

Red (medical and pharmaceutical) biotechnology has witnessed important recent developments and makes strong impact on human health and disease therapies. Biotechnology has been a frontline field driving both uncovering of molecular mechanisms of diseases and identification of new molecular biomarkers and drug targets (*e.g.*, through the use of engineered biological models with knock-out, knock-down, or overexpression of relevant proteins), as well as the identification and subsequent pharmaceutical development of therapeutics (*e.g.*, many antibiotics, other smallmolecule natural product-derived drugs, and recombinant proteins such as antibodies and hormones) (Gartland et al., 2013).

Bibliometric analyses of biotechnology literature were so far occasionally published to reflect on the evolution of the field or evaluate the contributions and performances of specific countries. For a detailed list of such studies published until 2001, readers are referred to Table 1 of the work published in 2002 by Dalpé (Dalpé, 2002). In this latest addition of biotechnology literature analysis, we aimed to unveil the latest trends (since 2017) in biotechnology research. By analyzing the research literature, we identified the latest popular research themes, major contributors in terms of institutions, countries/regions, and journals.

2. Materials and methods

2.1. Literature search

In May 2019, a search was conducted through the Web of Science (WoS) Core Collection electronic database (Clarivate Analytics, Philadelphia, USA) to identify the latest biotechnology publications. The following search string was used: TOPIC = ("biotech*"). This search strategy yielded publications that mentioned the words biotech, biotechnology or their derivatives in the title, abstract, or keywords. In order to focus on contemporary biotechnology research trends, only articles published between 2017 and 2019 were included.

2.2. Data extraction and analysis

The bibliographic data of the included biotechnology publications were extracted, which included publication year, authorship, institutions, countries/regions of the institutions, journal title, WoS journal category, publication type, language, publication count, and citation count. The "Analyze" and "Create Citation Report" functions of the WoS platform were used for the initial analyses. The "full records and cited references" were exported and loaded into VOSviewer software (version 1.6.11, www.vosviewer.com) for further bibliometric analyses.

The VOSviewer software analyzes the terms used in titles and abstracts of the included publications, relates them to publication and citation data, and illustrates the results by a term map (van Eck and Waltman, 2009; Yeung et al., 2017; Yeung et al., 2019a). In a term map, the bubble size reflects how frequently a term is mentioned in the included publications (multiple mentioning in one publication counts as one only). The bubble color, on the other hand, reflects how frequently a publication mentioning the term is cited on average (citations per publication, CPP). Lastly, the distance between two bubbles reflects how frequently two terms are mentioned in the same publications. Only words that appear in at least 1% (n = 124) of the manuscripts are analyzed and visualized. The frequencies of author keywords and keywords added by WoS are also analyzed by VOSviewer.

3. Results and discussion

3.1. General landscape

The annual numbers of biotechnology publications indexed in WoS for years 2017-2019 (until May) were 5294, 5345, and 1712 respectively, summing up to a total of 12,351. These articles were predominantly published in English (n = 12,045; 97.5%). Original articles (n = 9043; 73.2%) were more prevalent than review papers (n = 2308; 18.7%), proceedings papers (n = 569; 4.6%), editorial materials (327; 2.6%), or meeting abstracts (n = 126; 1.0%) (Fig. 1). Among the top 25 most productive authors, 18 had a Chinese name, with the top 2 being "Wang Y" and "Zhang Y". It is a known issue of WoS that some publications are recorded with initialized author names, which may confound the authors' publication counts by merging multiple authors into one, especially for initialized Chinese names (Yeung et al., 2019b). Therefore, no further analysis of authorship was performed.

Current Research in Biotechnology 1 (2019) 34-40

Table 1

The top 5 most productive institutions, countries/regions, and journals.

Contributor	Publication count	Citation per
	(% of total)	publication
Institution		
French National Center for Scientific Research (CNRS)	236 (1.9%)	3.6
Chinese Academy of Sciences	216 (1.7%)	3.6
University of California system	214 (1.7%)	4.6
Spanish National Research Council (CSIC)	204 (1.7%)	4.4
University of São Paulo	177 (1.4%)	2.6
Country/region		
The United States of America	2208 (17.9%)	3.9
China	1559 (12.6%)	3.3
Germany	1056 (8.6%)	3.6
Brazil	862 (7.0%)	2.0
India	756 (6.1%)	2.8
Journal		
Journal of Bioscience and Bioengineering	500 (4.0%)	1.8
Biotechnology and Bioengineering	224 (1.8%)	6.5
Applied Microbiology and Biotechnology	208 (1.7%)	2.9
Biotechnology Progress	181 (1.5%)	2.3
Scientific Reports	166 (1.3%)	3.1

3.2. Institutions and countries/regions

Over 8500 institutions contributed to these biotechnology publications. The top 5 most productive institutions were scattered over France, China, the United States of America, Spain, and Brazil (Table 1). These were followed by the Russian Academy of Sciences, Helmholtz Association of German Research Centres, French National Institute for Agricultural Research (INRA), the United States of America Department of Energy, and the Technical University of Denmark. Over 140 countries/regions contributed to biotechnology research, with the top 5 most productive ones being the United States of America, China, Germany, Brazil, and India. Together, these distributions highlight the latest (since 2017) worldwide research interest in biotechnology. These findings are also consistent with the report that countries like China, India, and Brazil are among the emerging science influencers that are currently publishing nearly 20 times more papers than they were in the early-1980s (Adams, 2013). A closer look into the most cited Brazilian publications revealed bioremediation as a common theme. Notable examples included an investigation of the gut microbiota as a potential tool to degrade insecticides (de Almeida et al., 2017), utilization of microorganisms for biosorption of the environmental

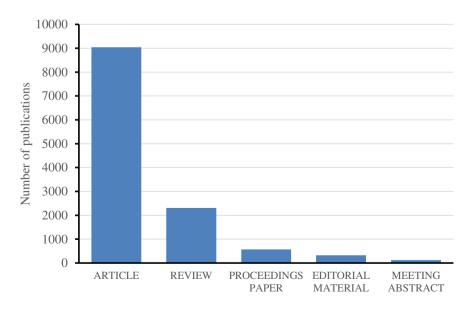


Fig. 1. Publication count of different document types.

Table 2

The publication count and citation *per* publication of the top 20 most productive journal categories.

Journal category	Publication count	Citation per publication
Biotechnology applied microbiology	3599	3.1
Biochemistry molecular biology	1297	3.4
Food science technology	1077	2.1
Microbiology	924	3.2
Chemistry multidisciplinary	817	4.2
Multidisciplinary sciences	665	3.2
Plant sciences	645	2.7
Biochemical research methods	551	2.8
Engineering chemical	470	2.0
Environmental sciences	452	3.3
Pharmacology pharmacy	391	2.3
Materials science multidisciplinary	326	3.3
Chemistry physical	293	3.6
Chemistry applied	274	3.1
Genetics heredity	272	3.1
Nanoscience nanotechnology	267	4.5
Energy fuels	262	5.0
Polymer science	258	4.4
Engineering environmental	237	3.0
Management	223	1.5

contaminant chromium (Vendruscolo et al., 2017), and the use of microalgae and cyanobacteria to biofix carbon dioxide emitted from coal power plants (Duarte et al., 2017). Among the most cited Indian publications, the oxidase laccase was one of the common themes. Notable examples included a study that optimized the production of laccase from a fungus under solid state fermentation (Chenthamarakshan et al., 2017), and a demonstration of biodegradation of toxic textile dyes mediated by laccase produced by bacteria (Kuppusamy et al., 2017).

3.3. Journals and journal categories

Journal of Bioscience and Bioengineering stood out as the most productive journal, having contributed to 4.0% of all publications, more than double of the contribution by the 2nd journal (Biotechnology and Bioengineering; contributing 1.8%). This is different from other recently analyzed sets of literature in which no single journal clearly outperformed the others, e.g., in the research fields of dietary natural products (Yeung et al., 2018a), curcumin (Yeung et al., 2019b), resveratrol (Yeung et al., 2019c), and neuropharmacology (Yeung et al., 2018b). While the reasons for this observation are not entirely clear, it is apparent that Journal of Bioscience and Bioengineering (2018 journal impact factor of 2.03; publishing original full-length research papers, reviews, and Letters to the Editor) might currently represent a platform preferred by authors for publishing biotech-related articles (factors such as broadness of scope, diversity of article types, and acceptance rate can certainly be of importance in the context of this observation). In terms of journal category, we could also show that the dominating category was Biotechnology applied microbiology, having three-fold more contributions compared to the 2nd category. On the other hand, by examining the top 20 categories, one could appreciate the diversity of biotechnology research, which overlapped with the areas of biology, chemistry, engineering, plant sciences, microbiology, pharmacology, genetics, nanoscience, and management (Table 2). This wide spectrum is illustrative for the highly interdisciplinary nature of biotechnology-linked research that expands beyond the life sciences to cover scientific works from fields such as engineering or management. In management journals, for example, relevant publications often analyzed biotechnology cases to investigate how knowledge advancements and maturation could be adopted as product innovations (Capaldo et al., 2017; Moeen and Agarwal, 2017). Along the same lines, biotech startup companies have become popular in recent years, propelled by collaborations between the industry and academia via

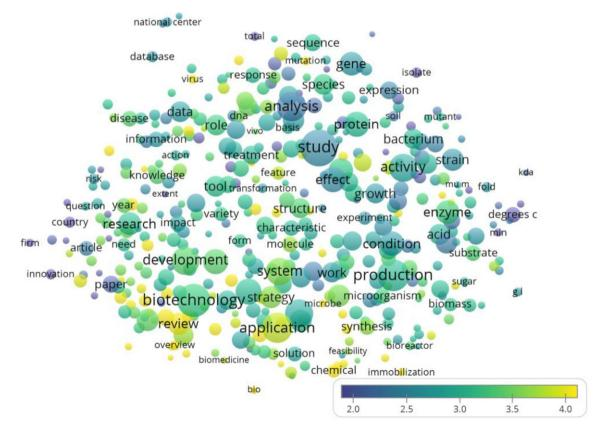


Fig. 2. Term map of biotechnology publications. There were 411 terms that appeared in >1% (n = 124) of the 12,351 publications published in 2017–2019 (until May) and extracted from Web of Science. The bubble size reflects how frequently a term was mentioned in the included publications (multiple mentioning in one publication counted as one only). The bubble color reflects how frequently a publication mentioning the term was cited on average. The distance between two bubbles reflects how frequently two terms were mentioned in the same publications.

various models of consultancy, contract research, and public-private partnerships (Pronk et al., 2015). Hence, we expect an increasing contribution of biotechnology-linked research to be published by management journals in the near future. Along the same line, the highly interdisciplinary nature of biotechnology-linked research is also well reflected in the first four articles accepted for publication in *Current Research in Biotechnology*, which are coming from entirely different research spheres, in particular representing an expert opinion on safety of genome edited crops (Lassoued et al., 2019), research describing the development of whole-cell bacterial electrochemical urea sensor (Cabrera et al., 2019), study on the potential of dietary supplementation with black pepper to improve blood lipid levels, and the development of copper oxide-loaded polyacrylonitrile nanofiber membranes for antimicrobial breath mask applications (Kim et al., 2019).

3.4. Term map

The term map revealed that many of the publications investigated the production (n = 3345; CPP = 3.0) or synthesis (n = 917; CPP = 3.6) of valuable biomolecules, *e.g.*, *via* bacteria (n = 1328; CPP = 3.0) (Fig. 2). Biotechnology was applied to study/modify genes (n = 1831; CPP = 2.6) and enzymes (n = 1875; CPP = 3.2), and to create optimized or synthetic metabolic networks and pathways for the production of biomolecules. Some of the more cited terms included biosensor (n = 170; CPP = 5.9), microbe (n = 252; CPP = 5.1); biofuel (n = 236; CPP = 4.8), polymer (n = 335; CPP = 4.8), metabolic engineering (n = 238; CPP = 4.8), and nanotechnology (n = 194; CPP = 4.4). The 25 most frequently mentioned terms are mostly words with more general meaning (*e.g.*, production, application, analysis) and are listed in Table 3.

3.5. Keywords

Metabolic engineering was the second most prevalent author keyword, ranking in second place immediately after biotechnology, and the related term synthetic biology came in third place. Both author keywords and keywords added by WoS indicated that *Escherichia coli* and *Saccharomyces cerevisiae* were the most frequently used organisms in biotechnology investigations, including biosynthesis of valuable biomolecules (Tables 4 and 5). *E. coli* is a highly popular model organism used in a range of biotechnology applications, such as in metabolic engineering, where it can be modified to produce valuable compounds *via* synthetic metabolic networks (Erb et al.,

Tab	le 3					
ml		05	 	- C	4141	

The top 25 recurring terms from titles and abstrac
--

Term	Publication count (% of total)	Citation per publication
Study	4509 (36.5%)	2.5
Biotechnology	3680 (29.8%)	3.2
Production	3345 (27.1%)	3.0
Application	2977 (24.1%)	3.8
Analysis	2907 (23.5%)	2.3
Activity	2647 (21.4%)	2.8
Process	2635 (21.3%)	2.8
Development	2577 (20.9%)	3.3
System	2462 (19.9%)	3.5
Use	2194 (17.8%)	3.0
Effect	2124 (17.2%)	2.5
Approach	2120 (17.2%)	3.4
Protein	2057 (16.7%)	3.0
Cell	2012 (16.3%)	3.1
Condition	2011 (16.3%)	2.6
Enzyme	1875 (15.2%)	3.2
Gene	1831 (14.8%)	2.6
Research	1758 (14.2%)	3.1
Review	1678 (13.6%)	5.4
Product	1656 (13.4%)	3.1
Property	1625 (13.2%)	3.5
Strain	1624 (13.1%)	2.6
Technology	1617 (13.1%)	3.4
Strategy	1592 (12.9%)	3.5
Concentration	1525 (12.3%)	2.4

Table 4

The top 25	i recurring	author	keywords.
------------	-------------	--------	-----------

Keyword	Total publication count (% of total)	Citation <i>per</i> publication	2017 count	2018 count	2019 count (until May)
Biotechnology	810 (6.6%)	2.3	306	351	134
Metabolic engineering	184 (1.5%)	5.2	68	90	22
Synthetic biology	171 (1.4%)	3.9	50	87	28
Fermentation	131 (1.1%)	2.6	57	52	19
Microalgae	112 (0.9%)	2.9	23	65	23
Escherichia coli	98 (0.8%)	2.8	39	43	14
Cyanobacteria	93 (0.8%)	3.1	34	45	13
Bioremediation	91 (0.7%)	3.8	30	42	13
Saccharomyces cerevisiae	91 (0.7%)	3.0	44	38	7
Biocatalysis	90 (0.7%)	4.8	39	35	14
Nanoparticles	81 (0.7%)	3.6	27	32	17
Immobilization	80 (0.6%)	4.8	30	36	10
Innovation	80 (0.6%)	1.5	30	41	9
Gene expression	76 (0.6%)	2.4	33	35	6
Yeast	76 (0.6%)	2.7	31	26	16
Genome editing	75 (0.6%)	3.1	21	36	15
Bacteria	72 (0.6%)	2.7	18	37	14
Biomass	71 (0.6%)	2.5	31	32	8
Enzymes	70 (0.6%)	2.9	32	26	9
Nanotechnology	70 (0.6%)	3.1	32	26	11
Genetic engineering	65 (0.5%)	2.0	19	34	12
Biodegradation	60 (0.5%)	3.8	13	32	10
Lipase	59 (0.5%)	2.5	6	22	10
Protein engineering	59 (0.5%)	2.4	20	24	14
Industrial biotechnology	56 (0.5%)	2.6	16	31	7

2017), such as myo-inositol (inositol) (You et al., 2017) and monoterpenes (Korman et al., 2017); and in genetic engineering, where the recently developed CRISPR and its associated genome-editing techniques yielded many follow-up studies that apply to diverse species (Burstein et al., 2017; Pawluk et al., 2018; Komor et al., 2017). Similarly, engineered *S. cerevisiae* is, for example, deployed to produce adipic acid, a useful monomer in nylon synthesis (Kruyer and Peralta-Yahya, 2017); astaxanthin, a keto-carotenoid which is a food colorant and potent antioxidant (Zhou et al., 2019); and also biofuels, such as ethanol, converted from xylose in agricultural residues and energy crops (Kwak and Jin, 2017; Jansen et al., 2017). Similarly, biotechnology applications can also be used for scaled-

Table 5

The top 25 recurring	keywords added b	v Web of Science	(Kevwords Plus).

Keyword	Publication count (% of total)	Citation per publication
Escherichia coli	735 (6.0%)	3.9
Expression	716 (5.8%)	2.3
Biotechnology	597 (4.8%)	1.8
Identification	517 (4.2%)	2.1
Growth	497 (4.0%)	2.2
Purification	490 (4.0%)	1.9
Protein	360 (2.9%)	2.2
Saccharomyces cerevisiae	340 (2.8%)	4.1
In vitro	326 (2.6%)	3.6
Biosynthesis	312 (2.5%)	2.9
Gene-expression	312 (2.5%)	3.6
Gene	300 (2.4%)	2.6
Bacteria	267 (2.2%)	2.7
Optimization	266 (2.2%)	2.0
Fermentation	265 (2.1%)	2.5
Diversity	256 (2.1%)	2.1
Proteins	255 (2.1%)	2.3
System	234 (1.9%)	2.9
Performance	225 (1.8%)	1.7
Cells	224 (1.8%)	2.6
Nanoparticles	224 (1.8%)	3.3
Enzymes	216 (1.7%)	2.8
Evolution	214 (1.7%)	3.1
Degradation	212 (1.7%)	2.5
Acid	202 (1.6%)	2.9

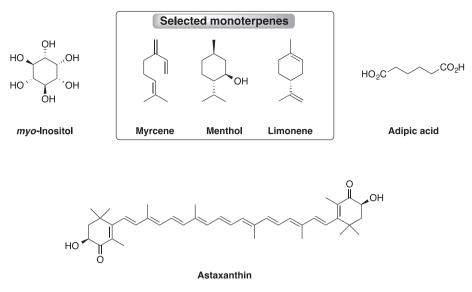


Fig. 3. Structures of selected natural products with biotechnological relevance.

up production of natural products that become successful drugs (Atanasov et al., 2015) or have other biomedical applications (Brahmi et al., 2018; Cătană et al., 2018; Eid et al., 2017; Ververidis et al., 2007). Biocatalysis was another popular topic, which relates to optimization of existing enzymes, including their immobilization for improving their stability and multiple usages, to fit into predefined parameters for producing pharmaceuticals and commodity chemicals (Sheldon and Woodley, 2017). Biocatalysis is also a central theme in environmental and medical bioremediation research (Karigar and Rao, 2011; Mathieu et al., 2009). The chemical structures of selected chemicals with biotechnological relevance are presented in Fig. 3.

Both author keywords and keywords added by WoS indicated nanoparticles and nanotechnology to be trending research themes in the recent (since 2017) biotechnology literature. For instance, some relevant recent works from this area focused on the synthesis of nanofibers that could be applied in tissue engineering, drug delivery systems, and wound dressings (Haider et al., 2018). Important application-area of nanotechnology is also the use of engineered nanoparticle-mediated delivery of genes and biotherapeutic agents (Singh et al., 2017). Metal nanoparticles were also studied as additives to improve the combustion performance and stability of diesel engines (Saxena et al., 2017).

4. Conclusion

We conducted a bibliometric analysis of the biotechnology research literature since 2017. Over 12,000 publications were identified and analyzed. Over 8500 institutions contributed to biotechnology publications during this period. The top 5 most productive institutions were scattered over France, China, the United States of America, Spain, and Brazil. Over 140 countries/regions contributed to biotechnology research, with the top 5 most productive ones being the United States of America, China, Germany, Brazil, and India. Journal of Bioscience and Bioengineering was the most productive journal in terms of numbers of publications, and E. coli and S. cerevisiae were frequently involved in the biotechnology investigations. The traditionally important theme of metabolic engineering was also among the most important biotechnology research topics of the analyzed time period (2017-2019), and nanoparticles/nanotechnology are contemporary trending biotechnology research themes. It is expected that genetic and metabolic engineering will continue to thrive to further improve the efficacy of biosynthesis of useful chemicals and bioremediation of environmental pollutants. When the 25 most frequent keywords for 2017, 2018, and 2019 were examined separately, we found that purification, genomics, fungi, laccase, and biofilm were on the list in 2017, but were replaced by protein engineering, thermostability, biofuels, innovative biotechnologies, and drug delivery in 2019. Biotechnology research as a whole will continue to make strong impact on the environment, medicine, agriculture, food, and other diverse industrial areas. With more advanced technology on protein engineering, biofuels, and drug delivery, it is expected that biotechnology will particularly create a greener environment, and benefit human health.

Funding

Atanas G. Atanasov acknowledges the support by the Polish KNOW (Leading National Research Centre) Scientific Consortium "Healthy Animal—Safe Food," decision of Ministry of Science and Higher Education No. 05-1/KNOW2/2015. Atanas G. Atanasov and Nikolay T. Tzvetkov acknowledge the support by the Bulgarian National Science Fund (BNSF) under Grant No. KP-06-OPR 03/8.

Marc Diederich's research at SNU is supported by National Research Foundation (NRF) [Grant Number 019R1A2C1009231] and by a grant from the MEST of Korea for Tumor Microenvironment Global Core Research Center (GCRC) [Grant Number 2011-0030001]. Support from Brain Korea (BK21) PLUS program and Creative-Pioneering Researchers Program at Seoul National University [Funding number: 370C-20160062] are acknowledged. Marc Diederich also thanks the "Recherche Cancer et Sang" foundation, "Recherches Scientifiques Luxembourg" association, "Een Häerz fir kriibskrank Kanner" association, Action LIONS "Vaincre le Cancer" association and Té lé vie Luxembourg.

Declaration of competing interest

The authors declare that the research was conducted in the absence of any commercial or financial relationships that could be construed as a potential conflict of interest.

References

Adams, J., 2013. Collaborations: the fourth age of research. Nature 497, 557-560.

- Amarakoon, I., Hamilton, C., Mitchell, S., Tennant, P., Roye, M., 2017. Chapter 28 biotechnology. Pharmacognosy: Fundamentals, Applications and Strategies. Academic Press, pp. 549–563.
- Atanasov, A.G., Waltenberger, B., Pferschy-Wenzig, E.-M., Linder, T., Wawrosch, C., Uhrin, P., Temml, V., Wang, L., Schwaiger, S., Heiss, E.H., 2015. Discovery and resupply of pharmacologically active plant-derived natural products: a review. Biotechnol. Adv. 33, 1582–1614.

- Barcelos, M.C., Lupki, F.B., Campolina, G.A., Nelson, D.L., Molina, G., 2018. The colors of biotechnology: general overview and developments of white, green and blue areas. FEMS Microbiol. Lett. 365, fny239.
- Beopoulos, A., Cescut, J., Haddouche, R., Uribelarrea, J.-L., Molina-Jouve, C., Nicaud, J.-M., 2009. Yarrowia lipolytica as a model for bio-oil production. Prog. Lipid Res. 48, 375–387.
- Brahmi, F., Vejux, A., Sghaier, R., Zarrouk, A., Nury, T., Meddeb, W., Rezig, L., Namsi, A., Sassi, K., Yammine, A., 2018. Prevention of 7-ketocholesterol-induced side effects by natural compounds. Crit. Rev. Food Sci. Nutr. 1–20.
- Bud, R., 1994. History of 'biotechnology'. Nature 337, 10.
- Burstein, D., Harrington, L.B., Strutt, S.C., Probst, A.J., Anantharaman, K., Thomas, B.C., Doudna, J.A., Banfield, J.F., 2017. New CRISPR–Cas systems from uncultivated microbes. Nature 542, 237–241.
- Cabrera, C., et al., 2019. Electrochemical Proteus vulgaris whole cell urea sensor in synthetic urine. Current Research in Biotechnology https://doi.org/10.1016/j.crbiot.2019.1007.1002 (Accepted).
- Capaldo, A., Lavie, D., Messeni Petruzzelli, A., 2017. Knowledge maturity and the scientific value of innovations: the roles of knowledge distance and adoption. J. Manag. 43, 503–533.
- Cătană, C.-S., Atanasov, A.G., Berindan-Neagoe, I., 2018. Natural products with anti-aging potential: affected targets and molecular mechanisms. Biotechnol. Adv. 36, 1649–1656.
- Chenthamarakshan, A., Parambayil, N., Miziriya, N., Soumya, P., Lakshmi, M.K., Ramgopal, A., Dileep, A., Nambisan, P., 2017. Optimization of laccase production from *Marasmiellus palmivorus* LA1 by Taguchi method of design of experiments. BMC Biotechnol. 17, 12.
- Colson, G., Rousu, M.C., 2013. What do consumer surveys and experiments reveal and conceal about consumer preferences for genetically modified foods? GM Crops & Food 4, 158–165.
- Dalpé, R., 2002. Bibliometric analysis of biotechnology. Scientometrics 55, 189-213.
- de Almeida, L.G., de Moraes, L.A.B., Trigo, J.R., Omoto, C., Cônsoli, F.L., 2017. The gut microbiota of insecticide-resistant insects houses insecticide-degrading bacteria: a potential source for biotechnological exploitation. PLoS One 12, e0174754.
- Duarte, J.H., de Morais, E.G., Radmann, E.M., Costa, J.A.V., 2017. Biological CO2 mitigation from coal power plant by *Chlorella fusca* and *Spirulina* sp. Bioresour. Technol. 234, 472–475.
- Eid, H.M., Wright, M.L., Anil Kumar, N., Qawasmeh, A., Hassan, S.T., Mocan, A., Nabavi, S.M., Rastrelli, L., Atanasov, A.G., Haddad, P.S., 2017. Significance of microbiota in obesity and metabolic diseases and the modulatory potential by medicinal plant and food ingredients. Front. Pharmacol. 8, 387.
- Erb, T.J., Jones, P.R., Bar-Even, A., 2017. Synthetic metabolism: metabolic engineering meets enzyme design. Curr. Opin. Chem. Biol. 37, 56–62.
- Gartland, K., Bruschi, F., Dundar, M., Gahan, P., Magni, M.V., Akbarova, Y., 2013. Progress towards the 'golden age' of biotechnology. Curr. Opin. Biotechnol. 24, S6–S13.
- Haider, A., Haider, S., Kang, I.-K., 2018. A comprehensive review summarizing the effect of electrospinning parameters and potential applications of nanofibers in biomedical and biotechnology. Arab. J. Chem. 11, 1165–1188.
- Jansen, M.L., Bracher, J.M., Papapetridis, I., Verhoeven, M.D., de Bruijn, H., de Waal, P.P., van Maris, A.J., Klaassen, P., Pronk, J.T., 2017. Saccharomyces cerevisiae strains for secondgeneration ethanol production: from academic exploration to industrial implementation. FEMS Yeast Res. 17, fox044.
- Karaffa, L., Kubicek, C.P., 2003. Aspergillus niger citric acid accumulation: do we understand this well working black box? Appl. Microbiol. Biotechnol. 61, 189–196.
- Karigar, C.S., Rao, S.S., 2011. Role of microbial enzymes in the bioremediation of pollutants: a review. Enzyme Research 2011, 805187.
- Kennedy, M.J., 1991. The evolution of the word 'biotechnology'. Trends Biotechnol. 9, 218–220.
- Kim, I., et al., 2019. Copper oxide (CuO) loaded polyacrylonitrile (PAN) nanofiber membranes for antimicrobial breath mask applications. Current Research in Biotechnology https:// doi.org/10.1016/j.crbiot.2019.1007.1001 (Accepted).
- Komor, A.C., Badran, A.H., Liu, D.R., 2017. CRISPR-based technologies for the manipulation of eukaryotic genomes. Cell 168, 20–36.
- Korman, T.P., Opgenorth, P.H., Bowie, J.U., 2017. A synthetic biochemistry platform for cell free production of monoterpenes from glucose. Nat. Commun. 8, 15526.
- Kruyer, N.S., Peralta-Yahya, P., 2017. Metabolic engineering strategies to bio-adipic acid production. Curr. Opin. Biotechnol. 45, 136–143.

- Kuppusamy, S., Sethurajan, M., Kadarkarai, M., Aruliah, R., 2017. Biodecolourization of textile dyes by novel, indigenous *Pseudomonas stutzeri* MN1 and *Acinetobacter baumannii* MN3. J. Environ. Chem. Eng. 5, 716–724.
- Kwak, S., Jin, Y.-S., 2017. Production of fuels and chemicals from xylose by engineered Saccharomyces cerevisiae: a review and perspective. Microb. Cell Factories 16, 82.
- Lassoued, R., et al., 2019. Risk and safety considerations of genome edited crops: expert opinion. Current Research in Biotechnology https://doi.org/10.1016/j.crbiot.2019.1008.1001 (Accepted).
- Magnusson, M.K., Hursti, U.-K.K., 2002. Consumer attitudes towards genetically modified foods. Appetite 39, 9–24.
- Mathieu, J.M., Schloendorn, J., Rittmann, B.E., Alvarez, P.J., 2009. Medical bioremediation of age-related diseases. Microb. Cell Factories 8, 21.
- Moeen, M., Agarwal, R., 2017. Incubation of an industry: heterogeneous knowledge bases and modes of value capture. Strateg. Manag. J. 38, 566–587.
- Pawar, R.S., Krynitsky, A.J., Rader, J.I., 2013. Sweeteners from plants—with emphasis on Stevia rebaudiana (Bertoni) and Siraitia grosvenorii (Swingle). Anal. Bioanal. Chem. 405, 4397–4407.
- Pawluk, A., Davidson, A.R., Maxwell, K.L., 2018. Anti-CRISPR: discovery, mechanism and function. Nat. Rev. Microbiol. 16, 12–17.
- Pronk, J.T., Lee, S.Y., Lievense, J., Pierce, J., Palsson, B., Uhlen, M., Nielsen, J., 2015. How to set up collaborations between academia and industrial biotech companies. Nat. Biotechnol. 33, 237–240.
- Saxena, V., Kumar, N., Saxena, V.K., 2017. A comprehensive review on combustion and stability aspects of metal nanoparticles and its additive effect on diesel and biodiesel fuelled CI engine. Renew. Sust. Energ. Rev. 70, 563–588.
- Sheldon, R.A., Woodley, J.M., 2017. Role of biocatalysis in sustainable chemistry. Chem. Rev. 118, 801–838.
- Singh, B.N., Gupta, V.K., Chen, J., Atanasov, A.G., 2017. Organic nanoparticle-based combinatory approaches for gene therapy. Trends Biotechnol. 35, 1121–1124.
- Taheri, F., Azadi, H., D'Haese, M., 2017. A world without hunger: organic or GM crops? Sustainability 9, 580.
- van Eck, N.J., Waltman, L., 2009. Software survey: VOSviewer, a computer program for bibliometric mapping. Scientometrics 84, 523–538.
- Vendruscolo, F., da Rocha Ferreira, G.L., Antoniosi Filho, N.R., 2017. Biosorption of hexavalent chromium by microorganisms. Int. Biodeterior. Biodegradation 119, 87–95.
- Ververidis, F., Trantas, E., Douglas, C., Vollmer, G., Kretzschmar, G., Panopoulos, N., 2007. Biotechnology of flavonoids and other phenylpropanoid-derived natural products. Part II: reconstruction of multienzyme pathways in plants and microbes. Biotechnology Journal: Healthcare Nutrition Technology 2, 1235–1249.
- Yeung, A.W.K., Goto, T.K., Leung, W.K., 2017. The changing landscape of neuroscience research, 2006–2015: a bibliometric study. Front. Neurosci. 11, 120.
- Yeung, A.W.K., Aggarwal, B., Barreca, D., Battino, M., Belwal, T., Horbańczuk, O., Berindan-Neagoe, I., Bishayee, A., Daglia, M., Devkota, H., et al., 2018a. Dietary natural products and their potential to influence health and disease including animal model studies. Anim. Sci. Paper Rep. 36, 345–358.
- Yeung, A.W.K., Tzvetkov, N.T., Atanasov, A.G., 2018b. When neuroscience meets pharmacology: a neuropharmacology literature analysis. Front. Neurosci. 12, 852.
- Yeung, A.W.K., Tzvetkov, N.T., Zengin, G., Wang, D., Xu, S., Mitrović, G., Brnčić, M., Dall'Acqua, S., Pirgozliev, V., Kijjoa, A., et al., 2019a. The berries on the top. Journal of Berry Research 9, 125–139.
- Yeung, A.W.K., Horbańczuk, M., Tzvetkov, N.T., Mocan, A., Carradori, S., Maggi, F., Marchewka, J., Sut, S., Dall'Acqua, S., Gan, R.-Y., et al., 2019b. Curcumin: total-scale analysis of the scientific literature. Molecules 24, 1393.
- Yeung, A.W.K., Aggarwal, B.B., Orhan, I.E., Horbańczuk, O.K., Barreca, D., Battino, M., Belwal, T., Bishayee, A., Daglia, M., Devkota, H.P., et al., 2019c. Resveratrol, a popular dietary supplement for human and animal health: quantitative research literature analysis - a review. Anim. Sci. Paper Rep. 37, 103–118.
- You, C., Shi, T., Li, Y., Han, P., Zhou, X., Zhang, Y.H.P., 2017. An *in vitro* synthetic biology platform for the industrial biomanufacturing of myo-inositol from starch. Biotechnol. Bioeng. 114, 1855–1864.
- Zhou, P., Li, M., Shen, B., Yao, Z., Bian, Q., Ye, L., Yu, H., 2019. Directed coevolution of βcarotene ketolase and hydroxylase and its application in temperature-regulated biosynthesis of astaxanthin. J. Agric. Food Chem. 67, 1072–1080.