Direct Measurement of Nuclear Dependence of Charged Current Quasielasticlike Neutrino Interactions Using MINERvA

M. Betancourt, A. Ghosh, T. Walton, O. Altinok, L. Bellantoni, A. Bercellie, A. Bodek, A. Bravar, T. Cai, D. A. Martinez Caicedo, M. F. Carneiro, S. A. Dytman, G. A. Díaz, J. Felix, L. Fields, H. Fine, R. Fine, R. Galindo, H. Gallagher, A. Ghosh, C. Golan, G. A. Gran, D. A. Harris, A. Higuera, Hurtado, Hurtado, M. Kiveni, J. Kleykamp, T. Le, Maher, G. Manly, W. A. Mann, C. M. Marshall, K. S. McFarland, L. C. L. McGivern, A. M. McGowan, B. Messerly, J. Miller, A. Mislivec, J. G. Morfín, J. Mousseau, D. Naples, J. K. Nelson, A. Norrick, Nuruzzaman, G. E. Patrick, G. N. Perdue, M. A. Ramírez, L. Ren, D. Rimal, P. A. Rodrigues, D. Ruterbories, H. Schellman, M. Wospakrik, M. Wospakrik, and B. Yaeggy

(MINERvA Collaboration)

```
<sup>1</sup>Fermi National Accelerator Laboratory, Batavia, Illinois 60510, USA
<sup>2</sup>Departamento de Física, Universidad Técnica Federico Santa María, Avenida España 1680 Casilla 110-V, Valparaíso, Chile
                           <sup>3</sup>Physics Department, Tufts University, Medford, Massachusetts 02155, USA
                                    <sup>4</sup>University of Rochester, Rochester, New York 14627, USA
                                        <sup>5</sup>University of Geneva, 1211 Geneva 4, Switzerland
<sup>6</sup>Centro Brasileiro de Pesquisas Físicas, Rua Dr. Xavier Sigaud 150, Urca, Rio de Janeiro, Rio de Janeiro 22290-180, Brazil
                        ^{7}Department of Physics, Oregon State University, Corvallis, Oregon 97331, USA
            <sup>8</sup>Department of Physics and Astronomy, University of Pittsburgh, Pittsburgh, Pennsylvania 15260, USA
      <sup>9</sup>Sección Física, Departamento de Ciencias, Pontificia Universidad Católica del Perú, Apartado 1761, Lima, Perú
                               <sup>10</sup>Campus León y Campus Guanajuato, Universidad de Guanajuato,
                      Lascurain de Retana No. 5, Colonia Centro, Guanajuato 36000, Guanajuato México
                                     <sup>11</sup>Northwestern University, Evanston, Illinois 60208, USA
             <sup>12</sup>Institute of Theoretical Physics, Wrocław University, plac Maxa Borna 9, 50-204 Wrocław, Poland
                   <sup>3</sup>Department of Physics, University of Minnesota—Duluth, Duluth, Minnesota 55812, USA
                               <sup>14</sup>Universidad Nacional de Ingeniería, Apartado 31139, Lima, Perú
                      <sup>15</sup>Rutgers, The State University of New Jersey, Piscataway, New Jersey 08854, USA
            <sup>16</sup>Massachusetts College of Liberal Arts, 375 Church Street, North Adams, Massachusetts 01247, USA
                        <sup>17</sup>University of Florida, Department of Physics, Gainesville, Floarida 32611, USA
                   <sup>18</sup>Department of Physics, College of William & Mary, Williamsburg, Virginia 23187, USA
                                   <sup>19</sup>University of Mississippi, Oxford, Mississippi 38677, USA
                                       (Received 16 May 2017; published 25 August 2017)
```

Charged-current ν_{μ} interactions on carbon, iron, and lead with a final state hadronic system of one or more protons with zero mesons are used to investigate the influence of the nuclear environment on quasielasticlike interactions. The transferred four-momentum squared to the target nucleus, Q^2 , is reconstructed based on the kinematics of the leading proton, and differential cross sections versus Q^2 and the cross-section ratios of iron, lead, and carbon to scintillator are measured for the first time in a single experiment. The measurements show a dependence on the atomic number. While the quasielasticlike scattering on carbon is compatible with predictions, the trends exhibited by scattering on iron and lead favor a prediction with intranuclear rescattering of hadrons accounted for by a conventional particle cascade treatment. These measurements help discriminate between different models of both initial state nucleons and final state interactions used in the neutrino oscillation experiments.

DOI: 10.1103/PhysRevLett.119.082001

Accurate neutrino cross-section measurements and modeling of nuclear effects are required for precise measurements of neutrino oscillation physics such as *CP* violation and the ordering of the neutrino masses [1,2]. One of the most important channels for lower neutrino energy

oscillation experiments is charged current quasielastic (CCQE) scattering, in which a neutrino exchanges a W with a neutron, producing one lepton and one proton in the final state, along with a possibly excited nucleus which typically is undetected. Experiments such as T2K and

MiniBooNE use CCQE interactions as the main channel for oscillation measurements [3,4] because in principle the neutrino energy can be deduced using only the lepton kinematics and assuming a 2-body elastic scatter. Better understanding of the CCQE process as it occurs in a nuclear medium is also needed for the higher neutrino energies of $NO\nu A$ [5] and the future long baseline oscillation experiments DUNE and HyperK [1,6].

Experiments used large, deuterium-filled bubble chambers in the 1970s-1990s to measure CCQE scattering on (quasi-) free nucleons and obtained consistent results [7–9]. Recent experiments using heavier nuclei such as carbon, oxygen, and iron as targets have shown that our understanding of CCQE scattering is incomplete [10-15]. Using heavier nuclei requires consideration of the role that the nuclear environment plays; the initial state neutrons are in a bound system, and the reaction products can interact on their way out of the nucleus. A variety of initial state effects have been suggested, including Fermi motion [16], effects resulting in two particles and two holes (2p2h) such as meson exchange currents [17–19], short range correlations [20–22], and long range correlations as estimated using the random phase approximation (RPA) [23-25]. Final state interactions (FSIs), where a hadron scatters on its way out of the nucleus, are modeled in a variety of implementations [26-28].

Nuclear effects modify both the final-state particle kinematics and content, altering the rate of detection of any given interaction channel. The neutron's initial state affects the final-state particle kinematics, while FSIs affect both kinematics and the particle content of the final state, since particles can be rescattered or absorbed in the nucleus. As a result, a sample of events with an observed lepton and nucleons in the final state may have originated via inelastic processes at production. For example, Δ (1232) resonance production and decay, if the pion is absorbed during FSI, leaves a OE-like final state that contains only one lepton and some number of nucleons, but no pions. In this case, the neutrino energy reconstruction assuming simple two-body kinematics will be incorrect. It is important that these Adependent nuclear effects, which impact neutrino energy reconstruction as well as signal efficiencies, be understood and modeled since future oscillation experiments will use targets that range from carbon [5] to argon [1].

Previous measurements from MINERvA used the kinematics of the muon or the proton to study quasielastic interactions on CH [13,29]. Protons are affected by FSIs, so measuring them provides new constraints on the FSI models. A direct way to elicit nuclear effects in neutrino interactions is by making simultaneous measurements on different nuclei in the same detector. This approach allows flux and detector uncertainties to be reduced by taking ratios of measurements on different nuclei. The first measurement of this kind to be based entirely upon CCQE-like interactions is presented here.

MINERvA uses the neutrinos from the NuMI beam line at Fermi National Accelerator Laboratory [30]. The neutrino flux for the data presented here is peaked at 3 GeV and contains $95\%\nu_{\mu}$, with the remainder consisting of $\bar{\nu}_{\mu}$, ν_{e} , and $\bar{\nu}_{e}$ [31]. The neutrino beam is simulated with GEANT4 9.2.p03 [32], and constrained with thin-target hadron production measurements and an *in situ* neutrino electron scattering constraint [33]. The analysis uses data collected between March 2010 and April 2012, and corresponds to 3.06×10^{20} protons on target (POT).

The MINER vA detector [34] is segmented longitudinally into several regions: nuclear targets, the scintillator tracker, and downstream electromagnetic and hadronic calorimeters. The nuclear target region contains five solid passive targets of carbon (C), iron (Fe), and lead (Pb), separated from each other by 4 or 8 scintillator planes for vertex and particle reconstruction. Targets 1, 2, and 3 contain distinct segments of Fe and Pb planes that are 2.6 cm thick; target 3 also has a C segment which is 7.6 cm thick and target 5 has Fe and Pb segments which are 1.3 cm thick. The analysis is restricted to targets with 8 scintillator planes on both sides, except target 5 which has 4 scintillator planes upstream the target. The tracker is made solely of scintillator planes. Strips in adjacent planes are rotated by 60° from each other, which enables three-dimensional track reconstruction [34]. The MINOS Near Detector is two meters downstream of the MINER ν A detector and serves as a magnetized muon spectrometer [35].

The neutrino event generator GENIE 2.8.4 [26] is used to simulate neutrino interactions in the detector. The CCQE scattering model uses a relativistic Fermi gas (RFG) model and a dipole axial form factor with $M_A = 0.99$ GeV. Resonant production is modeled using the Rein-Sehgal model [36], deep inelastic scattering (DIS) kinematics is modeled using the 2003 Bodek-Yang model [37] and the hadron final states are modeled with Koba-Nielsen-Olsen scaling and PYTHIA [38,39]. The default GENIE simulation has been augmented to include interactions resulting in two particles and two holes (2p2h), as formulated in the Valencia model [40–42]. The relative strength of this 2p2h prediction has been tuned to MINERvA inclusive scattering data [43]. The RPA effect from the calculation of Ref. [24] is included for quasielastic events. Moreover, the GENIE nonresonant pion production prediction has been modified to agree with deuterium data [44]. To treat FSIs, GENIE uses an effective model, in which hadronic intranuclear rescattering cross sections increase with the nuclear size according to $A^{2/3}$ scaling [45]. The final state distributions in energy and angle come from 2-body kinematics and phase space formulations. The model provides a good description of hadron-nucleus data. Comparisons are also made to predictions of the NuWro event generator [46], which uses a local Fermi gas model, an intranuclear cascade of hadronic interactions in the FSI model and medium corrections [47]. Coulomb corrections are not included in the simulations [48].

The interactions and decays of particles produced in the neutrino interactions of the final-state particles that exit the nucleus are simulated by GEANT4 9.4.2 [32]. The visible energy scale is calibrated using through-going muons, such that the energy deposit (per plane) distribution is the same for data and simulation. Measurements made with a smaller version of the MINERvA detector in a hadron test beam [34] are used to constrain the uncertainties associated with the detector responses to both protons and charged pions.

For this measurement, the QE-like signal is defined as an event with one muon, no pions, and at least one proton with momentum greater than 450 MeV/c exiting the nucleus. A sample of QE-like interactions is selected with at least two reconstructed tracks, one from a muon candidate and at least one proton candidate that stops in the detector. The sample includes both muon tracks that exit the sides of the MINERvA detector and those that are matched to a track in the MINOS detector. The analysis requires events with a reconstructed interaction vertex in the C, Fe, or Pb targets or in the fiducial volume of scintillator. The event selection uses dE/dx to identify protons and to estimate their momentum. The dE/dx profile of each hadron is fit to templates for pion and proton hypotheses, and the χ^2 used to determine the particle ID [49].

Backgrounds from inelastic interactions that produce an untracked pion are reduced by cutting on extra energy $E_{\rm extra}$ that is not linked to a track and is located outside of a 10 cm radius sphere centered at the vertex. The cut on $E_{\rm extra}$ is a function of Q_p^2 , and is described below. This region around the vertex is excluded to avoid bias due to the mismodeling of low energy nucleons near the vertex [13]. Pions of low kinetic energy are removed by a cut on events with Michel electrons from pion decays near the vertex. Similar event selection criteria have been used in a previous publication for events with interactions in the scintillator [29]. The present measurement uses the experiment's most current flux prediction [34].

From the measured energy and direction of the proton and muon, the four-momentum transfer Q_p^2 and angle between the $\nu - \mu$ and $\nu - p$ reaction planes, coplanarity angle φ , are reconstructed. In the case of CCQE scattering from a neutron at rest, Q_p^2 can be calculated using the proton kinetic energy, T_p alone. Under this assumption

$$Q_p^2 = (M_n - \epsilon_B)^2 - M_p^2 + 2(M_n - \epsilon_B)$$
$$\times (T_p + M_p - M_n + \epsilon_B),$$

where $M_{n,p}$ is the nucleon mass, and ϵ_B is the effective binding energy of $+34 \text{ MeV}/c^2$ taken up by liberated nucleons [50].

The selected events in the nuclear targets contain two backgrounds, both of which are constrained using data. The

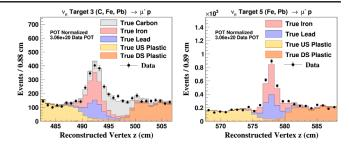


FIG. 1. Reconstructed interaction vertex *z* for target 3 (left) and target 5 (right). Data and predictions after background tuning are shown for events in each nucleus. Also shown are contributions from events in the upstream and downstream plastic scintillator.

first background consists of interactions incorrectly reconstructed in the nuclear targets that originate in the scintillator surrounding the targets. Figure 1 shows the simulated scintillator background, as well as the signal from two different nuclear targets (target 3 and target 5) as a function of the reconstructed vertex position along the detector longitudinal axis. Scintillator background events are less than 8% of the final sample. The level of this background has been constrained by fitting the tails of the vertex distributions in the upstream (US Plastic) and downstream (DS Plastic) regions for each target subsection separately and extracting a scale factor for the scintillator background. Background scale factors span the range from 0.95 ± 0.05 (target 5) to 1.10 ± 0.05 (target 2). The scale factors are applied to the simulated prediction of the scintillator background in the selected sample.

The second background is from interactions that are not QE-like, mostly baryon resonance production, where the pion is misidentified as a proton. This background is constrained by fitting the distribution of events with $E_{\rm extra} > 0.05$ GeV, shown in Fig. 2. The fit is performed in bins $Q_p^2 < 0.5$ GeV² and $Q_p^2 > 0.5$ GeV² of four-momentum transfer for each nucleus (C, Fe, and Pb) separately. The fit varies the background normalization while keeping the signal constant, until the simulated distributions match the data distributions. Background

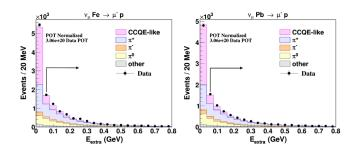


FIG. 2. Data and Monte Carlo comparison of the $E_{\rm extra}$ distribution for events in Fe (left) and Pb (right). The MC comparison is after background tuning and is normalized to the same number of protons on target. Predictions for CCQE-like, π^+ , π^- , and π^0 in the final state are shown.

scale factors span the range from (1.01 ± 0.10) for C to (1.3 ± 0.1) for Pb. As will be elaborated, pion FSI, according to some models, introduces a significant A dependence for the QE-like signal, and these same FSIs could play a similar role in the background constraint samples.

Separating FSIs from initial state nuclear effects is challenging since only the combined effects of both are actually measured. The coplanarity φ , the angle between the $\nu - \mu$ and $\nu - p$ reaction planes, is sensitive to FSI. For a two-body interaction with a neutron at rest, $\varphi = 180^{\circ}$. The detector resolution in φ is 3.8°. Figure 3 shows φ for events passing the CCQE-like selection for C (top left), Fe (top right), and Pb (bottom left). The simulation predicts that 30% (10%) of the data is backgrounds from resonance production (deep inelastic scattering); some signal also comes from those processes, plus CCQE-like and 2p2hreactions. The width of the distribution is due to Fermi motion, inelastic scattering, and FSI. FSI broadens the distribution by changing the proton direction and by adding a non-QE component. The distribution without FSI is shown to demonstrate the effect FSI has; the no FSI distribution is too narrow and predicts too few events away from the peak at 180°. The GENIE FSI model appears to describe the broadening for all three samples, but Adependent discrepancies remain for φ near 180°. To check the modeling of the φ distribution for background events, a set of samples of events with a reconstructed Michel electron has been examined, and good agreement is found

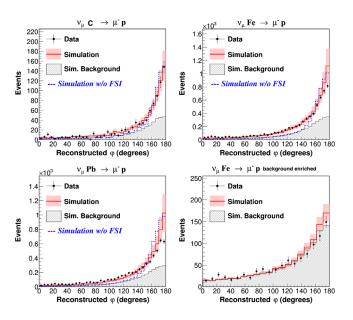


FIG. 3. Angle between the neutrino-muon and neutrino-proton planes for the selected events in each nucleus; data and simulation for interactions on carbon (top left), iron (top right), and lead (bottom left). The MC prediction is after background tuning and is normalized to the same number of protons on target. The bottom right plot shows the same distribution in background events, which are dominated by events with a π^+ .

in each. One example, for Fe, is shown in the bottom right of Fig. 3 with the tuned background scale applied.

The differential cross section in the Q_p^2 bin i is calculated using $(d\sigma/dQ_p^2)_i = [\sum U_{ij}(N_j - B_j)/\epsilon_i T\Phi\Delta(Q_p^2)_i]$, where N_j is the number of selected events, B_j is the estimated number of total background events, ϵ_i is the signal detector efficiency times acceptance, T is the number of target nuclei, Φ is the integrated neutrino flux, $\Delta(Q_p^2)$ is the width of bin i, and U_{ij} is an operation that accounts for the detector smearing of reconstructed Q_p^2 . An unfolding method from Ref. [51] is used; four iterations are performed to obtain the map from reconstructed to true Q_p^2 .

Systematic uncertainties on $d\sigma/dQ_p^2$ have been assessed for detector energy response (including hadron propagation), GENIE modeling (including FSI modeling and modeling of 2p2h effects), and the NuMI flux which is obtained from comparisons of the hadron production model with data from hadron production experiment NA49 [33]. A second background constraint technique was used in which the DIS and resonant background components are floated in the fit. This result differs from the main background constraint by 10%, which we take as a systematic uncertainty. Also, we assess the uncertainties from the efficiency of the Michel electron cut, and the number of nucleons in the nuclear targets. Most uncertainties are evaluated by randomly varying the associated parameters in the simulation within uncertainties and reextracting $d\sigma/dQ_n^2$. Uncertainties in the beam flux affect the normalization of $d\sigma/dQ_p^2$ and are correlated across Q_p^2 bins. The uncertainties on the signal neutrino interaction and FSI

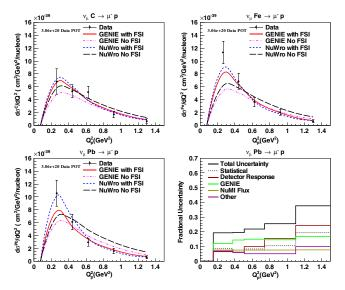


FIG. 4. Differential cross sections as a function of Q^2 for C (top left), Fe (top right), and Pb (bottom left) compared to predictions from GENIE and NuWro which include 2p2h and RPA. The bottom right plot shows the fractional uncertainties for $d\sigma/dQ_p^2$ of Pb; the dashed curve is from statistical and the solid curves show systematic uncertainties for each of the contributions.

TABLE I. Calculated χ^2 between the data and various models with $M_A = 0.99$ GeV. The number of degrees of freedom is 5.

Model	Carbon	Iron	Lead
GENIE RFG	10.2	64.4	40.6
GENIE RFG $+2p2h$	5.3	17.3	11.3
GENIE RFG $+2p2h$ + RPA	5.2	17.1	11.4
NuWro RFG $+ 2p2h + RPA$	5.5	13.7	7.5

models affect $d\sigma/dQ_p^2$ primarily through the efficiency correction, and are dominated by uncertainties on the resonance production axial form factor, pion absorption, and pion inelastic scattering. The uncertainties associated with hadron propagation in the MINERvA detector are evaluated by reweighting the signal and background simulation by 10%, 15%, 20% for C, Fe, and Pb, respectively, based on comparisons between GEANT4 and measurements of π , p, and the n-nucleus cross section on nuclei [52-55]. The assigned systematic uncertainties are shown in the bottom right of Fig 4. Figure 4 shows the differential cross sections $d\sigma/dQ_p^2$ as a function of Q_p^2 for C, Fe, and Pb in the data. The GENIE FSI and the NuWro FSI models (with 2p2h and RPA correction included by both generators) are compared to the data. Predictions from each of these generators without FSI are also compared to the data. As shown previously by Fig. 3, the FSI treatments are needed to achieve agreement. The data exhibit an A dependence and better agreement with NuWro than GENIE; at higher A the protons move to lower energy, suggesting an increase in proton energy loss in the nucleus. The measurement tests the FSI treatments, especially with respect to pion absorption and proton inelastic scattering. NuWro has medium effects for pion absorption FSIs that give a strong dependence on A, effects that are not included in GENIE.

The consequences of incorporating 2p2h events and RPA kinematic distortion into the GENIE simulation were evaluated. Adding the 2p2h reaction to the default GENIE model changes the predicted cross section by 20% for C, 21% for Fe, and 22% for Pb. Adding the RPA produces a 0.6% change because the most affected events are below the proton tracking threshold of this analysis. Neither the 2p2h nor the RPA model predicts significant A dependence. The chi square between the GENIE simulation, with and without 2p2h and RPA, and the data is shown in Table I, together with the chi square for NuWro with 2p2h plus RPA compared to the data. The Valencia 2p2h process includes one or two protons in the final state. Often one of them is trackable. When the model is compared to both the reconstructed data and the unfolded cross section, it adds 15% to 20% to the first three data points, and a little to the fourth, and is essential to describe the observed rate.

Figure 5 shows the ratios of $d\sigma/dQ_p^2$ on C, Fe, and Pb to the same quantity as measured in the high statistics CH sample (tables of the cross sections are available in the

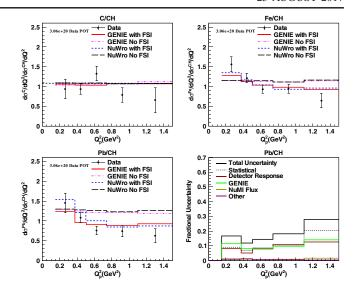


FIG. 5. Ratio of Q_p^2 differential cross sections on C (top left), Fe (top right), and Pb (bottom left) to CH, compared to predictions from GENIE and NuWro which include 2p2h and RPA. The bottom right shows the fractional uncertainties for the $d\sigma/dQ_p^2$ ratio (Pb to CH), the dashed curve shows statistical uncertainty, the solid curves (color online) show systematic uncertainties, each of the contributions for the systematics, and black is the total uncertainty.

Supplemental Material [56]). The data ratios are helped by the reduction of systematics uncertainties including the flux. The data ratios emphasize the increasingly strong effect on C, Fe, and Pb. The model ratios show that a large effect can be attributed to FSI and is similar for both GENIE and NuWro. In addition, NuWro better describes the lowest Q_p^2 points with its A-dependent pion absorption model and medium corrections. The coplanarity angle also shows an A dependence, which may partially be from FSI.

In summary.—Quasielasticlike scattering is measured for the first time, in the same neutrino beam, on nuclear targets (C, Fe, and Pb) that span an A range of 195 nucleons. The measurements of this work reveal an A dependence for the rate of quasielasticlike scattering which is better described by NuWro simulation with intranuclear rescattering of hadrons accounted for by a conventional particle cascade treatment with medium corrections than by GENIE 2.8.4 with the effective model. A more recent version of GENIE uses the same FSI model as the NuWro model shown here. These measurements will serve as benchmarks for the continued refinement of neutrino generators as is required to achieve precise delineations of mass hierarchy and CP nonconservation in the neutrino sector.

This manuscript has been authored by Fermi Research Alliance, LLC under Contract No. DE-AC02-07CH11359 with the U.S. Department of Energy, Office of Science, Office of High Energy Physics. Construction support was also granted by the United States National Science

Foundation under Award No. PHY-0619727 and by the University of Rochester. Support for participating scientists was provided by NSF and DOE (USA), by CAPES and CNPq (Brazil), by CoNaCyT (Mexico), by Proyecto Basal FB 0821, CONICYT PIA ACT1413, Fondecyt 3170845 and 11130133 (Chile), by CONCYTEC, DGI-PUCP and IDI/IGI-UNI (Peru), and by Latin American Center for Physics (CLAF). We thank the MINOS Collaboration for use of its near detector data. We acknowledge the dedicated work of the Fermilab staff responsible for the operation and maintenance of the beam line and detector and the Fermilab Computing Division for support of data processing.

The U.S. Government retains and the publisher, by accepting the article for publication, acknowledges that the U.S. Government retains a non-exclusive, paid-up, irrevocable, world-wide license to publish or reproduce the published form of this manuscript, or allow others to do so, for U.S. Government purposes.

- *Present address: Illinois Institute of Technology, Chicago, IL 60616, USA.
- [†]Present address: University of Houston, Houston, TX 77204, USA.
- *Present address: Lawrence Berkeley National Laboratory, Berkeley, CA 94720, USA.
- §Present address: Fermi National Accelerator Laboratory, Batavia, IL 60510, USA.
- Present address: University of Michigan, Ann Arbor, MI 48109, USA.
- Present address: Tufts University, Medford, MA 02155, USA.
- [1] R. Acciarri et al. (DUNE Collaboration), arXiv:1512.06148.
- [2] D. S. Ayres *et al.* (NOvA Collaboration), FERMILAB-DESIGN-2007-01, 2007.
- [3] K. Abe et al. (T2K Collaboration), Phys. Rev. Lett. 116, 181801 (2016).
- [4] A. A. Aguilar-Arevalo *et al.* (MiniBooNE Collaboration), Phys. Rev. Lett. **110**, 161801 (2013).
- [5] P. Adamson *et al.* (NOvA Collaboration), Phys. Rev. Lett. 116, 151806 (2016).
- [6] K. Abe *et al.* (Hyper-Kamiokande Proto-Collaboration), Prog. Theor. Exp. Phys. (**2015**) 053C02.
- [7] N. J. Baker, A. M. Cnops, P. L. Connolly, S. A. Kahn, H. G. Kirk, M. J. Murtagh, R. B. Palmer, N. P. Samios, and M. Tanaka, Phys. Rev. D 23, 2499 (1981).
- [8] K. L. Miller et al., Phys. Rev. D 26, 537 (1982).
- [9] T. Kitagaki et al., Phys. Rev. D 28, 436 (1983).
- [10] R. Gran et al. (K2K Collaboration), Phys. Rev. D 74, 052002 (2006).
- [11] A. A. Aguilar-Arevalo *et al.* (MiniBooNE Collaboration), Phys. Rev. Lett. **102**, 101802 (2009).
- [12] A. A. Aguilar-Arevalo *et al.* (MiniBooNE Collaboration), Phys. Rev. Lett. **105**, 181801 (2010).
- [13] G. A. Fiorentini *et al.* (MINERvA Collaboration), Phys. Rev. Lett. **111**, 022502 (2013).
- [14] L. Fields *et al.* (MINERvA Collaboration), Phys. Rev. Lett. 111, 022501 (2013).

- [15] P. Adamson *et al.* (MINOS Collaboration), Phys. Rev. D 91, 012005 (2015).
- [16] R. A. Smith and E. J. Moniz, Nucl. Phys. **B43**, 605 (1972); **B101**, 547(E) (1975).
- [17] M. Martini, M. Ericson, G. Chanfray, and J. Marteau, Phys. Rev. C 80, 065501 (2009).
- [18] J. Nieves, I. R. Simo, and M. J. Vicente Vacas, Phys. Lett. B 721, 90 (2013).
- [19] J. Nieves, I. R. Simo, and M. J. V. Vicente Vacas, Phys. Rev. C 83, 045501 (2011).
- [20] O. Benhar, D. Day, and I. Sick, Rev. Mod. Phys. 80, 189 (2008).
- [21] J. Arrington, D. Higinbotham, G. Rosner, and M. Sargsian, Prog. Part. Nucl. Phys. 67, 898 (2012).
- [22] J. Arrington, A. Daniel, D. B. Day, N. Fomin, D. Gaskell, and P. Solvignon, Phys. Rev. C 86, 065204 (2012).
- [23] K. M. Graczyk and J. T. Sobczyk, Eur. Phys. J. C 31, 177 (2003).
- [24] J. Nieves, J. E. Amaro, and M. Valverde, Phys. Rev. C 70, 055503 (2004); 72, 019902(E) (2005).
- [25] M. Valverde, J. E. Amaro, J. Nieves, and C. Maieron, Phys. Lett. B 642, 218 (2006).
- [26] C. Andreopoulos *et al.*, Nucl. Instrum. Methods Phys. Res., Sect. A **614**, 87 (2010).
- [27] J. A. Nowak and J. T. Sobczyk, Acta Phys. Pol. B 37, 2371 (2006).
- [28] T. Golan, K. M. Graczyk, C. Juszczak, and J. T. Sobczyk, Phys. Rev. C 88, 024612 (2013).
- [29] T. Walton *et al.* (MINERvA Collaboration), Phys. Rev. D 91, 071301 (2015).
- [30] P. Adamson *et al.* (MINOS Collaboration), Nucl. Instrum. Methods Phys. Res., Sect. A **806**, 279 (2016).
- [31] C. Alt *et al.* (NA49 Collaboration), Eur. Phys. J. C **49**, 897 (2007).
- [32] S. Agostinelli *et al.* (GEANT4), Nucl. Instrum. Methods Phys. Res., Sect. A **506**, 250 (2003).
- [33] L. Aliaga *et al.* (MINERvA Collaboration), Phys. Rev. D 94, 092005 (2016).
- [34] L. Aliaga et al. (MINERvA Collaboration), Nucl. Instrum. Methods Phys. Res., Sect. A 743, 130 (2014).
- [35] D. G. Michael *et al.* (MINOS Collaboration), Nucl. Instrum. Methods Phys. Res., Sect. A **596**, 190 (2008).
- [36] D. Rein and L. M. Sehgal, Ann. Phys. (N.Y.) 133, 79 (1981).
- [37] A. Bodek and U. K. Yang, J. Phys. G 29, 1899 (2003).
- [38] H. B. N. Z. Koba and P. Olesen, Nucl. Phys. **B40**, 317 (1972).
- [39] S. M. T. Sjostrand and P. Skands, J. High Energy Phys. 05 (2006) 026.
- [40] J. Nieves, I. Ruiz Simo, and M. J. V. Vacas, Phys. Lett. B 707, 72 (2012).
- [41] R. Gran, J. Nieves, F. Sanchez, and M. J. Vicente Vacas, Phys. Rev. D 88, 113007 (2013).
- [42] D. C. J. Schwehr and R. Gran, arXiv:1601.02038.
- [43] P. A. Rodrigues *et al.* (MINERvA Collaboration), Phys. Rev. Lett. **116**, 071802 (2016).
- [44] C. Wilkinson, P. Rodrigues, S. Cartwright, L. Thompson, and K. McFarland, Phys. Rev. D 90, 112017 (2014).
- [45] S. A. Dytman and A. S. Meyer, AIP Conf. Proc. 1405, 213 (2011).

- [46] T. Golan and C. Juszczak, and J. T. Sobczyk, Phys. Rev. C 86, 015505 (2012).
- [47] L. L. Salcedo, E. Oset, M. J. Vicente-Vacas, and C. Garcia-Recio, Nucl. Phys. A484, 557 (1988).
- [48] P. Gueye et al., Phys. Rev. C 60, 044308 (1999).
- [49] T. Walton, dissertation, Hampton University, FERMILAB-THESIS-2014-11, 2014.
- [50] E. J. Moniz, I. Sick, R. R. Whitney, J. R. Ficenec, R. D. Kephart, and W. P. Trower, Phys. Rev. Lett. 26, 445 (1971).
- [51] G. D'Agostini, Nucl. Instrum. Methods Phys. Res., Sect. A 362, 487 (1995).
- [52] T. Lee and R. Redwine, Annu. Rev. Nucl. Part. Sci. **52**, 23 (2002).

- [53] D. Ashery, I. Navon, G. Azuelos, H. K. Walter, H. J. Pfeiffer, and F. W. Schlepütz, Phys. Rev. C 23, 2173 (1981).
- [54] B. Allardyce, C. Batty, D. Baugh, E. Friedman, G. Heymann, M. Cage, G. Pyle, G. Squier, A. Clough, D. Jackson, S. Murugesu, and V. Rajaratnam, Nucl. Phys. A209, 1 (1973).
- [55] A. Saunders, S. Høibråten, J. J. Kraushaar, B. J. Kriss, R. J. Peterson, R. A. Ristinen, J. T. Brack, G. Hofman, E. F. Gibson, and C. L. Morris, Phys. Rev. C 53, 1745 (1996).
- [56] See Supplemental Material at http://link.aps.org/supplemental/10.1103/PhysRevLett.119.082001 for tables of the cross section and covariance matrix.