Phylogenetic Analysis of the Evolution of Lactose Digestion in Adults

CLARE HOLDEN¹ AND RUTH MACE¹

Abstract In most of the world's population the ability to digest lactose declines sharply after infancy. High lactose digestion capacity in adults is common only in populations of European and circum-Mediterranean origin and is thought to be an evolutionary adaptation to millennia of drinking milk from domestic livestock. Milk can also be consumed in a processed form, such as cheese or soured milk, which has a reduced lactose content. Two other selective pressures for drinking *fresh* milk with a high lactose content have been proposed: promotion of calcium uptake in high-latitude populations prone to vitamin-D deficiency and maintenance of water and electrolytes in the body in highly arid environments. These three hypotheses are all supported by the geographic distribution of high lactose digestion capacity in adults. However, the relationships between environmental variables and adult lactose digestion capacity are highly confounded by the shared ancestry of many populations whose lactose digestion capacity has been tested. The three hypotheses for the evolution of high adult lactose digestion capacity are tested here using a comparative method of analysis that takes the problem of phylogenetic confounding into account. This analysis supports the hypothesis that high adult lactose digestion capacity is an adaptation to dairying but does not support the hypotheses that lactose digestion capacity is additionally selected for either at high latitudes or in highly arid environments. Furthermore, methods using maximum likelihood are used to show that the evolution of milking preceded the evolution of high lactose digestion.

The ability to digest lactose in adults is a genetic polymorphism inherited as a dominant genetic trait (Sahi et al. 1973; Johnson et al. 1977; Ransome-Kuti et al. 1975; Metneki et al. 1984). This trait is common in a few of the world's populations. The physiological cause of high lactose digestion capacity (LDC) in adulthood is the retention of high levels of lactase in the small intestine beyond infancy (lactase persistence), which contrasts with the standard mammalian developmental pattern of a steep decline in small intestine lactose levels after infancy (Flatz 1987).

The LDC of over 20,000 individuals worldwide has been tested. High frequencies (>70%) of adults with high LDC are found in northern Europeans and

Human Biology, October 1997, v. 69, no. 5, pp. 605-628.

Copyright © 1997 Wayne State University Press, Detroit, Michigan 48201-1309

KEY WORDS: LACTOSE DIGESTION CAPACITY, CULTURAL EVOLUTION, PASTO-RALISM, PHYLOGENY.

¹Department of Anthropology, University College London, Gower Street, London WC1E 6BT, England.

598 / HOLDEN AND MACE

their descendants in North America and Australia and among some African pastoralist groups thought to have originated in North or East Africa. Intermediate frequencies (30–70%) of adults with high LDC are found around the Mediterranean, the Middle East, and in central and south Asia. Regions whose adult populations predominantly have low LDC include much of sub-Saharan Africa, east and southeast Asia, and the native populations of the Americas and Oceania. Patchy sampling in much of sub-Saharan Africa and in southern and central Asia necessitates caution in our overview of these areas, particularly because the distribution of adult LDC in these regions appears to be locally variable and complex.

Selective Pressures for Drinking Milk

There are three major hypotheses for the evolution of high adult LDC. The first hypothesis was independently proposed by Simoons (1969, 1970) and Mc-Cracken (1971). They observed that in regions where milk was not normally consumed until recently, adults mostly have a low capacity to digest lactose. Therefore it was hypothesized that lactase persistence in adulthood is an adaptation to millennia of pastoralism and milk consumption, a theory known as the culture-historical hypothesis (Simoons 1970a). This is a coevolutionary theory in which selection of a genetic trait is influenced by the cultural environment, the herding and milking of livestock. According to this hypothesis, the capacity to digest lactose has a selective advantage in adults in pastoralist populations. Individuals with a high LDC are able to derive a nutritional benefit from the lactose in milk, which is not available to individuals with low LDC. Individuals with low LDC may also suffer from symptoms of lactose intolerance when they consume fresh milk, including abdominal discomfort, flatulence, and diarrhea. It has been suggested that, because of these symptoms, milk could be nutritionally detrimental to individuals with low LDC, although this suggestion has been much debated (Scrimshaw and Murray 1988). Populations that keep livestock but do not milk them, for example, populations in China and southeast Asia and parts of sub-Saharan Africa (Murdock 1967; Simoons 1970), would not be expected to have evolved high adult LDC according to the culture-historical hypothesis (Simoons 1979).

The other two hypotheses refer specifically to the consumption of *fresh* milk. Milk is often processed into dairy products, such as cheese and yogurt, which have a reduced lactose content. Two specific selective advantages to drinking fresh milk, with a high lactose content, have been proposed. Flatz and Rotthauwe (1973) suggested that in high-latitude environments, where sunshine is limited, humans are at risk of vitamin D deficiency and rickets. The lactose in fresh milk, like vitamin D, promotes the uptake of calcium, also present in milk. This hypothesis could explain the high frequency of lactose digesters in northern European populations. Durham (1991) has used this hypothesis to explain the difference between northern Europe, where fresh milk is consumed in quantity and most adults have high LDC, and the Mediterranean, where milk is mostly eaten as cheese and the population has predominantly low LDC.

Evolution of Lactose Digestion / 599

The third hypothesis, proposed by Cook and Al-Torki (1975) and Cook (1978), states that in highly arid environments the water content of fresh milk increases the survival chances of lactose-digesting milk drinkers among desertdwelling nomadic pastoralists and also that diarrhea and consequent water depletion in lactose-intolerant members of the group cause selection against maldigesters. This hypothesis is supported by the high frequencies of adults with the LDC observed in pastoralist groups in hot areas, for example, the Middle East and North Africa, including the Bedouin, the Tuareg, and the Fulani (Table 1).

The evolution of adult lactase persistence has been modeled several times. Bodmer and Cavalli-Sforza (1976) estimated that a selection coefficient of 0.04 would be necessary for high LDC to increase from an initial prevalence of 0.001% to the levels observed today in northern European populations (estimated frequency of 0.5) within 290 generations (9000 years). If the initial frequency of the lactase persistence gene were 1.0%, a selection coefficient of only 0.015 would be required. This time scale is realistic for the Middle East, where livestock were first domesticated around 8000–7000 B.C. (Clutton-Brock 1987). Flatz (1987) estimated that for the gene to reach contemporary European levels in the 3500 years or less since the first known domestic livestock in northern Europe, starting from an initial frequency of 0.005%, a higher selection coefficient of between 3% and 7% would be required.

More recently, attempts have been made to model the coevolution of a gene for lactase persistence and the cultural trait of milk drinking. Aoki (1986) estimated that for the selection of the gene for lactase persistence to increase from an initial prevalence of 0.05% to the prevalence observed in northern Europe today (estimated gene frequency of 0.7) within the time available since the advent of dairying (6000 years ago) and with an effective population size of 500, the selection coefficient must have been greater than 5%. Feldman and Cavalli-Sforza (1989) also found that a selection coefficient of greater than 5% was necessary for a gene frequency of 0.70 to be reached in 6000 years.

However, in these dual-inheritance coevolutionary models milk drinking is a cultural trait with a low initial frequency whose selection coefficient depends on the prevalence of the lactase persistence gene. The ethnographic evidence does not support this assumption, insofar as milk consumption apparently has been universally adopted by populations with predominantly low LDC, for example, the Mongols, the Herero, the Nuer, and the Dinka. Milk-based pastoralism may be the best means of subsistence, particularly in dry, marginal environments, even for lactose nondigesters. Milk processing and the consumption of fresh milk in only small quantities are cultural and behavioral means by which many lactose malabsorbers manage to consume milk products without suffering the symptoms of lactose intolerance. After milk-based pastoralism had been adopted as a means of subsistence, high LDC would have enabled adults to consume more fresh milk and to derive a nutritional benefit from the lactose component of fresh milk, and so be selected for. The initial frequency of the cultural trait of milk consumption may therefore be virtually 100%, which could reduce the selection coefficient required

Frequency of Low LDC (%) Reference	100 Johnson et al. (1978)	53 Diality et al. (1963) 53 Bayoumi et al. (1981)	60 Bayoumi et al. (1981)	24 Hijaki et al. (1983)	17 Cook and Al-Torki (1975), Dissanyake et	al. (1990)	13 Bayoumi et al. (1982)	13 Bayoumi et al. (1982)	20 Bayoumi et al. (1982)	14 Bayoumi et al. (1982)	97 Newcomer et al. (1977)	13 Madzarovova-Nohejlova (1974)	76 Bayoumi et al. (1982), Elliott et al. (1973)	64 Hussein et al. (1982), Hussein and	Ezzilarab (1994)	85 Gudmand-Hoyer and Jarnum (1969),	Gudmand-Hoyer et al. (1973), Asp et	al. (1975)	100 Masarei et al. (1972)	22 Kretchmer et al. (1971)	71 Kretchmer et al. (1971)
Total Number of Individuals Tested in Each Population	22	45 19	20	162	35		82	40	137	22	33	200	213	742		119			12	6	24
Pastoralism as Proportion of Total Subsistence Activity (%)	0 0	0 50.5	70.5	80.5	93		93	80.5	60.6	80.5	0	30.5	50.5	30.5		0			0p	80.5	40.5
Global Solar Radiation (kcal/cm/yr)	162	10/ 174	174	162	192		192	174		192	124	124	144	192		79			167	174	174
Number of Dry Months per Year	12	10	10	10	12		12	12		12	7	6	5	12		8			0	7	7
Population and Ethnographic Atlas Code	Apache (Nh17)	Ausuanan Aoongines Baggara (Habbania) (Cb13)	Baggara (Messiria) (Cb15)	Bedouin (Jordanian (Cj2)	Bedouin (Saudi) (Cj5)		Beja (Amarar) (Ca35)	Beja (Beni Amir) (Ca36)	Beja (Haddendoa) (Ca43)	Beja (Bisharin) (Ca5)	Chippewa (Na36)	Czechs (Ch3)	Dinka (Aj11)	Egyptians (Cd2)		Eskimo (Greenland) (Na25)			Fijians (Ih4)	Fulani (pastoralist) (Cb8)	Fulani (sedentary) (Cb22)

Table 1.Data Used in the Analysis

600 / Holden and mace

Cook and Kajubi (1966), Cook and Dahlquist (1968)	Kanaghinis et al. (1974), Ladas et al. (1982)	Kretchmer et al. (1971)	Rahimi et al. (1976)	Currie et al. (1978)	Johnson et al. (1978)	Czeizel et al. (1983)	Cook and Kajubi (1966), Cox and Elliott	(1974)	Elliott et al. (1973), Olatumbosun and	Adadevoh (1971), Ransome-Kuti et al.	(1975)	Sadre and Karbasi (1979)	Fielding et al. (1981)	De Ritis et al. (1970), Burgio et al.	(1984), Rinaldi (1984), Cavalli-Sforza	et al. (1987)	Nose et al. (1979), Shibuya et al. (1970),	Yoshida et al. (1975)	Surjono et al. (1973)	Hijaki et al. (1983), Snook et al. (1976)	Isokoshi et al. (1981)	Loiselet and Jarjouhi (1974), Nasrallah	(1979)	Wang et al. (1984)	Jenkins and Nurse (1976)	Wang et al. (1984), Zheng et al. (1988)	Bayoumi et al. (1981)	Bayoumi et al. (1982)
96	52	76	82	76	100	37	51		81			83	4	67			81		91	75	41	62		88	50	88	67	78
27	800	17	62	37	21	535	51		16			40 (>12 yrs)	50	197			99		53	204	519	225		198	18	314	21	23
10.5	30.5	30.5	50.5	60.5	10.5	20.5	30.5		10.5			30.5	40.5	10.5			10.5		20.5	30.5	60.5	20.5		80.5	50.5	20.5	93	50.5
144	162	174	162	178	162	124	145		144			162	94	124			162		144	162	62	162		124	178	162	174	144
0	8	7	10	6	10	7	2		4			12	0	4			1		1	10	∞	5		10	6	8	12	5
Ganda (Ad7)	Greeks (Ce7)	Hausa (Cb26)	Hazara Tajiki (Ea3)	Herero (Ab2)	Hopi (Nh18)	Hungarian (Ch8)	Hutu (Ae10)		Igbo (Af10)			Iranian (Ie9)	Irish (Cg3)	Italians (South) (Ce5)			Japanese (Ed5)		Javanese (Indonesia) (Ib2)	Jordanians (Cj6)	Lapps (Cg4)	Lebanese (Cj7)		Mongols (Eb7)	Nama (Aa3)	Northern Chinese (Han) ^c	Nubians (Midobi) (Cb11)	Nuer (Aj3)

Reference	Johnson et al. (1978) Rab and Baseer (1976), Rahimi et al. (1976)	Johnson et al. (1977), Johnson et al. (1978)	Rab and Baseer (1976), Ahmad and Flatz (1984) Abhas and Ahmad (1983)	Lember et al. (1991)	Jenkins et al. (1974), Nurse and Jenkins (1974)	Bayoumi et al. (1982)	Rab and Baseer (1976), Ahmad and Flatz (1984)	Senewiratue et al. (1977)	Segal et al. (1983)	Pena Yanez et al. (1971, 1972)	Segal et al. (1983)
Frequency of Low LDC (%)	93 65	95 (>4 vrs)		57	95	63	42	73	65	15	75
Total Number of Individuals Tested in Each Population	14 86	62	384	103	65	8	45	158	23	265	12
Pastoralism as Proportion of Total Subsistence Activity (%)	0 30.5	0	20.5	30.5	0	20.5	30.5	30.5	30.5	30.5	20.5
Global Solar Radiation (kcal/cm/yr)	162 162	162	162	94	178	144	192	144	178	162	192
Number of Dry Months per Year	10	10	5	9	6	10	11	0	5	5	4
Population and Ethnographic Atlas Code	Papago (Ni2) Pathans/Pushtu (Ea2)	Pima (Ni6)	Punjabis (Ea13)	Russians (Ch11)	San (!Kung and #hua) ^d	Shilluk (Ai6)	Sindhi (Ea1)	Sinhalese (Eh6) ^e	Sotho (Ab8)	Spanish (Ce6)	Swazi (Ab2)

 Table 1.
 (continued)

Tamils (Eg2) ^e	0	144	20.5	31	71	Senewiratne et al. (1977)
Thai (Ej9)	4	174	10.5	339	98	Flatz and Saengudom (1969), Flatz et al.
						(1969), Keusch et al. P(1969),
						Rotthauwe et al. (1971)
Tswana (Ab13)	9	178	40.5	24	83	Segal et al. (1983)
Tuareg (Aulliminden) (Cc8)	8	144	60.5	118	13	Flatz et al. (1986)
Tunisians (Cd16)	8	162	20.5	43	83	Filiali et al. (1987)
Turks (Ci5)	9	162	40.5	470	71	Flatz et al. (1986)
Tutsi (Ae10)	2	145	40.5	59	7	Cook and Dahlquist (1968), Cook and
						Kajubi (1966), Cox and Elliott (1974),
						Elliott et al. (1973)
Xhosa (Ab11)	33	178	30.5	17	82	Segal et al. (1983)
Yoruba (Af6)	4	144	10.5	100	91	Kretchmer et al. (1971), Olatunbosun
						and Adadevoh (1971), Ransome-Kuti
						et al. (1975)
Zulu (Ab12)	3	178	40.5	32	81	Segal et al. (1983)
a. Ethnographic Atlas not used. Subsistence practices and longitude and latitude taken from Brand et al. (1983)	ubsistence pra	ctices and longitu	de and latitude tak	en from Brand et	al. (1983).	

b. 6–15% dependence on livestock, but pig-based livestock economy.

c. Shantung Chinese, Murdock (1967) ref. Ed10, cluster 163, used.
d. Nyae Nyae Kung, *Ethnographic Atlas*, ref. Aa1, used.
e. Longitude and latitude of Sri Lanka used, instead of using *Ethnographic Atlas*.

604 / holden and mace

for the lactase persistence gene to reach observed frequencies in the time available. In this case these traits would not be truly coevolutionary, because selection for milk consumption would not depend on the gene for lactase persistence.

Materials and Methods

One way to test the three hypotheses would be to regress the relevant environmental variables (pastoralism, sunshine intensity, and aridity) against the prevalence of adult LDC in different populations worldwide. However, the relationships between environmental variables and LDC are highly confounded by the shared ancestry of many human groups. Shared ancestry of several variables can either produce a spurious, apparently functional relationship between variables or obscure a real association between variables (Mace and Pagel 1994).

For example, the association between high latitude and high LDC in Europe could be parsimoniously interpreted as the result of northern European populations sharing a relatively recent common ancestral population in which high LDC was prevalent. It is not necessarily correct to count each case of high prevalence of LDC in northern European populations (e.g., in the Irish, British, Danes, Norwegians, and Finns) (Sahi 1994) as an independent evolutionary adaptation, providing independent statistical evidence for the correlated evolution of high LDC capacity and living at high latitudes.

Alternatively, many sedentary Arab populations in North Africa and the Middle East have predominantly low LDC, although livestock were originally domesticated in this region about 10,000 years ago (Table 1). These populations present a challenge to the hypothesis that adult LDC is an evolutionary adaptation to keeping domestic livestock. However, if these populations are viewed historically, it is clear that they share a recent common ancestor (Figures 1 and 2). A parsimonious interpretation of the prevalence of low LDC in sedentary Arabs is that low LDC was prevalent in a common ancestor of these populations. This reduces the challenge that is presented by these populations to the culture-historical hypothesis if they are all counted separately.

Phylogenetic comparative methods overcome these problems by placing all the populations on a phylogeny and by measuring the amount of *change* along the branches of the tree (Felsenstein 1985). Regression analysis is done on independent occurrences of change in the relevant variables along the branches of the phylogeny, known as contrasts, rather than just on the branch tips, or populations as they are seen today (Pagel 1992).

Both genetic and cultural phylogenies were used as models of the historical relationships between populations, because both genetic and cultural transmission might be implicated in the evolution of high LDC since lactase persistence is a genetic trait, whereas pastoralism and milk drinking are cultural traits. The phylogenies used here represent only estimates of past relationships between populations, but they are assumed to be better approximations of the past than would be obtained without a phylogenetic model. Not explicitly using a phylogeny implicitly

Evolution of Lactose Digestion / 605

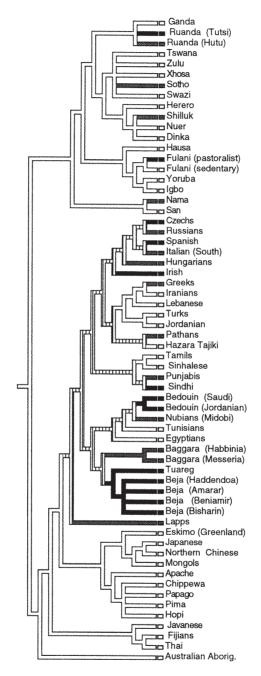


Figure 1. First genetic tree of populations used in analysis, using Cavalli-Sforza's F_{sr} linkage tree (Cavalli-Sforza et al. 1994, p. 78), showing frequencies of lactose malabsorption in these populations. Lactose malabsorption frequencies are grouped into three levels here for illustrative purposes only: black, 0–30%; shaded, 30–70%; white, >70%.

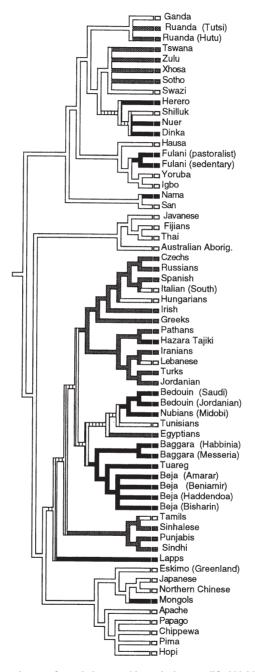


Figure 2. Second genetic tree of populations used in analysis, a modified Nei linkage tree (Cavalli-Sforza et al. 1994, p. 78), showing percentage of dependence on pastoralism in these populations. Dependence on pastoralism is grouped into three levels for illustrative purposes only: black, >50% dependence; shaded, 30–50% dependence; white, 0–30% dependence. assumes that all populations are equally related to one another, which is certainly a less accurate representation of the past than the models used here.

An analysis using a maximum-likelihood method (Pagel 1994) was also performed. This method gives information about the direction of evolutionary change, that is, about which variable changed first in the course of evolution.

Data. The data used in this analysis were selected from comprehensive reviews by Simoons (1978), Flatz (1987), and Sahi (1994) and from a literature search of the *Science Citation Index* from 1981 to 1996 using the terms "lactose absorption" and "lactose malabsorption." Except where stated in Table 1, only samples from adults were included.

The comparative method employed in this analysis requires that all the populations be placed on a genetic and linguistic tree to model the historical relationships between populations. All populations included are found in Cavalli-Sforza et al.'s *History and Geography of Human Genes* (1994) and therefore can be placed on a world genetic tree. Cavalli-Sforza et al. (1994) include only aboriginal populations, defined as populations present in their current locations before 1492. Recent migrant populations were excluded, including all nonnative Americans and non-Aboriginal Australians. All samples of emigrant populations were also omitted here to decrease the probability of recent genetic admixture in the data set. Samples from populations recognized to have mixed ancestry in the original studies were excluded. Because a linguistic tree was also used in this analysis, all samples are also from populations whose language or language group is listed in Ruhlen's *Guide to the World's Languages* (1991). A number of language synonyms were found in Voeglin and Voeglin's (1977) book.

All the samples used here come from populations represented in the *Ethnographic Atlas*, a cross-cultural database originally written by Murdock (1967) and currently in the process of being revised and computerized by P. Gray (personal communication). Data on pastoralism and geographic location were taken from this source. The *Ethnographic Atlas* code for each population is included in Table 1. The Australian Aborigines are an exception. They are not a single *Ethnographic Atlas* culture, but they are a genetically monophyletic group [according to Cavalli-Sforza et al. (1994, p. 78)] who were traditionally hunter-gatherers without domesticated livestock.

In total, 7905 individuals from 62 distinct cultures (as recognized in the *Ethnographic Atlas*) were included in the data set. The greatest loss of individual samples resulting from the selection criteria was from the nonaboriginal populations of the Americas and Australia. More important for the aims of this study, a number of samples from anthropological populations were unable to be used because these populations are not known genetically or are not included in the *Ethnographic Atlas*. Anthropologically interesting populations that could not be included were the hunter-gatherer Khants from western Siberia (94% lactose maldigesters; Lember et al. 1995) and several other groups from the former Soviet Union (Sahi 1994), the pastoralist Kasakhs (Wang et al. 1984), the Roma

608 / Holden and mace

(Gypsies) (56% lactose maldigesters; Czeizel et al. 1983), and various Indian groups (45% lactose maldigesters in North India, 67% in South India; Tandon et al. 1981). The inclusion criteria applied here, however, had the advantage of allowing all populations to be compared using the same source of variables, such as pastoralism, which had been previously quantified by an independent researcher. It also allowed the use of different trees as models of human evolution, with the same data set of populations in each tree.

The longitude and latitude of each population were taken from the *Ethno-graphic Atlas*.

The *Ethnographic Atlas* estimates the percentage of dependence on livestock in each population's total subsistence activities. Pastoralism in this analysis is a quantitative cultural trait, not a qualitative category. The midpoint of the *Ethnographic Atlas* estimate was used as a measure of pastoralism here (e.g., where Murdock coded a culture's reliance on livestock as 3, that is, 26–35% of total subsistence activities, this was counted as 30.5% dependence here). Pastoralism is used here only in reference to livestock capable of being milked, thus permitting the evolution of LDC if the culture-historical hypothesis is correct. The *Ethnographic Atlas* also states the main type of livestock kept and whether or not milking was traditionally practiced. If the main type of animals kept was recorded as pigs or small domestic animals (e.g., dogs), the society is recorded as nonpastoralist here (0% dependence). The analysis was repeated twice, firstly including and then excluding pastoralists who traditionally did not milk their animals. Populations that kept livestock but did not milk them are found in China and southeast Asia and in parts of sub-Saharan Africa (Murdock 1967; Simoons 1970).

No distinction is made in this analysis between populations that consume predominantly processed, low-lactase forms of milk and populations that consume significant amounts of fresh milk, with a high lactose content. Ethnographic evidence suggests that milk-processing technologies are present in all dairying or pastoralist groups today. In hot climates such as Africa and the Middle East milk is soured naturally if it is left to stand. It seems probable that milk-processing technologies were present early in the history of milking domestic animals. It is therefore assumed here that all pastoralists have had equally effective milk-processing technology, whether they lived 6000 years ago or more recently. This assumption contrasts with Durham (1991), who interprets the high frequencies of high LDC in some present-day North African pastoralists as the outcome of their adopting a pastoralist mode of subsistence early on, before the full development of milk-processing technologies.

An estimate of aridity was taken as the number of months per year with less than 50 ml of rainfall in the area inhabited by each population (Pearce and Smith 1993). Other measures of aridity were tried, including average annual rainfall and average rainfall in environments above 30°C, but this made no difference to the outcome of the analysis. The sunshine experienced by each population was estimated from the global solar radiation for land at that longitude and latitude (Kessler 1985).

Evolution of Lactose Digestion / 609

Statistical Methods. Correlated evolution of high LDC was tested with the following quantitative traits: dependence on pastoralism (%), solar radiation, and (alternatively) dry months per year and average rainfall. Independent contrasts (which are measures of change at each branch of the tree) were generated by following the method of Pagel (1992), which is implemented in the computer program CAIC (Purvis and Rambaut 1995). Regressions on the contrasts are through the origin (Pagel 1992). We assume that all the branch lengths on the trees are equal. LDC was used as the special variable to resolve unresolved nodes.

Two alternative genetic trees were tested, both taken from Cavalli-Sforza et al. (1994). These two trees were constructed using different methods of calculating genetic distance. The first is an F_{st} linkage tree by Cavalli-Sforza (Figure 1). The second was constructed using Nei's modified method of calculating genetic distance (Figure 2). The cultural descent of populations was modeled using a language tree based on the classifications of Ruhlen (1991) and assuming a monophyletic origin of language (Figure 3). On a worldwide scale language groups show a broad correspondence with genetic relationships (Cavalli-Sforza et al. 1988). The world language phylogeny used here is less resolved than the genetic trees because of the lack of resolution above the language phylum level. Because language evolves much more rapidly than genes do, similarities resulting from deep historical relationships are generally considered completely obscured after 10,000 years of divergence [although see Cavalli-Sforza et al. (1988) and Ruhlen (1991) for an opposing argument]. Because of the lack of resolution back through time, using the language tree was rather similar to using a test involving only the tips of the genetic trees. The genetic and linguistic trees in Figures 1 through 3 were drawn using the software MacClade. The variables were traced onto the branches of each tree using parsimony (Maddison and Maddison 1992).

Statistical tests using independent contrasts depend on inferring, by parsimony, a single set of values at the internal nodes of the genetic tree. Where characters evolve rapidly and repeatedly, as is likely to be the case with cultural traits, parsimony methods may give unreliable answers. Pagel (1994) describes a comparative method for analyzing binary discrete characters that does not require inferring a particular pattern of changes at internal nodes. This method finds evidence for correlated evolution in two discrete characters by considering all the possible transitions among traits on a phylogeny. The method can test hypotheses about the extent to which the evolution of one trait is likely to be correlated with the evolution of another and can also test hypotheses about the direction of evolutionary change.

The test begins by fitting two alternative statistical models to a data set. The model of independent change allows the two binary variables to evolve independently of each other along each of the branches of the tree. The model of dependent change makes the probability of change in one variable dependent on the state of the other variable. We are interested in whether the dependent variable LDC is more likely to change from low to high if the dependent variable milking is present. The independent and dependent models of change are fitted

610 / Holden and mace

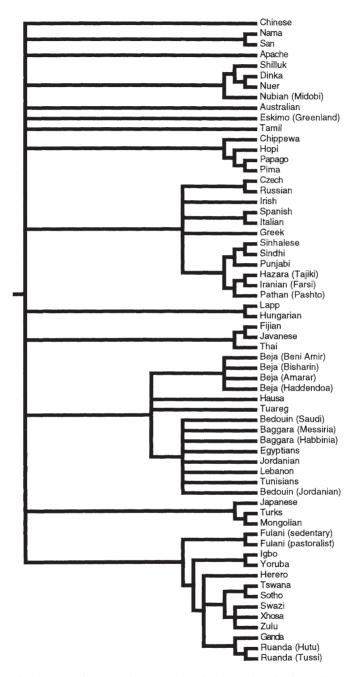
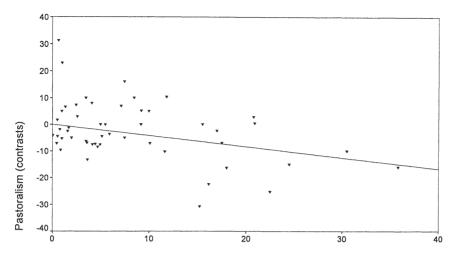


Figure 3. Linguistic tree for populations used in analysis, based on Ruhlen (1991), assuming a monophyletic origin of language.

Evolution of Lactose Digestion / 611



Low LDC (contrasts)

Figure 4. Independent contrasts in LDC and pastoralism, using the F_{ST} genetic tree. The *x* axis is a measure of *low* LDC (hence the negative relationship with pastoralism). The regression is through the origin. The appearance of this plot using the Nei genetic tree is virtually identical.

to the data by a technique known as maximum likelihood, which chooses a set of values for the parameters (rates of character change) of both models that make the observed data more likely, given the phylogenetic relationships between populations. This can determine whether the model of dependent change fits the data better than the model of independent change. The test statistic compares the log-likelihood (a measure of goodness of fit) for the model of independence with that for the model of dependence. The method is implemented using the computer program DISCRETE (available from M. Pagel, Department of Zoology, Oxford University).

The phylogeny used for the analysis using DISCRETE was the F_{ST} genetic tree, slightly modified to create a completely resolved tree, which this method requires (Figure 4). Resolution was achieved by resolving multiple genetic nodes on linguistic relatedness where possible (Ruhlen 1991). The Beja groups and the Zulu, Ngoni, and Swazi were pooled. These groups had no variation in the relevant variables. It was assumed that all the branch lengths are equal. The tree used is shown in Figure 5. Because this method analyzes discrete variables, LDC was divided into a high LDC/low LDC discrete variable, following its binomial distribution in the populations included in this analysis (Figure 6). Populations with high LDC have >70% prevalence of high LDC. Milking (traditionally present or absent; data from the *Ethnographic Atlas*) was the variable used to measure

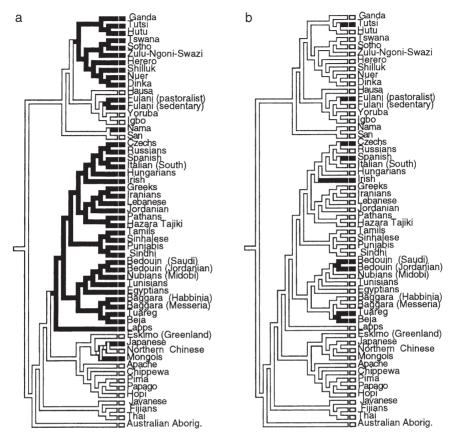


Figure 5. (a) Tree used for the maximum-likelihood analysis, using DISCRETE, based on the F_{sr} genetic tree. Black indicates milking populations, and white indicates nonmilking populations. (b) Tree used for the maximum-likelihood analysis, using DISCRETE. Black indicates high LDC populations, and white indicates low LDC populations, following the bimodal distribution of this trait seen in Figure 7.

pastoralism in this analysis, because it is a discrete variable. The distribution of milking and high LDC are shown in Figure 5.

Results

Figures 1 and 2 show the two alternative genetic trees used in the analysis. Figure 1 also shows the variation in LDC in populations throughout the world, divided into high, medium, and low prevalences of low LDC for illustrative purposes. High prevalences of high LDC are mostly clustered within the Indo-European–North African clade. Apparently, independent instances of evolution of high LDC are scattered throughout the sub-Saharan African clade. As expected

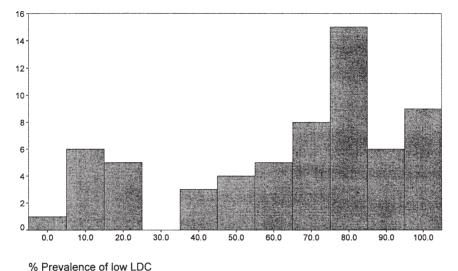


Figure 6. Bimodal distribution of LDC phenotypes in the

Figure 6. Bimodal distribution of LDC phenotypes in the populations in this analysis, showing prevalence of low LDC phenotypes (%) in the study populations. (High LDC populations are on the left of the histogram.)

from the geographic distribution of this trait, high LDC is virtually absent in the southeast Asian, east Asian, and native American clades.

Dependence on livestock in populations throughout the world is shown in Figure 2. A comparison of Figures 1 and 2 shows that the pattern of livestock dependence is broadly similar to the distribution of LDC but that the distribution of livestock dependence is more widespread than that of LDC. The root of the Indo-European–North African clade shows a moderate to high dependence on livestock (the ambiguity represented by the shading in the figures indicates that it is uncertain whether this dependence was high or moderate), which is consistent with archeological evidence of the antiquity of domestic livestock in the Middle East and North Africa (Clutton-Brock 1987; Sherratt 1980). In sub-Saharan Africa the root of the Bantu-Nilotic clade shows a moderate to high dependence on livestock, but pastoralism is absent from deeper nodes within the sub-Saharan part of the tree.

Using a phylogenetic analysis, whichever phylogeny is used, the percentage of reliance on pastoralism today explains the greatest amount of variance in LDC between populations worldwide (Table 2). Neither solar radiation nor number of dry months per year is significantly associated with the variation in the frequency of LDC in any of the regressions.

It did not make a significant difference to the results whether the populations that traditionally kept livestock but did not milk their animals were counted as pastoralists or not. Counting these populations as nonpastoralist slightly increased

614 / Holden and mace

	F _{st} Ge	netic Tree	Nei's G	enetic Tree	0	uage Tree pulations)
Variable	Coefficient	Significance	Coefficient	Significance	Coefficient	Significance
Pastoralism	-0.464	0.0016	-0.456	0.0015	-0.661	0.0034
Solar radiation	0.113	n.s.	0.062	n.s.	-0.322	n.s.
Aridity	0.0598	n.s.	0.291	n.s.	-1.199	n.s.
Overall significance	e of multiple	regressions				
Multiple R		0.45		0.45		0.52
R^2		0.20		0.20		0.27
Significance (F)		0.0131		0.0109		0.024

Table 2. Multiple Regressions Through the Origin Using Independent Contrasts and Three Different Trees and Showing Changes in Lactose Digestion Capacity (Measured as Low LDC) as a Dependent Variable of Pastoralism, Sunshine, and Aridity^a

a. No interactions were significant.

the association between pastoralism and high LDC, as the culture-historical hypothesis predicts, but the significance level of the result was not changed. These populations formed a small proportion of the populations included here.

The maximum-likelihood independent model yielded a log-likelihood of -41.46. The model of dependent change had a log-likelihood of -37.04. These numbers are logarithms of probabilities, and the more strongly negative numbers represent probabilities closer to 0. The dependent model is therefore more likely. To assess whether the difference is significant, we used the likelihood ratio statistic, defined as

$$LR = -2 \log[I/D] = -2[\log(I) - \log(D)],$$
(1)

where *I* and *D* represent the independent and dependent models, respectively. The software generates a probability distribution similar to a chi-square distribution, which is used to measure the significance of the likelihood ratio statistic. In this case the probability that there is a relationship between the evolution of high LDC and milking, LR = 8.83, is significant at p < 0.05.

This finding corresponds with the finding from the analysis by independent contrasts that the evolution of the two traits is highly correlated. However, the maximum-likelihood method also gives us information about the direction of evolutionary change. Figure 7 shows all the possible pathways of evolutionary change. Which particular pathways of change are most likely to have occurred can be established by comparing the full dependent model with a model in which the probability of one of the rates of transition has been set to 0. If a model where one pathway has been set to 0 is much less likely to have occurred than the full model, then this pathway of evolution is likely to have been important. Conversely, if the likelihood ratios of the two models are not significantly different, then it is unlikely that there has been much evolutionary change in this direction. The significance of

Evolution of Lactose Digestion / 615

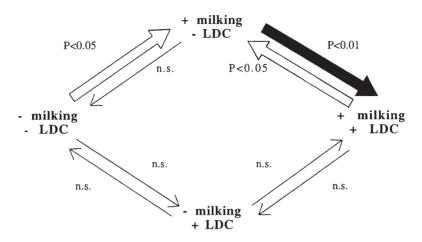


Figure 7. Direction of evolution of high LDC, estimated using maximum likelihood. Milking evolves first, and evolution of high LDC is highly dependent on milking. According to this model, some populations that evolved high LDC may also have lost it again.

each evolutionary transition is shown in Figure 7. From an ancestral condition of no milking (- milking in Figure 7) and low LDC (- LDC in Figure 7), milking (+ milking in Figure 7) probably evolved first, followed by the evolution of high LDC. In some cases some milking populations that evolved high LDC may have subsequently lost high LDC. It appears that high LDC never evolved without the prior presence of milking. This further supports the hypothesis that high LDC is an adaptation to dairying.

Discussion

The results of this analysis support the culture-historical hypothesis that adult LDC evolved in populations that kept livestock. These results do not support Flatz and Rotthauwe's (1973) hypothesis that fresh milk consumption and LDC are additionally selected for in high-latitude, low-sunshine environments. Cook and Al-Torki's (1975) arid environment hypothesis, which would predict an increase in LDC in drier environments, was also not supported in this analysis. The analysis using a maximum-likelihood method shows that the evolution of high LDC is strongly associated with the presence of pastoralism and further that pastoralism is always adopted before high LDC evolves.

Acknowledgments We thank the Royal Society, the Leverhulme Trust, and Natural Environment Research Council for funding this research. We thank Mark Pagel for making the program Discrete available to us.

Received 8 April 1996; revision received 5 March 1997.

616 / HOLDEN AND MACE

Literature Cited

- Abbas, H., and M. Ahmad. 1983. Persistence of high intestinal lactase activity in Pakistan. *Hum. Genet.* 64:277–278.
- Ahmad, M., and G. Flatz. 1984. Prevalence of primary adult lactose malabsorption in Pakistan. Hum. Hered. 34:69–75.
- Aoki, K. 1986. A stochastic model of gene-culture coevolution suggested by the "culture historical hypothesis" for the evolution of lactose absorption in humans. *Proc. Natl. Acad. Sci. USA* 83:2929–2933.
- Asp, N.-G., N.-O. Berg, A. Dahlqvist et al. 1975. Intestinal disaccharidases in Greenland Eskimos. Scand. J. Gastroenterol. 10:513–519.
- Bayoumi, R. A. I., S. D. Flatz, W. Kuhnan et al. 1982. Beja and Nilotes: Nomadic pastoralist groups in the Sudan with opposite distribution of the adult lactase phenotypes. *Am. J. Phys. Anthropol.* 58:173–178.
- Bayoumi, R. A. I., N. Saha, A. S. Sahil et al. 1981. Distribution of the lactase phenotypes in the population of the Democratic Republic of the Sudan. *Hum. Genet.* 57:279–281.
- Bodmer, W. F., and L. L. Cavalli-Sforza. 1976. *Genetics, Evolution, and Man.* San Francisco, CA: W. H. Freeman.
- Brand, J. C., M. S. Gracey, R. M. Spargo et al. 1983. Lactose malabsorption in Australian Aborigines. Am. J. Clin. Nutr. 37:449–452.
- Burgio, G. R., G. Flatz, C. Barbera et al. 1984. Prevalence of primary adult lactose malabsorption in Italy. Am. J. Clin. Nutr. 39:100–104.
- Cavalli-Sforza, L. L., P. Menozzi, and A. Piazza. 1994. *The History and Geography of Human Genes*. Princeton, NJ: Princeton University Press.
- Cavalli-Sforza, L. L., E. Minch, and J. Mountain. 1988. Reconstruction of human evolution: Bringing together the genetic, archeological, and linguistic data. *Proc. Natl. Acad. Sci. USA* 85:6002–6006.
- Cavalli-Sforza, L. L., A. Strata, A. Barone et al. 1987. Primary adult lactose malabsorption in Italy: Regional differences in prevalence and relationship to lactose intolerance and milk consumption. Am. J. Clin. Nutr. 45:748–754.
- Clutton-Brock, J. 1987. A Natural History of Domesticated Mammals. London, England: British Museum (Natural History) and Cambridge University Press.
- Cook, G. C. 1978. Did persistence of intestinal lactase into adult life originate on the Arabian peninsula? *Man*, n.s., 13:418–427.
- Cook, G. C., and M. T. Al-Torki. 1975. High intestinal lactase concentrations in adult Arabs in Saudi Arabia. Br. Med. J. 3:135–136.
- Cook, G. C., and A. Dahlquist. 1968. Jejunal hetero-B-galactosidase activities in Ugandans with lactase deficiency. *Gastroenterology* 55:328–332.
- Cook, G. C., and S. K. Kajubi. 1966. Tribal incidence of lactase deficiency in Uganda. Lancet 1:725– 730.
- Cox, J. A., and F. G. Elliott. 1974. Primary adult lactose intolerance in the Kivu Lake area: Rwanda and the Bushi. Am. J. Digest. Dis. 19:714–723.
- Currie, B., G. T. Nurse, and T. Jenkins. 1978. Low frequency of persistent high intestinal lactase activity (lactose tolerance) in the Herero. South African Med. J. 74:227–228.
- Czeizel, A., G. Flatz, and S. D. Flatz. 1983. Prevalence of primary adult lactose malabsorption in Hungary. *Hum. Genet.* 64:398–401.
- De Ritis, F., G. G. Balestrieri, G. Ruggiero et al. 1970. High frequency of lactase activity deficiency in small bowel of adults in the Neopolitan area. *Enzymol. Biol. Clin.* 11:263–267.
- Dissanyake, A. S., H. A. El-Munshid, A. Al-Quorain et al. 1990. Prevalence of primary adult lactose malabsorption in the eastern province of Saudi Arabia. *Ann. Saudi Med.* 10:598–601.
- Durham, W. 1991. Cultural mediation: The evolution of adult lactose absorption. In *Coevolution: Genes, Culture and Human Diversity*, by W. Durham. Stanford, CA: Stanford University Press, 226–285.

- Elliott, F. G., J. Cox, and B. L. Nyomba. 1973. Intolerance au lactose chez l'adulte en afrique centrale. Ann. Soc. Belg. Med. Trop. 53:113–132.
- El-Schallah, M. O., H. W. Rotthauwe, and G. Flatz. 1973. Lacktose-intoleranz in der arabischen Bevolkerung. Med. Welt 24:1376–1377.
- Feldman, M. W., and L. L. Cavalli-Sforza. 1989. In *Mathematical Evolutionary Theory*, M. W. Feldman, ed. Princeton, NJ: Princeton University Press.
- Felsenstein, J. 1985. Phylogenies and the comparative method. Am. Natur. 125:1-15.
- Fielding, J. F., M. G. Harrington, and P. F. Fottrell. 1981. The incidence of primary hypolactasia among the Irish. Ir. J. Med. Sci. 150:276–277.
- Filiali, A., L. Ben Hassine, H. Dhouib et al. 1987. Etude de la malabsorption du lactose par le test respiratoire a l'hydrogene dans une population de 70 adultes tunisiens. *Gastroenterol. Clin. Biol.* 11:554–557.
- Flatz, G. 1987. Genetics of lactose digestion in humans. Adv. Hum. Genet. 16:1-77.
- Flatz, G., and H. W. Rotthauwe. 1973. Lactose nutrition and natural selection. Lancet 2:76-77.
- Flatz, G., and C. Saengudom. 1969. Lactose tolerance in Asians: A family study. Nature 224:915–916.
- Flatz, G., C. Saengudom, and T. Sanguanbhokhai. 1969. Lactose intolerance in Thailand. *Nature* 221:758–759.
- Flatz, G., C. Schildge, and H. Sekou. 1986. Distribution of adult lactase phenotypes in the Tuareg of Niger. Am. J. Hum. Genet. 38:515–520.
- Gudmand-Hoyer, E., and S. Jarnum. 1969. Lactose malabsorption in Greenland Eskimos. Acta Med. Scand. 186:235–237.
- Gudmand-Hoyer, E., A. McNair, S. Jarnum et al. 1973. Lactose-malabsorption in Vestgronland. Ugeskr. Laeg. 135:169–172.
- Hijaki, S. S., A. Abulaban, Z. Ammarin et al. 1983. Distribution of adult lactase phenotypes in Bedouins and in urban and agricultural populations of Jordan. *Trop. Geogr. Med.* 35:157–161.
- Hussein, L., and A. Ezzilarab. 1994. The frequency distribution of lactose malabsorption among adult populations from the eastern and western Egyptian deserts. *Biochem. Genet.* 32:331–342.
- Hussein, L., S. D. Flatz, W. Kuhnan et al. 1982. Distribution of human adult lactase phenotypes in Egypt. *Hum. Hered.* 32:94–99.
- Isokoski M., T. Sahi, K. Villako et al. 1981. Epidemiology and genetics of lactose malabsorption. Ann. Clin. Res. 13:164–168.
- Jenkins, T., and G. T. Nurse. 1976. Biomedical studies on the desert-dwelling hunter-gatherers of southern Africa. Prog. Med. Genet., n.s., 1:211–281.
- Jenkins, T., H. Lehmann, and G. T. Nurse. 1974. Public health and genetics of the San ("Bushmen"): carbohydrate metabolism and acetylator status of the Kung of Tsumkwe in the northwestern Kalahari. Br. Med. J. 2:23–26.
- Johnson, J. D., F. J. Simoons, R. Hurwitz et al. 1977. Lactose malabsorption among Pima Indians of Arizona. Gastroenterology 73:1299–1304.
- Johnson, J. D., F. J. Simoons, R. Hurwitz et al. 1978. Lactose malabsorption among adult Indians of the Great Basin and the American Southwest. Am. J. Clin. Nutr. 31:381–387.
- Kanaghinis, T., J. Hazioannon, N. Deliargyris et al. 1974. Primary lactase deficiency in Greek adults. Am. J. Digest. Dis. 19:1021–1027.
- Kessler, A. 1985. Heat balance climatology. In Worm Survey of Climatology, v. 1, General Climatology, O. M. Essenwanger, ed. Amsterdam, The Netherlands: Elsevier, pt. A, 15.
- Keusch, G. T., F. J. Troncale, B. Thavaramara et al. 1969. Lactose deficiency in Thailand: Effect of prolonged lactose feeding. Am. J. Clin. Nutr. 22:638–641.
- Kretchmer, N., O. Ransome-Kuti, R. Hurwitz et al. 1971. Intestinal absorption of lactose in Nigerian ethnic groups. *Lancet* 2:392–395.
- Ladas, S., J. Papaniko, and G. Arapakis. 1982. Lactose malabsorption in Greek adults: Correlation of small bowel transit time with the severity of lactose intolerance. *Gut* 23:968–973.
- Lember, M., V. Tamm, and K. Villako. 1991. Lactose malabsorption in Estonians and Russians. Eur. J. Gastroenterol. Hematol. 3:479–481.

618 / Holden and mace

- Lember, M., A. Tamm, A. Piirsoo et al. 1995. Lactose malabsorption in Khants in western Siberia. Scand. J. Gastroenterol. 30:225–227.
- Loiselet, J., and L. Jarjouhi. 1974. L'intolerance au lactose chez l'adulte libanais. J. Med. Liban. 27:339–350.

Mace, R., and M. Pagel. 1994. The comparative method in anthropology. Curt. Anthropol. 35:549–564.

- Maddison, W. P., and D. R. Maddison. 1992. MacClade: Analysis of Phylogeny and Character Evolution, Version 3.0. Sunderland, MA: Sinauer Associates.
- Madzarovova-Nohejlova, J. 1974. Dunndarmdisaccharidaseaktivitat bei Erwachsenen. Dtsch. Z. Verdau. Stoffwechselkr. 34:229–231.
- Masarei, J. R. L., P. Sharma, and A. A. J. Jansen. 1972. Lactose intolerance in Fijians and Indians. *Fiji School Med. J.* 7:166–168.
- McCracken, R. D. 1971. Lactase deficiency: An example of dietary evolution. Curr. Anthropol. 12:479– 500.
- Metneki, J., A. Czeizel, S. D. Flatz et al. 1984. A study of lactose absorption capacity in twins. *Hum. Genet.* 67:296–300.
- Mitchell, J. D., J. Brand, and J. Halbisch. 1977. Weight-gain inhibition by lactose in Australian aboriginal children: A controlled trial of normal and lactose hydrolysed milk. *Lancet* 1:500–502. Murdock, G. P. 1967. *Ethnographic Atlas*. Pittsburgh, PA: University of Pittsburgh Press.
- Nasrallah, S. D. 1979. Lactose intolerance in the Lebanese population and in "Mediterranean lymphoma," Am. J. Clin. Nutr. 32:1994–1996.
- Newcomer, A. D., P. J. Thomas, D. B. McGill et al. 1977. Lactose deficiency: A common genetic trait of the American Indian. *Gastroenterology* 72:234–237.
- Nose, O., Y. Iida, H. Kari et al. 1979. Breath hydrogen test for detecting lactose malabsorption in infants and children: Prevalence of LM in Japanese children and adults. Arch. Dis. Child. 54:436–440.
- Nurse, G. T., and T. Jenkins. 1974. Lactose intolerance in San populations. Br. Med. J. 2:728.
- Olatumbosun, D. A., and B. K. Adadevoh. 1971. Lactase deficiency in Nigerians. Am. J. Digest. Dis. 16:909–914.
- Pagel, M. D. 1992. A method for the analysis of comparative data. J. Theor. Biol. 156:431-442.
- Pagel, M. 1994. Detecting correlated evolution on phylogenies: A general method for the comparative analysis of discrete characters. Proc. R. Soc. Lond., ser. B, 255:37–45.
- Pearce, E. A., and C. G. Smith. 1993. The World Weather Guide. Oxford, England: Helicon Publishing.
- Peña Yanez, A., J. F. Peña Angulo, and C. Juarez Fernandez. 1971. Malabsorcion de lactosa en estudiantes españoles. 1. Tolerancia intestinal a la sobrecarga oral de lactosa. *Rev. Esp. Enferm. Apar. Dig.* 35:925–938.
- Peña Yanez, A., J. F. Peña Angulo, and C. Juarez Fernandez. 1972. Malabsorcion de lactosa en estudiantes españoles. 2. La curva de glucemia capilar despues de la sobrecarga oral con lactosa en individuos normales. *Rev. Esp. Enferm. Apar. Dig.* 36:57–64.
- Purvis, A., and A. Rambaut. 1995. Comparative analysis by independent contrasts (CAIC): An Apple Macintosh application for analyzing comparative data. *Comput. Appl. Biosci.* 11:247–251.
- Rab, S. M., and A. Baseer. 1976. High intestinal lactase concentration in adult Pakistanis. Br. Med. J. 1:436.
- Rahimi, A. G., H. Delbruck, H. W. Haeckel et al. 1976. Persistence of high intestinal lactase activity (lactose tolerance) in Afghanistan. *Hum. Genet.* 34:57–62.
- Ransome-Kuti, O., N. Kretchmer, J. D. Johnson et al. 1975. A genetic study of lactose digestion in Nigerian families. *Gastroenterology* 68:431–436.
- Rinaldi, E., L. Albini, C. Costagliola et al. 1984. High frequency of lactose absorbers among adults with idiopathic senile and presenile cataract in a population with a high prevalence of lactose malabsorption. *Lancet* 1:355–357.
- Rotthauwe, H. W., M. O. El-Schallah, and G. Flatz. 1971. Lactose intolerance in Arabs. *Hum. Genet.* 13:344–346.
- Rotthauwe, H. W., D. Emons, M. Kaeoplung et al. 1971. Comparative study of intestinal disaccharidases in Thai and European subjects. *Klin. Wochenschr.* 49:503–504.

Ruhlen, M. 1991. A Guide to the World's Languages. London, England: Edward Arnold.

- Sadre, M., and K. Karbasi. 1979. Lactose intolerance in Iran. Am. J. Clin. Nutr. 32:1948–1954.
- Sahi, T. 1994. Genetics and epidemiology of adult-type hypolactasia. Scand. J. Gastroenterol. 29(suppl. 202):1–6.
- Sahi, T., T. Isokoski, J. Jussila et al. 1973. Recessive inheritance of adult-type lactose malabsorption. Lancet 2:823–826.
- Scrimshaw, N. S., and E. B. Murray. 1988. The acceptability of milk and milk products in populations with a high prevalence of lactose intolerance. Am. J. Clin. Nutr. 48(suppl.):1083–1159.
- Segal, I., P. P. Gagjee, A. Essop et al. 1983. Lactase deficiency in the South African black population. Am. J. Clin. Nutr. 38:901–905.
- Senewiratne, B., S. Thambipillai, and H. Perera. 1977. Intestinal lactase deficiency in Ceylon (Sri Lanka). Gastroenterology 72:1257–1259.
- Sherratt, A., ed. 1980. Cambridge Encyclopaedia of Archaeology. Cambridge, England: Cambridge University Press.
- Sherratt, A. 1981. Plough and pastoralism: Aspects of the secondary products revolution. In *Pattern of the Past*, I. Hodder, G. Isaac, and N. Hammond, eds. Cambridge, England: Cambridge University Press, 261–306.
- Shibuya, S., F. Yamashita, and T. Funatsu. 1970. Lactose degradation capacity among Japanese. *Adv. Med.* 72:323–324.
- Simoons, F. J. 1969. Primary adult lactose intolerance and the milking habit: A problem in biological and cultural interrelations. I. Review of the medical research. Am. J. Dig. Dis. 14:819–836.
- Simoons, F. J. 1970. Primary adult lactose intolerance and the milking habit: A problem in biological and cultural interrelations. II. A culture historical hypothesis. Am. J. Dig. Dis. 15:695–710.
- Simoons, F. J. 1978. The geographic hypothesis and lactose malabsorption: A weighing of the evidence. Am. J. Dig. Dis. 23:963–980.
- Simoons, F. J. 1979. Dairying, milk use, and lactose malabsorption in Eurasia: A problem in culture history. Anthropos 74:61–80.
- Snook, C. R., J. N. Mahmood, and W. P. Chang. 1976. Lactose tolerance in adult Jordanian adults. *Trop. Geogr. Med.* 28:333–335.
- Surjono, A., T. Sebodo, J. Soenarto et al. 1973. Lactose intolerance among healthy adults. *Paediatr. Indones.* 13:49–54.
- Tandon, R. K., Y. K. Joshi, D. S. Singh et al. 1981. Lactose intolerance in North and South Indians. Am. J. Clin. Nutr. 34:943–946.
- Voeglin, C. F., and F. M. Voeglin. 1977. *Classification and Index of the World's Languages*. New York: Elsevier.
- Wang, Y., Y. Yan, J. Xu et al. 1984. Prevalence of primary adult lactose malabsorption in three populations of northern China. *Hum. Genet.* 67:103–106.
- Yoshida, Y., G. Sasaki, S. Goto et al. 1975. Studies on the etiology of milk intolerance in Japanese adults. *Gastroenterol. Jpn.* 10:29–34.
- Zheng, J., Z. Gong, L. Xue et al. 1988. Lactose malabsorption and its ethnic differences in Hans and Uygurs. *Chin. Med. J.* 101:284–286.